DEPARTMENT OF DEFENSE

DD 1414

BASE FOR REPROGRAMMING ACTIONS

DIVISION A OF PUBLIC LAW 115-245, DEPARTMENT OF DEFENSE APPROPRIATIONS ACT, 2019

APPROVED: SEPTEMBER 28, 2018

EFFECTIVE: OCTOBER 1, 2018

SUBMITTED BY:

Office of the Under Secretary of Defense (Comptroller)
Directorate for Program and Financial Control
Room 3C689, The Pentagon
Telephone: (703) 697-0021

The estimated cost of this report or study for the Department of Defense is approximately \$114,000 for the 2019

Fiscal Year. This includes \$640 in expenses and \$113,000 in DoD labor.

Generated on 2018 Nov 01 RefID: 4-105548B



UNDER SECRETARY OF DEFENSE

1100 DEFENSE PENTAGON WASHINGTON, DC 20301-1100

COMPTROLLER

The Honorable Kay Granger Chairwoman Subcommittee on Defense Committee on Appropriations U. S. House of Representatives Washington, DC 20515 OCT 3 1 2018

Dear Madam Chairwoman:

In accordance with section 8007 of division A of Public Law 115-245, Department of Defense Appropriations Act, 2019 and established reprogramming procedures, enclosed is the required report to establish the baseline for application of reprogramming and transfer authorities. This report (DD 1414, Base for Reprogramming Actions) also includes funding from Title IX, Overseas Contingency Operations. A similar letter is being sent to the Chairs of the other congressional defense committees.

Sincerely,


David L. Norquist

2AL+

Enclosure: As stated

cc:

The Honorable Peter J. Visclosky Ranking Member



TATIES OF MAIN

UNDER SECRETARY OF DEFENSE

1100 DEFENSE PENTAGON WASHINGTON, DC 20301-1100

COMPTROLLER

The Honorable William M. "Mac" Thornberry Chairman Committee on Armed Services U. S. House of Representatives Washington, DC 20515

OCT 3 1 2018

Dear Mr. Chairman:

In accordance with section 8007 of division A of Public Law 115-245, Department of Defense Appropriations Act, 2019 and established reprogramming procedures, enclosed is the required report to establish the baseline for application of reprogramming and transfer authorities. This report (DD 1414, Base for Reprogramming Actions) also includes funding from Title IX, Overseas Contingency Operations. A similar letter is being sent to the Chairs of the other congressional defense committees.


Sincerely,

David L. Norquist

Enclosure: As stated

cc:

The Honorable Adam Smith Ranking Member





UNDER SECRETARY OF DEFENSE

1100 DEFENSE PENTAGON WASHINGTON, DC 20301-1100

COMPTROLLER

OCT 3 1 2018

The Honorable Richard C. Shelby Chairman Subcommittee on Defense Committee on Appropriations United States Senate Washington, DC 20510

Dear Mr. Chairman:

In accordance with section 8007 of division A of Public Law 115-245, Department of Defense Appropriations Act, 2019 and established reprogramming procedures, enclosed is the required report to establish the baseline for application of reprogramming and transfer authorities. This report (DD 1414, Base for Reprogramming Actions) also includes funding from Title IX, Overseas Contingency Operations. A similar letter is being sent to the Chairs of the other congressional defense committees.

Sincerely,

David L. Norquist


LALT

Enclosure: As stated

cc:

The Honorable Richard J. Durbin

Vice Chairman





UNDER SECRETARY OF DEFENSE

1100 DEFENSE PENTAGON WASHINGTON, DC 20301-1100

COMPTROLLER

OCT 3 1 2018

The Honorable James M. Inhofe Chairman Committee on Armed Services United States Senate Washington, DC 20510

Dear Mr. Chairman:

In accordance with section 8007 of division A of Public Law 115-245, Department of Defense Appropriations Act, 2019 and established reprogramming procedures, enclosed is the required report to establish the baseline for application of reprogramming and transfer authorities. This report (DD 1414, Base for Reprogramming Actions) also includes funding from Title IX, Overseas Contingency Operations. A similar letter is being sent to the Chairs of the other congressional defense committees.

Sincerely,

David L. Norquist

Enclosure: As stated

cc:

The Honorable Jack Reed Ranking Member





TABLE OF CONTENTS **DEPARTMENT OF THE ARMY**

| Appropriation Title | <u>Page No.</u> |
|--|-----------------|
| Military Personnel, Army | A-1 |
| Reserve Personnel, Army | A-3 |
| National Guard Personnel, Army | A-4 |
| Operation and Maintenance, Army | A-5 |
| Operation and Maintenance, Army Reserve | A-10 |
| Operation and Maintenance, Army National Guard | A-12 |
| Environmental Restoration, Army | A-15 |
| Afghanistan Security Forces Fund. | A-16 |
| Counter-Islamic State of Iraq and Syria Train and Equip Fund | A-17 |
| Aircraft Procurement, Army | A-18 |
| Missile Procurement, Army | A-22 |
| Procurement of Weapons and Tracked Combat Vehicles, Army | A-25 |
| Procurement of Ammunition, Army | A-29 |
| Other Procurement, Army | A-33 |
| Research, Development, Test, and Evaluation, Army | A-48 |



| Base for | Reprogi | ramming | Action | IS | | | | |
|--|---------------|---|---------------|--|---------------|--|---------------|---|
| | (Dollars in | | | | | | | |
| Appropriation Account Title: | | | | | | Fiscal Year Progra | m: | |
| Military Personnel, Army, 2019/2019 (2010A) | | | | | | | 2019 | |
| Line Item | Congres | Program Base Presented to Congress in Printed Justification | | Approved Changes Prior to Final Congressional Action | | es Reflecting nal Action/Intent | Congression | ase Reflecting nal/Presidential ction |
| a | Quantity b | Amount c | Quantity d | Amount e | Quantity f | Amount | Quantity h | Amount i |
| Budget Activity 01: Pay and Allowances of Officers FY 2019 Appropriated Base 2 / Blended retirement overestimation Historical underexecution for special pays FY 2019 OCO (Title IX) | ~ | 14,107,763 13,152,746 955,017 | | j | · | -103,500 (-95,000) (-8,500) | · | 14,004,263 |
| Subtotal Budget Activity 01: Pay and Allowances of Officers | | 14,107,763 | | | | -103,500 | | 14,004,263 |
| Budget Activity 02: Pay and Allowances of Enlisted FY 2019 Appropriated Base 2 / Blended retirement overestimation Undistributed - revised estimate Projected underexecution for special pays FY 2019 OCO (Title IX) | | 27,960,709 26,458,484 1,502,225 | | | | -809,500 (-232,000) (-575,000) (-2,500) | | 27,151,209 |
| Subtotal Budget Activity 02: Pay and Allowances of Enlisted | | 27,960,709 | | | | -809,500 | | 27,151,209 |
| Budget Activity 03: Pay and Allowances of Cadets FY 2019 Appropriated Base | | 86,510 86,510 | | | | | | 86,510 |
| Subtotal Budget Activity 03: Pay and Allowances of Cadets | | 86,510 | | | | | | 86,510 |
| Budget Activity 04: Subsistence of Enlisted Personnel FY 2019 Appropriated Base FY 2019 OCO (Title IX) | | 2,269,930 1,893,742 376,188 | | | | | | 2,269,930 |
| Subtotal Budget Activity 04: Subsistence of Enlisted Personnel | | 2,269,930 | | | | | | 2,269,930 |
| Budget Activity 05: Permanent Change of Station Travel FY 2019 Appropriated Base Undistributed -rate adjustments FY 2019 OCO (Title IX) | | 1,825,401 1,784,544 40,857 | | | | -40,000 (-40,000) | | 1,785,401 |
| Subtotal Budget Activity 05: Permanent Change of Station Travel | | 1,825,401 | | | | -40,000 | | 1,785,401 |
| Budget Activity 06: Other Military Personnel Costs FY 2019 Appropriated Base 1 / Program increase for Junior ROTC 1 / Program increase - ROTC helicopter training program Undistributed - insufficient budget justification materials FY 2019 OCO (Title IX) | | 349,383 294,516 54,867 | | | | -27,500 (500) (4,000) (-32,000) | | 321,883 |
| Subtotal Budget Activity 06: Other Military Personnel Costs | | 349,383 | | | | -27,500 | | 321,883 |

| Base for | Reprog | ramming | Action | าร | | | | | | | |
|--|---------------|---|---------------|---------------------------------------|---------------|--|---------------|-------------------------|--|--|--|
| | (Dollars in | Thousands) | | | | | | | | | |
| Appropriation Account Title: | | | | | | Fiscal Year Progra | m: | | | | |
| Military Personnel, Army, 2019/2019 (2010A) | | | | | | | 2019 | | | | |
| | | | | | | | | | | | |
| Line Item | Congre | ase Presented to ess in Printed stification | | Changes Prior to pressional Action | _ | ranges Reflecting essional Action/Intent Program Base Ref Congressional/Pres Action | | | | | |
| a | Quantity b | Amount c | Quantity d | Amount e | Quantity f | Amount g | Quantity h | Amount i | | | |
| Grand Total Military Personnel, Army, 2019/2019 | | 46,599,696 | | | | -980,500 | | 45,619,196 | | | |
| Financing APPROPRIATION, P.L. 115-245 (Base) APPROPRIATION, P.L. 115-245 (OCO) | | 43,670,542 2,929,154 | | | | -980,500 | | 42,690,042 2,929,154 | | | |
| TOTAL FINANCING - FY 2019 PROGRAM | | 46,599,696 | | | | -980,500 | | 45,619,196 | | | |

Footnotes:

- 1 / One of the congressional reports specifically provided funds for this item using the phrases "only for" or "only to," or the item appears in one of the project level tables. Congressional prior approval is required before decreasing funds on this program.
- 2 / This effort was specifically reduced by one or more of the congressional committees. Below Threshold Reprogramming (BTR) authority cannot be used to restore specific congressional reductions.
 - For Military Personnel, the Below Threshold Reprogramming limitation is \$10 million.

Reserve Personnel, Army, 2019/2019 (2070A)

Base for Reprogramming Actions

(Dollars in Thousands)

Appropriation Account Title: Fiscal Year Program:

2019

| Line Item | Congre | ase Presented to ss in Printed tification | | Changes Prior to pressional Action | | es Reflecting onal Action/Intent | Congressio | Base Reflecting onal/Presidential Action |
|---|----------|---|----------|---------------------------------------|----------|-------------------------------------|------------|--|
| a | Quantity | Amount | Quantity | Amount | Quantity | Amount | Quantity | Amount |
| Budget Activity 01: Reserve Component Training and Support | D | <u>с</u> 4,992,954 | d | e | Ť | g -119,000 | n | 4,873,954 |
| FY 2019 Appropriated Base | | 4,955,947 | | | | -119,000 | | 4,673,934 |
| 2 / Blended retirement overestimation | | 4,955,947 | | | | (-17,000) | | |
| 2 / Excess growth for pay group A training | | | | | | (-2,000) | | |
| 2 / Excess growth for school training | | | | | | (-15,000) | | |
| Undistributed - historical unobligated balances | | | | | | (-32,000) | | |
| Undistributed - rate adjustments | | | | | | (-3,000) | | |
| Undistributed - revised estimate | | | | | | (-50,000) | | |
| FY 2019 OCO (Title IX) | | 37,007 | | | | , | | |
| Subtotal Budget Activity 01: Reserve Component Training and Support | | 4,992,954 | | | | -119,000 | | 4,873,954 |
| Grand Total Reserve Personnel, Army, 2019/2019 | | 4,992,954 | | | | -119,000 | | 4,873,954 |
| Financing | | | | | | | | |
| APPROPRIATION, P.L. 115-245 (Base) | | 4,955,947 | | | | -119,000 | | 4,836,947 |
| APPROPRIATION, P.L. 115-245 (OCO) | | 37,007 | | | | | | 37,007 |
| TOTAL FINANCING - FY 2019 PROGRAM | | 4,992,954 | | | | -119,000 | | 4,873,954 |

Footnotes:

2 / This effort was specifically reduced by one or more of the congressional committees. Below Threshold Reprogramming (BTR) authority cannot be used to restore specific congressional reductions.

For Military Personnel, the Below Threshold Reprogramming limitation is \$10 million.

Appropriation Account Title:

Base for Reprogramming Actions (Dollars in Thousands) Fiscal Year Program: National Guard Personnel, Army, 2019/2019 (2060A) 2019

| Line Item | Congres | ase Presented to ss in Printed tification | | Changes Prior to ressional Action | | es Reflecting onal Action/Intent | Congressio | ase Reflecting nal/Presidential action |
|---|----------|---|----------|-----------------------------------|----------|-------------------------------------|------------|--|
| а | Quantity | Amount | Quantity | Amount | Quantity | Amount | Quantity | Amount |
| Budget Activity 01: Reserve Component Training and Support | b | c 8,939,628 | d | е | Ť | g -143,400 | h | 8,796,228 |
| FY 2019 Appropriated Base | | 8,744,345 | | | | -145,400 | | 0,730,220 |
| 1 / Program increase - State Partnership Program | | 0,1 44,040 | | | | (3,600) | | |
| 1 / Program increase - cyber protection teams | | | | | | (1,300) | | |
| Program increase - training and operational support of the southwest border | | | | | | (8,000) | | |
| 1 / Trauma Training | | | | | | (1,200) | | |
| 1 / Wildfire Training | | | | | | (5,500) | | |
| 2 / Blended retirement overestimation | | | | | | (-29,000) | | |
| 2 / Excess growth for Pay Group A Training | | | | | | (-19,000) | | |
| 2 / Excess to requirement for Pay Group F Training | | | | | | (-10,000) | | |
| Undistributed - historical unobligated balances | | | | | | (-68,000) | | |
| Undistributed - rate adjustments | | | | | | (-7,000) | | |
| Undistributed - revised estimate | | | | | | (-30,000) | | |
| FY 2019 OCO (Title IX) | | 195,283 | | | | | | |
| Subtotal Budget Activity 01: Reserve Component Training and Support | | 8,939,628 | | | | -143,400 | | 8,796,228 |
| Grand Total National Guard Personnel, Army, 2019/2019 | | 8,939,628 | | | | -143,400 | | 8,796,228 |
| Financing | | | | | | | | |
| APPROPRIATION, P.L. 115-245 (Base) APPROPRIATION, P.L. 115-245 (OCO) | | 8,744,345 195,283 | | | | -143,400 | | 8,600,945 195,283 |
| TOTAL FINANCING - FY 2019 PROGRAM | | 8,939,628 | | | | -143,400 | | 8,796,228 |

Footnotes:

- 1 / One of the congressional reports specifically provided funds for this item using the phrases "only for" or "only to," or the item appears in one of the project level tables. Congressional prior approval is required before decreasing funds on this program.
- 2 / This effort was specifically reduced by one or more of the congressional committees. Below Threshold Reprogramming (BTR) authority cannot be used to restore specific congressional reductions.

For Military Personnel, the Below Threshold Reprogramming limitation is \$10 million.

| | Base for R | | _ | Action | S | | | | |
|------------------------------|--|---------------|--|--|-------------|---|--------------------|---------------|---|
| | | (Dollars in T | housands) | | | | | | |
| Appropriation Account Title: | | | | | | | Fiscal Year Progra | m: | |
| Operation and Main | tenance, Army , 2019/2019 (2020A) | | | | | | | 2019 | |
| | Line Item Congre | | se Presented to s in Printed ification | Approved Changes Prior to Final Congressional Action | | Changes Reflecting Congressional Action/Intent | | Congression | ase Reflecting nal/Presidential ction |
| | а | Quantity b | Amount c | Quantity d | Amount e | Quantity f | Amount a | Quantity h | Amount |
| Budget Activity 01: Operat | ing Forces | , p | 41,782,165 | u | Е | ' | -1,064,933 | " | 40,717,23 |
| Dauget Additity of Coperat | FY 2019 Appropriated Base | | 25,905,788 | | | | -1,004,333 | | 70,111,23 |
| 1 / | Program increase - Integrated Head Protection System | | 23,303,700 | | | | (33,000) | | |
| | Program increase - PFOS/PFOA treatment, sampling, site | | | | | | (17,000) | | |
| 17 | investigations | | | | | | (17,000) | | |
| 1 / | ** | | | | | | (10,000) | | |
| 1 / | • | | | | | | (4,250) | | |
| 1 / | Program increase - aerial weapons scoring system | | | | | | (3,000) | | |
| 1/ | | | | | | | (8,500) | | |
| ., | requirement | | | | | | (0,000) | | |
| 1 / | Program increase - energy resilience | | | | | | (2,500) | | |
| 1 / | Program increase - multi-mission support vessel | | | | | | (18,000) | | |
| 1 / | Program increase - prevention of child abuse and training on | | | | | | (1,000) | | |
| | safe childcare practices | | | | | | | | |
| 2 / | , | | | | | | (-8,455) | | |
| 2 / | Excess travel - Force Readiness Operations Support | | | | | | (-1,860) | | |
| | Excess growth - Echelons Above Brigade | | | | | | (-25,000) | | |
| | Excess growth - Force Readiness Operations Support | | | | | | (-11,300) | | |
| | Excess growth - Maneuver Units | | | | | | (-83,793) | | |
| 1 | Program decrease not properly accounted - Aviation Assets | | | | | | (-50,000) | | |
| 1 | Program decrease not properly accounted - Maneuver Units | | | | | | (-110,000) | | |
| | Remove one-time fiscal year 2018 increase - Base | | | | | | (-50,000) | | |
| | Operations Support Remove one-time fiscal year 2018 increase - U.S. European Command | | | | | | (-9,000) | | |
| | Transfer to title IX - Maneuver Units | | | | | | (-150,000) | | |
| | Transfer to title IX - Force Readiness Operations Support | | | | | | (-300,000) | | |
| | Transfer to title IX - Land Forces Depot Maintenance |] | | | | | (-150,000) | | |
| | Unjustified growth - Base Operations Support |] | | | | | (-24,155) | | |
| | Unjustified growth - Theater Level Assets |] | | | | | (-90,000) | | |
| | Unjustified program growth - Aviation Assets | | | | | | (-75,000) | | |
| | Excess Cash Balances (Section 8132) |] | | | | | (-50,000) | | |
| | Fuel Increase (Section 8118) | | | | | | (85,158) | | |
| | Undistributed - Historical Unobligation |] | | | | | (-309,157) | | |
| | Undistributed - Overestimation of Civilian FTE Targets |] | | | | | (-68,621) | | |
| | Dublic Law 445 CO land as a station at Court start Court and | | | | | | (4,000) | | |

1 / Public-Law 115-68 Implementation at Combatant Commands

Working Capital Fund Excess Carryover

(-20,000)

(1,000)

(Dollars in Thousands)

Appropriation Account Title: Fiscal Year Program:

0040/0040 (0000 A)

| Operation and Maintenance, Army , 2019/2019 (2020A) | | | | | | | 2019 | |
|--|---------------|--|---------------|---------------------------------|---------------|---|---------------|--|
| Line Item | Congres | se Presented to s in Printed ification | | hanges Prior to essional Action | | es Reflecting onal Action/Intent | Congression | Base Reflecting enal/Presidential Action |
| a | Quantity b | Amount c | Quantity d | Amount e | Quantity f | Amount g | Quantity h | Amount |
| 4/ The following line items have been identified in the Explanatory Statement as requiring a prior approval reprogramming for transfers in excess of \$15 million out of these lines for Title II funds: Maneuver Units; Modular Support Brigades; Aviation assets; Land Forces Operations Support; Force Readiness Operations Support; Land Forces Depot Maintenance; Base Operations Support; Facilities Sustainment, Restoration, and Modernization; and Specialized Skill Training. FY 2019 OCO (Title IX) Unjustified growth - Additional Activities Unjustified growth - Force Readiness Operations Support Unjustified growth - Land Forces Systems Readiness Undistributed - Fiscal year 2018 decrease not properly accounted Transfer from title II - Maneuver Units Transfer from title II - Force Readiness Operations Support | | 15,876,377 | | | | (-65,000) (-37,000) (-75,000) (-85,000) (150,000) (300,000) (150,000) | ï | |
| Subtotal Budget Activity 01: Operating Forces | | 41,782,165 | | | | -1,064,933 | | 40,717,232 |
| Budget Activity 02: Mobilization FY 2019 Appropriated Base Unjustified growth - Army Prepositioned Stocks Unjustified growth - Strategic Mobility Fuel Increase (Section 8118) FY 2019 OCO (Title IX) | | 1,110,932 952,179 158,753 | | | | -35,166 (-11,000) (-16,000) (66) | | 1,075,766 |
| Subtotal Budget Activity 02: Mobilization | | 1,110,932 | | | | -35,166 | | 1,075,766 |
| Budget Activity 03: Training and Recruiting FY 2019 Appropriated Base 1 / Program increase - Junior Reserve Officer Training Corps Program decrease not properly accounted - Professional Development Education Program decrease not properly accounted - Specialized Skill Training Program decrease not properly accounted - Training Support Unjustified program growth - Professional Development Education Unjustified program growth - Recruiting and Advertising FFRDC Reductions (Section 8024) Fuel Increase (Section 8118) Undistributed - Historical Unobligation Undistributed - Overestimation of Civilian FTE Targets | | 5,141,369 5,141,369 | | | | -186,578 (6,140) (-7,000) (-20,000) (-30,000) (-1,157) (-86,877) (-849) (17,679) (-54,684) (-9,830) | | 4,954,791 |

Base for Reprogramming Actions (Dollars in Thousands) Appropriation Account Title: Fiscal Year Program: Operation and Maintenance, Army, 2019/2019 (2020A) 2019 Program Base Presented to **Program Base Reflecting** Approved Changes Prior to Changes Reflecting Line Item Congress in Printed Congressional/Presidential **Final Congressional Action** Congressional Action/Intent Justification Action Quantity Amount Quantity Amount Quantity Amount Quantity Amount а The following line items have been identified in the Explanatory Statement as requiring a prior approval reprogramming for transfers in excess of \$15 million out of these lines for Title II funds: Maneuver Units; Modular Support Brigades; Aviation assets; Land Forces Operations Support; Force Readiness Operations Support; Land Forces Depot Maintenance; Base Operations Support; Facilities Sustainment, Restoration, and Modernization; and Specialized Skill Training. The following line items have been identified in the Explanatory Statement as requiring a prior approval reprogramming for transfers in excess of \$15 million into these lines for Title II funds: Other Personnel Support/Recruiting and Advertising Subtotal Budget Activity 03: Training and Recruiting 5,141,369 -186.578 4.954.791 Budget Activity 04: Administration and Servicewide Activities 12,185,351 -254,767 11,930,584 FY 2019 Appropriated Base 10,009,981 1 / Program increase - Army support to Capitol 4th (3,564)1 / Program increase - SOUTHCOM ISR requirements (7,130)2 / Classified adjustment (-2.820)Program decrease not properly accounted - Other Service (-14,000)Support Section 8065 - Transfer to X-year (-62,484)Unjustified growth - Central Supply Activities (-10,000)Unjustified growth - Other Personnel Support (-30,000)FFRDC Reductions (Section 8024) (-5,375)Fuel Increase (Section 8118) (196)Undistributed - Historical Unobligation (-119,429)Undistributed - Overestimation of Civilian FTE Targets (-21,549)FY 2019 OCO (Title IX) 2,175,370 Subtotal Budget Activity 04: Administration and Servicewide Activities 12,185,351 -254,767 11,930,584

Base for Reprogramming Actions (Dollars in Thousands) Appropriation Account Title: Operation and Maintenance, Army, 2019/2019 (2020A) Fiscal Year Program: 2019

| Line Item | Congre | Program Base Presented to Congress in Printed Justification | | Changes Prior to gressional Action | _ | es Reflecting onal Action/Intent | Congression | Base Reflecting onal/Presidential Action |
|---|---------------|---|---------------|---------------------------------------|---------------|-------------------------------------|---------------|--|
| а | Quantity b | Amount c | Quantity d | Amount e | Quantity f | Amount q | Quantity h | Amount i |
| Grand Total Operation and Maintenance, Army , 2019/2019 | | 60,219,817 | | | | -1,541,444 | | 58,678,373 |
| Financing | | | | | | | | |
| APPROPRIATION, P.L. 115-245 (Base) APPROPRIATION, P.L. 115-245 (OCO) | | 42,009,317 18,210,500 | | | | -1,926,319 338,000 | | 40,082,998 18,548,500 |
| Fuel Increase (Section 8118) Subtotal General Provision Additions | | | | | | 103,099 | | 103,099 |
| Excess Cash Balances (Section 8132) FFRDC Reductions (Section 8024) Subtotal General Provision Reductions | | | | | | -50,000 -6,224 | | -56,224 |
| TOTAL FINANCING - FY 2019 PROGRAM | | 60,219,817 | | | | -1,541,444 | | 58,678,373 |

Footnotes:

- 1 / One of the congressional reports specifically provided funds for this item using the phrases "only for" or "only to," or the item appears in one of the project level tables. Congressional prior approval is required before decreasing funds on this program.
- 2 / This effort was specifically reduced by one or more of the congressional committees. Below Threshold Reprogramming (BTR) authority cannot be used to restore specific congressional reductions.
- 4/ The following line items have been identified in the Explanatory Statement as requiring a prior approval reprogramming for transfers in excess of \$15 million out of these lines for Title II funds: Maneuver Units; Modular Support Brigades; Aviation assets; Land Forces Operations Support; Force Readiness Operations Support; Land Forces Depot Maintenance; Base Operations Support; Facilities Sustainment, Restoration, and Modernization; and Specialized Skill Training.
- 5/ The line item Other Personnel Support/Recruiting and Advertising has been identified in the Explanatory Statement as requiring a prior approval reprogramming for transfers in excess of \$15 million into this line item for Title II funds.
- 6 / Operation and Maintenance, Army funding was specifically provided "only for" the cyberspace activities program. These cyberspace activities are defined by the program, project, or activity (PPAs) that comprise the classified cyberspace activities information technology investment budget request for FY 2019. Congressional prior approval reprogramming is required for all transfers or realignments of these funds out of a PPA supporting the cyberspace activities program into any other PPA. Below Threshold Reprogramming (BTR) authority may be used only when funding is realigned among PPAs within the "cyberspace activities" programs that are funded in the same appropriation. The BTR limitations applicable to the appropriation apply.

For Operation and Maintenance, the Below Threshold Reprogramming limitation is \$15 million.

Base for Reprogramming Actions (Dollars in Thousands) Appropriation Account Title: Fiscal Year Program: Operation and Maintenance, Army, 2019/XXXX (2020AX) 2019 Program Base Presented to Program Base Reflecting Approved Changes Prior to **Changes Reflecting** Line Item **Congress in Printed** Congressional/Presidential **Final Congressional Action** Congressional Action/Intent Justification Action Quantity Quantity Amount Quantity Amount Amount Quantity Amount b **Budget Activity 04: Administration and Servicewide Activities** 62,484 62,484 FY 2019 Appropriated Base Section 8065 - Transfer to X-year (62,484)Subtotal Budget Activity 04: Administration and Servicewide Activities 62,484 62,484 Grand Total Operation and Maintenance, Army, 2019/XXXX 62,484 62,484 Financing APPROPRIATION, P.L. 115-245 (Base) 62,484 62,484 **TOTAL FINANCING - FY 2019 PROGRAM** 62,484 62,484 Footnotes:

For Operation and Maintenance, the Below Threshold Reprogramming limitation is \$15 million.

| Base for Reprogramming Actions | | | | | | | | | | | | |
|---|---|------------------------|---------------------|--------|--|------------------------|---------------------------|---------------------|---|--|-------------|--|
| | (Dollars in | Thousands) | | | | | | | | | | |
| Appropriation Account Title: | | | | | | Fiscal Year Progra | ım: | | | | | |
| Operation and Maintenance, Army Reserve , 2019/2019 (2080A) | | | | | | | 2019 | | | | | |
| | | | | | | | | | | | | |
| Line Item | Program Base Presented to Congress in Printed Justification | | Congress in Printed | | Approved Changes Prior to Final Congressional Action | | Approved Changes Prior to | | Changes Reflecting Congressional Action/Intent | | Congression | Base Reflecting onal/Presidential Action |
| a | Quantity | Amount | Quantity | Amount | Quantity | Amount | Quantity | Amount | | | | |
| Budget Activity 01: Operating Forces | b | C 2 920 249 | d | е | f | g 420.279 | h | i 2 700 970 | | | | |
| FY 2019 Appropriated Base | | 2,839,248 2,797,361 | | | | -130,378 | | 2,708,870 | | | | |
| Fiscal year 2018 decrease not properly accounted - Aviation Assets | | 2,797,301 | | | | (-5,000) | | | | | | |
| Fiscal year 2018 decrease not properly accounted - Echelons Above Brigade | | | | | | (-20,000) | | | | | | |
| Fiscal year 2018 decrease not properly accounted - Land Forces Depot Maintenance | | | | | | (-10,000) | | | | | | |
| Fiscal year 2018 decrease not properly accounted - Modular Support Brigades Program decrease not properly accounted - Base Operations | | | | | | (-4,000) | | | | | | |
| Support Unjustified growth - Force Readiness Operations Support | | | | | | (-18,000) (-17,000) | | | | | | |
| Unjustified growth - Land Forces Operations Support | | | | | | (-14,000) | | | | | | |
| Fuel Increase (Section 8118) | | | | | | (5,129) | | | | | | |
| Undistributed - Historical Unobligation | | | | | | (-32,507) | | | | | | |
| Undistributed - Overestimation of Civilian FTE Targets | | | | | | (-15,000) | | | | | | |
| FY 2019 OCO (Title IX) | | 41,887 | | | | (10,000) | | | | | | |
| Subtotal Budget Activity 01: Operating Forces | | 2,839,248 | | | | -130,378 | | 2,708,870 | | | | |
| Budget Activity 04: Administration and Servicewide Activities | | 119,548 | | | | | | 119,548 | | | | |
| FY 2019 Appropriated Base | | 119,548 | | | | | | | | | | |
| Subtotal Budget Activity 04: Administration and Servicewide Activities | | 119,548 | | | | | | 119,548 | | | | |
| Grand Total Operation and Maintenance, Army Reserve , 2019/2019 | | 2,958,796 | | | | -130,378 | | 2,828,418 | | | | |
| Financing | | | | | | | | | | | | |
| APPROPRIATION, P.L. 115-245 (Base) APPROPRIATION, P.L. 115-245 (OCO) | | 2,916,909 41,887 | | | | -135,507 | | 2,781,402 41,887 | | | | |
| Fuel Increase (Section 8118) Subtotal General Provision Additions | | | | | | 5,129 | | 5,129 | | | | |
| TOTAL FINANCING - FY 2019 PROGRAM | | 2,958,796 | | | | -130,378 | | 2,828,418 | | | | |

| Base for F | Reprog | ramming | Action | ıs | | | | |
|---|--|--|---|---|-------------------------|-------------------------------------|------------------------------|--|
| | (Dollars in | Thousands) | | | | | | |
| Appropriation Account Title: | | | | | | Fiscal Year Progra | ım: | |
| Operation and Maintenance, Army Reserve , 2019/2019 (2080A) | | | | | | | 2019 | |
| | _ | | | | | | | |
| Line Item | Congre | ase Presented to ess in Printed etification | Approved Changes Prior to Final Congressional Action | | _ | es Reflecting onal Action/Intent | Congression | Base Reflecting onal/Presidential Action |
| a | Quantity | Amount | Quantity | Amount | Quantity | Amount | Quantity | Amount : |
| Footnotes: 7 / Operation and Maintenance, Army Reserve funding was speci project, or activity (PPAs) that comprise the classified cyberspireprogramming is required for all transfers or realignments of t Reprogramming (BTR) authority may be used only when funding The BTR limitations applicable to the appropriation apply. For Operation and Maintenance, the Below Threshold Reprog | ace activities these funds of ing is realign | s information tech out of a PPA supped ed among PPAs | nology investoring the conting the conting the continuity in the "continuity" | stment budget red yberspace activiti | quest for FY es program | 2019 . Congressi into any other PP | onal prior ap A. Below Th | proval reshold |

Base for Reprogramming Actions (Dollars in Thousands) Appropriation Account Title: Fiscal Year Program: Operation and Maintenance, Army National Guard, 2019/2019 (2065A) 2019 Program Base Presented to **Program Base Reflecting** Approved Changes Prior to Changes Reflecting Line Item **Congress in Printed** Congressional/Presidential Congressional Action/Intent **Final Congressional Action** Justification Action Quantity Amount Quantity Amount Quantity Amount Quantity Amount а d **Budget Activity 01: Operating Forces** 7.074.824 -259.829 6.814.995 FY 2019 Appropriated Base 6,964,850 1 / Program increase - Army National Guard preventative mental (4,000)1 / Program increase - advanced trauma training program (1,200)1 / Program increase - cyber protection teams (500)1 / Program increase - expanded training environment (1,000)1 / Program increase - training and operational support of the (2,000)southwest border 1 / Wildfire Training (1,000)2 / Training excess growth (-11, 169)2 / Transportation excess growth (-2,605)Excess growth - Management and Operational Headquarters (-3,465)Fiscal year 2018 decrease not properly accounted -(-5,000)Management and Operational Headquarters Undistributed - Historical Unobligation (-103,893)Program decrease not properly accounted - Base Operations (-25,000)Support Program decrease not properly accounted - Force Readiness (-20,000)Operations Support Program decrease not properly accounted - Modular Support (-8,000)Program decrease not properly accounted for - Maneuver (-20.000)Undistributed - Unjustified growth (-82,572)Fuel Increase (Section 8118) (12,175)6 / Section 8118 of the FY 2019 Defense Appropriations Act (-485)(P.L. 115-245) added amounts appropriated in Title II, Operation and Maintenance (O&M), by \$750 million to reflect higher than budgeted fuel costs. Because the Components purchase fuel using both base and overseas contingency operations funds; this increase has been allocated proportionally to base and OCO O&M appropriations. General Provision 8118, funds have been realigned for fuel

109,974

increases from base, \$-0.485 million, to OCO, \$+0.485 million, to reflect congressional intent for proper execution.

FY 2019 OCO (Title IX)

Base for Reprogramming Actions (Dollars in Thousands) Appropriation Account Title: Fiscal Year Program: Operation and Maintenance, Army National Guard, 2019/2019 (2065A) 2019 Program Base Presented to **Program Base Reflecting** Approved Changes Prior to Changes Reflecting Line Item **Congress in Printed** Congressional/Presidential Congressional Action/Intent **Final Congressional Action** Justification Action Quantity Amount Quantity Amount Quantity Amount Quantity Amount а d Section 8118 of the FY 2019 Defense Appropriations Act (485)(P.L. 115-245) added amounts appropriated in Title II, Operation and Maintenance (O&M), by \$750 million to reflect higher than budgeted fuel costs. Because the Components purchase fuel using both base and overseas contingency operations funds; this increase has been allocated proportionally to base and OCO O&M appropriations. General Provision 8118, funds have been realigned for fuel increases from base, \$-0.485 million, to OCO, \$+0.485 million, to reflect congressional intent for proper execution. Subtotal Budget Activity 01: Operating Forces 7,074,824 -259,829 6,814,995 **Budget Activity 04: Administration and Servicewide Activities** 435,200 -8,460 426,740 FY 2019 Appropriated Base 434,445 1 / Program increase - State Partnership Program (3,800)Undistributed - Historical Unobligation (-6,832)Undistributed - Unjustified growth (-5,428)The following line items have been identified in the Explanatory Statement as requiring a prior approval reprogramming for transfers in excess of \$15 million into these lines for Title II funds: Other Personnel FY 2019 OCO (Title IX) 755 Subtotal Budget Activity 04: Administration and Servicewide Activities 435,200 426,740 -8,460 Grand Total Operation and Maintenance, Army National Guard, 2019/2019 7,510,024 -268,289 7,241,735 Financing 7,399,295 -280,949 APPROPRIATION, P.L. 115-245 (Base) 7,118,346 APPROPRIATION, P.L. 115-245 (OCO) 110.729 111.214 485 Fuel Increase (Section 8118) 12,175 **Subtotal General Provision Additions** 12,175 **TOTAL FINANCING - FY 2019 PROGRAM** 7,510,024 -268,289 7,241,735

Base for Reprogramming Actions (Dollars in Thousands) **Appropriation Account Title:** Fiscal Year Program: Operation and Maintenance, Army National Guard, 2019/2019 (2065A) 2019 Program Base Presented to Program Base Reflecting Approved Changes Prior to **Changes Reflecting** Line Item **Congress in Printed** Congressional/Presidential **Final Congressional Action** Congressional Action/Intent Justification Quantity Quantity Quantity Amount Quantity Amount Amount Amount а d Footnotes:

- 1 / One of the congressional reports specifically provided funds for this item using the phrases "only for" or "only to," or the item appears in one of the project level tables. Congressional prior approval is required before decreasing funds on this program.
- 2 / This effort was specifically reduced by one or more of the congressional committees. Below Threshold Reprogramming (BTR) authority cannot be used to restore specific congressional reductions.
- 5/ The line item Other Personnel Support/Recruiting and Advertising has been identified in the Explanatory Statement as requiring a prior approval reprogramming for transfers in excess of \$15 million into this line item for Title II funds.
- 6 / Section 8118 of the FY 2019 Defense Appropriations Act (P.L. 115-245) increased amounts appropriated in Title II, Operation and Maintenance (O&M), by \$750 million to reflect higher than budgeted fuel costs. Because the Components purchase fuel using both base and overseas contingency operations funds; this increased has been allocated proportionally to base and OCO O&M appropriations. General Provision 8118, funds have been realigned for fuel savings from base, \$-0.485 million, to OCO, \$+0.485 million, to reflect congressional intent for proper execution.
- 7 / Operation and Maintenance, Army National Guard funding was specifically provided "only for" the cyberspace activities program. These cyberspace activities are defined by the program, project, or activity (PPAs) that comprise the classified cyberspace activities information technology investment budget request for FY 2019. Congressional prior approval reprogramming is required for all transfers or realignments of these funds out of a PPA supporting the cyberspace activities program into any other PPA. Below Threshold Reprogramming (BTR) authority may be used only when funding is realigned among PPAs within the "cyberspace activities" programs that are funded in the same appropriation. The BTR limitations applicable to the appropriation apply.

For Operation and Maintenance, the Below Threshold Reprogramming limitation is \$15 million.

Base for Reprogramming Actions (Dollars in Thousands) Appropriation Account Title: Fiscal Year Program: **Environmental Restoration, Army, 2019/XXXX (0810AX)** 2019 **Program Base Presented to Program Base Reflecting** Approved Changes Prior to **Changes Reflecting** Line Item **Congress in Printed** Congressional/Presidential **Final Congressional Action** Congressional Action/Intent Justification Action Quantity Amount Quantity Amount Quantity Amount Quantity Amount b d Budget Activity 01: Department of the Army 203,449 32,360 235,809 FY 2019 Appropriated Base 203,449 Remediating contamination caused by perfluorinated (25,000)chemicals Program Increase (7,360)Subtotal Budget Activity 01: Department of the Army 203,449 32,360 235,809 Grand Total Environmental Restoration, Army, 2019/XXXX 203,449 32,360 235,809 Financing 203,449 32,360 APPROPRIATION, P.L. 115-245 (Base) 235,809 **TOTAL FINANCING - FY 2019 PROGRAM** 203,449 235,809 32,360

Footnotes:

^{1 /} One of the congressional reports specifically provided funds for this item using the phrases "only for" or "only to," or the item appears in one of the project level tables. Congressional prior approval is required before decreasing funds on this program.

UNCLASSIFIED Base for Reprogramming Actions (Dollars in Thousands) Appropriation Account Title: Fiscal Year Program: Afghanistan Security Forces Fund, 2019/2020 (2091A) 2019 **Program Base Presented to Program Base Reflecting** Approved Changes Prior to **Changes Reflecting** Line Item **Congress in Printed** Congressional/Presidential **Final Congressional Action** Congressional Action/Intent Justification Action Quantity Amount Quantity Amount Quantity Amount Quantity Amount d **Budget Activity 06: Afghan National Army** 1,929,027 -164,623 1,764,404 FY 2019 OCO (Title IX) 1,929,027 **Undistributed Reduction** (-164,623)Subtotal Budget Activity 06: Afghan National Army 1,929,027 -164,623 1,764,404 **Budget Activity 07: Afghan National Police** 726,264 766,264 -40,000 FY 2019 OCO (Title IX) 766,264 **Undistributed Reduction** (-40,000)Subtotal Budget Activity 07: Afghan National Police 766,264 -40,000 726,264 **Budget Activity 08: Afghan Air Force** 1,802,130 -74,827 1,727,303 FY 2019 OCO (Title IX) 1,802,130 **Undistributed Reduction** (-74,827)Subtotal Budget Activity 08: Afghan Air Force 1,802,130 -74,827 1,727,303 **Budget Activity 09: Afghan Special Security Forces** 702,029 702,029 FY 2019 OCO (Title IX) 702,029 Subtotal Budget Activity 09: Afghan Special Security Forces 702,029 702,029 Grand Total Afghanistan Security Forces Fund, 2019/2020 5,199,450 -279,450 4,920,000

5,199,450

5,199,450

Footnotes:

For Afghanistan Security Forces Fund, the Below Threshold Reprogramming limitation is \$20 million.

Financing

APPROPRIATION, P.L. 115-245 (OCO)

TOTAL FINANCING - FY 2019 PROGRAM

4,920,000

4,920,000

-279,450

-279,450

Base for Reprogramming Actions (Dollars in Thousands) Appropriation Account Title: Fiscal Year Program: Counter-Islamic State of Irag and the Levant Train and Equip Fund, 2019/2020 (2099A) 2019 **Program Base Presented to Program Base Reflecting** Approved Changes Prior to **Changes Reflecting** Line Item **Congress in Printed** Congressional/Presidential **Final Congressional Action** Congressional Action/Intent Justification Action Quantity Amount Quantity Amount Quantity Amount Quantity Amount Budget Activity 01: Counter-ISIS Train and Equip Fund (CTEF) 1,400,000 -47,800 1,352,200 FY 2019 OCO (Title IX) 1,400,000 2 / Non-NATO standard weapons insufficient budget justification (-47,800)Subtotal Budget Activity 01: Counter-ISIS Train and Equip Fund (CTEF) 1,400,000 -47,800 1,352,200 Grand Total Counter-Islamic State of Iraq and the Levant Train and Equip Fund, 1,400,000 -47,800 1,352,200 2019/2020 Financing APPROPRIATION, P.L. 115-245 (OCO) 1,400,000 -47,800 1,352,200 **TOTAL FINANCING - FY 2019 PROGRAM** 1,400,000 -47,800 1,352,200 Footnotes:

^{2 /} This effort was specifically reduced by one or more of the congressional committees. Below Threshold Reprogramming (BTR) authority cannot be used to restore specific congressional

(Dollars in Thousands)

Appropriation Account Title: Fiscal Year Program:

Aircraft Procurement, Army, 2019/2021 (2031A) 2019

| | | Line Item | Congre | ase Presented to ess in Printed stification | | Changes Prior to gressional Action | _ | es Reflecting onal Action/Intent | Congression | Base Reflecting onal/Presidential Action |
|--------------|------------------|---|---------------|---|---------------|---------------------------------------|---------------|-------------------------------------|---------------|--|
| | | а | Quantity b | Amount c | Quantity d | Amount e | Quantity f | Amount g | Quantity h | Amount i |
| Budget Activ | vity 01: Aircraf | ft | | | | | | | | |
| 01 | | Utility F/W Aircraft | | 744 | | | | 17,900 | | 18,644 |
| | | FY 2019 Appropriated Base | | 744 | | | | , | | -,- |
| | 1 / | Program increase - EMARSS-E | | | | | | (17,900) | | |
| 01 | | MQ-1 UAV | 10 | 103,326 | | | | 60,000 | 10 | 163,326 |
| | | FY 2019 Appropriated Base | 4 | 43,326 | | | | | | |
| | 1 / | Program increase - service life extension | | | | | | (60,000) | | |
| | | FY 2019 OCO (Title IX) | 6 | 60,000 | | | | | | |
| 01 | | RQ-11 (RAVEN) | | 46,416 | | | | | | 46,416 |
| | | FY 2019 Appropriated Base | | 46,416 | | | | | | |
| 01 | | Helicopter, Light Utility (LUH) | | | | | 4 | 34,000 | 4 | 34,000 |
| | | FY 2019 Appropriated Base | | | | | | | | |
| | 1 / | Program increase - four aircraft | | | | | (4) | (34,000) | | |
| 01 | | AH-64 Apache Block IIIA Reman | 48 | 753,248 | | | | | 48 | 753,248 |
| | | FY 2019 Appropriated Base | 48 | 753,248 | | | | | | |
| 01 | | AH-64 Apache Block IIIA Reman Advance Procurement | | 174,550 | | | | | | 174,550 |
| | | (CY) | | | | | | | | , |
| | | FY 2019 Appropriated Base | | 174,550 | | | | | | 450.00 |
| 01 | | AH-64 Apache Block IIIB New Build | 12 | 284,687 | | | 6 | 168,000 | 18 | 452,687 |
| | 4 / | FY 2019 Appropriated Base | 12 | 284,687 | | | (0) | (400,000) | | |
| | 1 / | Program increase - six aircraft for the Army National Guard | | | | | (6) | (168,000) | | |
| 01 | | AH-64 Apache Block IIIB New Build Advance Procurement (CY) | | 58,600 | | | | | | 58,600 |
| | | FY 2019 Appropriated Base | | 58,600 | | | | | | |
| 01 | | UH-60 Blackhawk M Model (MYP) | 50 | 1,010,056 | | | 8 | 148,765 | 58 | 1,158,821 |
| 0. | | FY 2019 Appropriated Base | 49 | 988,810 | | | | 140,700 | | 1,100,021 |
| | 1 / | •• • | _ | 300,010 | | | (8) | (156,000) | | |
| | | Airframe unit cost savings from multiyear procurement | | | | | (-) | (-7,235) | | |
| | | FY 2019 OCO (Title IX) | 1 | 21,246 | | | | (',===) | | |
| | | UH-60 Blackhawk M Model (MYP) Advance Procurement |] | , | | | | | | |
| 01 | | (CY) | | 106,150 | | | | | | 106,150 |
| | | FY 2019 Appropriated Base | | 106,150 | | | | | | |
| 01 | | UH-60 Black Hawk A and L Models | 18 | 146,138 | | | | 2,000 | 18 | 148,138 |
| | | FY 2019 Appropriated Base | 18 | 146,138 | | | | | | |
| | 1 / | ARNG UH/HH-60 Black Hawk SWIR integration | | | | | | (4,000) | | |
| | 2 / | Unclear justification | | | | | | (-2,000) | | |

(Dollars in Thousands)

Appropriation Account Title: Fiscal Year Program:

Aircraft Procurement, Army, 2019/2021 (2031A)

| | Line Item | Congres | se Presented to s in Printed ification | | Changes Prior to ressional Action | Changes Reflecting Congressional Action/Intent | | Program Base Reflecting Congressional/Presidentia Action | |
|--------------|--|---------------|--|---------------|-----------------------------------|---|-----------------------------|--|----------|
| | а | Quantity b | Amount c | Quantity d | Amount e | Quantity f | Amount a | Quantity h | Amount |
| 01 | CH-47 Helicopter FY 2019 Appropriated Base FY 2019 OCO (Title IX) 2 / SLEP unit cost discrepancy | 7 6 1 | 124,278 99,278 25,000 | | · | · | -5,000 (-5,000) | 7 | 119,27 |
| 01 | CH-47 Helicopter Advance Procurement (CY) FY 2019 Appropriated Base 2 / SLEP unit cost growth | | 24,235 24,235 | | | | -3,457 (-3,457) | | 20,77 |
| Subtotal Bud | dget Activity 01: Aircraft | | 2,832,428 | | | | 422,208 | | 3,254,63 |
| _ | vity 02: Modification of Aircraft | | | | | | | | |
| 02 | MQ-1 Payload (MIP) FY 2019 OCO (Title IX) 2 / CSP previously funded | | 11,400 11,400 | | | | -11,400 (-11,400) | | |
| 02 | Universal Ground Control Equipment (UAS) FY 2019 Appropriated Base | | 27,114 27,114 | | | | (11,100) | | 27,11 |
| 02 | Gray Eagle Mods2 FY 2019 Appropriated Base FY 2019 OCO (Title IX) | | 129,781 97,781 32,000 | | | | | | 129,78 |
| 02 | Multi Sensor ABN Recon (MIP) FY 2019 Appropriated Base | | 103,274 52,274 | | | | 14,000 | | 117,27 |
| 02 | 1 / Program increase - Guardrail unfunded requirement FY 2019 OCO (Title IX) AH-64 Mods | | 51,000 104,996 | | | | (14,000) | | 104,99 |
| 02 | FY 2019 Appropriated Base CH-47 Cargo Helicopter Mods (MYP) | | 104,996 7,807 | | | | 20,000 | | 27,80 |
| | FY 2019 Appropriated Base 1 / Program increase - improved vibration control system | | 7,807 | | | | (20,000) | | |
| 02 | GRCS SEMA Mods (MIP) FY 2019 Appropriated Base | | 5,573 5,573 | | | | | | 5,57 |
| 02 | ARL SEMA Mods (MIP) FY 2019 Appropriated Base | | 7,522 7,522 | | | | | | 7,52 |
| 02 | EMARSS SEMA Mods (MIP) FY 2019 Appropriated Base | | 20,448 20,448 | | | | 39,800 | | 60,24 |
| 02 | 1 / EMARSS-E Pods Utility/Cargo Airplane Mods FY 2019 Appropriated Base | | 17,719 17,719 | | | | (39,800) | | 17,71 |

(Dollars in Thousands)

Appropriation Account Title: Fiscal Year Program:

Aircraft Procurement, Army, 2019/2021 (2031A) 2019

| | | | Program Ba | se Presented to | Ammu | Names Poloni | C ! | a Deflectiv | Program B | ase Reflecting |
|--------------|----------------|--|---------------|----------------------------|---|--------------|--|-------------|--------------------------------------|----------------|
| | Line Item | | | ss in Printed ification | Approved Changes Prior to Final Congressional Action | | Changes Reflecting Congressional Action/Intent | | Congressional/Presidential Action | |
| | | а | Quantity b | Amount c | Quantity d | Amount e | Quantity f | Amount g | Quantity h | Amount i |
| 02 | | Utility Helicopter Mods | | 6,443 | | | | 26,000 | | 32,443 |
| | | FY 2019 Appropriated Base | | 6,443 | | | | | | |
| | 1 / | Program increase - UH-72 sustainability improvements | | | | | | (10,000) | | |
| | 1 / | Program increase - enhanced ballistic armor protection systems | | | | | | (10,000) | | |
| | 1 / | Program increase - UH-60 weight reduction | | | | | | (6,000) | | |
| 02 | | Network and Mission Plan | | 123,614 | | | | -5,000 | | 118,614 |
| | | FY 2019 Appropriated Base | | 123,614 | | | | | | |
| | 2 / | Aviation mission planning system ECP cost growth | | | | | | (-2,500) | | |
| | 2 / | Improved data modem cost growth | | | | | | (-2,500) | | |
| 02 | | Comms, Nav Surveillance | | 161,969 | | | | -5,000 | | 156,969 |
| | | FY 2019 Appropriated Base | | 161,969 | | | | | | |
| | 2 / | EGI non-recurring ahead of need | | | | | | (-5,000) | | |
| 02 | | Degraded Visual Environment | | 30,000 | | | | | | 30,000 |
| | | FY 2019 Appropriated Base | | 30,000 | | | | | | |
| 02 | | GATM Rollup | | 26,848 | | | | | | 26,84 |
| | | FY 2019 Appropriated Base | | 26,848 | | | | | | |
| 02 | | RQ-7 UAV MODS | | 154,114 | | | | | | 154,114 |
| | | FY 2019 Appropriated Base | | 103,246 | | | | | | |
| | | FY 2019 OCO (Title IX) | | 50,868 | | | | | | |
| 02 | | UAS MODS | | 21,046 | | | | | | 21,040 |
| | | FY 2019 Appropriated Base | | 17,644 | | | | | | |
| | | FY 2019 OCO (Title IX) | | 3,402 | | | | | | |
| Subtotal Bud | get Activity 0 | 2: Modification of Aircraft | | 959,668 | | | | 78,400 | | 1,038,068 |
| Budget Activ | ity 04: Suppo | ort Equipment and Facilities | | | | | | | | |
| 04 | | Aircraft Survivability Equipment | | 57,170 | | | | | | 57,170 |
| | | FY 2019 Appropriated Base | | 57,170 | | | | | | |
| 04 | | Survivability CM | | 5,853 | | | | | | 5,85 |
| | | FY 2019 Appropriated Base | | 5,853 | | | | | | • |
| 04 | | CMWS | | 97,883 | | | | | | 97,883 |
| | | FY 2019 Appropriated Base | | 13,496 | | | | | | |
| | | FY 2019 OCO (Title IX) | | 84,387 | | | | | | |
| 04 | | Common Infrared Countermeasures (CIRCM) | | 60,899 | | | | | | 60,899 |
| | | FY 2019 Appropriated Base | | 36,839 | | | | | | , |
| | | FY 2019 OCO (Title IX) | | 24,060 | | | | | | |
| 04 | | Avionics Support Equipment | | 1,778 | | | | | | 1,778 |
| | | FY 2019 Appropriated Base | | 1,778 | | | | | | , |
| 04 | | Common Ground Equipment | | 34,818 | | | | | | 34,818 |
| | | FY 2019 Appropriated Base | | 34,818 | | | | | | • |

(Dollars in Thousands)

Appropriation Account Title: Fiscal Year Program:

Aircraft Procurement, Army, 2019/2021 (2031A)

| Line Item | | Congre | ogram Base Presented to Congress in Printed Justification | | Approved Changes Prior to Final Congressional Action | | Changes Reflecting Congressional Action/Intent | | Program Base Reflecting Congressional/Presidential Action | |
|---|--|----------|---|----------|--|----------|---|----------|---|--|
| | a | Quantity | Amount | Quantity | Amount | Quantity | Amount | Quantity | Amount | |
| 04 | Aircrew Integrated Systems FY 2019 Appropriated Base | b | 27,243 27,243 | | e | Г | g | h | 27,243 | |
| 04 | Air Traffic Control FY 2019 Appropriated Base | | 63,872 63,872 | | | | | | 63,872 | |
| 04 | Industrial Facilities FY 2019 Appropriated Base | | 1,417 1,417 | | | | | | 1,417 | |
| 04 | Launcher, 2.75 Rocket FY 2019 Appropriated Base | | 1,901 1,901 | | | | | | 1,901 | |
| 04 | Launcher Guided Missile: Longbow Hellfire XM2 FY 2019 Appropriated Base | | 991 991 | | | | | | 991 | |
| Subtotal Budge | et Activity 04: Support Equipment and Facilities | | 353,825 | | | | | | 353,825 | |
| Grand Total Ai | ircraft Procurement, Army, 2019/2021 | | 4,145,921 | | | | 500,608 | | 4,646,529 | |
| Financing | | | | | | | | | | |
| APPROPRIATION, P.L. 115-245 (Base) APPROPRIATION, P.L. 115-245 (OCO) | | | 3,782,558 363,363 | | | | 517,008 -16,400 | | 4,299,566 346,963 | |
| TOTAL FINANCING - FY 2019 PROGRAM | | | 4,145,921 | | | | 500,608 | | 4,646,529 | |

Footnotes:

- 1 / One of the congressional reports specifically provided funds for this item using the phrases "only for" or "only to," or the item appears in one of the project level tables. Congressional prior approval is required before decreasing funds on this program.
- 2 / This effort was specifically reduced by one or more of the congressional committees. Below Threshold Reprogramming (BTR) authority cannot be used to restore specific congressional reductions.

For Procurement, the Below Threshold Reprogramming limitation is \$20 million or 20%, whichever is less, for each budget line item.

2019

(Dollars in Thousands)

Appropriation Account Title: Fiscal Year Program:

Missile Procurement, Army, 2019/2021 (2032A) 2019

| | Line Item | | Congres | se Presented to s in Printed ification | Approved Changes Prior to Final Congressional Action | | Changes Reflecting Congressional Action/Intent | | Program Base Reflecting Congressional/Presidential Action | |
|--------------|----------------|---|---------------|--|--|-------------|---|-------------|---|-------------|
| | | | Quantity b | Amount C | Quantity d | Amount e | Quantity f | Amount a | Quantity h | Amount i |
| Budget Activ | vity 02: Other | Missiles | 1 ~ 1 | | | | | 9 | | • |
| 02 | | Lower Tier Air and Missile Defense (AMD) | | 111,395 | | | | -6,000 | | 105,395 |
| | | FY 2019 Appropriated Base | | 111,395 | | | | | | |
| | 2 / | Prior year carryover of support costs | | | | | | (-6,000) | | |
| 02 | | MSE Missile | 240 | 1,131,276 | | | | | 240 | 1,131,276 |
| | | FY 2019 Appropriated Base | 179 | 871,276 | | | | | | |
| | | FY 2019 OCO (Title IX) | 61 | 260,000 | | | | | | |
| 02 | | INDIRECT FIRE PROTECTION CAPABILITY INC 2-I | | 145,636 | | | | | | 145,636 |
| | | FY 2019 Appropriated Base | | 145,636 | | | | | | |
| 02 | | INDIRECT FIRE PROTECTION CAPABILITY INC 2-I | | 31,286 | | | | | | 31,286 |
| 02 | | Advance Procurement (CY) | | · | | | | | | 31,200 |
| | | FY 2019 Appropriated Base | | 31,286 | | | | | | |
| 02 | | Hellfire Sys Summary | 2,684 | 255,040 | | | | -61,366 | 2,684 | 193,674 |
| | | FY 2019 OCO (Title IX) | 2,684 | 255,040 | | | | | | |
| | 2 / | | | | | | | (-1,366) | | |
| | 2 / | Forward financing support costs | | | | | | (-10,000) | | |
| | | Munitions funded in PL 115-141 | | | | | | (-50,000) | | |
| 02 | | Joint Air-To-Ground Msls (JAGM) | 1,046 | 276,462 | | | -361 | -20,000 | 685 | 256,462 |
| | | FY 2019 Appropriated Base | 1,046 | 276,462 | | | | | | |
| | 2 / | Unit cost and engineering services growth | | | | | | (-20,000) | | |
| | | Quantity adjustment - updated initial estimate based on | | | | | (-361) | | | |
| | | revised pricing | | | | | | | | |
| 02 | | Javelin (Aaws-M) System Summary | 784 | 334,785 | | | | -89,300 | 784 | 245,485 |
| | _ , | FY 2019 Appropriated Base | 709 | 303,665 | | | | | | |
| | 2 / | 1 | | | | | | (-86,500) | | |
| | 2 / | Forward financing support costs | | | | | | (-2,800) | | |
| | | FY 2019 OCO (Title IX) | 75 | 31,120 | | | | | | |
| 02 | | Tow 2 System Summary | 1,472 | 105,014 | | | -33 | -5,901 | 1,439 | 99,113 |
| | | FY 2019 Appropriated Base | 1,472 | 105,014 | | | | | | |
| | 2 / | Advanced procurement cost growth | | | | | | (-3,000) | | |
| | 2 / | | | | | | | (-2,901) | | |
| | | Quantity adjustment - updated estimate based on revised | | | | | (-33) | | | |
| 00 | | pricing | | 40.040 | | | | | | 40.01 |
| 02 | | Tow 2 System Summary Advance Procurement (CY) | | 19,949 | | | | | | 19,949 |
| | | FY 2019 Appropriated Base | | 19,949 | | | | | | |

(Dollars in Thousands)

Appropriation Account Title: Fiscal Year Program:

Missile Procurement, Army, 2019/2021 (2032A)

2019

| Line Item | | Congres | se Presented to s in Printed ification | Approved Changes Prior to Final Congressional Action | | | | Program Base Reflecting Congressional/Presidential Action | | |
|----------------|----------------|---|--|--|---------------|--------------|---------------|---|---------------|-------------|
| a | | | Quantity b | Amount C | Quantity d | ity Amount e | Quantity f | Amount a | Quantity h | Amount i |
| 02 | | Guided MLRS Rocket (GMLRS) | 10,851 | 984,113 | | | -3,033 | -8,606 | 7,818 | 975,507 |
| | | FY 2019 Appropriated Base | 3,267 | 359,613 | | | | | | |
| | 2 / | Production capacity - previously funded requirement | | | | | | (-1,771) | | |
| | 2 / | Reimbursable to direct conversions unaccounted for | | | | | | (-3,754) | | |
| | | Quantity adjustment - updated initial estimate based on revised pricing | | | | | (-663) | | | |
| | | FY 2019 OCO (Title IX) | 7,584 | 624,500 | | | | | | |
| | | Production capacity - previously funded | | | | | | (-3,081) | | |
| | | Quantity adjustment - updated initial estimate based on revised pricing | | | | | (-2,370) | | | |
| 02 | | MLRS Reduced Range Practice Rockets (RRPR) | 2,214 | 20,964 | | | | | 2,214 | 20,964 |
| | | FY 2019 Appropriated Base | 2,214 | 20,964 | | | | | | |
| 02 | | High Mobility Artillery Rocket System (HIMARS) | 24 | 171,138 | | | | | 24 | 171,138 |
| | | FY 2019 OCO (Title IX) | 24 | 171,138 | | | | | | |
| 02 | | LETHAL MINIATURE AERIAL MISSILE SYSTEM (LMAMS | 1,318 | 112,973 | | | -146 | -8,000 | 1,172 | 104,973 |
| | | FY 2019 OCO (Title IX) | 1,318 | 112,973 | | | | | | |
| | | JUON requirement previously funded | | | | | (-146) | (-8,000) | | |
| Subtotal Budg | get Activity 0 | 2: Other Missiles | | 3,700,031 | | | | -199,173 | | 3,500,858 |
| Budget Activit | ty 03: Modifi | cation of Missiles | | | | | | | | |
| 03 | | Patriot Mods | | 313,228 | | | | 10,000 | | 323,228 |
| | | FY 2019 Appropriated Base | | 313,228 | | | | | | |
| | 1 / | Program increase - information coordination systems | | | | | | (10,000) | | |
| 03 | | ATACMS MODS | | 447,236 | | | | -50,000 | | 397,236 |
| | | FY 2019 Appropriated Base | | 221,656 | | | | | | |
| | 2 / | Excess to current production capacity | | | | | | (-50,000) | | |
| | | FY 2019 OCO (Title IX) | | 225,580 | | | | | | |
| 03 | | GMLRS MOD | | 266 | | | | | | 266 |
| | | FY 2019 Appropriated Base | | 266 | | | | | | |
| 03 | | Stinger Mods | | 94,756 | | | | | | 94,756 |
| | | FY 2019 Appropriated Base | | 94,756 | | | | | | |
| 03 | | Avenger Mods | | 48,670 | | | | -17,577 | | 31,093 |
| | | FY 2019 Appropriated Base | | 48,670 | | | | | | |
| | 2 / | M-SHORAD ahead of need | | · | | | | (-17,577) | | |
| 03 | | Itas/Tow Mods | | 3,173 | | | | , | | 3,173 |
| | | FY 2019 Appropriated Base | | 3,173 | | | | | | • |

(Dollars in Thousands)

Appropriation Account Title: Fiscal Year Program:

Missile Procurement, Army, 2019/2021 (2032A)

| | Line Item | | se Presented to ss in Printed tification | Approved Changes Prior to Final Congressional Action | | Changes Reflecting Congressional Action/Intent | | Program Base Reflecting Congressional/Presidential Action | |
|---|--|---|--|--|-------------|---|--|---|------------------------|
| a | | | Amount c | Quantity | Amount e | Quantity | Amount | Quantity h | Amount |
| 03 | MLRS Mods FY 2019 Appropriated Base 2 / Install funds excess to need 2 / Obsolescence NRE previously funded 2 / Unit cost savings 2 / Reimbursable to direct conversions unaccounted for | b | 505,216 383,216 | | · · | · | -26,218 (-4,270) (-12,300) (-7,600) (-2,048) | | 478,998 |
| 03 | FY 2019 OCO (Title IX) Himars Modifications FY 2019 Appropriated Base | | 122,000 10,196 10,196 | | | | | | 10,196 |
| Subtotal Budget Activity 03: Modification of Missiles | | | 1,422,741 | | | | -83,795 | | 1,338,946 |
| Budget Activity 0 04 | 04: Spares and Repair Parts Spares and Repair Parts FY 2019 Appropriated Base | | 27,737 27,737 | | | | | | 27,737 |
| Subtotal Budget | Activity 04: Spares and Repair Parts | | 27,737 | | | | | | 27,737 |
| Budget Activity 05 05 | 05: Support equipment and facilities Air Defense Targets FY 2019 Appropriated Base Production Base Support FY 2019 Appropriated Base | | 6,417 6,417 1,202 1,202 | | | | | | 6,417 1,202 |
| Subtotal Budget | Activity 05: Support equipment and facilities | | 7,619 | | | | | | 7,619 |
| Grand Total Mis | sile Procurement, Army, 2019/2021 | | 5,158,128 | | | | -282,968 | | 4,875,160 |
| | Financing APPROPRIATION, P.L. 115-245 (Base) APPROPRIATION, P.L. 115-245 (OCO) | | 3,355,777 1,802,351 | | | | -210,521 -72,447 | | 3,145,256 1,729,904 |
| | TOTAL FINANCING - FY 2019 PROGRAM | | 5,158,128 | | | | -282,968 | | 4,875,160 |

Footnotes:

- 1 / One of the congressional reports specifically provided funds for this item using the phrases "only for" or "only to," or the item appears in one of the project level tables. Congressional prior approval is required before decreasing funds on this program.
- 2 / This effort was specifically reduced by one or more of the congressional committees. Below Threshold Reprogramming (BTR) authority cannot be used to restore specific congressional reductions.

For Procurement, the Below Threshold Reprogramming limitation is \$20 million or 20%, whichever is less, for each budget line item.

2019

(Dollars in Thousands)

Appropriation Account Title: Fiscal Year Program:

Procurement of Weapons and Tracked Combat Vehicles, Army, 2019/2021 (2033A)

| | | Line Item | Congres | se Presented to s in Printed fication | | Changes Prior to ressional Action | _ | es Reflecting onal Action/Intent | Congressio | Base Reflecting nal/Presidential Action |
|--------------|----------------|--|---------------|---|---------------|-----------------------------------|----------|-------------------------------------|---------------|---|
| | | а | Quantity b | Amount c | Quantity d | Amount e | Quantity | Amount q | Quantity h | Amount |
| Budget Activ | ity 01: Tracke | ed Combat Vehicles | | | _ u | | | g | | • |
| 01 | | Bradley Program | 61 | 205,000 | | | | | 61 | 205,00 |
| | | FY 2019 OCO (Title IX) | 61 | 205,000 | | | | | | |
| 01 | | Armored Multi Purpose Vehicle (AMPV) | 197 | 710,160 | | | | -37,418 | 197 | 672,74 |
| | | FY 2019 Appropriated Base | 131 | 479,801 | | | | | | |
| | 2 / | Contract savings from combined lot awards | | | | | | (-31,148) | | |
| | 2 / | Reimbursable to direct conversions unaccounted for | | | | | | (-1,195) | | |
| | | FY 2019 OCO (Title IX) | 66 | 230,359 | | | | | | |
| | 2 / | Unit cost adjustment | | • | | | | (-5,075) | | |
| 01 | | Stryker (MOD) | | 287,490 | | | | -160,189 | | 127,30 |
| | | FY 2019 Appropriated Base | | 287,490 | | | | , | | , |
| | 2 / | •••• | | • | | | | (-5,799) | | |
| | 2 / | Revised DVH strategy | | | | | | (-5,000) | | |
| | | Army requested transfer to BA01/Stryker Upgrade | | | | | | (-149,390) | | |
| 01 | | Stryker Upgrade | 3 | 21,900 | | | | 243,390 | 3 | 265,29 |
| | | FY 2019 Appropriated Base | 3 | 21,900 | | | | ,,,,, | | |
| | 1 / | | | • | | | | (94,000) | | |
| | | Army requested transfer from BA01/Stryker (MOD) | | | | | | (149,390) | | |
| 01 | | Bradley Program (MOD) | | 675,424 | | | | -160,000 | | 515,42 |
| | | FY 2019 Appropriated Base | | 625,424 | | | | , | | , |
| | 2 / | Revised A4 acquisition strategy | | • | | | | (-160,000) | | |
| | | FY 2019 OCO (Title IX) | | 50,000 | | | | , , | | |
| 01 | | M109 FOV Modifications | | 26,482 | | | | | | 26,48 |
| | | FY 2019 Appropriated Base | | 26,482 | | | | | | ,,, |
| 01 | | Paladin Integrated Management (PIM) | 36 | 418,802 | | | | 107,100 | 36 | 525,90 |
| | | FY 2019 Appropriated Base | 30 | 351,802 | | | | , | | ,- |
| | 1 / | • • • | | , | | | | (110,000) | | |
| | 2 / | 3 | | | | | | (-2,900) | | |
| | | FY 2019 OCO (Title IX) | 6 | 67,000 | | | | (=, = =) | | |
| 01 | | Improved Recovery Vehicle (M88A2 Hercules) | 38 | 152,854 | | | | | 38 | 152,85 |
| | | FY 2019 Appropriated Base | 26 | 110,500 | | | | | | ,,,, |
| | | FY 2019 OCO (Title IX) | 12 | 42,354 | | | | | | |
| 01 | | Assault Bridge (Mod) | '- | 2,120 | | | | | | 2,12 |
| ٠. | | FY 2019 Appropriated Base | | 2,120 | | | | | | _, |
| 01 | | Assault Breacher Vehicle | 12 | 62,407 | | | | | 12 | 62,40 |
| | | FY 2019 Appropriated Base | 12 | 62,407 | | | | | ' - | 52,40 |
| 01 | | M88 FOV MODS | '2 | 4,517 | | | | | | 4,51 |
| • • | | FY 2019 Appropriated Base | | 4,517 | | | | | | 7,5 |

(Dollars in Thousands)

Appropriation Account Title: Fiscal Year Program:

Procurement of Weapons and Tracked Combat Vehicles, Army, 2019/2021 (2033A)

| | | Line Item | Congres | se Presented to ss in Printed ification | | Changes Prior to ressional Action | _ | es Reflecting onal Action/Intent | Congressio | ase Reflecting nal/Presidential action |
|--------------|-----------------|---|---------------|---|---------------|-----------------------------------|---------------|-------------------------------------|---------------|--|
| | | а | Quantity b | Amount c | Quantity d | Amount | Quantity f | Amount | Quantity h | Amount |
| 01 | | Joint Assault Bridge | 30 | 142,255 | a | е | Т | g -3,109 | n 30 | 139,140 |
| • | | FY 2019 Appropriated Base | 30 | 142,255 | | | | 5,.55 | | 100,11 |
| | 2 / | Unit cost growth | | , | | | | (-2,085) | | |
| | 2 / | - | | | | | | (-1,024) | | |
| 01 | | M1 Abrams Tank (MOD) | | 961,600 | | | | -2,559 | | 959,04° |
| | | FY 2019 Appropriated Base | | 927,600 | | | | , | | • |
| | 2 / | • • • | | , | | | | (-2,559) | | |
| | | FY 2019 OCO (Title IX) | | 34,000 | | | | | | |
| 01 | | Abrams Upgrade Program | 135 | 1,530,999 | | | | -3,756 | 135 | 1,527,243 |
| | | FY 2019 Appropriated Base | 95 | 1,075,999 | | | | | | |
| | 2 / | Reimbursable to direct conversions unaccounted for | | | | | | (-3,756) | | |
| | | FY 2019 OCO (Title IX) | 40 | 455,000 | | | | | | |
| Subtotal Bud | lget Activity 0 | 1: Tracked Combat Vehicles | | 5,202,010 | | | | -16,541 | | 5,185,469 |
| Budget Activ | rity 02: Weapo | ons and Other Combat Vehicles | | | | | | | | |
| 02 | | M240 Medium Machine Gun (7.62MM) | | 2,081 | | | | 12,500 | | 14,58 |
| | | FY 2019 Appropriated Base | | 1,955 | | | | | | |
| | 1 / | Program increase - M240 production | | | | | | (12,500) | | |
| | | FY 2019 OCO (Title IX) | | 126 | | | | | | |
| 02 | | MULTI-ROLE ANTI-ARMOR ANTI-PERSONNEL WEAPONS | S | 23,345 | | | | -3,465 | | 19,880 |
| | | FY 2019 Appropriated Base | | 23,345 | | | | | | |
| | 2 / | Unit cost growth | | | | | | (-3,465) | | |
| 02 | | GUN AUTOMATIC 30MM M230 | | 7,434 | | | | -7,434 | | |
| | | FY 2019 Appropriated Base | | 7,434 | | | | | | |
| | 2 / | Ahead of need | | | | | | (-7,434) | | |
| 02 | | Machine Gun, Cal .50 M2 Roll | | 22,330 | | | | | | 22,330 |
| | | FY 2019 Appropriated Base | | 22,330 | | | | | | |
| 02 | | Mortar Systems | | 24,312 | | | | | | 24,31 |
| | | FY 2019 Appropriated Base | | 12,470 | | | | | | |
| | | FY 2019 OCO (Title IX) | | 11,842 | | | | | | |
| 02 | | XM320 Grenade Launcher Module (GLM) | | 697 | | | | 17,500 | | 18,197 |
| | 4.1 | FY 2019 Appropriated Base | | 697 | | | | (47.500) | | |
| 00 | 1 / | 3 | | 40.000 | | | | (17,500) | | 40.00 |
| 02 | | Compact Semi-Automatic Sniper System | | 46,236 | | | | | | 46,230 |
| 00 | | FY 2019 Appropriated Base | | 46,236 | | | | 4 500 | | 20.00 |
| 02 | | Carbine | | 71,106 | | | | -1,500 | | 69,600 |
| | 2 / | FY 2019 Appropriated Base Unjustified management growth | | 69,306 | | | | (-1,500) | | |
| | 21 | Onjustineu management growth | | | 1 | | | (-1,500) | | |

(Dollars in Thousands)

Appropriation Account Title: Fiscal Year Program:

Procurement of Weapons and Tracked Combat Vehicles, Army, 2019/2021 (2033A)

| | | Line Item | Congre | se Presented to ss in Printed tification | | Changes Prior to ressional Action | _ | es Reflecting nal Action/Intent | Congressio | Base Reflecting mal/Presidential action |
|------------|-----|--|---------------|--|---------------|-----------------------------------|---------------|------------------------------------|---------------|---|
| | | a | Quantity b | Amount c | Quantity d | Amount e | Quantity f | Amount | Quantity h | Amount |
| 02 | | Small Arms - Fire Control | | 7,929 | | | · | -7,929 | | |
| | 2 / | FY 2019 Appropriated Base Undefinitized requirements | | 7,929 | | | | (-7,929) | | |
| 02 | 2 / | Common Remotely Operated Weapons Station | | 39,346 | | | | (-1,525) | | 39,346 |
| 0 2 | | FY 2019 Appropriated Base | | 35,968 | | | | | | 00,010 |
| | | FY 2019 OCO (Title IX) | | 3,378 | | | | | | |
| 02 | | Handgun | | 48,251 | | | | | | 48,251 |
| | | FY 2019 Appropriated Base | | 48,251 | | | | | | , |
| 02 | | MK-19 Grenade Machine Gun Mods | | 1,684 | | | | | | 1,684 |
| | | FY 2019 Appropriated Base | | 1,684 | | | | | | |
| 02 | | M777 Mods | | 3,086 | | | | | | 3,086 |
| | | FY 2019 Appropriated Base | | 3,086 | | | | | | |
| 02 | | M4 Carbine Mods | | 31,575 | | | | 6,500 | | 38,075 |
| | | FY 2019 Appropriated Base | | 31,575 | | | | | | |
| | 1 / | Program increase - free-float rails | | | | | | (6,500) | | |
| 02 | | M2 50 Cal Machine Gun Mods | | 26,520 | | | | -7,422 | | 19,098 |
| | | FY 2019 Appropriated Base | | 21,600 | | | | | | |
| | 2 / | Prior year carryover | | | | | | (-7,422) | | |
| | | FY 2019 OCO (Title IX) | | 4,920 | | | | | | |
| 02 | | M249 Saw Machine Gun Mods | | 3,924 | | | | | | 3,924 |
| | | FY 2019 Appropriated Base | | 3,924 | | | | | | |
| 02 | | M240 Medium Machine Gun Mods | | 6,947 | | | | | | 6,947 |
| | | FY 2019 Appropriated Base | | 6,940 | | | | | | |
| 00 | | FY 2019 OCO (Title IX) | | 0.747 | | | | | | 0.74 |
| 02 | | Sniper Rifles Modifications | | 2,747 2,747 | | | | | | 2,747 |
| 02 | | FY 2019 Appropriated Base M119 Modifications | | 2,747 5,704 | | | | | | 5,704 |
| U <u>Z</u> | | FY 2019 Appropriated Base | | 5,704 5,704 | | | | | | 5,702 |
| 02 | | Mortar Modification | | 3,965 | | | | | | 3,965 |
| V- | | FY 2019 Appropriated Base | | 3,965 | | | | | | 5,500 |
| 02 | | Modifications Less Than \$5.0m (WOCV-WTCV) | | 5,577 | | | | | | 5,577 |
| | | FY 2019 Appropriated Base | | 5,577 | | | | | | 0,011 |

Base for Reprogramming Actions (Dollars in Thousands) Appropriation Account Title: Procurement of Weapons and Tracked Combat Vehicles, Army, 2019/2021 (2033A) Fiscal Year Program: 2019

| | a Items Less Than \$5.0m (WOCV-WTCV) FY 2019 Appropriated Base FY 2019 OCO (Title IX) Production Base Support (WOCV-WTCV) FY 2019 Appropriated Base Small Arms Equipment (Soldier Enh Prog) FY 2019 Appropriated Base Idget Activity 02: Weapons and Other Combat Vehicles Procurement of Weapons and Tracked Combat Vehicles, Army, | Congre | ase Presented to ess in Printed stification | Approved Changes Prior to Final Congressional Action | | Changes Reflecting Congressional Action/Intent | | Program Base Reflectin Congressional/President Action | |
|-----------------------------|---|----------|---|--|--------|---|--------|---|-----------|
| | a | Quantity | Amount | Quantity | Amount | Quantity | Amount | Quantity | Amount |
| | <u>-</u> | b | С | d | е | f | g | h | i |
| 02 | Items Less Than \$5.0m (WOCV-WTCV) | | 4,571 | | | | | | 4,571 |
| | FY 2019 Appropriated Base | | 3,174 | | | | | | |
| | FY 2019 OCO (Title IX) | | 1,397 | | | | | | |
| 02 | Production Base Support (WOCV-WTCV) | | 3,284 | | | | | | 3,284 |
| | FY 2019 Appropriated Base | | 3,284 | | | | | | |
| 02 | | | 1,640 | | | | | | 1,640 |
| | | | 1,640 | | | | | | • |
| Subtotal Budg | et Activity 02: Weapons and Other Combat Vehicles | | 394,291 | | | | 8,750 | | 403,041 |
| Grand Total Pr 2019/2021 | rocurement of Weapons and Tracked Combat Vehicles, Army , | | 5,596,301 | | | | -7,791 | | 5,588,510 |
| | Financing | | | | | | | | |
| | APPROPRIATION, P.L. 115-245 (Base) | | 4,489,118 | | | | -2,716 | | 4,486,402 |
| | APPROPRIATION, P.L. 115-245 (OCO) | | 1,107,183 | | | | -5,075 | | 1,102,108 |
| | TOTAL FINANCING - FY 2019 PROGRAM | | 5,596,301 | | | | -7,791 | | 5,588,510 |

Footnotes:

- 1 / One of the congressional reports specifically provided funds for this item using the phrases "only for" or "only to," or the item appears in one of the project level tables. Congressional prior approval is required before decreasing funds on this program.
- 2 / This effort was specifically reduced by one or more of the congressional committees. Below Threshold Reprogramming (BTR) authority cannot be used to restore specific congressional reductions.

For Procurement, the Below Threshold Reprogramming limitation is \$20 million or 20%, whichever is less, for each budget line item.

(Dollars in Thousands)

Appropriation Account Title: Fiscal Year Program:

Procurement of Ammunition, Army, 2019/2021 (2034A)

| | ioni oi Am | mumuon, Army, 2013/2021 (2034A) | | | | | | | 2013 | |
|--------------|---------------|---|---------------|--|---------------|-----------------------------------|---------------|-------------------------------------|---------------|--|
| | | Line Item | Congre | ase Presented to ss in Printed stification | | Changes Prior to ressional Action | | es Reflecting onal Action/Intent | Congression | Base Reflecting onal/Presidential Action |
| | | a | Quantity b | Amount c | Quantity d | Amount e | Quantity f | Amount g | Quantity h | Amount i |
| Budget Activ | vity 01: Ammu | ınition | | | | | | <u>5</u> | | • |
| 01 | • | Ctg, 5.56mm, All Types | | 45,240 | | | | | | 45,240 |
| | | FY 2019 Appropriated Base | | 41,848 | | | | | | |
| | | FY 2019 OCO (Title IX) | | 3,392 | | | | | | |
| 01 | | CTG, 7.62mm, All Types | | 86,239 | | | | | | 86,239 |
| | | FY 2019 Appropriated Base | | 86,199 | | | | | | |
| | | FY 2019 OCO (Title IX) | | 40 | | | | | | |
| 01 | | CTG, Handgun, All Types | | 20,175 | | | | -999 | | 19,17 |
| | | FY 2019 Appropriated Base | | 20,158 | | | | | | |
| | 2 / | Requirement previously funded for CTG, 99MM high pressure | | | | | | (-999) | | |
| | | test | | | | | | | | |
| | | FY 2019 OCO (Title IX) | | 17 | | | | | | |
| 01 | | CTG, .50 Cal, All Types | | 65,762 | | | | | | 65,76 |
| | | FY 2019 Appropriated Base | | 65,573 | | | | | | |
| | | FY 2019 OCO (Title IX) | | 189 | | | | | | |
| 01 | | CTG, 20mm, All Types | | 9,803 | | | | | | 9,80 |
| | | FY 2019 Appropriated Base | | 8,198 | | | | | | |
| | | FY 2019 OCO (Title IX) | | 1,605 | | | | | | |
| 01 | | CTG, 30mm, All Types | | 102,995 | | | | -17,378 | | 85,61 |
| | 0. / | FY 2019 Appropriated Base | | 77,995 | | | | (4.007) | | |
| | 2 / | <u> </u> | | | | | | (-1,607) | | |
| | 27 | PABM ahead of need | | 05.000 | | | | (-15,771) | | |
| 0.4 | | FY 2019 OCO (Title IX) | | 25,000 | | | | | | 22.72 |
| 01 | | CTG, 40mm, All Types | | 69,781 | | | | | | 69,78 |
| 04 | | FY 2019 Appropriated Base | | 69,781 | | | | | | 45 40 |
| 01 | | 60MM Mortar, All Types | | 45,498 | | | | | | 45,49 |
| | | FY 2019 Appropriated Base | | 45,280 | | | | | | |
| 01 | | FY 2019 OCO (Title IX) | | 218 47,337 | | | | 550 | | 47,88 |
| UI | | 81MM Mortar, All Types | | 46,853 | | | | 330 | | 47,00 |
| | 2 / | FY 2019 Appropriated Base 81MM HE M821 schedule slip | | 40,833 | | | | (-4,450) | | |
| | | Program increase | | | | | | (5,000) | | |
| | 21 | - | | 404 | | | | (3,000) | | |
| 01 | | FY 2019 OCO (Title IX) | | 484 83,003 | | | | -150 | | 82,85 |
| U I | | 120MM Mortar, All Types EV 2019 Appropriated Base | | 83,003 83,003 | | | | -150 | | 02,83 |
| | 2 / | FY 2019 Appropriated Base LAP unit cost growth for 120MM HE M933 | | 03,003 | | | | (-150) | | |
| | 21 | LAT WHILE COST GLOWILLION 12010101 LIE 101999 | | | | | l | (-150) | | |

ARMY

(Dollars in Thousands)

Appropriation Account Title: Fiscal Year Program:

Procurement of Ammunition, Army, 2019/2021 (2034A)

| | | Line Item | Congres | se Presented to s in Printed ification | | changes Prior to ressional Action | | es Reflecting onal Action/Intent | Congression | ase Reflecting nal/Presidential ction |
|----|-----|--|--|--|---------------|-----------------------------------|----------|-------------------------------------|---------------|---|
| | | a | Quantity b | Amount | Quantity d | Amount e | Quantity | Amount | Quantity h | Amount |
| 01 | | Cartridges, Tank, 105MM and 120MM, All Types | - | 168,101 | - u | <u> </u> | | -16,200 | | 151,90° |
| | | FY 2019 Appropriated Base | | 168,101 | | | | | | |
| | 2 / | XM1147 program delays | | | | | | (-8,200) | | |
| | 2 / | 120MM M829A4 schedule slip | | | | | | (-8,000) | | |
| 01 | | Artillery Cartridges, 75MM & 105MM, All Types | | 39,341 | | | | -4,668 | | 34,67 |
| | | FY 2019 Appropriated Base | | 39,341 | | | | | | |
| | 2 / | Requirement previously funded for 105MM IR ILLUM M1064 | | | | | | (-4,668) | | |
| 01 | | Artillery Projectile, 155MM, All Types | | 290,842 | | | | 10,000 | | 300,84 |
| | | FY 2019 Appropriated Base | | 211,442 | | | | · | | • |
| | 1 / | Program increase - M1121 | | | | | | (5,000) | | |
| | | Program increase - M825 | | | | | | (5,000) | | |
| | | M795 Army requested realignment | | | | | | (-33,000) | | |
| | | Bonus Army requested realignment | | | | | | (33,000) | | |
| | | FY 2019 OCO (Title IX) | | 79,400 | | | | | | |
| 01 | | Proj 155mm Extended Range M982 | 2,162 | 173,891 | | | | | 2,162 | 173,89 |
| | | FY 2019 Appropriated Base | 1,189 | 100,906 | | | | | | |
| | | FY 2019 OCO (Title IX) | 973 | 72,985 | | | | | | |
| 01 | | Artillery Propellants, Fuzes and Primers, All | | 300,577 | | | | -30,000 | | 270,57 |
| | | FY 2019 Appropriated Base | | 236,677 | | | | · | | • |
| | 2 / | PGK excess to production capacity | | , | | | | (-30,000) | | |
| | | FY 2019 OCO (Title IX) | | 63,900 | | | | | | |
| 01 | | Mines & Clearing Charges, All Types | | 15,905 | | | | -900 | | 15,00 |
| | | FY 2019 Appropriated Base | | 15,905 | | | | | | ŕ |
| | 2 / | MK7 unit cost growth | | , | | | | (-500) | | |
| | 2 / | MK7 product engineering growth | | | | | | (-400) | | |
| 01 | | Shoulder Launched Munitions, All Types | | 26,745 | | | | -5,450 | | 21,29 |
| | | FY 2019 Appropriated Base | | 4,503 | | | | ., | | , - |
| | 1 / | Program increase - bunker defeat munition unfunded | | , | | | | (5,000) | | |
| | | requirement | | | | | | , | | |
| | | FY 2019 OCO (Title IX) | | 22,242 | | | | | | |
| | 2 / | Program delays | | | | | | (-10,450) | | |
| 01 | | Rocket, Hydra 70, All Types | | 251,185 | | | | 24,500 | | 275,68 |
| | | FY 2019 Appropriated Base | | 211,211 | | | | | | |
| | 1 / | Program increase - unfunded requirement | | | | | | (30,000) | | |
| | 2 / | Guided rockets engineering cost growth | | | | | | (-5,500) | | |
| | | FY 2019 OCO (Title IX) | | 39,974 | | | | | | |
| 01 | | CAD/PAD, All Types | | 10,428 | | | | -1,500 | | 8,92 |
| | | FY 2019 Appropriated Base | | 10,428 | | | | | | |
| | 2 / | Forward funding | | | | | | (-1,500) | | |

(Dollars in Thousands)

Appropriation Account Title: Fiscal Year Program:

Procurement of Ammunition, Army, 2019/2021 (2034A)

| | Demolition Munitions, All Types FY 2019 Appropriated Base FY 2019 OCO (Title IX) Grenades, All Types FY 2019 Appropriated Base 1 / Program increase - M18 variants FY 2019 OCO (Title IX) Signals, All Types FY 2019 Appropriated Base 2 / Forward financing Simulators, All Types FY 2019 Appropriated Base Ammo Components, All Types FY 2019 Appropriated Base Non-Lethal Ammunition, All Types FY 2019 Appropriated Base 2 / Forward financing Items Less Than \$5 Million (AMMO) FY 2019 Appropriated Base FY 2019 OCO (Title IX) Ammunition Peculiar Equipment FY 2019 Appropriated Base First Destination Transportation (AMMO) FY 2019 Appropriated Base | Congre | ase Presented to ss in Printed tification | | Changes Prior to ressional Action | | es Reflecting onal Action/Intent | Congression | Base Reflecting onal/Presidential Action |
|--------------|--|---------------|---|---------------|--------------------------------------|---------------|-------------------------------------|---------------|--|
| | | Quantity b | Amount c | Quantity d | Amount e | Quantity f | Amount g | Quantity h | Amount i |
| 01 | Demolition Munitions, All Types | | 44,661 | | - | - | 3 | | 44,661 |
| | FY 2019 Appropriated Base | | 44,656 | | | | | | |
| | FY 2019 OCO (Title IX) | | 5 | | | | | | |
| 01 | The second secon | | 19,904 | | | | 20,000 | | 39,904 |
| | | | 19,896 | | | | | | |
| | | | | | | | (20,000) | | |
| | · | | 8 | | | | | | |
| 01 | • | | 10,121 | | | | -2,000 | | 8,12 |
| | ••• | | 10,121 | | | | | | |
| | | | | | | | (-2,000) | | |
| 01 | • | | 11,464 | | | | | | 11,464 |
| | | | 11,464 | | | | | | |
| 01 | | | 5,224 | | | | | | 5,22 |
| | ••• | | 5,224 | | | | | | |
| 01 | | | 4,310 | | | | -1,500 | | 2,810 |
| | ••• | | 4,310 | | | | (4.500) | | |
| 0.4 | G Committee of the comm | | 44.050 | | | | (-1,500) | | 44.054 |
| 01 | • | | 11,259 | | | | | | 11,259 |
| | ••• | | 11,193 | | | | | | |
| 04 | , , | | 66 | | | | | | 40.50 |
| 01 | • • | | 10,500 | | | | | | 10,500 |
| 01 | ••• | | 10,500 18,456 | | | | | | 40.45 |
| UI | . , | | , | | | | | | 18,456 |
| 01 | Closeout Liabilities | | 18,456 100 | | | | | | 100 |
| UI | FY 2019 Appropriated Base | | 100 | | | | | | 100 |
| Subtotal Bur | rr 2019 Appropriated Base | | 1,988,847 | | | | -25,695 | | 1,963,152 |
| | ivity 02: Ammunition Production Base Support | | 1,300,047 | | | | -23,093 | | 1,903,132 |
| 02 | Industrial Facilities | | 394,133 | | | | 56,814 | | 450,947 |
| 02 | FY 2019 Appropriated Base | | 394,133 | | | | 30,014 | | 430,341 |
| | 1 / Program increase | | 334,133 | | | | (56,814) | | |
| 02 | Conventional Munitions Demilitarization | | 157,535 | | | | (55,514) | | 157,53 |
| V- | FY 2019 Appropriated Base | | 157,535 | | | | | | 101,000 |
| 02 | Arms Initiative | | 3,771 | | | | | | 3,77 |
| V- | FY 2019 Appropriated Base | | 3,771 | | | | | | 5,77 |
| Cubtotal D | | | | | | | 50.011 | | 242.5= |
| Suptotal Bud | dget Activity 02: Ammunition Production Base Support | | 555,439 | | | | 56,814 | | 612,25 |

| Base for | r Reprog | ramming | Action | าร | | | | |
|---|---------------|---|---------------|---------------------------------------|---------------|-------------------------------------|---------------|--|
| | (Dollars in | Thousands) | | | | | | |
| Appropriation Account Title: | | | | | | Fiscal Year Progra | m: | |
| Procurement of Ammunition, Army, 2019/2021 (2034A) | | | | | | | 2019 | |
| | | | ı | | 1 | | | |
| Line Item | Congre | ase Presented to ess in Printed stification | | Changes Prior to gressional Action | _ | es Reflecting onal Action/Intent | Congression | Base Reflecting onal/Presidential Action |
| а | Quantity b | Amount c | Quantity d | Amount e | Quantity f | Amount g | Quantity h | Amount i |
| Grand Total Procurement of Ammunition, Army, 2019/2021 | | 2,544,286 | | | | 31,119 | | 2,575,405 |
| Financing | | | | | | | | |
| APPROPRIATION, P.L. 115-245 (Base) APPROPRIATION, P.L. 115-245 (OCO) | | 2,234,761 309,525 | | | | 41,569 -10,450 | | 2,276,330 299,075 |
| TOTAL FINANCING - FY 2019 PROGRAM | | 2,544,286 | | | | 31,119 | | 2,575,405 |

Footnotes:

- 1 / One of the congressional reports specifically provided funds for this item using the phrases "only for" or "only to," or the item appears in one of the project level tables. Congressional prior approval is required before decreasing funds on this program.
- 2 / This effort was specifically reduced by one or more of the congressional committees. Below Threshold Reprogramming (BTR) authority cannot be used to restore specific congressional reductions.

For Procurement, the Below Threshold Reprogramming limitation is \$20 million or 20%, whichever is less, for each budget line item.

(Dollars in Thousands)

Appropriation Account Title: Fiscal Year Program:

| | Line Item | Congres | se Presented to ss in Printed dification | | changes Prior to ressional Action | | es Reflecting onal Action/Intent | Congression | Base Reflecting onal/Presidential Action |
|--------------|--|---------------|--|---------------|-----------------------------------|---------------|-------------------------------------|---------------|--|
| | a | Quantity b | Amount c | Quantity d | Amount e | Quantity f | Amount g | Quantity h | Amount i |
| Budget Activ | vity 01: Tactical and Support Vehicles | | - | - | | | 3 | | |
| 01 | Tactical Trailers/Dolly Sets | | 16,512 | | | | -7,662 | | 8,85 |
| | FY 2019 Appropriated Base | | 16,512 | | | | | | |
| | 2 / Contract award delay | | | | | | (-7,662) | | |
| 01 | Semitrailers, Flatbed: | | 24,951 | | | | | | 24,95 |
| | FY 2019 Appropriated Base | | 16,951 | | | | | | |
| | FY 2019 OCO (Title IX) | | 8,000 | | | | | | |
| 01 | Ambulance, 4 LITTER, 5/4 TON, 4x4 | | 70,893 | | | | 120,000 | | 190,89 |
| | FY 2019 Appropriated Base | | 50,123 | | | | | | |
| | 1 / Program increase - HMMWV ambulances | | | | | | (120,000) | | |
| | FY 2019 OCO (Title IX) | | 20,770 | | | | | | |
| 01 | Ground Mobility Vehicles (GMV) | | 46,988 | | | | -4,293 | | 42,69 |
| | FY 2019 Appropriated Base | | 46,988 | | | | | | |
| | 2 / Unit cost growth | | | | | | (-756) | | |
| | 2 / Fielding excess growth | | | | | | (-3,537) | | |
| 01 | Joint Light Tactical Vehicle | | 1,319,436 | | | | -39,999 | | 1,279,43 |
| | FY 2019 Appropriated Base | | 1,319,436 | | | | | | |
| | 2 / Unit cost growth | | | | | | (-9,371) | | |
| | 2 / ECP excess cost growth | | | | | | (-13,665) | | |
| | 2 / Maintain test support level of effort | | | | | | (-16,963) | | |
| 01 | Truck, Dump, 20t (CCE) | | 6,480 | | | | -1,419 | | 5,06 |
| | FY 2019 Appropriated Base | | 6,480 | | | | | | |
| | 2 / Unit cost growth | | | | | | (-285) | | |
| | 2 / Documentation unjustified request | | | | | | (-1,134) | | |
| 01 | Family of Medium Tactical Veh (FMTV) | | 132,882 | | | | -9,418 | | 123,46 |
| | FY 2019 Appropriated Base | | 132,882 | | | | | | |
| | 2 / Unit cost growth | | | | | | (-6,138) | | |
| | 2 / LMTV program management excess growth | | | | | | (-3,280) | | |
| 01 | Firetrucks & Associated Firefighting Equip | | 14,842 | | | | | | 14,84 |
| | FY 2019 Appropriated Base | | 14,842 | | | | | | |
| 01 | Family of Heavy Tactical Vehicles (FHTV) | | 253,505 | | | | -92,608 | | 160,89 |
| | FY 2019 Appropriated Base | | 138,105 | | | | | | |
| | 2 / HET contractor logistics support excess growth | | | | | | (-15,413) | | |
| | 2 / Reimbursable to direct conversions unaccounted for | | | | | | (-1,195) | | |
| | FY 2019 OCO (Title IX) | | 115,400 | | | | | | |
| | Army requested transfer to OP,A BA01 8948DV0021 Heavy Expanded Mobility Tactical Truck Extended Service Program (HEEMTT-ESP) | | | | | | (-76,000) | | |

(Dollars in Thousands)

Appropriation Account Title: Fiscal Year Program:

| | | Line Item | Congres | se Presented to ss in Printed dification | | Changes Prior to ressional Action | | es Reflecting enal Action/Intent | Congression | Base Reflecting onal/Presidential Action |
|--------------|---------------|---|----------|--|----------|-----------------------------------|----------|-------------------------------------|-------------|--|
| | | a | Quantity | Amount | Quantity | Amount | Quantity | Amount | Quantity | Amount |
| | | | b | C | d | е | f | g = 1 122 | h | i |
| 01 | | Hvy Expanded Mobile Tactical Truck Ext Serv | | 38,574 | | | | 71,190 | | 109,764 |
| | 0.1 | FY 2019 Appropriated Base | | 31,892 | | | | (4.544) | | |
| | | Unit cost growth | | | | | | (-1,514) | | |
| | 21 | Prior year carryover | | | | | | (-3,296) | | |
| | | FY 2019 OCO (Title IX) | | 6,682 | | | | (70,000) | | |
| | | Army requested transfer from OP,A BA01, 6866D15500 | | | | | | (76,000) | | |
| 01 | | Family of Medium Tactical Vehicles (FMTV) Tactical Wheeled Vehicle Protection Kits | | 88,128 | | | | | | 88,128 |
| 01 | | FY 2019 Appropriated Base | | 38,128 | | | | | | 00,120 |
| | | FY 2019 OCO (Title IX) | | 50,000 | | | | | | |
| 01 | | Modification of In Svc Equip | | 264,884 | | | | -8,242 | | 256,642 |
| 01 | | FY 2019 Appropriated Base | | 78,507 | | | | -0,242 | | 250,042 |
| | 2 / | Reimbursable to direct conversions unaccounted for | | 10,301 | | | | (-3,242) | | |
| | 21 | FY 2019 OCO (Title IX) | | 106 277 | | | | (-3,242) | | |
| | 2 / | Kit unit cost growth | | 186,377 | | | | (-5,000) | | |
| 01 | 21 | - | | 790 | | | | (-5,000) | | 790 |
| UI | | Heavy Armored Vehicle | | 790 790 | | | | | | 790 |
| 01 | | FY 2019 Appropriated Base | | 790 1,390 | | | | | | 1,390 |
| UI | | Passenger Carrying Vehicles | | | | | | | | 1,390 |
| 0.4 | | FY 2019 Appropriated Base | | 1,390 | | | | | | 45 445 |
| 01 | | Nontactical Vehicles, Other | | 15,415 | | | | | | 15,415 |
| 0.4 | | FY 2019 Appropriated Base | | 15,415 | | | | 400.000 | | 400.000 |
| 01 | | Army National Guard HMMWV Modernization | | | | | | 100,000 | | 100,000 |
| | 4 / | FY 2019 Appropriated Base | | | | | | (400,000) | | |
| | 1 / | -3 | | | | | | (100,000) | | |
| | • | 1: Tactical and Support Vehicles | | 2,295,670 | | | | 127,549 | | 2,423,219 |
| Budget Activ | vity 02: Comm | unications and Electronics Equipment | | | | | | | | |
| 02 | | Signal Modernization Program | | 150,777 | | | | -68,597 | | 82,180 |
| | | FY 2019 Appropriated Base | | 150,777 | | | | | | |
| | 2 / | Engineering/integration support excess growth | | | | | | (-4,327) | | |
| | 2 / | SFAB equipment funded in fiscal year 2018 | | | | | | (-41,000) | | |
| | 2 / | Reimbursable to direct conversions unaccounted for | | | | | | (-2,900) | | |
| | 2 / | TROPO delays | | | | | | (-20,370) | | |
| 02 | | Tactical Network Technology Mod In Svc | | 469,117 | | | | 99,250 | | 568,367 |
| | | FY 2019 Appropriated Base | 1 | 469,117 | | | | | | |
| | 1 / | Program increase - TCN-L and NOSC-L equipment SBCTs | 1 | | | | | (56,000) | | |
| | 1 / | Program increase - next generation embedded kits for IBCTs | 1 | | | | | (79,000) | | |
| | 2 / | Program management excess growth | 1 | | | | | (-5,750) | | |
| | 2 / | Unjustified equipment and support growth | 1 | | | | | (-30,000) | | |
| 02 | | SITUATION INFORMATION TRANSPORT | 1 | 62,727 | | | | | | 62,727 |
| | | FY 2019 Appropriated Base |] | 62,727 | | |]] | |] | • |

(Dollars in Thousands)

Appropriation Account Title: Fiscal Year Program:

| | | Line Item | Congres | se Presented to ss in Printed ification | | Changes Prior to ressional Action | _ | es Reflecting onal Action/Intent | Congression | Base Reflecting onal/Presidential Action |
|------------|-----|--|----------|---|----------|-----------------------------------|---------------|-------------------------------------|-------------|--|
| | | а | Quantity | Amount | Quantity | Amount | Quantity f | Amount | Quantity | Amount |
| 02 | | Joint Incident Site Communications Capability | b | с 13,895 | d | е | Т | g | h | 13,895 |
| 0 2 | | FY 2019 Appropriated Base | | 13,895 | | | | | | 10,000 |
| 02 | | JCSE Equipment (USREDCOM) | | 4,866 | | | | | | 4,866 |
| 0 2 | | FY 2019 Appropriated Base | | 4,866 | | | | | | 1,000 |
| 02 | | Defense Enterprise Wideband Satcom Systems | | 108,133 | | | | -10,500 | | 97,633 |
| 0 - | | FY 2019 Appropriated Base | | 108,133 | | | | .0,000 | | 01,000 |
| | 2 / | Enterprise wideband satellite terminal MET hardware | | 100,100 | | | | (-3,000) | | |
| | -, | uniustified request | | | | | | (0,000) | | |
| | 2 / | Enterprise wideband sat payload control system support | | | | | | (-7,500) | | |
| | | costs excess to need | | | | | | | | |
| 02 | | Transportable Tactical Command Communications | | 63,837 | | | | 13,223 | | 77,060 |
| | | FY 2019 Appropriated Base | | 56,737 | | | | | | |
| | 1 / | Program increase | | | | | | (18,000) | | |
| | 2 / | Reimbursable to direct conversions unaccounted for | | | | | | (-4,777) | | |
| | | FY 2019 OCO (Title IX) | | 7,100 | | | | | | |
| 02 | | SHF Term | | 13,100 | | | | | | 13,100 |
| | | FY 2019 Appropriated Base | | 13,100 | | | | | | |
| 02 | | Smart-T (SPACE) | | 9,160 | | | | 10,000 | | 19,160 |
| | | FY 2019 Appropriated Base | | 9,160 | | | | | | |
| | 1 / | Program increase | | | | | | (10,000) | | |
| 02 | | Global Brdcst Svc - GBS | | 25,647 | | | | -6,175 | | 19,472 |
| | | FY 2019 Appropriated Base | | 25,647 | | | | | | |
| | 2 / | Procurement early to need/exceeds requirement | | | | | | (-6,175) | | |
| 02 | | Enroute Mission Command (EMC) | | 37,401 | | | | | | 37,401 |
| | | FY 2019 Appropriated Base | | 37,401 | | | | | | |
| 02 | | COE Tactical Server Infrastructure (TSI) | | 20,500 | | | | | | 20,500 |
| | | FY 2019 Appropriated Base | | 20,500 | | | | | | |
| 02 | | Joint Tactical Radio System | | 1,560 | | | | -1,560 | | |
| | | FY 2019 OCO (Title IX) | | 1,560 | | | | | | |
| | 2 / | Unjustified request | | | | | | (-1,560) | | |
| 02 | | Handheld Manpack Small Form Fit (HMS) | | 351,565 | | | | -53,090 | | 298,475 |
| | | FY 2019 Appropriated Base | | 351,565 | | | | | | |
| | | SFAB equipment funded in fiscal year 2018 | | | | | | (-51,591) | | |
| | 2 / | Site activation carryover | | | | | | (-1,499) | | |
| 02 | | Radio Terminal Set, Mids Lvt(2) | | 4,641 | | | | | | 4,641 |
| | | FY 2019 Appropriated Base | | 4,641 | | | | | | |
| 02 | | Tractor Desk | | 2,187 | | | | | | 2,187 |
| | | FY 2019 Appropriated Base | | 2,187 | | | | | | |

(Dollars in Thousands)

Appropriation Account Title: Fiscal Year Program:

| | | Line Item | Congre | ase Presented to ss in Printed tification | | Changes Prior to ressional Action | _ | es Reflecting onal Action/Intent | Congression | Base Reflecting onal/Presidential Action |
|----|-----|---|---------------|---|---------------|-----------------------------------|---------------|-------------------------------------|---------------|--|
| | | а | Quantity b | Amount c | Quantity d | Amount e | Quantity f | Amount q | Quantity h | Amount |
| 02 | | Tractor Ride | ь | 22,601 | u | е | <u>'</u> | 9 | - 11 | 22,601 |
| | | FY 2019 Appropriated Base | | 9,411 | | | | | | , |
| | | FY 2019 OCO (Title IX) | | 13,190 | | | | | | |
| 02 | | Spider Family of Networked Munitions Incr | | 17,515 | | | | -4,170 | | 13,345 |
| | | FY 2019 Appropriated Base | | 17,515 | | | | | | |
| | 2 / | Unit cost growth | | | | | | (-4,170) | | |
| 02 | | Tactical Communications and Protective System | | 10,368 | | | | | | 10,368 |
| | | FY 2019 Appropriated Base | | 819 | | | | | | |
| | | FY 2019 OCO (Title IX) | | 9,549 | | | | | | |
| 02 | | Unified Command Suite | | 17,807 | | | | -1,537 | | 16,270 |
| | | FY 2019 Appropriated Base | | 17,807 | | | | | | |
| | 2 / | Program management excess growth | | | | | | (-1,537) | | |
| 02 | | COTS Communications Equipment | | 213,835 | | | | -128,000 | | 85,835 |
| | | FY 2019 Appropriated Base | | 191,835 | | | | | | |
| | 2 / | SFAB equipment funded in fiscal year 2018 | | | | | | (-128,000) | | |
| | | FY 2019 OCO (Title IX) | | 22,000 | | | | , , , | | |
| 02 | | Family of Med Comm for Combat Casualty Care | | 25,177 | | | | -2,951 | | 22,226 |
| | | FY 2019 Appropriated Base | | 25,177 | | | | | | |
| | 2 / | Support cost excess growth | | | | | | (-2,951) | | |
| 02 | | CI Automation Architecture (MIP) | | 19,540 | | | | | | 19,540 |
| | | FY 2019 Appropriated Base | | 9,740 | | | | | | • |
| | | FY 2019 OCO (Title IX) | | 9,800 | | | | | | |
| 02 | | Defense Military Deception Initiative | | 2,667 | | | | | | 2,667 |
| | | FY 2019 Appropriated Base | | 2,667 | | | | | | |
| 02 | | Family of Biometrics | | 8,319 | | | | | | 8,319 |
| | | FY 2019 Appropriated Base | | 8,319 | | | | | | • |
| 02 | | Information System Security Program-ISSP | | 2,000 | | | | | | 2,000 |
| | | FY 2019 Appropriated Base | | 2,000 | | | | | | • |
| | 4 / | Cyberspace Activities FY19 | | · | | | | | | |
| 02 | | Communications Security (COMSEC) | | 88,340 | | | | -22,760 | | 65,580 |
| | | FY 2019 Appropriated Base | | 88,337 | | | | | | |
| | 2 / | In-line network encryptions unit cost growth | | • | | | | (-10,474) | | |
| | 2 / | • | | | | | | (-12,283) | | |
| | 4 / | - | | | | | | ' ' | | |
| | | FY 2019 OCO (Title IX) | | 3 | | | | | | |
| | 2 / | Unjustified request | | | | | | (-3) | | |
| | | Cyberspace Activities FY19 | | | | | | | | |
| 02 | | Defensive CYBER Operations | | 51,343 | | | | | | 51,343 |
| | | FY 2019 Appropriated Base | | 51,343 | | | | | | - , |
| | 4 / | •• • | | - , | | | | | | |

(Dollars in Thousands)

Appropriation Account Title: Fiscal Year Program:

| | | Line Item | Congre | ase Presented to ess in Printed etification | | Changes Prior to pressional Action | | es Reflecting onal Action/Intent | Congression | Base Reflecting onal/Presidential Action |
|----|-----|--|---------------|---|---------------|---------------------------------------|---------------|-------------------------------------|---------------|--|
| | | а | Quantity b | Amount c | Quantity d | Amount e | Quantity f | Amount a | Quantity h | Amount i |
| 02 | | Insider Threat Program - Unit Activity Monitor | | 330 | | | | | | 330 |
| | | FY 2019 Appropriated Base | | 330 | | | | | | |
| | 4 / | Cyberspace Activities FY19 | | | | | | | | |
| 02 | | Persistent Cyber Training Environment | | 3,000 | | | | | | 3,000 |
| | | FY 2019 Appropriated Base | | 3,000 | | | | | | |
| | 4 / | Cyberspace Activities FY19 | | | | | | | | |
| 02 | | Base Support Communications | | 35,124 | | | | 15,123 | | 50,247 |
| | | FY 2019 Appropriated Base | | 34,434 | | | | | | |
| | 1 / | Program increase - USAEUR land mobile radios | | | | | | (17,000) | | |
| | 2 / | Reimbursable to direct conversions unaccounted for | | | | | | (-1,877) | | |
| | | FY 2019 OCO (Title IX) | | 690 | | | | | | |
| 02 | | Information Systems | | 104,308 | | | | -24,244 | | 80,064 |
| | | FY 2019 Appropriated Base | | 95,558 | | | | | | |
| | 2 / | Information systems (MCA support) | | , | | | | (-5,295) | | |
| | 2 / | Information systems (CONUS/Western HEM) | | | | | | (-5,000) | | |
| | 2 / | ARCYBER funded in excess to requirement | | | | | | (-13,949) | | |
| | | FY 2019 OCO (Title IX) | | 8,750 | | | | | | |
| 02 | | Emergency Management Modernization Program | | 4,736 | | | | | | 4,736 |
| | | FY 2019 Appropriated Base | | 4,736 | | | | | | · |
| 02 | | Home Station Mission Command Centers (HSMCC) | | 24,479 | | | | | | 24,479 |
| | | FY 2019 Appropriated Base | | 24,479 | | | | | | • |
| 02 | | Installation Info Infrastructure Mod Program | | 276,770 | | | | -30,000 | | 246,770 |
| | | FY 2019 Appropriated Base | | 216,433 | | | | , | | • |
| | 2 / | Excess hardware growth | | , | | | | (-20,000) | | |
| | 2 / | | | | | | | (-5,000) | | |
| | 2 / | , | | | | | | (-5,000) | | |
| | | FY 2019 OCO (Title IX) | | 60,337 | | | | , , , | | |
| 02 | | JTT/CIBS-M (MIP) | | 10,268 | | | | -1,241 | | 9,027 |
| | | FY 2019 Appropriated Base | | 10,268 | | | | , | | -, |
| | 2 / | •• • | | -,= | | | | (-1,241) | | |

(Dollars in Thousands)

Appropriation Account Title: Fiscal Year Program:

| | | Line Item | Congre | ase Presented to ess in Printed stification | | Changes Prior to gressional Action | _ | es Reflecting onal Action/Intent | Congression | Base Reflecting onal/Presidential Action |
|----|-----|--|----------|---|---------------|---------------------------------------|---------------|-------------------------------------|---------------|--|
| | | a | Quantity | Amount c | Quantity d | Amount e | Quantity f | Amount a | Quantity h | Amount i |
| 02 | | DCGS-A (MIP) | | 299,669 | | | | -7,909 | | 291,760 |
| | | FY 2019 Appropriated Base | | 261,863 | | | | | | |
| | 2 / | Reimbursable to direct conversions unaccounted for | | | | | | (-7,909) | | |
| | | FY 2019 OCO (Title IX) | | 37,806 | | | | | | |
| 02 | | Joint Tactical Ground Station (JTAGS) (MIP) | | 5,434 | | | | | | 5,434 |
| | | FY 2019 Appropriated Base | | 5,434 | | | | | | |
| 02 | | Trojan (MIP) | | 27,549 | | | | | | 27,549 |
| | | FY 2019 Appropriated Base | | 20,623 | | | | | | |
| | | FY 2019 OCO (Title IX) | | 6,926 | | | | | | |
| 02 | | Mod of In-Svc Equip (Intel Spt) (MIP) | | 48,009 | | | | | | 48,009 |
| | | FY 2019 Appropriated Base | | 45,998 | | | | | | • |
| | | FY 2019 OCO (Title IX) | | 2,011 | | | | | | |
| 02 | | CI HUMINT Auto Reprting & Coll(CHARCS)(MIP) | | 296 | | | | | | 290 |
| | | FY 2019 Appropriated Base | | 296 | | | | | | |
| 02 | | Biometric Tactical Collection Devices (MIP) | | 5,370 | | | | | | 5,370 |
| | | FY 2019 OCO (Title IX) | | 5,370 | | | | | | ,,,,, |
| 02 | | Items Less Than \$5.0M (MIP) | | 410 | | | | | | 410 |
| | | FY 2019 Appropriated Base | | 410 | | | | | | |
| 02 | | Lightweight Counter Mortar Radar | | 9,165 | | | | -3,058 | | 6,10 |
| 02 | | FY 2019 Appropriated Base | | 9,165 | | | | 0,000 | | 5,.5 |
| | 2 / | Program management excess growth | | 3,100 | | | | (-3,058) | | |
| 02 | -, | EW Planning & Management Tools (EWPMT) | | 5,875 | | | | (0,000) | | 5,875 |
| 02 | | FY 2019 Appropriated Base | | 5,875 5,875 | | | | | | 3,07 |
| 02 | | Air Vigilance (AV) (MIP) | | 8,497 | | | | | | 8,497 |
| 02 | | FY 2019 Appropriated Base | | 8,497 | | | | | | 0,43 |
| 02 | | Crew | | 42,651 | | | | | | 12.65 |
| 02 | | FY 2019 OCO (Title IX) | | 42,651 | | | | | | 42,651 |
| 00 | | ` , | | · | | | | | | 20.05 |
| 02 | | Family of Persistent Surveillance Cap. (MIP) | | 20,050 20,050 | | | | | | 20,050 |
| 00 | | FY 2019 OCO (Title IX) | | · | | | | | | 40.07 |
| 02 | | Counterintelligence/Security Countermeasures | | 12,974 | | | | | | 12,974 |
| 00 | | FY 2019 OCO (Title IX) | | 12,974 | | | | | | |
| 02 | | CI Modernization (MIP) | | 486 | | | | | | 486 |
| | | FY 2019 Appropriated Base | | 486 | | | | | | |
| 02 | | Sentinel Mods | | 79,629 | | | | -1,877 | | 77,752 |
| | | FY 2019 Appropriated Base | | 79,629 | | | | , , | | |
| | 2 / | Reimbursable to direct conversions unaccounted for | 1 | | | 1 | | (-1,877) | | |

(Dollars in Thousands)

Appropriation Account Title: Fiscal Year Program:

| | | Line Item | Congres | se Presented to ss in Printed dification | | Changes Prior to ressional Action | _ | es Reflecting onal Action/Intent | Congressio | ase Reflecting nal/Presidential action |
|----|-----|---|---------------|--|---------------|-----------------------------------|---------------|-------------------------------------|---------------|--|
| | | a | Quantity b | Amount c | Quantity d | Amount e | Quantity f | Amount g | Quantity h | Amount i |
| 02 | | Night Vision Devices | | 153,643 | | | | -192 | | 153,451 |
| | | FY 2019 Appropriated Base | | 153,180 | | | | | | |
| | 1 / | Program increase - digital night visions test devices | | | | | | (2,500) | | |
| | 2 / | Laser target locators unit cost savings | | | | | | (-2,692) | | |
| | | FY 2019 OCO (Title IX) | | 463 | | | | | | |
| 02 | | Long Range Advanced Scout Surveillance System | | 2,861 | | | | | | 2,861 |
| | | FY 2019 OCO (Title IX) | | 2,861 | | | | | | |
| 02 | | Small Tactical Optical Rifle Mounted MLRF | | 22,942 | | | | -1,704 | | 21,238 |
| | | FY 2019 Appropriated Base | | 22,882 | | | | | | |
| | 2 / | STORM hardware unit cost discrepancy | | | | | | (-1,704) | | |
| | | FY 2019 OCO (Title IX) | | 60 | | | | | | |
| 02 | | Radiation Monitoring Systems | | 17,404 | | | | -11 | | 17,393 |
| | | FY 2019 Appropriated Base | | 17,393 | | | | | | |
| | | FY 2019 OCO (Title IX) | | 11 | | | | | | |
| | 2 / | Unjustified request | | | | | | (-11) | | |
| 02 | | Indirect Fire Protection Family of Systems | | 297,802 | | | | -6,305 | | 291,497 |
| | | FY 2019 Appropriated Base | | 46,740 | | | | | | |
| | 1 / | Program increase - C-RAM warn communications | | | | | | (30,000) | | |
| | 2 / | enhancements | | | | | | (0 205) | | |
| | | C-RAM enhancements fielding unjustified request | | | | | | (-6,305) | | |
| | 2 / | Requirements previously funded | | 054 000 | | | | (-30,000) | | |
| | | FY 2019 OCO (Title IX) | | 251,062 | | | | 45.004 | | 400.000 |
| 02 | | Family of Weapon Sights (FWS) | | 141,262 | | | | -15,224 | | 126,038 |
| | 0.7 | FY 2019 Appropriated Base | | 140,737 | | | | (45.004) | | |
| | 2 / | FWS-S program delays | | | | | | (-15,224) | | |
| | | FY 2019 OCO (Title IX) | | 525 | | | | | | |
| 02 | | Profiler | | 171 | | | | | | 171 |
| | | FY 2019 Appropriated Base | | 171 | | | | 00.004 | | 404 004 |
| 02 | | Joint Battle Command - Platform (JBC-P) | | 431,385 | | | | -29,394 | | 401,991 |
| | 2 / | FY 2019 Appropriated Base | | 405,239 | | | | (40 050) | | |
| | 2 / | , , | | | | | | (-13,358) | | |
| | 2 / | | | 00.4.1 | | | | (-8,190) | | |
| | 0.7 | FY 2019 OCO (Title IX) | | 26,146 | | | | (7.040) | | |
| 00 | 2/ | Unjustified program growth | | 00 574 | | | | (-7,846) | | 00.57 |
| 02 | | Joint Effects Targeting System (JETS) | | 66,574 | | | | | | 66,574 |
| | | FY 2019 Appropriated Base | | 66,574 | | | | | | 04.000 |
| 02 | | Mod of In-Svc Equip (LLDR) | | 24,833 | | | | | | 24,833 |
| | | FY 2019 Appropriated Base | | 20,783 | | | | | | |
| | | FY 2019 OCO (Title IX) | | 4,050 | | | Ī | | | |

Other Procurement, Army, 2019/2021 (2035A)

Base for Reprogramming Actions

(Dollars in Thousands)

Appropriation Account Title: Fiscal Year Program:

| | | Line Item | Congre | ase Presented to ess in Printed stification | | Changes Prior to ressional Action | _ | es Reflecting onal Action/Intent | Congression | Base Reflecting onal/Presidential Action |
|----|-----|--|---------------|---|---------------|--------------------------------------|---------------|-------------------------------------|---------------|--|
| | | a | Quantity b | Amount c | Quantity d | Amount e | Quantity f | Amount q | Quantity h | Amount i |
| 02 | | Computer Ballistics: LHMBC XM32 | | 9,513 | | | | 9 | | 9,513 |
| | | FY 2019 Appropriated Base | | 8,553 | | | | | | |
| | | FY 2019 OCO (Title IX) | | 960 | | | | | | |
| 02 | | Mortar Fire Control System | | 29,149 | | | | | | 29,149 |
| | | FY 2019 Appropriated Base | | 21,489 | | | | | | |
| | | FY 2019 OCO (Title IX) | | 7,660 | | | | | | |
| 02 | | Counterfire Radars | | 327,321 | | | | -3,171 | | 324,150 |
| | | FY 2019 Appropriated Base | | 162,121 | | | | | | |
| | 2 / | Hardware unit cost growth | | | | | | (-1,503) | | |
| | | FFRDC Reductions (8024) | | | | | | (-492) | | |
| | | FY 2019 OCO (Title IX) | | 165,200 | | | | | | |
| | 2 / | Hardware unit cost growth | | | | | | (-1,176) | | |
| 02 | | Army Command Post Integrated Infrastructure | | 2,855 | | | | | | 2,855 |
| | | FY 2019 Appropriated Base | | 2,855 | | | | | | |
| 02 | | Fire Support C2 Family | | 19,153 | | | | | | 19,153 |
| | | FY 2019 Appropriated Base | | 19,153 | | | | | | |
| 02 | | AIR & MSL Defense Planning & Control Sys | | 33,837 | | | | -3,924 | | 29,913 |
| | | FY 2019 Appropriated Base | | 33,837 | | | | | | |
| | 2 / | Reimbursable to direct conversions unaccounted for | | | | | | (-3,924) | | |
| 02 | | Life Cycle Software Support (LCSS) | | 5,136 | | | | | | 5,136 |
| | | FY 2019 Appropriated Base | | 5,136 | | | | | | |
| 02 | | Network Management Initialization and Service | | 18,329 | | | | -3,242 | | 15,087 |
| | | FY 2019 Appropriated Base | | 18,329 | | | | | | |
| | 2 / | | | | | | | (-3,242) | | |
| 02 | | Maneuver Control System (MCS) | | 38,015 | | | | -8,871 | | 29,144 |
| | | FY 2019 Appropriated Base | | 38,015 | | | | | | |
| | 2 / | | | | | | | (-8,871) | | |
| 02 | | Global Combat Support System-Army (GCSS-A) | | 15,164 | | | | | | 15,164 |
| | | FY 2019 Appropriated Base | | 15,164 | | | | | | |
| 02 | | Integrated Personnel and Pay System-Army (IPP | | 29,239 | | | | -12,439 | | 16,800 |
| | | FY 2019 Appropriated Base | | 29,239 | | | | | | |
| | 2 / | • | | | | | | (-12,439) | | |
| 02 | | Reconnaissance and Surveying Instrument Set | | 6,823 | | | | | | 6,823 |
| | | FY 2019 Appropriated Base | | 6,823 | | | | | | |
| 02 | | Mod of In-Svc Equipment (ENFIRE) | | 1,177 | | | | | | 1,177 |
| | | FY 2019 Appropriated Base | | 1,177 | | | | | | |
| 02 | | Army Training Modernization | | 12,265 | | | | | | 12,265 |
| | | FY 2019 Appropriated Base | | 12,265 | | | | 1 | | |

(Dollars in Thousands)

Appropriation Account Title: Fiscal Year Program:

| | Line Item | Congres | se Presented to ss in Printed dification | | Changes Prior to ressional Action | _ | es Reflecting onal Action/Intent | Congressio | ase Reflecting nal/Presidential action |
|--------------|--|---------------|--|---------------|-----------------------------------|---------------|-------------------------------------|---------------|--|
| | a | Quantity b | Amount c | Quantity d | Amount e | Quantity f | Amount q | Quantity h | Amount |
| 02 | Automated Data Processing Equip | 1 1 | 230,350 | | | • | -10,538 | | 219,812 |
| | FY 2019 Appropriated Base | | 201,875 | | | | | | |
| | 2 / MACOM automation systems Army-wide hardware excess | | | | | | (-10,538) | | |
| | growth | | | | | | | | |
| | FY 2019 OCO (Title IX) | | 28,475 | | | | | | |
| 02 | General Fund Enterprise Business Systems Fam | | 10,976 | | | | | | 10,976 |
| | FY 2019 Appropriated Base | | 10,976 | | | | | | |
| 02 | High Perf Computing Mod Pgm (HPCMP) | | 66,330 | | | | | | 66,330 |
| | FY 2019 Appropriated Base | | 66,330 | | | | | | |
| 02 | Contract Writing System | | 5,927 | | | | | | 5,927 |
| | FY 2019 Appropriated Base | | 5,927 | | | | | | |
| 02 | Reserve Component Automation Sys (RCAS) | | 27,896 | | | | | | 27,896 |
| | FY 2019 Appropriated Base | | 27,896 | | | | | | |
| 02 | Tactical Digital Media | | 4,392 | | | | | | 4,392 |
| | FY 2019 Appropriated Base | | 4,392 | | | | | | |
| 02 | Items Less Than \$5M (Surveying Equipment) | | 1,970 | | | | | | 1,970 |
| | FY 2019 Appropriated Base | | 1,970 | | | | | | |
| 02 | Production Base Support (C-E) | | 506 | | | | 15,000 | | 15,506 |
| | FY 2019 Appropriated Base | | 506 | | | | | | |
| | 1 / Program increase - advanced manufacturing | | | | | | (15,000) | | |
| 02 | Classified Programs | | 4,501 | | | | | | 4,501 |
| | FY 2019 Appropriated Base | | 4,501 | | | | | | |
| 02 | BCT Emerging Technologies | | | | | | 144,500 | | 144,500 |
| | FY 2019 Appropriated Base | | | | | | · | | |
| | 1 / Program increase - cyber electromagnetic activities | | | | | | (144,500) | | |
| Subtotal Bud | dget Activity 02: Communications and Electronics Equipment | | 4,903,405 | | | | -165,588 | | 4,737,817 |
| Budget Activ | vity 03: Other Support Equipment | | | | | | | | |
| 03 | Protective Systems | | 2,341 | | | | | | 2,341 |
| | FY 2019 Appropriated Base | | 2,314 | | | | | | , |
| | FY 2019 OCO (Title IX) | | 27 | | | | | | |
| 03 | Family of Non-Lethal Equipment (FNLE) | | 27,678 | | | | 6,294 | | 33,972 |
| | FY 2019 Appropriated Base | | 7,478 | | | | -,_• | | , |
| | 1 / Program increase - acoustic hailing devices | | -, | | | | (7,000) | | |
| | FY 2019 OCO (Title IX) | | 20,200 | | | | (,,,,,,, | | |
| | 2 / Acoustic hailing device systems unit cost discrepancy | | 20,200 | | | | (-706) | | |
| 03 | Base Defense Systems (BDS) | | 39,200 | | | | (. 00) | | 39,200 |
| - | FY 2019 OCO (Title IX) | | 39,200 | | | | | | 33,200 |

(Dollars in Thousands)

Appropriation Account Title: Fiscal Year Program:

| | | Line Item | Congre | se Presented to ss in Printed tification | | Changes Prior to ressional Action | | es Reflecting onal Action/Intent | Congressi | Base Reflecting onal/Presidential Action |
|----|-----|---|---------------|--|---------------|-----------------------------------|---------------|-------------------------------------|---------------|--|
| | | a | Quantity b | Amount c | Quantity d | Amount e | Quantity f | Amount | Quantity h | Amount : |
| 03 | | CBRN Defense | 1 5 | 176,271 | u | <u> </u> | ı | 13,000 | | 189,271 |
| | | FY 2019 Appropriated Base | | 173,954 | | | | , | | ĺ |
| | 1 / | Program increase - personal dosimeters | | | | | | (13,000) | | |
| | | FY 2019 OCO (Title IX) | | 2,317 | | | | | | |
| 03 | | Tactical Bridging | | 98,229 | | | | -17,010 | | 81,219 |
| | | FY 2019 Appropriated Base | | 98,229 | | | | | | |
| | 2 / | Program management excess growth | | | | | | (-510) | | |
| | 2 / | LOCB acquisition strategy change | | | | | | (-16,500) | | |
| 03 | | Tactical Bridge, Float-Ribbon | | 64,438 | | | | -9,293 | | 55,145 |
| | | FY 2019 Appropriated Base | | 64,438 | | | | | | |
| | 2 / | | | | | | | (-8,724) | | |
| | 2 / | Bridge adapter pallet unit cost growth | | | | | | (-569) | | |
| 03 | | Common Bridge Transporter (CBT) Recap | | 79,916 | | | | -24,524 | | 55,392 |
| | | FY 2019 Appropriated Base | | 79,916 | | | | | | |
| | 2 / | CBT recap unit cost growth | | | | | | (-22,000) | | |
| | 2 / | FRET unit cost growth | | | | | | (-1,500) | | |
| | 2 / | Reimbursable to direct conversions unaccounted for | | | | | | (-1,024) | | |
| 03 | | Handheld Standoff Minefield Detection Sys-Hst | | 8,471 | | | | | | 8,471 |
| | | FY 2019 Appropriated Base | | 8,471 | | | | | | |
| 03 | | Grnd Standoff Mine Detectn Sysm (GSTAMIDS) | | 45,883 | | | | -3,882 | | 42,001 |
| | | FY 2019 Appropriated Base | | 29,883 | | | | | | |
| | 2 / | Reimbursable to direct conversions unaccounted for | | | | | | (-2,217) | | |
| | | FY 2019 OCO (Title IX) | | 16,000 | | | | | | |
| | 2 / | Unjustified program growth | | | | | | (-1,665) | | |
| 03 | | Area Mine Detection System (AMDS) | | 11,595 | | | | -5,798 | | 5,797 |
| | | FY 2019 Appropriated Base | | 11,594 | | | | | | |
| | 2 / | SREHD hardware contract award delay | | | | | | (-5,797) | | |
| | | FY 2019 OCO (Title IX) | | 1 | | | | | | |
| | 2 / | Unjustified request | | | | | | (-1) | | |
| 03 | | Husky Mounted Detection System (HMDS) | | 40,834 | | | | -5,000 | | 35,834 |
| | | FY 2019 Appropriated Base | | 40,834 | | | | | | |
| | 2 / | Hardware unit cost growth | | | | | | (-5,000) | | |
| 03 | | Robotic Combat Support System (RCSS) | | 8,879 | | | | | | 8,879 |
| | | FY 2019 Appropriated Base | | 4,029 | | | | | | |
| | | FY 2019 OCO (Title IX) | | 4,850 | | | | | | |
| 03 | | EOD Robotics Systems Recapitalization | | 14,208 | | | | 3,528 | | 17,736 |
| | | FY 2019 Appropriated Base | | 14,208 | | | | | | |
| | 2 / | MTRS unit cost growth | | | | | | (-1,090) | | |
| | | Ground robotics MTRS standardization - Army requested | | | | | | (4,618) | | |
| | | transfer from RDT&E,A BA05, PE 0605053A Ground Robotics | | | | | | | | |

(Dollars in Thousands)

Appropriation Account Title: Fiscal Year Program:

| | | Line Item | Congre | ase Presented to ss in Printed tification | | Changes Prior to pressional Action | _ | es Reflecting onal Action/Intent | Congression | Base Reflecting onal/Presidential Action |
|----|-----|--|---------------|---|---------------|---------------------------------------|---------------|-------------------------------------|---------------|--|
| | | a | Quantity b | Amount c | Quantity d | Amount e | Quantity f | Amount g | Quantity h | Amount |
| 03 | | Robotics and Applique Systems | | 31,456 | | | | y | " | 31,456 |
| | | FY 2019 Appropriated Base | | 31,456 | | | | | | |
| 03 | | Remote Demolition Systems | | 1,749 | | | | -1 | | 1,748 |
| | | FY 2019 Appropriated Base | | 1,748 | | | | | | |
| | | FY 2019 OCO (Title IX) | | 1 | | | | | | |
| | 2 / | Unjustified request | | | | | | (-1) | | |
| 03 | | < \$5m, Countermine Equipment | | 7,829 | | | | -1,915 | | 5,914 |
| | | FY 2019 Appropriated Base | | 7,829 | | | | | | |
| | 2 / | Hardware unit cost growth | | | | | | (-1,915) | | |
| 03 | | Family of Boats and Motors | | 5,806 | | | | 2,200 | | 8,006 |
| | | FY 2019 Appropriated Base | | 5,806 | | | | | | |
| | 1 / | Program increase | | | | | | (2,200) | | |
| 03 | | Heaters and ECU'S | | 10,122 | | | | | | 10,122 |
| | | FY 2019 Appropriated Base | | 9,852 | | | | | | |
| | | FY 2019 OCO (Title IX) | | 270 | | | | | | |
| 03 | | Soldier Enhancement | | 1,103 | | | | | | 1,103 |
| | | FY 2019 Appropriated Base | | 1,103 | | | | | | |
| 03 | | Personnel Recovery Support System (PRSS) | | 10,175 | | | | | | 10,175 |
| | | FY 2019 Appropriated Base | | 5,875 | | | | | | |
| | | FY 2019 OCO (Title IX) | | 4,300 | | | | | | |
| 03 | | Ground Soldier System | | 94,212 | | | | -57,706 | | 36,506 |
| | | FY 2019 Appropriated Base | | 92,487 | | | | | | |
| | 2 / | SFAB equipment funded in fiscal year 2018 | | | | | | (-56,000) | | |
| | 2 / | Reimbursable to direct conversions unaccounted for | | | | | | (-1,706) | | |
| | | FY 2019 OCO (Title IX) | | 1,725 | | | | | | |
| 03 | | Mobile Soldier Power | | 30,774 | | | | | | 30,774 |
| | | FY 2019 Appropriated Base | | 30,774 | | | | | | |
| 03 | | Force Provider | | 55,800 | | | | | | 55,800 |
| | | FY 2019 OCO (Title IX) | | 55,800 | | | | | | |
| 03 | | Field Feeding Equipment | | 18,556 | | | | | | 18,556 |
| | | FY 2019 Appropriated Base | | 17,521 | | | | | | |
| | | FY 2019 OCO (Title IX) | | 1,035 | | | | | | |
| 03 | | Cargo Aerial Del & Personnel Parachute System | | 46,835 | | | | | | 46,835 |
| | | FY 2019 Appropriated Base | | 44,855 | | | | | | |
| | | FY 2019 OCO (Title IX) | | 1,980 | | | | | | |
| 03 | | Family of Engr Combat and Construction Sets | | 17,173 | | | | -1,195 | | 15,978 |
| | | FY 2019 Appropriated Base | | 17,173 | | | | | | |
| | 2 / | Reimbursable to direct conversions unaccounted for | | | | | | (-1,195) | | |
| 03 | | Items Less Than \$5M (Eng Spt) | | 2,000 | | | | | | 2,000 |
| | | FY 2019 Appropriated Base | | 2,000 | | | | | | |

(Dollars in Thousands)

Appropriation Account Title: Fiscal Year Program:

Other Procurement, Army, 2019/2021 (2035A) 2019

| | | Line Item | Congre | ase Presented to ss in Printed tification | | Changes Prior to ressional Action | | es Reflecting enal Action/Intent | Congression | Base Reflecting onal/Presidential Action |
|-----|-----|---|----------|---|----------|-----------------------------------|----------|-------------------------------------|-------------|--|
| | | a | Quantity | Amount | Quantity | Amount | Quantity | Amount | Quantity | Amount |
| 03 | | Quality Surveillance Equipment | b | c 1,770 | d | е | f | g -1,770 | h | ı |
| 03 | | FY 2019 Appropriated Base | | 1,770 | | | | -1,770 | | |
| | 2 / | Unjustified request | | 1,770 | | | | (-1,770) | | |
| 03 | 2 / | Distribution Systems, Petroleum & Water | | 39,730 | | | | -13,259 | | 26,471 |
| 00 | | FY 2019 Appropriated Base | | 39,730 | | | | 10,203 | | 20,471 |
| | 2 / | Tank rack modules contract award delays | | 00,100 | | | | (-2,300) | | |
| | 2 / | Mobile tactical refueling system contract award delay | | | | | | (-6,864) | | |
| | 2 / | Reimbursable to direct conversions unaccounted for | | | | | | (-4,095) | | |
| 03 | 2 / | Combat Support Medical | | 75,279 | | | | 27,486 | | 102,765 |
| 00 | | FY 2019 Appropriated Base | | 57,752 | | | | 21,400 | | 102,700 |
| | 1 / | • • • | | 01,102 | | | | (9,000) | | |
| | 1 / | Program increase - enhanced rotary wing medical kits | | | | | | (10,000) | | |
| | 1 / | Program increase - enhanced vehicle medical kits | | | | | | (10,000) | | |
| | 2 / | | | | | | | (-1,514) | | |
| | - , | FY 2019 OCO (Title IX) | | 17,527 | | | | (1,51 1) | | |
| 03 | | Mobile Maintenance Equipment Systems | | 37,722 | | | | -3,243 | | 34,479 |
| 00 | | FY 2019 Appropriated Base | | 37,722 | | | | 0,2.0 | | 0., |
| | 2 / | •• • | | 0.,.22 | | | | (-3,243) | | |
| 03 | - / | Items Less Than \$5.0M (Maint Eq) | | 5,253 | | | | (0,2 .0) | | 5,253 |
| 00 | | FY 2019 Appropriated Base | | 4,985 | | | | | | 0,200 |
| | | FY 2019 OCO (Title IX) | | 268 | | | | | | |
| 03 | | Scrapers, Earthmoving | | 7,961 | | | | | | 7,961 |
| 00 | | FY 2019 Appropriated Base | | 7,961 | | | | | | .,001 |
| 03 | | Hydraulic Excavator | | 1,355 | | | | | | 1,355 |
| | | FY 2019 Appropriated Base | | 1,355 | | | | | | 1,000 |
| 03 | | All Terrain Cranes | | 13,031 | | | | | | 13,031 |
| 00 | | FY 2019 Appropriated Base | | 13,031 | | | | | | .0,001 |
| 03 | | High Mobility Engineer Excavator (HMEE) | | 71,748 | | | | | | 71,748 |
| | | FY 2019 Appropriated Base | | 46,048 | | | | | | , |
| | | FY 2019 OCO (Title IX) | | 25,700 | | | | | | |
| 03 | | Enhanced Rapid Airfield Construction Capap | | 980 | | | | 7,500 | | 8,480 |
| | | FY 2019 Appropriated Base | | 980 | | | | 1,000 | | 0,.00 |
| | 1 / | Program increase | | 000 | | | | (7,500) | | |
| 03 | ., | Const Equip Esp | | 37,017 | | | | -3,257 | | 33,760 |
| - * | | FY 2019 Appropriated Base | | 37,017 | | | | -, | | 22,100 |
| | 2 / | HSC unit cost growth | | 2.,3 | | | | (-1,892) | | |
| | 2 / | Reimbursable to direct conversions unaccounted for | | | | | | (-1,365) | | |
| 03 | _, | Items Less Than \$5.0M (Const Equip) | | 6,103 | | | | (,,,,,,,, | | 6,103 |
| | | FY 2019 Appropriated Base | | 6.103 | | | | | | -, |

A-44

(Dollars in Thousands)

Appropriation Account Title: Fiscal Year Program:

| | | Line Item | Congres | se Presented to ss in Printed dification | | Changes Prior to ressional Action | _ | es Reflecting onal Action/Intent | Congression | Base Reflecting onal/Presidential Action |
|----|-----|--|---------------|--|---------------|-----------------------------------|---------------|-------------------------------------|---------------|--|
| | | a | Quantity b | Amount c | Quantity d | Amount e | Quantity f | Amount a | Quantity h | Amount i |
| 03 | | Army Watercraft Esp | - | 27,711 | | | - | -19,203 | | 8,50 |
| | | FY 2019 Appropriated Base | | 27,711 | | | | | | |
| | 2 / | | | | | | | (-17,155) | | |
| | 2 / | Reimbursable to direct conversions unaccounted for | | | | | | (-2,048) | | |
| 03 | | Items Less Than \$5.0M (Float/Rail) | | 8,385 | | | | | | 8,38 |
| | | FY 2019 Appropriated Base | | 8,385 | | | | | | |
| 03 | | Generators and Associated Equip | | 134,341 | | | | | | 134,34 |
| | | FY 2019 Appropriated Base | | 133,772 | | | | | | |
| | | FY 2019 OCO (Title IX) | | 569 | | | | | | |
| 03 | | Tactical Electric Power Recapitalization | | 8,333 | | | | | | 8,33 |
| | | FY 2019 Appropriated Base | | 8,333 | | | | | | |
| 03 | | Family of Forklifts | | 12,901 | | | | | | 12,90 |
| | | FY 2019 Appropriated Base | | 12,901 | | | | | | |
| 03 | | Combat Training Centers Support | | 123,228 | | | | -5,644 | | 117,58 |
| | | FY 2019 Appropriated Base | | 123,228 | | | | - , - | | , |
| | 2 / | | | , | | | | (-3,844) | | |
| | 2 / | • | | | | | | (-1,800) | | |
| 03 | | Training Devices, Nonsystem | | 228,598 | | | | -11,000 | | 217,59 |
| | | FY 2019 Appropriated Base | | 228,598 | | | | , | | , |
| | 2 / | DRTS CTR unjustified growth | | , | | | | (-11,000) | | |
| 03 | | Close Combat Tactical Trainer | | 33,080 | | | | (11,000) | | 33,08 |
| 00 | | FY 2019 Appropriated Base | | 33,080 | | | | | | 00,00 |
| 03 | | Aviation Combined Arms Tactical Trainer | | 32,700 | | | | | | 32,70 |
| 00 | | FY 2019 Appropriated Base | | 32,700 | | | | | | 02,.0 |
| 03 | | Gaming Technology In Support of Army Training | | 25,161 | | | | | | 25,16 |
| 03 | | FY 2019 Appropriated Base | | 25,161 25,161 | | | | | | 23,10 |
| 03 | | Calibration Sets Equipment | | 4,270 | | | | | | 4,27 |
| 03 | | FY 2019 Appropriated Base | | 4,270 | | | | | | 7,27 |
| 03 | | Integrated Family of Test Equipment (IFTE) | | 4,270 85,790 | | | | -3,753 | | 82,03 |
| 00 | | FY 2019 Appropriated Base | | 76,295 | | | | -3,133 | | 02,03 |
| | 2 / | Reimbursable to direct conversions unaccounted for | | 10,295 | | | | (-3,753) | | |
| | 21 | | | 0.405 | | | | (-3,753) | | |
| 00 | | FY 2019 OCO (Title IX) | | 9,495 | | | | | | 0.00 |
| 03 | | Test Equipment Modernization (TEMOD) | | 9,806 | | | | | | 9,80 |
| | | FY 2019 Appropriated Base | 1 1 | 9,806 | | | | | | |

Other Procurement, Army, 2019/2021 (2035A)

Base for Reprogramming Actions

(Dollars in Thousands)

Appropriation Account Title: Fiscal Year Program:

| | | Line Item | Congre | ase Presented to ss in Printed tification | | Changes Prior to ressional Action | _ | es Reflecting onal Action/Intent | Congression | Base Reflecting onal/Presidential Action |
|---------------|----------------|--|---------------|---|---------------|-----------------------------------|---------------|-------------------------------------|---------------|--|
| | | а | Quantity b | Amount c | Quantity d | Amount e | Quantity f | Amount a | Quantity h | Amount i |
| 03 | | M25 Stabilized Binocular | | 4,401 | | | | -33 | | 4,368 |
| | | FY 2019 Appropriated Base | | 4,368 | | | | | | |
| | | FY 2019 OCO (Title IX) | | 33 | | | | | | |
| | 2 / | Unjustified request | | | | | | (-33) | | |
| 03 | | Rapid Equipping Soldier Support Equipment | | 27,879 | | | | 2,000 | | 29,879 |
| | | FY 2019 Appropriated Base | | 9,879 | | | | | | |
| | 1 / | Program increase - rapid equipping force | | | | | | (2,000) | | |
| | | FY 2019 OCO (Title IX) | | 18,000 | | | | | | |
| 03 | | Physical Security Systems (OPA3) | | 60,043 | | | | -6,207 | | 53,830 |
| | | FY 2019 Appropriated Base | | 54,043 | | | | | | |
| | 2 / | IDS hardware unit cost growth | | | | | | (-3,648) | | |
| | 2 / | Reimbursable to direct conversions unaccounted for | | | | | | (-2,559) | | |
| | | FY 2019 OCO (Title IX) | | 6,000 | | | | | | |
| 03 | | Base Level Common Equipment | | 8,713 | | | | | | 8,713 |
| | | FY 2019 Appropriated Base | | 6,633 | | | | | | |
| | | FY 2019 OCO (Title IX) | | 2,080 | | | | | | |
| 03 | | Modification of In-Svc Equipment (OPA-3) | | 68,997 | | | | -3,608 | | 65,389 |
| | | FY 2019 Appropriated Base | | 49,797 | | | | | | |
| | 2 / | Army watercraft systems installation early to need | | | | | | (-3,608) | | |
| | | FY 2019 OCO (Title IX) | | 19,200 | | | | | | |
| 03 | | Production Base Support (OTH) | | 2,301 | | | | | | 2,30 |
| | | FY 2019 Appropriated Base | | 2,301 | | | | | | |
| 03 | | Special Equipment for User Testing | | 11,608 | | | | | | 11,608 |
| | | FY 2019 Appropriated Base | | 11,608 | | | | | | |
| 03 | | Tractor Yard | | 4,956 | | | | | | 4,950 |
| | | FY 2019 Appropriated Base | | 4,956 | | | | | | |
| Subtotal Bud | get Activity 0 | 3: Other Support Equipment | | 2,172,684 | | | | -135,293 | | 2,037,39 |
| Budget Activi | ity 04: Spare | and Repair Parts | | | | | | | | |
| 04 | · · | Initial Spares - C&E | | 9,817 | | | | | | 9,817 |
| | | FY 2019 Appropriated Base | | 9,817 | | | | | | |
| Subtotal Budg | get Activity 0 | 4: Spare and Repair Parts | | 9,817 | _ | | | _ | | 9,817 |

Base for Reprogramming Actions (Dollars in Thousands) Appropriation Account Title: Fiscal Year Program: Other Procurement, Army, 2019/2021 (2035A) 2019 Program Base Presented to **Program Base Reflecting** Approved Changes Prior to **Changes Reflecting** Line Item **Congress in Printed** Congressional/Presidential **Final Congressional Action** Congressional Action/Intent Justification Action Quantity Amount Quantity Amount Quantity Amount Quantity Amount а Grand Total Other Procurement, Army, 2019/2021 9,381,576 -173,332 9,208,244 Financina APPROPRIATION, P.L. 115-245 (Base) 7.999.529 -154.838 7.844.691 APPROPRIATION, P.L. 115-245 (OCO) 1.382.047 -18,002 1,364,045 FFRDC Reductions (Section 8024) -492 **Subtotal General Provisions** -492

Footnotes:

- 1 / One of the congressional reports specifically provided funds for this item using the phrases "only for" or "only to," or the item appears in one of the project level tables. Congressional prior approval is required before decreasing funds on this program.
- 2 / This effort was specifically reduced by one or more of the congressional committees. Below Threshold Reprogramming (BTR) authority cannot be used to restore specific congressional reductions.
- 4 / Funding was specifically appropriated "only for" the cyberspace activities program as defined by the PPAs that comprise the classified cyberspace activities information technology investment budget request for FY 2019. Prior approval reprogramming is required for all transfers or realignments of appropriated funds out of a PPA supporting the cyberspace activities program into any other PPA. Below Threshold Reprogramming (BTR) authority may be used only when funding is realigned among PPAs within the "cyberspace activities" program that are funded in the same appropriation. The BTR limitations applicable to the appropriation apply.

9,381,576

For Procurement, the Below Threshold Reprogramming limitation is \$20 million or 20%, whichever is less, for each budget line item.

TOTAL FINANCING - FY 2019 PROGRAM

9,208,244

-173,332

(Dollars in Thousands)

Appropriation Account Title: Fiscal Year Program:

Research, Development, Test, and Evaluation, Army, 2019/2020 (2040A)

| Rese | earcn, Dev | elopr | nent, Test, and Evaluation, Army , 2019/2020 (| (2040A) | | | | | | 2019 | |
|-------|-----------------|-----------|--|---------------|---|---------------|-----------------------------------|---------------|-------------------------------------|---------------|--|
| | | | Line Item | Congre | ase Presented to ss in Printed tification | | Changes Prior to ressional Action | _ | es Reflecting onal Action/Intent | Congression | Base Reflecting Inal/Presidential Action |
| | | | a | Quantity b | Amount c | Quantity d | Amount e | Quantity f | Amount g | Quantity h | Amount i |
| Budge | et Activity 01: | Basic | | | | | | | | | |
| 01 | 0601101A | | In-House Laboratory Independent Research (001) FY 2019 Appropriated Base FFRDC Reductions (Section 8024) | | 11,585 11,585 | | | | -6 (-6) | | 11,579 |
| 01 | 0601102A | | Defense Research Sciences (002) FY 2019 Appropriated Base | | 276,912 276,912 | | | | 38,748 | | 315,660 |
| | | 1 / | Program increase - counter-UAS technology Basic research program increase Program increase - UAV fuel systems enhancements | | | | | | (3,000) (35,000) (1,000) | | |
| 01 | 0601103A | | FFRDC Reductions (Section 8024) University Research Initiatives (003) FY 2019 Appropriated Base | | 65,283 65,283 | | | | (-252) -81 | | 65,202 |
| 01 | 0601104A | | FFRDC Reductions (Section 8024) University and Industry Research Centers (004) FY 2019 Appropriated Base | | 92,115 92,115 | | | | (-81) 21,888 | | 114,003 |
| | | 1 / | Program increase - material in extreme dynamic | | , | | | | (10,000) | | |
| | | 1 / | Basic research program increase | | | | | | (10,000) | | |
| | | 1 / | Program increase - university assisted hypervelocity testing | | | | | | (2,000) | | |
| | | | FFRDC Reductions (Section 8024) | | | | | | (-112) | | |
| | | 4 / | Cyberspace Activities FY19 | | | | | | | | |
| Subto | tal Budget A | ctivity 0 | 1: Basic Research | | 445,895 | | | | 60,549 | | 506,444 |
| Budge | et Activity 02: | Applie | d Research | | | | | | | | |
| 02 | 0602105A | | Materials Technology (005) FY 2019 Appropriated Base | | 28,600 28,600 | | | | 54,986 | | 83,586 |
| | | 1 / | Program increase - high performance composite materials | | | | | | (5,000) | | |
| | | 1 / | Program increase - high performance polymers research | | | | | | (20,000) | | |
| | | 1 / | 3, | | | | | | (5,000) | | |
| | | 1 / | lightweight armor Program increase - materials research for affordability, performance, and environmental sustainability | | | | | | (10,000) | | |
| | | 1 / | Program increase - advanced materials processing | | | | | | (10,000) | | |
| | | 1 / | Program increase - advanced polymers | | | | | | (5,000) | | |
| | | | FFRDC Reductions (Section 8024) | | | | | | (-14) | | |
| 02 | 0602120A | | Sensors and Electronic Survivability (006) FY 2019 Appropriated Base | | 32,366 32,366 | | | | 48,483 | | 80,849 |
| | | | Program increase - agile manufacturing materials processing | | | | | | (15,000) | | |
| | | 1 / | | | | | | | (4,000) | | |
| | | 1 / | 9 | | | | | | (9,500) | | |
| | | 1 / | integration program Program increase - small satellite technology development | | | | | | (20,000) | | |
| | | . / | FFRDC Reductions (Section 8024) | | | | | | (20,000) | | |
| 02 | 0602122A | | TRACTOR HIP (007) | | 8,674 | | | | [, , | | 8,674 |
| | | | FY 2019 Appropriated Base | | 8,674 | | | ĺ | | | |

(Dollars in Thousands)

Appropriation Account Title: Fiscal Year Program:

Research, Development, Test, and Evaluation, Army, 2019/2020 (2040A)

| | | | | Ť | | Ť | | 1 | | | |
|----|----------|------------|---|---------------|---|---------------|--------------------------------------|---------------|-------------------------------------|---------------|--|
| | | | Line Item | Congre | ase Presented to ess in Printed stification | | Changes Prior to ressional Action | _ | es Reflecting onal Action/Intent | Congression | Base Reflecting onal/Presidential Action |
| | | | а | Quantity b | Amount c | Quantity d | Amount e | Quantity f | Amount a | Quantity h | Amount i |
| 02 | 0602126A | | TRACTOR JACK (008) | | 400 | | | | | | 400 |
| | | | FY 2019 Appropriated Base | | 400 | | | | | | |
| 02 | 0602211A | | Aviation Technology (009) | | 64,847 | | | | 16,958 | | 81,80 |
| | | | FY 2019 Appropriated Base | | 64,847 | | | | | | |
| | | 1 / | Program increase - UH-60 Black Hawk main rotor blade | | | | | | (5,000) | | |
| | | | modernization | | | | | | | | |
| | | | Program increase - adaptive flight controls | | | | | | (7,000) | | |
| | | 1 / | Program increase - aviation and missile technology transfer | | | | | | (5,000) | | |
| | | | and innovation | | | | | | | | |
| | | | FFRDC Reductions (Section 8024) | | | | | | (-42) | | |
| 02 | 0602270A | | Electronic Warfare Technology (010) | | 25,571 | | | | -13 | | 25,558 |
| | | | FY 2019 Appropriated Base | | 25,571 | | | | (40) | | |
| | | | FFRDC Reductions (Section 8024) | | | | | | (-13) | | |
| • | | 4 / | Cyberspace Activities FY19 | | 50.400 | | | | 44.404 | | 04.04 |
| 02 | 0602303A | | Missile Technology (011) | | 50,183 50,183 | | | | 41,464 | | 91,647 |
| | | 4 / | FY 2019 Appropriated Base | | 50,183 | | | | (0.500) | | |
| | | 1 / 1 / | Program increase - carbon composite warhead research Program increase - additive manufacturing to support | | | | | | (6,500) | | |
| | | 1 / | optimized long range precision fires | | | | | | (10,000) | | |
| | | 1 / | Program increase - air vehicle development and sustainment | | | | | | (15,000) | | |
| | | 1/ | | | | | | | (10,000) | | |
| | | . , | prototyping | | | | | | (10,000) | | |
| | | | FFRDC Reductions (Section 8024) | | | | | | (-36) | | |
| 02 | 0602307A | | Advanced Weapons Technology (012) | | 29,502 | | | | 14,966 | | 44,468 |
| | | | FY 2019 Appropriated Base | | 29,502 | | | | , | | , |
| | | 1 / | Program increase - high energy laser technology | | Í | | | | (10,000) | | |
| | | 1 / | Program increase - COE in high-energy laser and optical | | | | | | (5,000) | | |
| | | | technology | | | | | | , , | | |
| | | | FFRDC Reductions (Section 8024) | | | | | | (-34) | | |
| 02 | 0602308A | | Advanced Concepts and Simulation (013) | | 28,500 | | | | -30 | | 28,470 |
| | | | FY 2019 Appropriated Base | | 28,500 | | | | | | |
| | | | FFRDC Reductions (Section 8024) | | | | | | (-30) | | |
| 02 | 0602601A | | Combat Vehicle and Automotive Technology (014) | | 70,450 | | | | 33,954 | | 104,404 |
| | | | FY 2019 Appropriated Base | | 70,450 | | | | | | |
| | | 1 / | regrammer and recommendy programme | | | | | | (9,000) | | |
| | | 1 / | Program increase - advanced materials development for | | | | | | (15,000) | | |
| | | | survivability | | | | | | | | |
| | | 1 / | Program increase - high electrified vehicles and infrastructure | | | | | | (4,000) | | |
| | | | connectivity | | | | | | (0.000) | | |
| | | 1 / | Program increase - structural thermoplastics for vehicles | | | | | ĺ | (6,000) | | |
| | | | FFRDC Reductions (Section 8024) | | | | | | (-46) | | |

(Dollars in Thousands)

Appropriation Account Title: Fiscal Year Program:

Research, Development, Test, and Evaluation, Army, 2019/2020 (2040A)

| /62 | saicii, Devi | еюрп | nent, Test, and Evaluation, Army , 2019/2020 | (20 4 0A) | | | | | | 2019 | |
|-----|--------------|------|--|----------------------|---|--|-------------|---|-------------|---|---------|
| | | | Line Item | Congres | ase Presented to ss in Printed tification | Approved Changes Prior to Final Congressional Action | | Changes Reflecting Congressional Action/Intent | | Program Base Reflecting Congressional/Presidenti Action | |
| | | | a | Quantity b | Amount c | Quantity d | Amount e | Quantity | Amount a | Quantity h | Amount |
| 02 | 0602618A | | Ballistics Technology (015) | | 75,541 | - | | | 9,950 | | 85,491 |
| | | | FY 2019 Appropriated Base | | 75,541 | | | | | | |
| | | 1 / | Program increase - extended range cannon artillery | | | | | | (5,000) | | |
| | | 1 / | Program increase - warfighter protection technology | | | | | | (5,000) | | |
| | | | FFRDC Reductions (Section 8024) | | | | | | (-50) | | |
| 02 | 0602622A | | Chemical, Smoke and Equipment Defeating Technology | | E 000 | | | | | | F 00- |
| | | | (016) | | 5,032 | | | | -5 | | 5,027 |
| | | | FY 2019 Appropriated Base | | 5,032 | | | | | | |
| | | | FFRDC Reductions (Section 8024) | | 7 | | | | (-5) | | |
| 02 | 0602623A | | Joint Service Small Arms Program (017) | | 12,394 | | | | -14 | | 12,380 |
| | | | FY 2019 Appropriated Base | | 12,394 | | | | | | , |
| | | | FFRDC Reductions (Section 8024) | | , | | | | (-14) | | |
| 02 | 0602624A | | Weapons and Munitions Technology (018) | | 40.444 | | | | 342,966 | | 383,410 |
| 02 | 00020247 | | FY 2019 Appropriated Base | | 40,444 | | | | 0.2,000 | | 000,110 |
| | | 1 / | | | 40,444 | | | | (25,000) | | |
| | | 1/ | Program increase - advanced processing of insensitive | | | | | | (20,000) | | |
| | | . , | energetic materials | | | | | | (20,000) | | |
| | | 1 / | Program increase - weapons effectiveness in urban | | | | | | (15,000) | | |
| | | 1 / | engagement | | | | | | (13,000) | | |
| | | 1 / | Program increase - extended range cannon artillery | | | | | | (20,000) | | |
| | | | Program increase - sensor fused munition | | | | | | (20,000) | | |
| | | | Program increase - defense against small UAS | | | | | | (30,000) | | |
| | | 1/ | Program increase - 120mm cannon fired guided missile | | | | | | (50,000) | | |
| | | 1/ | | | | | | | (20,000) | | |
| | | 1/ | Program increase - armament systems concepting | | | | | | (20,000) | | |
| | | 1 / | | | | | | | (10,000) | | |
| | | 1/ | | | | | | | (23,000) | | |
| | | 1/ | Program increase - lethality - enhanced extended range | | | | | | (67,000) | | |
| | | | artillery system | | | | | | (31,533) | | |
| | | 1 / | | | | | | | (10,000) | | |
| | | | barrels | | | | | | (-,, | | |
| | | 1 / | Program increase - novel printed armaments components | | | | | | (13,000) | | |
| | | | FFRDC Reductions (Section 8024) | | | | | | (-34) | | |
| 02 | 0602705A | | Electronics and Electronic Devices (019) | | 58,283 | | | | 38,477 | | 96,760 |
| | | | FY 2019 Appropriated Base | | 58,283 | | | | · | | • |
| | | 1 / | Program increase - position, navigation and timing systems | | , | | | | (8,500) | | |
| | | 1 / | | | | | | | (5,000) | | |
| | | 1 / | Program increase - silicon carbide research | | | | | | (20,000) | | |
| | | 1 / | | 1 | | | | 1 | (5,000) |] | |
| | | | systems | 1 | | | | 1 | , , , | | |
| | | | FFRDC Reductions (Section 8024) | 1 | | | | 1 | (-23) | | |
| 02 | 0602709A | | Night Vision Technology (020) | 1 | 29,582 | | | 1 | 3,991 | | 33,573 |
| | | | FY 2019 Appropriated Base | | 29,582 | | | | , | | , |
| | | 1 / | Program increase | 1 | , | | | 1 | (4,000) |] | |
| | | | FFRDC Reductions (Section 8024) | 1 | | | | | (-9) | | |

(Dollars in Thousands)

Appropriation Account Title: Fiscal Year Program:

Research, Development, Test, and Evaluation, Army, 2019/2020 (2040A)

| | | | Line Item | Congre | se Presented to ss in Printed dification | | Approved Changes Prior to Final Congressional Action | | es Reflecting onal Action/Intent | Program Base Reflecting Congressional/Presidential Action | |
|----|-----------|------------|--|---------------|--|---------------|---|---------------|-------------------------------------|---|-------------|
| | | | a | Quantity b | Amount c | Quantity d | Amount e | Quantity f | Amount a | Quantity h | Amount i |
| 02 | 0602712A | | Countermine Systems (021) | | 21,244 | - | | | 5,979 | | 27,223 |
| | | | FY 2019 Appropriated Base | | 21,244 | | | | | | |
| | | 1 / | Program increase - developing and improving counter-IED | | | | | | (3,000) | | |
| | | 4 / | sensors | | | | | | (0.000) | | |
| | | 1 / | Program increase - development of soil parameters FFRDC Reductions (Section 8024) | | | | | | (3,000) | | |
| 02 | 0602716A | | Human Factors Engineering Technology (022) | | 24,131 | | | | (-21) -10 | | 24,12 |
| 02 | 0002110A | | FY 2019 Appropriated Base | | 24,131 | | | | -10 | | 24,12 |
| | | | FFRDC Reductions (Section 8024) | | 24,131 | | | | (-10) | | |
| 02 | 0602720A | | Environmental Quality Technology (023) | | 13,242 | | | | 6,227 | | 19,469 |
| - | 000212071 | | FY 2019 Appropriated Base | | 13,242 | | | | ٠, | | , |
| | | 1 / | Program increase - mobile environmental containment | | -, | | | | (8,000) | | |
| | | 2 / | · · | | | | | | (-1,765) | | |
| | | 2 / | FFRDC Reductions (Section 8024) | | | | | | (-8) | | |
| 02 | 0602782A | | Command, Control, Communications Technology (024) | | 55,003 | | | | -47 | | 54,95 |
| | | | FY 2019 Appropriated Base | | 55,003 | | | | | | - 1, |
| | | | FFRDC Reductions (Section 8024) | | • | | | | (-47) | | |
| | | 4 / | Cyberspace Activities FY19 | | | | | | , , | | |
| 02 | 0602783A | | Computer and Software Technology (025) | | 14,958 | | | | -10 | | 14,948 |
| | | | FY 2019 Appropriated Base | | 14,958 | | | | | | |
| | | | FFRDC Reductions (Section 8024) | | | | | | (-10) | | |
| 02 | 0602784A | | Military Engineering Technology (026) | | 78,159 | | | | 22,965 | | 101,12 |
| | | | FY 2019 Appropriated Base | | 78,159 | | | | | | |
| | | 1 / | 9 | | | | | | (8,000) | | |
| | | 4 / | regions | | | | | | (5.000) | | |
| | | 1 / 1 / | Program increase Program increase - cellulose nanocomposites research | | | | | | (5,000) (15,000) | | |
| | | 1 / | Program increase - celidiose nanocomposites research Program increase - vehicle=born IED screening | | | | | | (1,000) | | |
| | | 2 / | | | | | | | (-3,000) | | |
| | | 2, | request | | | | | | (0,000) | | |
| | | 2 / | | | | | | | (-3,000) | | |
| | | | request | | | | | | ` ' ' | | |
| | | | FFRDC Reductions (Section 8024) | | | | | | (-35) | | |
| 02 | 0602785A | | Manpower/Personnel/Training Technology (027) | | 21,862 | | | | -15 | | 21,847 |
| | | | FY 2019 Appropriated Base | | 21,862 | | | | | | |
| | | | FFRDC Reductions (Section 8024) | | | | | | (-15) | | |
| 02 | 0602786A | | Warfighter Technology (028) | | 40,566 | | | | 15,966 | | 56,532 |
| | | | FY 2019 Appropriated Base | | 40,566 | | | | | | |
| | | 1 / | Program increase | | | | | | (5,000) | | |
| | | 1 / | Program increase - thermal management technologies | | | | | | (2,000) | | |
| | | 1 / | Program increase - expeditionary mobile base camp | | | | | | (9,000) | | |
| | | | technology FFRDC Reductions (Section 8024) | | | | | | (-34) | | |

UNCLASSIFIED Base for Reprogramming Actions (Dollars in Thousands) Appropriation Account Title: Fiscal Year Program: Research, Development, Test, and Evaluation, Army, 2019/2020 (2040A) 2019 Program Base Presented to **Program Base Reflecting** Approved Changes Prior to **Changes Reflecting** Line Item **Congress in Printed** Congressional/Presidential Congressional Action/Intent **Final Congressional Action** Justification Action Quantity Amount Quantity Amount Quantity Amount Quantity Amount а b 0602787A Medical Technology (029) 90.075 1.928 FY 2019 Appropriated Base 90,075 1 / Program increase - burn patient transfer system (2,000)FFRDC Reductions (Section 8024) (-72)919.609 659.116 Warfighter Advanced Technology (030) 39.338 2.457 FY 2019 Appropriated Base 39,338 1 / Program increase - non-centroidal helmets for warfighters (2,500)FFRDC Reductions (Section 8024) (-43)0603002A Medical Advanced Technology (031) 62,496 38,946 FY 2019 Appropriated Base 62.496 1 / Program increase - peer-reviewed neurotoxin exposure (16,000)treatment Parkinson's 1 / Program increase - peer-reviewed neurofibromatosis (15,000)1 / Program increase - peer-reviewed military burn research (8.000)FFRDC Reductions (Section 8024) (-54)Aviation Advanced Technology (032) 0603003A 124,958 44,453 FY 2019 Appropriated Base 124,958 1 / Program increase - rotorcraft automated component tracking (6.000)1 / Program increase - future vertical lift capability set 3 (20,000)1 / Program increase - advanced helicopter seating system (5.000)1 / Program increase - surface tolerant adhesive for bonded (5,000)airframe structure 1 / Program increase - joint tactical aerial resupply vehicle (3.000)1 / Program increase - data refinement and optimization for (1,600)aviation sustainment 1 / Program increase - stretch broken composite material forms (4.000)FFRDC Reductions (Section 8024) (-147)0603004A Weapons and Munitions Advanced Technology (033) 102,686 138,895 FY 2019 Appropriated Base 102,686 1 / Program increase (42,000)1 / Program increase - advanced development of asset (5,000)

(Dollars in Thousands)

Appropriation Account Title: Fiscal Year Program:

Research, Development, Test, and Evaluation, Army, 2019/2020 (2040A)

| | | | Line Item | Congre | ase Presented to ss in Printed tification | | Changes Prior to ressional Action | | es Reflecting onal Action/Intent | Program Base Reflecting Congressional/Presidentia Action | |
|----|----------|-----|---|---------------|---|---------------|-----------------------------------|---------------|--|--|-------------|
| | | | a | Quantity b | Amount c | Quantity d | Amount e | Quantity f | Amount g | Quantity h | Amount i |
| 03 | 0603005A | | Combat Vehicle and Automotive Advanced Technology | | 119,739 | | | | 56,883 | | 176,622 |
| | | | (034) FY 2019 Appropriated Base | | 119,739 | | | | | | |
| | | 1 / | • • • | | 113,733 | | | | (10,000) | | |
| | | . , | and tactical vehicles | | | | | | (10,000) | | |
| | | 1 / | | | | | | | (5,000) | | |
| | | 1 / | Program increase - fuel cell research | | | | | | (5,000) | | |
| | | 1 / | Program increase - airless tire technology demonstration | | | | | | (4,000) | | |
| | | 1 / | | | | | | | (10,000) | | |
| | | 1 / | Program increase - HMMWV autonomy | | | | | | (3,000) | | |
| | | 1 / | | | | | | | (2,000) | | |
| | | 1 / | Program increase - HMMWV torque monitoring | | | | | | (3,000) | | |
| | | 1 / | Program increase - multi-sensor augmented reality system for tactical land vehicles | | | | | | (5,000) | | |
| | | 1 / | Program increase - combat vehicle weight reduction initiative | | | | | | (10,000) | | |
| | | . , | FFRDC Reductions (Section 8024) | | | | | | (-117) | | |
| 03 | 0603006A | | Space Application Advanced Technology (035) | | 13,000 | | | | 35,985 | | 48,985 |
| • | 00000071 | | FY 2019 Appropriated Base | | 13,000 | | | | 33,333 | | .0,000 |
| | | 1 / | ••• | | ,,,,,, | | | | (6,000) | | |
| | | | timing for space and missile defense assets | | | | | | (, , | | |
| | | 1 / | Program increase - global communications research | | | | | | (10,000) | | |
| | | 1 / | Program increase - tactical small launch | | | | | | (20,000) | | |
| | | | FFRDC Reductions (Section 8024) | | | | | | (-15) | | |
| 03 | 0603007A | | Manpower, Personnel and Training Advanced | | 8,044 | | | | -6 | | 8,038 |
| | | | Technology (036) | | , | | | | , and the second | | 0,000 |
| | | | FY 2019 Appropriated Base | | 8,044 | | | | > | | |
| •• | | | FFRDC Reductions (Section 8024) | | 00.004 | | | | (-6) | | 00.004 |
| 03 | 0603009A | | TRACTOR HIKE (037) | | 22,631 | | | | | | 22,631 |
| 02 | 00000454 | | FY 2019 Appropriated Base Next Generation Training & Simulation Systems (038) | | 22,631 25,682 | | | | 2.060 | | 20 650 |
| 03 | 0603015A | | FY 2019 Appropriated Base | | 25,682 25,682 | | | | 2,968 | | 28,650 |
| | | 1 / | Program increase - immersive learning environment | | 23,002 | | | | (3,000) | | |
| | | . , | FFRDC Reductions (Section 8024) | | | | | | (-32) | | |
| 03 | 0603125A | | Combating Terrorism - Technology Development (040) | | 3,762 | | | | 32,995 | | 36,757 |
| | | | FY 2019 Appropriated Base | | 3,762 | | | | ,,,,, | | |
| | | 1 / | · · · | | , | | | | (8,000) | | |
| | | | networks | | | | | | (, , , , , , , , , , , , , , , , , , , | | |
| | | 1 / | | | | | | | (6,000) | | |
| | | 1 / | Program increase - lightweight, low power radar systems | | | | | | (8,000) | | |
| | | 1 / | Program increase - long endurance UAV research | | | | | | (8,000) | | |
| | | 1 / | | | | | | | (3,000) | | |
| 00 | 00004004 | | FFRDC Reductions (Section 8024) | | 4.000 | | | | (-5) | | 4.655 |
| 03 | 0603130A | | TRACTOR NAIL (041) | | 4,896 | | | | | | 4,896 |

(Dollars in Thousands)

Appropriation Account Title: Fiscal Year Program:

Research, Development, Test, and Evaluation, Army, 2019/2020 (2040A)

| | | | Line Item | Congres | se Presented to ss in Printed dification | | Changes Prior to ressional Action | Changes Reflecting Congressional Action/Intent | | Congression | Base Reflecting nal/Presidential action |
|----|-----------|-----|---|---------------|--|---------------|-----------------------------------|---|--------------------|---------------|---|
| | | | a | Quantity b | Amount c | Quantity d | Amount e | Quantity f | Amount q | Quantity h | Amount i |
| 03 | 0603131A | | TRACTOR EGGS (042) | | 6,041 | - | | | 3 | | 6,04 |
| | | | FY 2019 Appropriated Base | | 6,041 | | | | | | |
| 03 | 0603270A | | Electronic Warfare Technology (043) | | 31,491 | | | | 9,967 | | 41,45 |
| | | | FY 2019 Appropriated Base | | 31,491 | | | | (40.000) | | |
| | | 1 / | Program increase - tactical cyber-electronic warfare | | | | | | (10,000) | | |
| | | | readiness initiative FFRDC Reductions (Section 8024) | | | | | | (-33) | | |
| | | 4 / | | | | | | | (-33) | | |
| 03 | 0603313A | ٦, | Missile and Rocket Advanced Technology (044) | | 61,132 | | | | 33,429 | | 94,56 |
| • | | | FY 2019 Appropriated Base | | 61,132 | | | | 33,.23 | | 0 1,00 |
| | | 1 / | •• • | | , - | | | | (10,000) | | |
| | | | management | | | | | | , | | |
| | | 1 / | Program increase - cyber security | | | | | | (15,000) | | |
| | | 1 / | 3 | | | | | | (10,000) | | |
| | | ۰, | SHORAD demonstration | | | | | | (4 500) | | |
| | | 2 / | Multi-domain demonstration unjustified request | | | | | | (-1,500) | | |
| 03 | 0603322A | | FFRDC Reductions (Section 8024) TRACTOR CAGE (045) | | 16,845 | | | | (-71) | | 16,84 |
| 03 | 0003322A | | FY 2019 Appropriated Base | | 16,845 | | | | | | 10,04 |
| 03 | 0603461A | | High Performance Computing Modernization Program | | • | | | | | | |
| • | 000010171 | | (046) | | 183,322 | | | | 34,776 | | 218,09 |
| | | | FY 2019 Appropriated Base | | 183,322 | | | | | | |
| | | 1 / | Program increase | | • | | | | (35,000) | | |
| | | | FFRDC Reductions (Section 8024) | | | | | | (-224) | | |
| 03 | 0603606A | | Landmine Warfare and Barrier Advanced Technology | | 11,104 | | | | 5,993 | | 17,09 |
| | | | FY 2019 Appropriated Base | | 11,104 | | | | | | |
| | | 1 / | Program increase - multi-sensor drone swarms for explosive | | | | | | (6,000) | | |
| | | | hazard detection | | | | | | | | |
| | | | FFRDC Reductions (Section 8024) | | | | | | (-7) | | |
| 03 | 0603607A | | Joint Service Small Arms Program (048) | | 5,885 | | | | 16,914 | | 22,79 |
| | | 4 / | FY 2019 Appropriated Base | | 5,885 | | | | (40.000) | | |
| | | 1 / | Program increase - soldier lethality | | | | | | (16,920) | | |
| 03 | 0603710A | | FFRDC Reductions (Section 8024) Night Vision Advanced Technology (049) | | 61,376 | | | | (-6) -63 | | 61,31 |
| 03 | 00037 TOA | | FY 2019 Appropriated Base | | 61,376 | | | | -03 | | 01,31 |
| | | | FFRDC Reductions (Section 8024) | | 01,570 | | | | (-63) | | |
| 03 | 0603728A | | Environmental Quality Technology Demonstrations (050) | | 9,136 | | | | 19,996 | | 29,13 |
| - | | | FY 2019 Appropriated Base | | 9.136 | | | | , | | _5, |
| | | 1 / | · · · | | 2,100 | | | | (5,000) | | |
| | | 1/ | Program increase - environmental sensors for explosives | | | | | | (2,000) | | |
| | | 1 / | • | | | | | | (8,000) | | |
| | | | nanotechnology materials | | | | | | , , , | | |
| | | 1 / | | | | | | | (5,000) | | |
| | | | FFRDC Reductions (Section 8024) | | | | | | (-4) | | |

Base for Reprogramming Actions (Dollars in Thousands) Appropriation Account Title: Research, Development, Test, and Evaluation, Army, 2019/2020 (2040A) Program Base Presented to Congress in Printed Justification Line Item Program Base Presented to Congressional Action Approved Changes Prior to Final Congressional Action Congressional Action/Intent Action

| 03 0603775 03 0603775 | | | Line Item | Congre | se Presented to ss in Printed tification | Approved Changes Prior to Final Congressional Action | | Changes Reflecting Congressional Action/Intent | | Program Base Reflecting Congressional/Presidential Action | |
|--------------------------|------------|---------|---|----------|--|---|--------|---|--------------|---|--------------|
| 03 060377 | | | а | Quantity | Amount | Quantity | Amount | Quantity | Amount | Quantity | Amount |
| 03 060377 | 207044 | | Military Fundancian Advanced Technology (054) | b | C 05.004 | d | е | f | g 75 57 4 | h | i 404 400 |
| | 03734A | | Military Engineering Advanced Technology (051) | | 25,864 | | | | 75,574 | | 101,438 |
| | | | FY 2019 Appropriated Base | | 25,864 | | | | (0.000) | | |
| | | 1 / | Program increase - secure management of energy | | | | | | (3,000) | | |
| | | | generation and storage | | | | | | (0.000) | | |
| | | 1 / | Program increase - rapid low energy mobile manufacturing | | | | | | (3,000) | | |
| | | 1 / | Program increase - additive manufacturing/3-D printing | | | | | | (2,000) | | |
| | | 1 / | Program increase - advanced polymer development | | | | | | (20,000) | | |
| | | 1 / | Program increase - bathymetric-topographic LIDAR research | | | | | | (8,200) | | |
| | | 1 / | Program increase - centrifuge enabled research | | | | | | (2,500) | | |
| | | 1 / | Program increase - energy technology research in cold and | | | | | | (4,000) | | |
| | | | artic regions | | | | | | (0.000) | | |
| | | 1 / | Program increase - ERDC collaboration | | | | | | (2,000) | | |
| | | 1 / | Program increase - extreme terrain research | | | | | | (4,000) | | |
| | | 1 / | Program increase - natural gas technology | | | | | | (4,000) | | |
| | | 1 / | Program increase - reliable distributed energy in austere | | | | | | (3,000) | | |
| | | | environments | | | | | | (0.000) | | |
| | | 1 / | Program increase - research facility modernization | | | | | | (2,000) | | |
| | | 1 / | Program increase - research in the permafrost environment | | | | | | (4,000) | | |
| | | 1 / | Program increase - resilient energy systems | | | | | | (1,000) | | |
| | | 1 / | Program increase - secure and resilient power generation in | | | | | | (5,000) | | |
| | | | cold region environments | | | | | | (4.000) | | |
| | | 1 / | | | | | | | (4,000) | | |
| | | 1 / | 9 | | | | | | (3,900) | | |
| | | | system | | | | | | (00) | | |
| | | | FFRDC Reductions (Section 8024) | | | | | | (-26) | | |
| 03 060379 | 03//2A | | Advanced Tactical Computer Science and Sensor | | 34,883 | | | | 8,973 | | 43,856 |
| 03 060379 | | | Technology (052) | | , | | | | , | | • |
| 03 060379 | | | FY 2019 Appropriated Base | | 34,883 | | | | | | |
| 03 060379 | | 1 / | Program increase - assured position, navigation, and timing | | | | | | (9,000) | | |
| 03 060379 | | | FFRDC Reductions (Section 8024) | | | | | | (-27) | | |
| | 603794A | | C3 Advanced Technology (053) | | 52,387 | | | | -55 | | 52,332 |
| | | | FY 2019 Appropriated Base | | 52,387 | | | | | | |
| | | | FFRDC Reductions (Section 8024) | | | | | | (-55) | | |
| | | 4 / | Cyberspace Activities FY19 | ├ | | | | | | | |
| Subtotal Budge | Budget Act | ivity 0 | 3: Advanced Technology Development | | 1,026,698 | | | | 559,080 | | 1,585,778 |

(Dollars in Thousands)

Appropriation Account Title: Fiscal Year Program:

Research, Development, Test, and Evaluation, Army, 2019/2020 (2040A)

| | | | Line Item | Congre | se Presented to ss in Printed ification | | Changes Prior to ressional Action | Changes Reflecting Congressional Action/Intent | | Program Base Reflectin Congressional/President Action | |
|-------------|----------------------------|------------|---|---------------|---|---------------|-----------------------------------|---|--|---|-------------|
| | | | a | Quantity b | Amount c | Quantity d | Amount e | Quantity f | Amount g | Quantity h | Amount i |
| Budge 04 | et Activity 04 0603305A | : Advan | ced Component Development and Prototypes Army Missle Defense Systems Integration (054) | | 10,777 | | | | 49,695 | | 60,472 |
| | | | | | 10,777 | | | | (5,000) (8,700) (10,000) (11,000) | | |
| | | 1 / | Program increase - integrated environmental control and power | | | | | | (15,000) | | |
| 04 | 0603327A | | FFRDC Reductions (Section 8024) Air and Missile Defense Systems Engineering (056) FY 2019 Appropriated Base | | 43,802 42,802 | | | | (-5) 2,429 | | 46,231 |
| | | | Program increase - interoperability of integrated air and missile defense | | | | | | (20,000) | | |
| | | 2 / 2 / | ALPS lack of directed requirement FFRDC Reductions (Section 8024) | | | | | | (-4,340) (-13,200) (-31) | | |
| 04 | 0603619A | | FY 2019 OCO (Title IX) Landmine Warfare and Barrier - Adv Dev (057) FY 2019 Appropriated Base | | 1,000 45,254 45,254 | | | | -56 | | 45,198 |
| 04 | 0603627A | | FFRDC Reductions (Section 8024) Smoke, Obscurant and Target Defeating Sys-Adv Dev (058) | | 24,200 | | | | (-56) -3,526 | | 20,674 |
| | | 2 / | FY 2019 Appropriated Base CBRN unjustified request | | 22,700 | | | | (-2,000) | | |
| | | | FFRDC Reductions (Section 8024) FY 2019 OCO (Title IX) | | 1,500 | | | | (-26) | | |
| 04 | 0603639A | 2 / | CBRN unjustified request Tank and Medium Caliber Ammunition (059) FY 2019 Appropriated Base | | 41,974 41,974 | | | | (-1,500) - 53 | | 41,921 |
| 04 | 0603645A | | FFRDC Reductions (Section 8024) Armored System Modernization - Adv Dev (060) FY 2019 Appropriated Base | | 119,395 119,395 | | | | (-53) -35,098 | | 84,297 |
| | | 1 / 2 / | Program increase - armored advanced fuel cell prototypes MFV prototyping acceleration ahead of need FFRDC Reductions (Section 8024) | | | | | | (5,000) (-40,000) (-98) | | |
| 04 | 0603747A | | Soldier Support and Survivability (061) FY 2019 Appropriated Base FFRDC Reductions (Section 8024) | | 11,746 8,746 | | | | -11 (-11) | | 11,735 |
| 04 | 0603766A | | FY 2019 OCO (Title IX) Tactical Electronic Surveillance System - Adv Dev (062) FY 2019 Appropriated Base | | 3,000 35,667 35,667 | | | | () | | 35,667 |

(Dollars in Thousands)

Appropriation Account Title: Fiscal Year Program:

Research, Development, Test, and Evaluation, Army, 2019/2020 (2040A)

| | | | Line Item | Congre | ase Presented to ss in Printed tification | | Changes Prior to ressional Action | _ | es Reflecting onal Action/Intent | Congression | Base Reflecting onal/Presidential Action |
|-----|----------|-----|--|---------------|---|---------------|-----------------------------------|---------------|-------------------------------------|---------------|--|
| | | | a | Quantity b | Amount c | Quantity d | Amount e | Quantity f | Amount q | Quantity h | Amount |
| 04 | 0603774A | | Night Vision Systems Advanced Development (063) | | 7,350 | | | · | -9 | | 7,341 |
| | | | FY 2019 Appropriated Base | | 7,350 | | | | | | |
| | | | FFRDC Reductions (Section 8024) | | | | | | (-9) | | |
| 04 | 0603779A | | Environmental Quality Technology - Dem/Val (064) | | 14,749 | | | | -18 | | 14,73 |
| | | | FY 2019 Appropriated Base | | 14,749 | | | | | | |
| | | | FFRDC Reductions (Section 8024) | | | | | | (-18) | | |
| 04 | 0603790A | | NATO Research and Development (065) | | 3,687 | | | | -5 | | 3,682 |
| | | | FY 2019 Appropriated Base | | 3,687 | | | | | | |
| | | | FFRDC Reductions (Section 8024) | | | | | | (-5) | | |
| 04 | 0603801A | | Aviation - Adv Dev (066) | | 10,793 | | | | 75,387 | | 86,180 |
| | | | FY 2019 Appropriated Base | | 10,793 | | | | | | |
| | | 1 / | Program increase - future vehicle lift | | | | | | (75,400) | | |
| | 00000044 | | FFRDC Reductions (Section 8024) | | 44.040 | | | | (-13) | | 47.00 |
| 04 | 0603804A | | Logistics and Engineer Equipment - Adv Dev (067) | | 14,248 | | | | 2,982 | | 17,230 |
| | | 4 / | FY 2019 Appropriated Base | | 14,248 | | | | (2,000) | | |
| | | 1 / | Program increase - tactical electric program research for remote and forward operating bases | | | | | | (3,000) | | |
| | | | FFRDC Reductions (Section 8024) | | | | | | (-18) | | |
| 04 | 0603807A | | Medical Systems - Adv Dev (068) | | 34,284 | | | | 4,960 | | 39,244 |
| U-T | 0003007A | | FY 2019 Appropriated Base | | 34,284 | | | | 4,300 | | 55,24- |
| | | 2 / | ··· | | 04,204 | | | | (5,000) | | |
| | | - / | FFRDC Reductions (Section 8024) | | | | | | (-40) | | |
| 04 | 0603827A | | Soldier Systems - Advanced Development (069) | | 18.044 | | | | 12,978 | | 31,022 |
| | | | FY 2019 Appropriated Base | | 18,044 | | | | ,- | | . , . |
| | | 1 / | Program increase - enhanced lightweight armor and combat | | -,- | | | | (8,000) | | |
| | | | helmets | | | | | | (, , | | |
| | | 1 / | Program increase - next generation body armor | | | | | | (5,000) | | |
| | | | FFRDC Reductions (Section 8024) | | | | | | (-22) | | |
| 04 | 0604017A | | Robotics Development (070) | | 95,660 | | | | -21,292 | | 74,368 |
| | | | FY 2019 Appropriated Base | | 95,660 | | | | | | |
| | | 2 / | RCV experimental risk reduction and prototyping concurrency | | | | | | (-21,200) | | |
| | | | FFRDC Reductions (Section 8024) | | | | | | (-92) | | |
| 04 | 0604020A | | Cross Functional Team (CFT) Advanced Development & | | 38,000 | | | | -28,512 | | 9,48 |
| | | | Prototyping (071) | | , | | | | 20,012 | | 3,400 |
| | | | FY 2019 Appropriated Base | | 38,000 | | | | | | |
| | | 2 / | Unjustified request | | | | | | (-28,500) | | |
| | | | FFRDC Reductions (Section 8024) | | | | | | (-12) | | |
| 04 | 0604100A | | Analysis Of Alternatives (072) | | 9,765 | | | | -12 | | 9,75 |
| | | | FY 2019 Appropriated Base | | 9,765 | | | | | | |
| | | | FFRDC Reductions (Section 8024) | | | | | | (-12) | | |
| 04 | 0604113A | | Future Tactical Unmanned Aircraft System (FTUAS) (073) | | 12,393 | | | | | | 12,39 |
| | | | FY 2019 Appropriated Base | | 12,393 | | | | | | |

Research, Development, Test, and Evaluation, Army, 2019/2020 (2040A)

Base for Reprogramming Actions

(Dollars in Thousands)

Appropriation Account Title:

Fiscal Year Program:

| Program Base Presented to | Approved Changes Prior to | Changes Reflecting | Program Base Reflecting |
|---------------------------|---------------------------|--------------------|-------------------------|

| | | | Line Item | Congres | se Presented to s in Printed ification | | changes Prior to ressional Action | Congressional Action/Intent | | Program Base Reflecting Congressional/Presidential Action | |
|-------|-----------------|----------|---|---------------|--|---------------|--------------------------------------|-----------------------------|--------------------|---|-------------|
| | | | a | Quantity b | Amount c | Quantity d | Amount e | Quantity f | Amount | Quantity h | Amount i |
| 04 | 0604114A | | Lower Tier Air Missile Defense (LTAMD) Sensor (074) | | 120,374 | | | · | -31,126 | | 89,248 |
| | | | FY 2019 Appropriated Base | | 120,374 | | | | | | |
| | | 2 / | Contracting award planning early to need | | | | | | (-2,515) | | |
| | | 2 / | Testing early to need | | | | | | (-8,500) | | |
| | | 2 / | TMRR contract excess funding | | | | | | (-20,000) | | |
| | | | FFRDC Reductions (Section 8024) | | | | | | (-111) | | |
| 04 | 0604115A | | Technology Maturation Initiatives (075) | | 95,347 | | | | -118 | | 95,229 |
| | | | FY 2019 Appropriated Base | | 95,347 | | | | | | |
| | | | FFRDC Reductions (Section 8024) | | | | | | (-118) | | |
| 04 | 0604117A | | Maneuver - Short Range Air Defense (M-SHORAD) (076) | | 118,085 | | | | -39,069 | | 79,016 |
| | | | FY 2019 Appropriated Base | | 95,085 | | | | | | |
| | | 2 / | Program growth ahead of acquisition strategy | | | | | | (-39,000) | | |
| | | | Transfer from title IX | | | | | | (23,000) | | |
| | | | FFRDC Reductions (Section 8024) | | 00.000 | | | | (-69) | | |
| | | | FY 2019 OCO (Title IX) | | 23,000 | | | | (00 000) | | |
| • | 00044404 | | Transfer to title IV | | 50.004 | | | | (-23,000) | | 50.004 |
| 04 | 0604118A | | TRACTOR BEAM (077) | | 52,894 | | | | | | 52,894 |
| • | 00044044 | | FY 2019 Appropriated Base | | 52,894 | | | | | | |
| 04 | 0604121A | | Synthetic Training Environment Refinement & | | 77,939 | | | | -38,049 | | 39,890 |
| | | | Prototyping (079) | | 77.000 | | | | · | | |
| | | 0 / | FY 2019 Appropriated Base | | 77,939 | | | | (00 000) | | |
| | | 2 / | Delayed new start effort | | | | | | (-38,000) | | |
| 04 | 0604319A | | FFRDC Reductions (Section 8024) Indirect Fire Protection Capability Increment 2-Intercept | | | | | | (-49) | | |
| 04 | 0004319A | | | | 51,030 | | | | -10,051 | | 40,979 |
| | | | (IFPC2) (080) | | E4 020 | | | | | | |
| | | 2 / | FY 2019 Appropriated Base Schedule delay | | 51,030 | | | | (10 000) | | |
| | | 2 / | FFRDC Reductions (Section 8024) | | | | | | (-10,000) (-51) | | |
| 04 | 0305251A | | Cyberspace Operations Forces and Force Support (081) | | 65.817 | | | | -13,000 | | 52,817 |
| 04 | 0303231A | | FY 2019 Appropriated Base | | 65,817 | | | | -13,000 | | 32,017 |
| | | 2 / | CORA-P funded in line 177 | | 05,617 | | | | (-13,000) | | |
| | | | Cyberspace Activities FY19 | | | | | | (-13,000) | | |
| 04 | 1206120A | 4 / | Assured Positioning, Navigation and Timing (PNT) (082) | | 146.300 | | | | -17,660 | | 128,640 |
| ٠. | 120012071 | | FY 2019 Appropriated Base | | 146,300 | | | | ,000 | | 120,010 |
| | | 2 / | Prior year carryover due to program delay | | 1.10,000 | | | | (-17,500) | | |
| | | - / | FFRDC Reductions (Section 8024) | | | | | | (-160) | | |
| 04 | 1206308A | | Army Space Systems Integration (083) | | 38.319 | | | | -12 | | 38,307 |
| | | | FY 2019 Appropriated Base | | 38,319 | | | | | | , |
| | | | FFRDC Reductions (Section 8024) | | ,- | | | | (-12) | | |
| Subto | tal Budget Ac | tivity 0 | 4: Advanced Component Development and Prototypes | | 1,357,893 | | | | -89,246 | | 1,268,647 |
| Rudas | at Activity 05. | Systen | n Development and Demonstration | + | | - | | | | | |
| 05 | 0604201A | Cystell | Aircraft Avionics (084) | | 32,293 | | | | -40 | | 32,253 |
| US | 0004201A | | FY 2019 Appropriated Base | | 32,293 | | | | -40 | | 32,233 |
| | | | FFRDC Reductions (Section 8024) | | 52,295 | | | | (-40) | | |

(Dollars in Thousands)

Appropriation Account Title: Fiscal Year Program:

Research, Development, Test, and Evaluation, Army, 2019/2020 (2040A)

| | | | Line Item | Congres | ase Presented to ss in Printed tification | | Changes Prior to ressional Action | | es Reflecting onal Action/Intent | Congression | Base Reflecting onal/Presidential Action |
|----|-----------------------|-----|---|---------------|---|---------------|-----------------------------------|---------------|-------------------------------------|---------------|--|
| | | | a | Quantity b | Amount c | Quantity d | Amount e | Quantity f | Amount a | Quantity h | Amount |
| 05 | 0604270A | | Electronic Warfare Development (085) | <u> </u> | 78,699 | | | | -20,072 | | 58,627 |
| | | | FY 2019 Appropriated Base | | 78,699 | | | | | | |
| | | 2 / | Funding excess to need | | | | | | (-20,000) | | |
| | | | FFRDC Reductions (Section 8024) | | | | | | (-72) | | |
| 05 | 0604328A | | TRACTOR CAGE (088) | | 29,050 | | | | | | 29,050 |
| | | | FY 2019 Appropriated Base | | 17,050 | | | | | | |
| | | | FY 2019 OCO (Title IX) | | 12,000 | | | | | | |
| 05 | 0604601A | | Infantry Support Weapons (089) | | 83,155 | | | | -19,362 | | 63,793 |
| | | | FY 2019 Appropriated Base | | 83,155 | | | | | | |
| | | 1 / | Program increase - soldier enhancement program | | | | | | (6,200) | | |
| | | 1 / | 3 | | | | | | (2,000) | | |
| | | 1 / | | | | | | | (1,500) | | |
| | | 2 / | | | | | | | (-22,000) | | |
| | | 2 / | | | | | | | (-10,000) | | |
| | | 3 / | Transfer from BA 05 PE 0604713A Combat Feeding, | | | | | | (3,000) | | |
| | | | Clothing, and Equipment | | | | | | (00) | | |
| | 00040044 | | FFRDC Reductions (Section 8024) | | 2.704 | | | | (-62) | | 2.000 |
| 05 | 0604604A | | Medium Tactical Vehicles (090) | | 3,704 | | | | -5 | | 3,699 |
| | | | FY 2019 Appropriated Base | | 3,704 | | | | (5) | | |
| ٥. | 00040444 | | FFRDC Reductions (Section 8024) | | 40.000 | | | | (-5) | | E C46 |
| 05 | 0604611A | | JAVELIN (091) | | 10,623 | | | | -5,007 | | 5,616 |
| | | 2 / | FY 2019 Appropriated Base | | 10,623 | | | | (F 000) | | |
| | | 2 / | Schedule delays FFRDC Reductions (Section 8024) | | | | | | (-5,000) (-7) | | |
| 05 | 0604622A | | Family of Heavy Tactical Vehicles (092) | | 11,950 | | | | (-7) - 15 | | 11,935 |
| UJ | 0004022A | | FY 2019 Appropriated Base | | 11,950 | | | | -13 | | 11,950 |
| | | | FFRDC Reductions (Section 8024) | | 11,930 | | | | (-15) | | |
| 05 | 0604633A | | Air Traffic Control (093) | | 12,347 | | | | -15 | | 12,332 |
| UJ | 000 4 033A | | FY 2019 Appropriated Base | | 12,347 | | | | -13 | | 12,332 |
| | | | FFRDC Reductions (Section 8024) | | 12,547 | | | | (-15) | | |
| 05 | 0604642A | | Light Tactical Wheeled Vehicles (095) | | 8,212 | | | | -6,936 | | 1,276 |
| 00 | 000404274 | | FY 2019 Appropriated Base | | 8,212 | | | | 0,000 | | ., |
| | | 2 / | •• • | | 0,2.2 | | | | (-2,705) | | |
| | | | JTLV-RV test funding ahead of need | | | | | | (-4,229) | | |
| | | - ' | FFRDC Reductions (Section 8024) | | | | | | (-2) | | |
| 05 | 0604645A | | Armored Systems Modernization (ASM) - Eng Dev (096) | | 393,613 | | | | -20,276 | | 373,337 |
| | | | FY 2019 Appropriated Base | | 393,613 | | | | , | | 2.2,00. |
| | | 2 / | Excess growth | | , | | |]] | (-19,813) | | |
| | | | FFRDC Reductions (Section 8024) | | | | | | (-463) | | |
| 05 | 0604710A | | Night Vision Systems - Eng Dev (097) | | 139,614 | | | | 4,828 | | 144,442 |
| | | | FY 2019 Appropriated Base | | 139,614 | | |]] | , | | , |
| | | 1 / | •• • | | ,- | | | | (6,000) | | |
| | | 2 / | 9 | | | | | | (-1,000) | | |
| | | | FFRDC Reductions (Section 8024) | | | | | | (-172) | | |

(Dollars in Thousands)

Appropriation Account Title: Fiscal Year Program:

Research, Development, Test, and Evaluation, Army, 2019/2020 (2040A)

| | | | Line Item | Congre | ase Presented to ss in Printed tification | | Changes Prior to ressional Action | | | Program Base Reflecting Congressional/Presidentia Action | |
|----|----------|-----|--|---------------|---|---------------|-----------------------------------|---------------|--|--|-------------|
| | | | a | Quantity b | Amount c | Quantity d | Amount e | Quantity f | Amount a | Quantity h | Amount i |
| 05 | 0604713A | 1/ | Combat Feeding, Clothing, and Equipment (098) FY 2019 Appropriated Base Program increase - modular glove system Transfer to BA 05 PE 0604601A Infantry Support Weapons | | 4,507 4,507 | | | | -5 (3,000) (-3,000) | | 4,502 |
| 05 | 0604715A | σ, | FFRDC Reductions (Section 8024) Non-System Training Devices - Eng Dev (099) FY 2019 Appropriated Base | | 49,436 49,436 | | | | (-5) -5,055 | | 44,381 |
| | | 2 / | Historical underexecution FFRDC Reductions (Section 8024) | | | | | | (-5,000) (-55) | | |
| 05 | 0604741A | | Air Defense Command, Control and Intelligence - Eng Dev (100) | | 214,472 | | | | -2,099 | | 212,373 |
| | | 1 / | FY 2019 Appropriated Base Program increase - C-RAM communication enhancements Program increase - all digital radar Prior year carryover FFRDC Reductions (Section 8024) FY 2019 OCO (Title IX) | | 95,172 119,300 | | | | (5,000) (8,000) (-15,000) (-99) | | |
| 05 | 0604742A | | Constructive Simulation Systems Development (101) FY 2019 Appropriated Base FFRDC Reductions (Section 8024) | | 22,628 22,628 | | | | -28 (-28) | | 22,600 |
| 05 | 0604746A | 2 / | Automatic Test Equipment Development (102) FY 2019 Appropriated Base Prior year carryover | | 13,297 13,297 | | | | -1,515 (-1,500) | | 11,782 |
| 05 | 0604760A | | FFRDC Reductions (Section 8024) Distributive Interactive Simulations (DIS) - Eng Dev (103) FY 2019 Appropriated Base FFRDC Reductions (Section 8024) | | 9,145 9,145 | | | | (-15) -11 (-11) | | 9,134 |
| 05 | 0604768A | 2 / | Brilliant Anti-Armor Submunition (BAT) (104) FY 2019 Appropriated Base Prior year carryover | | 9,894 9,894 | | | | -3,008 (-3,000) | | 6,886 |
| 05 | 0604780A | _, | FFRDC Reductions (Section 8024) Combined Arms Tactical Trainer (CATT) Core (105) FY 2019 Appropriated Base | | 21,964 21,964 | | | | (-8) -28 | | 21,936 |
| 05 | 0604798A | | FFRDC Reductions (Section 8024) Brigade Analysis, Integration and Evaluation (106) FY 2019 Appropriated Base | | 49,288 49,288 | | | | (-28) - 38 | | 49,250 |
| 05 | 0604802A | 2 / | FFRDC Reductions (Section 8024) Weapons and Munitions - Eng Dev (107) FY 2019 Appropriated Base NGSW ammo EMD funding ahead of need | | 183,100 183,100 | | | | (-38) -10,356 (-4,250) | | 172,744 |
| | | 2 / | | | | | | | (-5,891) (-215) | | |

(Dollars in Thousands)

Appropriation Account Title: Fiscal Year Program:

Research, Development, Test, and Evaluation, Army, 2019/2020 (2040A)

| | | | Line Item | Congres | se Presented to ss in Printed dification | | changes Prior to ressional Action | | es Reflecting enal Action/Intent | Congressio | Base Reflecting nal/Presidential action |
|----|-----------|-----|---|---------------|--|---------------|--------------------------------------|---------------|-------------------------------------|---------------|---|
| | | | a | Quantity b | Amount c | Quantity d | Amount e | Quantity f | Amount a | Quantity h | Amount |
| 05 | 0604804A | | Logistics and Engineer Equipment - Eng Dev (108) | | 79,706 | | | | -3,318 | | 76,388 |
| | | | FY 2019 Appropriated Base | | 79,706 | | | | | | |
| | | 2 / | Delayed new start effort | | | | | | (-3,225) | | |
| | | | FFRDC Reductions (Section 8024) | | | | | | (-93) | | |
| 05 | 0604805A | | Command, Control, Communications Systems - Eng Dev | | 15,970 | | | | -20 | | 15,950 |
| | | | (109) | | • | | | | 20 | | 10,550 |
| | | | FY 2019 Appropriated Base | | 15,970 | | | | | | |
| | | | FFRDC Reductions (Section 8024) | | | | | | (-20) | | |
| 05 | 0604807A | | Medical Materiel/Medical Biological Defense Equipment - | | 44,542 | | | | -47 | | 44,495 |
| | | | Eng Dev (110) | | • | | | | 41 | | 77,700 |
| | | | FY 2019 Appropriated Base | | 44,542 | | | | | | |
| | | | FFRDC Reductions (Section 8024) | | | | | | (-47) | | |
| 05 | 0604808A | | Landmine Warfare/Barrier - Eng Dev (111) | | 50,817 | | | | -7,753 | | 43,064 |
| | | | FY 2019 Appropriated Base | | 50,817 | | | | | | |
| | | 2 / | 5 , | | | | | | (-2,000) | | |
| | | 2 / | , | | | | | | (-5,700) | | |
| | | | FFRDC Reductions (Section 8024) | | | | | | (-53) | | |
| 05 | 0604818A | | Army Tactical Command & Control Hardware & Software | | 178,693 | | | | -9,086 | | 169,607 |
| | | | (112) | | • | | | | ,,,,,,, | | , |
| | | | FY 2019 Appropriated Base | | 178,693 | | | | (= 000) | | |
| | | 1 / | Program increase - server size and weight reduction | | | | | | (5,000) | | |
| | | | Command post integrated infrastructure delayed new start | | | | | | (-10,000) | | |
| | | 2 / | Program management excess growth | | | | | | (-1,386) | | |
| | | 2 / | TNOM funding ahead of need FFRDC Reductions (Section 8024) | | | | | | (-2,500) (-200) | | |
| 05 | 0604820A | | Radar Development (113) | | 39,338 | | | | (-200) -49 | | 39,289 |
| US | 0004020A | | FY 2019 Appropriated Base | | 39,338 | | | | -43 | | 39,203 |
| | | | FFRDC Reductions (Section 8024) | | 39,330 | | | | (-49) | | |
| 05 | 0604822A | | General Fund Enterprise Business System (GFEBS) (114) | | 37,851 | | | | -1, 04 1 | | 36,810 |
| UJ | 0004022A | | , , , | | • | | | | -1,041 | | 30,010 |
| | | 0 / | FY 2019 Appropriated Base | | 37,851 | | | | (005) | | |
| | | 2 / | y are quieness pressuring court, to the con- | | | | | | (-995) | | |
| 05 | 0604823A | | FFRDC Reductions (Section 8024) Firefinder (115) | | 45,473 | | | | (-46) | | 27,439 |
| UO | 0604823A | | FY 2019 Appropriated Base | | 45,473 45,473 | | | | -18,034 | | 27,438 |
| | | 2 / | Hypervelocity armament system delayed new start | | 45,473 | | | | (-18,000) | | |
| | | 2 / | FFRDC Reductions (Section 8024) | | | | | | (-16,000) (-34) | | |
| 05 | 0604827A | | Soldier Systems - Warrior Dem/Val (116) | | 10.395 | | | | (-34) -13 | | 10,382 |
| UJ | 000+021 A | | FY 2019 Appropriated Base | | 10,395 |] | | | -13 | | 10,302 |
| | | | FFRDC Reductions (Section 8024) | | 10,535 |] | | | (-13) | | |
| 05 | 0604852A | | Suite of Survivability Enhancement Systems - EMD (117) | | 69,204 | | | | -16,365 | | 52,839 |
| UJ | 000+032A | | FY 2019 Appropriated Base | | 69,204 | | |] | -10,303 | | 32,033 |
| | | 2/ | Army revised Stryker test requirements | | 03,204 |] | | | (-16,300) | | |
| | | ۷ / | FFRDC Reductions (Section 8024) | | | | | | (-16,300) (-65) | | |

(Dollars in Thousands)

Appropriation Account Title: Fiscal Year Program:

Research, Development, Test, and Evaluation, Army, 2019/2020 (2040A)

| | | | Line Item | Congre | se Presented to ss in Printed tification | | Changes Prior to ressional Action | _ | es Reflecting onal Action/Intent | Congressio | ase Reflecting nal/Presidential action |
|----|----------|------------|--|---------------|--|---------------|-----------------------------------|---------------|-------------------------------------|---------------|--|
| | | | a | Quantity b | Amount c | Quantity d | Amount e | Quantity f | Amount q | Quantity h | Amount i |
| 05 | 0604854A | | Artillery Systems - EMD (118) | 1 | 1,781 | | | | -2 | | 1,779 |
| | | | FY 2019 Appropriated Base | | 1,781 | | | | | | |
| | | | FFRDC Reductions (Section 8024) | | | | | | (-2) | | |
| 05 | 0605013A | | Information Technology Development (119) | | 113,758 | | | | -36,072 | | 77,686 |
| | | 0 / | FY 2019 Appropriated Base | | 113,758 | | | | (40 000) | | |
| | | 2 / | | | | | | | (-19,000) | | |
| | | 2 / | Project 73B program management excess growth FFRDC Reductions (Section 8024) | | | | | | (-17,000) (-72) | | |
| 05 | 0605018A | | Integrated Personnel and Pay System-Army (IPPS-A) | | | | | | , , | | |
| 00 | 00000107 | | (120) | | 166,603 | | | | -1,704 | | 164,899 |
| | | | FY 2019 Appropriated Base | | 166,603 | | | | | | |
| | | 2 / | Program management growth | | 100,000 | | | | (-1,500) | | |
| | | | FFRDC Reductions (Section 8024) | | | | | | (-204) | | |
| 05 | 0605028A | | Armored Multi-Purpose Vehicle (AMPV) (121) | | 118,239 | | | | -6,418 | | 111,821 |
| | | | FY 2019 Appropriated Base | | 118,239 | | | | | | |
| | | 2 / | Program management support excess to need | | | | | | (-6,279) | | |
| | | | FFRDC Reductions (Section 8024) | | | | | | (-139) | | |
| 05 | 0605029A | | Integrated Ground Security Surveillance Response | | 3,211 | | | | -4 | | 3,207 |
| | | | Capability (IGSSR-C) (122) | | , | | | | - | | 5,251 |
| | | | FY 2019 Appropriated Base | | 3,211 | | | | (1) | | |
| ٥. | 00050004 | | FFRDC Reductions (Section 8024) | | 45.000 | | | | (-4) | | 45.000 |
| 05 | 0605030A | | Joint Tactical Network Center (JTNC) (123) | | 15,889 | | | | -20 | | 15,869 |
| | | | FY 2019 Appropriated Base FFRDC Reductions (Section 8024) | | 15,889 | | | | (-20) | | |
| 05 | 0605031A | | Joint Tactical Network (JTN) (124) | | 41,972 | | | | (-20) - 52 | | 41,920 |
| UJ | 0003031A | | FY 2019 Appropriated Base | | 41,972 | | | | -32 | | 41,320 |
| | | | FFRDC Reductions (Section 8024) | | 71,312 | | | | (-52) | | |
| 05 | 0605032A | | TRACTOR TIRE (125) | | 107,926 | | | | (02) | | 107,926 |
| | | | FY 2019 Appropriated Base | | 41,166 | | | | | | , |
| | | | FY 2019 OCO (Title IX) | | 66,760 | | | | | | |
| 05 | 0605033A | | Ground-Based Operational Surveillance System - | | , - 475 | | | | | | F 400 |
| | | | Expeditionary (GBOSS-E) (126) | | 5,175 | | | | -6 | | 5,169 |
| | | | FY 2019 Appropriated Base | | 5,175 | | | | | | |
| | | | FFRDC Reductions (Section 8024) | | | | | | (-6) | | |
| 05 | 0605034A | | Tactical Security System (TSS) (127) | | 4,496 | | | | -6 | | 4,490 |
| | | | FY 2019 Appropriated Base | | 4,496 | | | | | | |
| | | | FFRDC Reductions (Section 8024) | | | | | | (-6) | | |
| 05 | 0605035A | | Common Infrared Countermeasures (CIRCM) (128) | | 53,848 | | | | -20,039 | | 33,809 |
| | | . . | FY 2019 Appropriated Base | | 51,178 | | | | (00.555) | | |
| | | 2 / | Prior year carryover due to program delay | | | | | | (-20,000) | | |
| | | | FFRDC Reductions (Section 8024) FY 2019 OCO (Title IX) | | 2,670 | | | | (-39) | | |

(Dollars in Thousands)

Appropriation Account Title: Fiscal Year Program:

Research, Development, Test, and Evaluation, Army, 2019/2020 (2040A)

| | | | Line Item | Congres | se Presented to ss in Printed dification | | changes Prior to ressional Action | _ | es Reflecting onal Action/Intent | Congressio | Base Reflecting onal/Presidential Action |
|----|----------|------------|--|---------------|--|---------------|-----------------------------------|----------|-------------------------------------|---------------|--|
| | | | a | Quantity b | Amount c | Quantity d | Amount e | Quantity | Amount g | Quantity h | Amount i |
| 05 | 0605036A | | Combating Weapons of Mass Destruction (CWMD) (129) | 1 1 | 11,311 | ű | | | -14 | | 11,297 |
| | | | FY 2019 Appropriated Base | | 11,311 | | | | | | |
| | | | FFRDC Reductions (Section 8024) | | | | | | (-14) | | |
| 05 | 0605038A | | Nuclear Biological Chemical Reconnaissance Vehicle | | 17,154 | | | | -2,019 | | 15,135 |
| | | | (NBCRV) Sensor Suite (131) | | · | | | | _,, | | , |
| | | 0 / | FY 2019 Appropriated Base | | 17,154 | | | | (0 000) | | |
| | | 2 / | | | | | | | (-2,000) | | |
| 05 | 0605041A | | FFRDC Reductions (Section 8024) Defensive CYBER Tool Development (132) | | 36,626 | | | | (-19) -2,830 | | 33,796 |
| 05 | 0003041A | | FY 2019 Appropriated Base | | 36,626 | | | | -2,030 | | 33,790 |
| | | 2 / | Prior year carryover | | 00,020 | | | | (-2,830) | | |
| | | | Cyberspace Activities FY19 | | | | | | (2,000) | | |
| 05 | 0605042A | | Tactical Network Radio Systems (Low-Tier) (133) | | 3,829 | | | | -4 | | 3,825 |
| | | | FY 2019 Appropriated Base | | 3,829 | | | | | | |
| | | | FFRDC Reductions (Section 8024) | | | | | | (-4) | | |
| 05 | 0605047A | | Contract Writing System (134) | | 41,928 | | | | -52 | | 41,876 |
| | | | FY 2019 Appropriated Base | | 41,928 | | | | | | |
| | | | FFRDC Reductions (Section 8024) | | | | | | (-52) | | |
| 05 | 0605049A | | Missile Warning System Modernization (MWSM) (135) | | 28,276 | | | | -20,010 | | 8,266 |
| | | 0 / | FY 2019 Appropriated Base | | 28,276 | | | | (00 000) | | |
| | | 2 / | Funding early to need | | | | | | (-20,000) | | |
| 05 | 0605051A | | FFRDC Reductions (Section 8024) Aircraft Survivability Development (136) | | 56,898 | | | | (-10) -27 | | 56,871 |
| 05 | 0003031A | | FY 2019 Appropriated Base | | 21,965 | | | | -21 | | 30,071 |
| | | | FFRDC Reductions (Section 8024) | | 21,303 | | | | (-27) | | |
| | | | FY 2019 OCO (Title IX) | | 34,933 | | | | (21) | | |
| 05 | 0605052A | | Indirect Fire Protection Capability Inc 2 - Block 1 (137) | | 157,710 | | | | -25,427 | | 132,283 |
| | | | FY 2019 Appropriated Base | | 157,710 | | | | , | | • |
| | | 2 / | Developmental testing early to need | | • | | | | (-13,263) | | |
| | | 2 / | Unjustified request | | | | | | (-12,000) | | |
| | | | FFRDC Reductions (Section 8024) | | | | | | (-164) | | |
| 05 | 0605053A | | Ground Robotics (138) | | 86,167 | | | | -14,732 | | 71,435 |
| | | | FY 2019 Appropriated Base | | 86,167 | | | | (0 000) | | |
| | | 2 / 2 / | CRS(H) program management excess to need | | | | | | (-2,026) | | |
| | | 2 / | SMET contract delay Army requested transfer ground robotics MTRS | | | | | | (-8,000) (-4,618) | | |
| | | | standardization OP.A line 133 | | | | | | (-4,010) | | |
| | | | FFRDC Reductions (Section 8024) | | | | | | (-88) | | |
| 05 | 0605054A | | Emerging Technology Initiatives (139) | | 42,866 | | | | -53 | | 42,813 |
| | | | FY 2019 Appropriated Base | | 42,866 | | | | | | ,,,,, |
| | | | FFRDC Reductions (Section 8024) | | , | | | | (-53) | | |
| 05 | 0605380A | | AMF Joint Tactical Radio System (JTRS) (140) | | 15,984 | | | | -20 | | 15,964 |
| | | | FY 2019 Appropriated Base | | 15,984 | | | | | | |
| | | | FFRDC Reductions (Section 8024) | | | | | | (-20) | | |

(Dollars in Thousands)

Appropriation Account Title: Fiscal Year Program:

Research, Development, Test, and Evaluation, Army, 2019/2020 (2040A)

| | | | | ı | | 1 | | 1 | | | |
|------------|-----------------------------|----------|--|----------|---|----------|---------------------------------------|----------|-------------------------------------|-------------|--|
| | | | Line Item | Congre | ase Presented to ess in Printed stification | | Changes Prior to pressional Action | | es Reflecting onal Action/Intent | Congression | Base Reflecting onal/Presidential Action |
| | | | а | Quantity | Amount | Quantity | Amount | Quantity | Amount | Quantity | Amount |
| 0.5 | 20054504 | | | b | C 44 770 | d | е | f | 9 | h | i 44.750 |
| 05 | 0605450A | | Joint Air-to-Ground Missile (JAGM) (141) | | 11,773 11,773 | | | | -15 | | 11,758 |
| | | | FY 2019 Appropriated Base FFRDC Reductions (Section 8024) | | 11,773 | | | | (-15) | | |
| 05 | 0605457A | | Army Integrated Air and Missile Defense (AIAMD) (142) | | 277,607 | | | | 44,656 | | 322,263 |
| 05 | 0003437A | | FY 2019 Appropriated Base | | 277,607 | | | | 44,030 | | 322,203 |
| | | 1 / | Program increase - accelerated integration to counter | | 211,001 | | | | (30,000) | | |
| | | ٠, | emerging threats | | | | | | (30,000) | | |
| | | 1 / | Program increase - cyber security research | | | | | | (15,000) | | |
| | | | FFRDC Reductions (Section 8024) | | | | | | (-344) | | |
| 05 | 0605766A | | National Capabilities Integration (MIP) (143) | | 12,340 | | | | , , | | 12,340 |
| | | | FY 2019 Appropriated Base | | 12,340 | | | | | | |
| 05 | 0605812A | | Joint Light Tactical Vehicle (JLTV) Engineering and | | 2,686 | | | | -2,686 | | |
| | | | Manufacturing Development Ph (144) | | 2,000 | | | | -2,000 | | |
| | | | FY 2019 Appropriated Base | | 2,686 | | | | | | |
| | | 2 / | Funds excess to need | | | | | | (-2,686) | | |
| 05 | 0605830A | | Aviation Ground Support Equipment (145) | | 2,706 | | | | 4,997 | | 7,703 |
| | | | FY 2019 Appropriated Base | | 2,706 | | | | <i>,</i> | | |
| | | 1 / | Program increase - next generation health monitoring system | | | | | | (5,000) | | |
| OF | 02020224 | | FFRDC Reductions (Section 8024) | | 5,721 | | | | (-3) | | 5,721 |
| 05 | 0303032A | | TROJAN - RH12 (147) | | 4,521 | | | | | | 5,721 |
| | | | FY 2019 Appropriated Base FY 2019 OCO (Title IX) | | 1,200 | | | | | | |
| 05 | 0304270A | | Electronic Warfare Development (150) | | 8,922 | | | | | | 8,922 |
| 03 | 0304270A | | FY 2019 Appropriated Base | | 8.922 | | | | | | 0,522 |
| 05 | 1205117A | | Tractor Bears (151) | | 23,170 | | | | | | 23,170 |
| | | | FY 2019 Appropriated Base | | 23,170 | | | | | | _5, |
| Subto | stal Budget Ac | tivity N | 5: System Development and Demonstration | | 3,429,552 | | | | -227,328 | | 3,202,224 |
| | | | • | | 3,429,332 | | | | -221,326 | | 3,202,224 |
| 06 Buag | et Activity 06: 0604256A | wanag | ement Support Threat Simulator Development (152) | | 42 025 | | | | 24 407 | | 47 222 |
| 06 | 0604236A | | FY 2019 Appropriated Base | | 12,835 12,835 | | | | 34,487 | | 47,322 |
| | | 1 / | Program increase - integrated threat force cyber threat | | 12,033 | | | | (6,000) | | |
| | | 1 / | simulators | | | | | | (0,000) | | |
| | | 1 / | Program increase - threat cyberspace operations | | | | | | (10,000) | | |
| | | | Program increase - cyber security operations center | | | | | | (18,500) | | |
| | | | FFRDC Reductions (Section 8024) | | | | | | (-13) | | |
| 06 | 0604258A | | Target Systems Development (153) | | 12,135 | | | | 19,985 | | 32,120 |
| | | | FY 2019 Appropriated Base | | 12,135 | | | | | | |
| | | 1 / | Program increase - cyber virtualization center | | | | | | (20,000) | | |
| | | | FFRDC Reductions (Section 8024) | | | | | | (-15) | | |
| 06 | 0604759A | | Major T&E Investment (154) | | 82,996 | | | | -103 | | 82,893 |
| | | | FY 2019 Appropriated Base | | 82,996 | | | | , | | |
| | | | FFRDC Reductions (Section 8024) | | | | | l | (-103) | | |

(Dollars in Thousands)

Appropriation Account Title: Fiscal Year Program:

Research, Development, Test, and Evaluation, Army, 2019/2020 (2040A)

| | | | Line Item | Congre | se Presented to ss in Printed tification | | Changes Prior to ressional Action | | es Reflecting onal Action/Intent | Congression | Base Reflecting onal/Presidential Action |
|----|-----------|-----|---|----------|--|----------|-----------------------------------|----------|-------------------------------------|-------------|--|
| | | | a | Quantity | Amount | Quantity | Amount | Quantity | Amount | Quantity | Amount |
| | 00054004 | | | b | C 40.004 | d | е | f | g | h | i 40.700 |
| 06 | 0605103A | | Rand Arroyo Center (155) | | 19,821 | | | | -25 | | 19,796 |
| | | | FY 2019 Appropriated Base | | 19,821 | | | | (25) | | |
| 06 | 0605301A | | FFRDC Reductions (Section 8024) Army Kwajalein Atoll (156) | | 246,574 | | | | (-25) -299 | | 246,275 |
| 00 | 0605301A | | FY 2019 Appropriated Base | | 246,574 246,574 | | | | -299 | | 240,275 |
| | | | FFRDC Reductions (Section 8024) | | 240,374 | | | | (-299) | | |
| 06 | 0605326A | | Concepts Experimentation Program (157) | | 30,430 | | | | (-299) - 36 | | 30,394 |
| 00 | 0003320A | | FY 2019 Appropriated Base | | 30,430 | | | | -30 | | 30,334 |
| | | | FFRDC Reductions (Section 8024) | | 30,430 | | | | (-36) | | |
| 06 | 0605601A | | Army Test Ranges and Facilities (159) | | 305,759 | | | | 9,875 | | 315,634 |
| 00 | 0003001A | | FY 2019 Appropriated Base | | 305,759 | | | | 3,073 | | 313,034 |
| | | 1 / | Program increase - distributed environmental for system-of- | | 000,700 | | | | (10,000) | | |
| | | . , | system cyber security testing | | | | | | (10,000) | | |
| | | | FFRDC Reductions (Section 8024) | | | | | | (-125) | | |
| 06 | 0605602A | | Army Technical Test Instrumentation and Targets (160) | | 62,379 | | | | 22,426 | | 84,805 |
| | | | FY 2019 Appropriated Base | | 62,379 | | | | , | | , |
| | | 1 / | Program increase - cyber security of space and missile | | ,- ,- | | | | (22,500) | | |
| | | | defense assets | | | | | | ` , , | | |
| | | | FFRDC Reductions (Section 8024) | | | | | | (-74) | | |
| 06 | 0605604A | | Survivability/Lethality Analysis (161) | | 40,496 | | | | -16 | | 40,480 |
| | | | FY 2019 Appropriated Base | | 40,496 | | | | | | |
| | | | FFRDC Reductions (Section 8024) | | | | | | (-16) | | |
| 06 | 0605606A | | Aircraft Certification (162) | | 3,941 | | | | -5 | | 3,936 |
| | | | FY 2019 Appropriated Base | | 3,941 | | | | | | |
| | | | FFRDC Reductions (Section 8024) | | | | | | (-5) | | |
| 06 | 0605702A | | Meteorological Support to RDT&E Activities (163) | | 9,767 | | | | -8 | | 9,759 |
| | | | FY 2019 Appropriated Base | | 9,767 | | | | | | |
| | | | FFRDC Reductions (Section 8024) | | | | | | (-8) | | |
| 06 | 0605706A | | Materiel Systems Analysis (164) | | 21,226 | | | | -3 | | 21,223 |
| | | | FY 2019 Appropriated Base | | 21,226 | | | | (0) | | |
| •• | 00057004 | | FFRDC Reductions (Section 8024) | | 40.000 | | | | (-3) | | 40.000 |
| 06 | 0605709A | | Exploitation of Foreign Items (165) | | 13,026 | | | | | | 13,026 |
| 00 | 00057404 | | FY 2019 Appropriated Base | | 13,026 | | | | 40 | | F0 70F |
| 06 | 0605712A | | Support of Operational Testing (166) | | 52,718 | | | | -13 | | 52,705 |
| | | | FY 2019 Appropriated Base | | 52,718 | | | | (42) | | |
| 06 | 0605716A | | FFRDC Reductions (Section 8024) Army Evaluation Center (167) | | 57,049 | | | | (-13) -10 | | 57,039 |
| 00 | 0605716A | | · · · | | • | | | | -10 | | 57,038 |
| | | | FY 2019 Appropriated Base FFRDC Reductions (Section 8024) | | 57,049 | | | | (-10) | | |
| 06 | 0605718A | | Army Modeling & Sim X-Cmd Collaboration & Integ (168) | | 2,801 | | | | (-10) -3 | | 2,798 |
| 50 | 00031 TOA | | FY 2019 Appropriated Base | | 2,801 | | | | -3 | | 2,790 |
| | | | FFRDC Reductions (Section 8024) | | 2,001 | | | | (-3) | | |
| 06 | 0605801A | | Programwide Activities (169) | | 60,942 | | | | (-3) - 21 | | 60,921 |
| - | 0000001A | | FY 2019 Appropriated Base | | 60,942 | | | | | | 00,321 |
| | | | FFRDC Reductions (Section 8024) | | 00,0 TE | | | | (-21) | | |

(Dollars in Thousands)

Appropriation Account Title: Fiscal Year Program:

Research, Development, Test, and Evaluation, Army, 2019/2020 (2040A)

| | | | | Т | | | | Т | | | |
|-------|-----------------|-------------------|---|---------------|---|---------------|-----------------------------------|---------------|-------------------------------------|---------------|--|
| | | | Line Item | Congre | ase Presented to ss in Printed tification | | Changes Prior to ressional Action | _ | es Reflecting onal Action/Intent | Congressio | Base Reflecting Enal/Presidential Action |
| | | | a | Quantity b | Amount c | Quantity d | Amount e | Quantity f | Amount a | Quantity h | Amount i |
| 06 | 0605803A | | Technical Information Activities (170) FY 2019 Appropriated Base FFRDC Reductions (Section 8024) | | 29,050 29,050 | | | | -26 (-26) | | 29,024 |
| 06 | 0605805A | 1 / | Munitions Standardization, Effectiveness and Safety (171) FY 2019 Appropriated Base Program increase - transformative technologies for propulsion manufacturing processes | | 42,332 42,332 | | | | 29,947 (11,000) | | 72,279 |
| | | 1 / 1 / 1 / | Program increase - industrial base resiliency Program increase -life cycle pilot process Program increase - polymer cased small arms ammunition | | | | | | (5,000) (10,000) (4,000) | | |
| 06 | 0605857A | | FFRDC Reductions (Section 8024) Environmental Quality Technology Mgmt Support (172) FY 2019 Appropriated Base | | 3,216 3,216 | | | | (-53) -5 | | 3,211 |
| 06 | 0605898A | | FFRDC Reductions (Section 8024) Army Direct Report Headquarters - R&D - MHA (173) FY 2019 Appropriated Base FFRDC Reduction (October 2004) | | 54,145 54,145 | | | | (-5) -15 | | 54,130 |
| 06 | 0606001A | | FFRDC Reductions (Section 8024) Military Ground-Based CREW Technology (174) FY 2019 Appropriated Base FFRDC Reductions (Section 8024) | | 4,896 4,896 | | | | (-15) -6 (-6) | | 4,890 |
| 06 | 0606002A | | Ronald Reagan Ballistic Missile Defense Test Site (175) FY 2019 Appropriated Base FFRDC Reductions (Section 8024) | | 63,011 63,011 | | | | - 71 (-71) | | 62,940 |
| 06 | 0606003A | | CounterIntel and Human Intel Modernization (176) FY 2019 Appropriated Base | | 2,636 2,636 | | | | (7 1) | | 2,636 |
| 06 | 0606942A | 4 / | Assessments and Evaluations Cyber Vulnerabilities (177) FY 2019 Appropriated Base Cyberspace Activities FY19 | | 88,300 88,300 | | | | | | 88,300 |
| Subto | tal Budget Ac | tivity 0 | 6: Management Support | | 1,322,481 | | | | 116,055 | | 1,438,536 |
| Budge | et Activity 07: | Operat | ional System Development | | | | | | | | |
| 07 | 0603778A | 2 / | MLRS Product Improvement Program (181) FY 2019 Appropriated Base | | 8,886 8,886 | | | | -2,009 | | 6,877 |
| 07 | 0603813A | 2/ | Prior year carryover FFRDC Reductions (Section 8024) TRACTOR PULL (182) | | 4,067 | | | | (-2,000) (-9) | | 4,067 |
| 07 | 0605024A | | FY 2019 Appropriated Base Anti-Tamper Technology Support (183) FY 2019 Appropriated Base | | 4,067 4,254 4,254 | | | | 2,997 | | 7,251 |
| | | 1 / | Program increase FFRDC Reductions (Section 8024) | | 1,201 | | | | (3,000) (-3) | | |

(Dollars in Thousands)

Appropriation Account Title: Fiscal Year Program:

Research, Development, Test, and Evaluation, Army, 2019/2020 (2040A)

| | | | Line Item | Congres | se Presented to ss in Printed tification | | Changes Prior to ressional Action | | es Reflecting onal Action/Intent | Congressio | Base Reflecting onal/Presidential Action |
|----|-----------|-----|---|----------|--|----------|-----------------------------------|----------|-------------------------------------|------------|--|
| | | | а | Quantity | Amount | Quantity | Amount | Quantity | Amount | Quantity | Amount |
| 07 | 0607131A | | Weapons and Munitions Product Improvement Programs | b | С | d | е | f | g | h | 1 |
| 01 | 0007131A | | (184) | | 18,570 | | | | -19 | | 18,551 |
| | | | FY 2019 Appropriated Base | | 16,022 | | | | | | |
| | | | FFRDC Reductions (Section 8024) | | , | | | | (-19) | | |
| | | | FY 2019 OCO (Title IX) | | 2,548 | | | | (12) | | |
| 07 | 0607133A | | TRACTOR SMOKE (185) | | 12,357 | | | | | | 12,357 |
| | | | FY 2019 Appropriated Base | | 4,577 | | | | | | |
| | | | FY 2019 OCO (Title IX) | | 7,780 | | | | | | |
| 07 | 0607134A | | Long Range Precision Fires (LRPF) (186) | | 186,475 | | | | -27,197 | | 159,278 |
| | | | FY 2019 Appropriated Base | | 186,475 | | | | | | |
| | | 2 / | Excess program growth | | | | | | (-25,000) | | |
| | | 2 / | Program management excess growth | | | | | | (-2,000) | | |
| | | | FFRDC Reductions (Section 8024) | | | | | | (-197) | | |
| 07 | 0607135A | | Apache Product Improvement Program (187) | | 31,049 | | | | -7,030 | | 24,019 |
| | | 0 / | FY 2019 Appropriated Base | | 31,049 | | | | (0 000) | | |
| | | 2 / | | | | | | | (-6,000) | | |
| | | 2 / | Testing previously funded | | | | | | (-1,000) | | |
| 07 | 0607136A | | FFRDC Reductions (Section 8024) Blackhawk Product Improvement Program (188) | | 35,240 | | | | (-30) -44 | | 35,196 |
| 07 | 0007 130A | | FY 2019 Appropriated Base | | 35,240 35,240 | | | | -44 | | 33,190 |
| | | | FFRDC Reductions (Section 8024) | | 33,240 | | | | (-44) | | |
| 07 | 0607137A | | Chinook Product Improvement Program (189) | | 157,822 | | | | -13,100 | | 144,722 |
| ٠. | 00011017 | | FY 2019 Appropriated Base | | 157,822 | | | | 10,100 | | , |
| | | 2 / | Advanced Chinook rotor blade previously funded | | , | | | | (-3,921) | | |
| | | 2 / | | | | | | | (-4,000) | | |
| | | 2 / | Block II EMD excess growth | | | | | | (-5,000) | | |
| | | | FFRDC Reductions (Section 8024) | | | | | | (-179) | | |
| 07 | 0607138A | | Fixed Wing Product Improvement Program (190) | | 4,189 | | | | -1,909 | | 2,280 |
| | | | FY 2019 Appropriated Base | | 4,189 | | | | | | |
| | | 2 / | Support costs unjustified growth | | | | | | (-1,906) | | |
| | | | FFRDC Reductions (Section 8024) | | | | | | (-3) | | |
| 07 | 0607139A | | Improved Turbine Engine Program (191) | | 192,637 | | | | -3,734 | | 188,903 |
| | | | FY 2019 Appropriated Base | | 192,637 | | | | (0. 500) | | |
| | | 2 / | Test funding ahead of need | | | | | | (-3,500) | | |
| 07 | 00074404 | | FFRDC Reductions (Section 8024) | | | | | | (-234) | | |
| 07 | 0607142A | | Aviation Rocket System Product Improvement and | | 60,860 | | | | -22,408 | | 38,452 |
| | | | Development (194) FY 2019 Appropriated Base | | 60,860 | | | | | | |
| | | 2 / | | | 00,000 | | | | (-3,360) | | |
| | | | Lighweight precision munition lack of strategy | | | | | | (-19,000) | | |
| | | ۷ / | FFRDC Reductions (Section 8024) | | | | | | (-19,000) (-48) | | |
| 07 | 0607143A | | Unmanned Aircraft System Universal Products (195) | | 52,019 | | | | -13,688 | | 38,331 |
| ٠. | 5551 175A | | FY 2019 Appropriated Base | | 52,019 | | | | .5,566 | | 00,001 |
| | | 2 / | Unjustified growth | | 02,010 | | | | (-13,641) | | |
| | | | FFRDC Reductions (Section 8024) | | | | | | (-47) | | |

(Dollars in Thousands)

Appropriation Account Title: Fiscal Year Program:

Research, Development, Test, and Evaluation, Army, 2019/2020 (2040A)

| | | | Line Item | Congre | ase Presented to ess in Printed etification | | Changes Prior to ressional Action | _ | es Reflecting onal Action/Intent | Congression | Base Reflecting onal/Presidential Action |
|----|----------|-----|--|---------------|---|---------------|--------------------------------------|---------------|-------------------------------------|---------------|--|
| | | | a | Quantity b | Amount c | Quantity d | Amount e | Quantity f | Amount a | Quantity h | Amount |
| 07 | 0607665A | | Family of Biometrics (196) | | 2,400 | | | | -3 | | 2,397 |
| | | | FY 2019 Appropriated Base | | 2,400 | | | | | | |
| | | | FFRDC Reductions (Section 8024) | | | | | | (-3) | | |
| 07 | 0607865A | | Patriot Product Improvement (197) | | 65,369 | | | | 9,919 | | 75,288 |
| | | | FY 2019 Appropriated Base | | 65,369 | | | | | | |
| | | 1 / | | | | | | | (10,000) | | |
| | | | FFRDC Reductions (Section 8024) | | | | | | (-81) | | |
| 07 | 0202429A | | Aerostat Joint Project - COCOM Exercise (198) | | 1 | | | | -1 | | |
| | | | FY 2019 Appropriated Base | | 1 | | | | | | |
| | | 2 / | Program shutdown previously funded | | | | | | (-1) | | |
| 07 | 0203728A | | Joint Automated Deep Operation Coordination System | | 30,954 | | | | -39 | | 30,915 |
| | | | (JADOCS) (199) | | , | | | | | | , |
| | | | FY 2019 Appropriated Base | | 30,954 | | | | > | | |
| | | | FFRDC Reductions (Section 8024) | | | | | | (-39) | | |
| 07 | 0203735A | | Combat Vehicle Improvement Programs (200) | | 411,927 | | | | -75,864 | | 336,063 |
| | | | FY 2019 Appropriated Base | | 411,927 | | | | (40.000) | | |
| | | 1 / | Program increase - advanced Abrams thermal management | | | | | | (16,000) | | |
| | | 4 / | system and integration | | | | | | (F 000) | | |
| | | 1 / | Program increase - certification of wireless intercom capabilities | | | | | | (5,000) | | |
| | | 1 / | Program increase - improved recovery vehicle (M88A2 | | | | | | (18,000) | | |
| | | 1 / | Hercules) | | | | | | (10,000) | | |
| | | 1 / | Program increase -Stryker power system | | | | | | (3,000) | | |
| | | 2 / | | | | | | | (-80,000) | | |
| | | 2 / | | | | | | | (-6,000) | | |
| | | 2 / | . , , | | | | | | (-5,000) | | |
| | | 2 / | | | | | | | (-10,000) | | |
| | | 2 / | Stryker 30mm ECP delay | | | | | | (-16,500) | | |
| | | | FFRDC Reductions (Section 8024) | | | | | | (-364) | | |
| 07 | 0203743A | | 155mm Self-Propelled Howitzer Improvements (202) | | 40,676 | | | | -3,521 | | 37,155 |
| | | | FY 2019 Appropriated Base | | 40,676 | | | | | | |
| | | 2 / | Delayed new start effort | | | | | | (-3,475) | | |
| | | | FFRDC Reductions (Section 8024) | | | | | | (-46) | | |
| 07 | 0203744A | | Aircraft Modifications/Product Improvement Programs | | 17,706 | | | | -22 | | 17,684 |
| | | | (203) | | , | | | | -22 | | 17,004 |
| | | | FY 2019 Appropriated Base | | 17,706 | | | | | | |
| | | | FFRDC Reductions (Section 8024) | | | | | | (-22) | | |
| 07 | 0203752A | | Aircraft Engine Component Improvement Program (204) | | 146 | | | | | | 146 |
| | | | FY 2019 Appropriated Base | | 146 | | | | | | |
| 07 | 0203758A | | Digitization (205) | | 6,316 | | | | -8 | | 6,308 |
| | | | FY 2019 Appropriated Base | | 6,316 | | | | | | |
| | | | FFRDC Reductions (Section 8024) | | | | | | (-8) | | |

(Dollars in Thousands)

Appropriation Account Title: Fiscal Year Program:

Research, Development, Test, and Evaluation, Army, 2019/2020 (2040A)

| | | | Line Item | Congres | se Presented to ss in Printed dification | | hanges Prior to essional Action | _ | es Reflecting onal Action/Intent | Congressio | Base Reflecting mal/Presidential action |
|----|----------|------------|---|---------------|--|---------------|---------------------------------|---------------|-------------------------------------|---------------|---|
| | | | а | Quantity b | Amount c | Quantity d | Amount e | Quantity f | Amount q | Quantity h | Amount |
| 07 | 0203801A | | Missile/Air Defense Product Improvement Program (206) | , , | 3,643 | u | • | | -2 | | 3,641 |
| | | | FY 2019 Appropriated Base | | 1,643 | | | | | | |
| | | | FFRDC Reductions (Section 8024) | | | | | | (-2) | | |
| | | | FY 2019 OCO (Title IX) | | 2,000 | | | | | | |
| 07 | 0203802A | | Other Missile Product Improvement Programs (207) | | 4,947 | | | | -6 | | 4,941 |
| | | | FY 2019 Appropriated Base | | 4,947 | | | | (0) | | |
| 07 | 00000004 | | FFRDC Reductions (Section 8024) | | 24.050 | | | | (-6) | | 24.05 |
| 07 | 0203808A | | TRACTOR CARD (208) | | 34,050 34,050 | | | | | | 34,050 |
| 07 | 0205402A | | FY 2019 Appropriated Base Integrated Base Defense - Operational System Dev (209) | | 34,050 8,000 | | | | | | 8,000 |
| 07 | U2U34UZA | | FY 2019 OCO (Title IX) | | 8,000 8,000 | | | | | | 0,000 |
| 07 | 0205410A | | Materials Handling Equipment (210) | | 1,464 | | | | -2 | | 1,462 |
| 07 | 0203410A | | FY 2019 Appropriated Base | | 1,464 | | | | -2 | | 1,402 |
| | | | FFRDC Reductions (Section 8024) | | 1,707 | | | | (-2) | | |
| 07 | 0205412A | | Environmental Quality Technology - Operational System | | | | | | (-/ | | |
| | | | Dev (211) | | 249 | | | | | | 249 |
| | | | FY 2019 Appropriated Base | | 249 | | | | | | |
| 07 | 0205456A | | Lower Tier Air and Missile Defense (AMD) System (212) | | 79,283 | | | | -2,095 | | 77,188 |
| | | | FY 2019 Appropriated Base | | 79,283 | | | | | | |
| | | 2 / | Unclear budget justification | | | | | | (-2,000) | | |
| | | | FFRDC Reductions (Section 8024) | | | | | | (-95) | | |
| 07 | 0205778A | | Guided Multiple-Launch Rocket System (GMLRS) (213) | | 154,102 | | | | -35,147 | | 118,95 |
| | | 0 / | FY 2019 Appropriated Base | | 154,102 | | | | (05 000) | | |
| | | 2 / 2 / | | | | | | | (-25,000) | | |
| | | 2 / | Testing funding ahead of need FFRDC Reductions (Section 8024) | | | | | | (-10,000) (-147) | | |
| 07 | 0303028A | | Security and Intelligence Activities (216) | | 35,479 | | | | (-147) -3 | | 35,476 |
| 01 | 0303020A | | FY 2019 Appropriated Base | | 12,280 | | | | · · | | 00,47 |
| | | | FFRDC Reductions (Section 8024) | | , _ 00 | | | | (-3) | | |
| | | | FY 2019 OCO (Title IX) | | 23,199 | | | | (- / | | |
| 07 | 0303140A | | Information Systems Security Program (217) | | 68,533 | | | | -26,013 | | 42,520 |
| | | | FY 2019 Appropriated Base | | 68,533 | | | | | | |
| | | 2 / | Crypto modernization inaccurate contract awards | | | | | | (-1,000) | | |
| | | 2 / | 3 | | | | | | (-25,000) | | |
| | | | FFRDC Reductions (Section 8024) | | | | | | (-13) | | |
| 07 | 00004444 | 4 / | Cyberspace Activities FY19 | | 60.646 | | | | 44.704 | | E2 055 |
| 07 | 0303141A | | Global Combat Support System (218) | | 68,619 | | | | -14,764 | | 53,855 |
| | | 2 / | FY 2019 Appropriated Base Increment 2 contract award delay | | 68,619 | | | | (-3,546) | | |
| | | | Army pre-positioned stock funding ahead of need | | | | | | (-3,546) (-11,151) | | |
| | | 21 | FFRDC Reductions (Section 8024) | | | | | | (-11,151) (-67) | | |
| 07 | 0303150A | | WWMCCS/Global Command and Control System (220) | | 2,034 | | | [| -3 | | 2,031 |
| | | | FY 2019 Appropriated Base | | 2,034 | | | | ٦ | | _,,,, |
| | | | FFRDC Reductions (Section 8024) | | • | | | | (-3) | | |

(Dollars in Thousands)

Appropriation Account Title: Fiscal Year Program:

Research, Development, Test, and Evaluation, Army, 2019/2020 (2040A)

| | | | Line Item | Congre | ase Presented to ess in Printed stification | | Changes Prior to gressional Action | _ | es Reflecting onal Action/Intent | Congression | Base Reflecting onal/Presidential Action |
|------|------------------|--------|--|---------------|---|---------------|---------------------------------------|---------------|-------------------------------------|---------------|--|
| | | | a | Quantity b | Amount C | Quantity d | Amount e | Quantity f | Amount a | Quantity h | Amount i |
| 07 | 0305172A | | Combined Advanced Applications (223) | | 1,500 | | | | 2 | | 1,500 |
| | | | FY 2019 Appropriated Base | | 1,500 | | | | | | |
| 07 | 0305179A | | Integrated Broadcast Service (IBS) (224) | | 450 | | | | | | 450 |
| | | | FY 2019 Appropriated Base | | 450 | | | | | | |
| 07 | 0305204A | | Tactical Unmanned Aerial Vehicles (225) | | 6,000 | | | | | | 6,000 |
| | | | FY 2019 Appropriated Base | | 6,000 | | | | | | |
| 07 | 0305206A | | Airborne Reconnaissance Systems (226) | | 26,416 | | | | | | 26,416 |
| | | | FY 2019 Appropriated Base | | 12,416 | | | | | | |
| | 00050004 | | FY 2019 OCO (Title IX) | | 14,000 | | | | 44 550 | | 07.400 |
| 07 | 0305208A | | Distributed Common Ground/Surface Systems (227) FY 2019 Appropriated Base | | 38,667 38,667 | | | | -11,558 | | 27,109 |
| | | 2 / | •• • | | 30,007 | | | | (-5,558) | | |
| | | 2/ | CD2 funding excess to need | | | | | | (-5,000) | | |
| | | | CD3 funding ahead of need | | | | | | (-1,000) | | |
| 07 | 0305232A | | RQ-11 UAV (229) | | 6,180 | | | | (,===, | | 6,180 |
| | | | FY 2019 Appropriated Base | | 6,180 | | | | | | , |
| 07 | 0305233A | | RQ-7 UAV (230) | | 12,863 | | | | 5,000 | | 17,863 |
| | | | FY 2019 Appropriated Base | | 12,863 | | | | | | |
| | | 1 / | . regioni meredee digital ermaneemente | | | | | | (5,000) | | |
| 07 | 0307665A | | Biometrics Enabled Intelligence (231) | | 6,524 | | | | | | 6,524 |
| | | | FY 2019 Appropriated Base | | 4,310 | | | | | | |
| | | | FY 2019 OCO (Title IX) | | 2,214 | | | | o o | | |
| 07 | 0708045A | | End Item Industrial Preparedness Activities (233) | | 53,958 | | | | 54,738 | | 108,696 |
| | | 4 / | FY 2019 Appropriated Base | | 53,958 | | | | (40,000) | | |
| | | 1 / | Program increase - manufacturing for novel lightweight transparent armor materials | | | | | | (10,000) | | |
| | | 1 / | | | | | | | (10,000) | | |
| | | 1 / | • | | | | | | (9,800) | | |
| | | 1 / | software pilot program | | | | | | (9,800) | | |
| | | 1 / | | | | | | | (20,000) | | |
| | | | Program increase - power take off hybridization | | | | | | (5,000) | | |
| | | | FFRDC Reductions (Section 8024) | | | | | | (-62) | | |
| 07 | 1203142A | | SATCOM Ground Environment (SPACE) (234) | | 12,119 | | | | -14 | | 12,105 |
| | | | FY 2019 Appropriated Base | | 12,119 | | | | | | |
| | | | FFRDC Reductions (Section 8024) | | | | | | (-14) | | |
| 07 | 1208053A | | Joint Tactical Ground System (235) | | 7,400 | | | | | | 7,400 |
| 07 | VVVVVVV * | | FY 2019 Appropriated Base | | 7,400 | | | | | | E 055 |
| U/ | XXXXXXXA | | Classified Programs (999) FY 2019 Appropriated Base | | 5,955 5,955 | | | | | | 5,955 |
| | | | F1 2019 Appropriated base | + | 5,955 | | | | | | |
| Subt | otal Budget Acti | vity 0 | 7: Operational System Development | | 1,982,355 | | | | -187,549 | | 1,794,806 |

Base for Reprogramming Actions (Dollars in Thousands) Appropriation Account Title: Research, Development, Test, and Evaluation, Army, 2019/2020 (2040A) Fiscal Year Program: 2019

| Line Item | Congre | ase Presented to ess in Printed stification | | Changes Prior to pressional Action | | es Reflecting onal Action/Intent | Program Base Reflecting Congressional/Presidential Action | |
|---|----------|---|----------|---------------------------------------|----------|-------------------------------------|---|------------|
| a | Quantity | Amount | Quantity | Amount | Quantity | Amount | Quantity | Amount |
| | b | С | d | е | Ť | g | n | ı |
| Grand Total Research, Development, Test, and Evaluation, Army , 2019/2020 | | 10,484,483 | | | | 890,677 | | 11,375,160 |
| Financing | | | | | | | | |
| APPROPRIATION, P.L. 115-245 (Base) | | 10,159,379 | | | | 924,445 | | 11,083,824 |
| APPROPRIATION, P.L. 115-245 (OCO) | | 325,104 | | | | -24,500 | | 300,604 |
| FFRDC Reductions (Section 8024) | | | | | | -9,268 | | |
| Subtotal General Provision Reductions | | | | | | | | -9,268 |
| TOTAL FINANCING - FY 2019 PROGRAM | | 10,484,483 | | | | 890,677 | | 11,375,160 |

Footnotes:

- 1 / One of the congressional reports specifically provided funds for this item using the phrases "only for" or "only to," or the item appears in one of the project level tables. Congressional prior approval is required before decreasing funds on this program.
- 2 / This effort was specifically reduced by one or more of the congressional committees. Below Threshold Reprogramming (BTR) authority cannot be used to restore specific congressional reductions.
- 3 / This item reflects an adjustment to realign a congressionally modified item, Transfer to BA 05 PE 0604601A (Infantry Support Weapons) for execution from BA05 PE 0604713A (Combat Feeding, Clothing, and Equipment). The adjustment does not change the purpose for which the funds were appropriated.
- 4 / Funding was specifically appropriated "only for" the cyberspace activities program as defined by the PPAs that comprise the classified cyberspace activities information technology investment budget request for FY 2019. Prior approval reprogramming is required for all transfers or realignments of appropriated funds out of a PPA supporting the cyberspace activities program into any other PPA. Below Threshold Reprogramming (BTR) authority may be used only when funding is realigned among PPAs within the "cyberspace activities" program that are funded in the same appropriation. The BTR limitations applicable to the appropriation apply.

For Research, Development, Test, and Evaluation, the Below Threshold Reprogramming limitation is \$10 million or 20%, whichever is less, for each budget line item.

ARMY





TABLE OF CONTENTS **DEPARTMENT OF THE NAVY**

| Appropriation Title | Page No. |
|---|----------|
| Military Personnel, Navy | N-1 |
| Military Personnel, Marine Corps | N-3 |
| Reserve Personnel, Navy | N-5 |
| Reserve Personnel, Marine Corps | N-6 |
| Operation and Maintenance, Navy | N-7 |
| Operation and Maintenance, Marine Corps | N-12 |
| Operation and Maintenance, Navy Reserve | N-14 |
| Operation and Maintenance, Marine Corps Reserve | N-15 |
| Environmental Restoration, Navy | N-16 |
| Aircraft Procurement, Navy | N-17 |
| Weapons Procurement, Navy | N-24 |
| Procurement of Ammunition, Navy and Marine Corps | N-28 |
| Shipbuilding and Conversion, Navy | N-31 |
| Other Procurement, Navy | N-33 |
| Procurement, Marine Corps | N-45 |
| Research, Development, Test, and Evaluation, Navy | N-50 |



Base for Reprogramming Actions (Dollars in Thousands) Appropriation Account Title: Fiscal Year Program: Military Personnel, Navy, 2019/2019 (1453N) 2019 Program Base Presented to **Program Base Reflecting** Approved Changes Prior to Changes Reflecting Line Item Congress in Printed Congressional/Presidential **Final Congressional Action** Congressional Action/Intent Justification Action Quantity Amount Quantity Amount Quantity Amount Quantity Amount b **Budget Activity 01: Pay and Allowances of Officers** 8,501,745 -61,000 8,440,745 FY 2019 Appropriated Base 8,362,031 2 / Blended retirement overestimation (-29,000)Historical underexecution for special pays (-2,000)Undistributed - historical unobligated balances (-30,000)FY 2019 OCO (Title IX) 139,714 Subtotal Budget Activity 01: Pay and Allowances of Officers 8.501.745 -61,000 8.440.745 Budget Activity 02: Pay And Allowances Of Enlisted Personnel 182,026 -74,000 108,026 **Budget Activity 02: Pay and Allowances of Enlisted** 19,681,842 19,594,842 -87,000 19,673,898 FY 2019 Appropriated Base Blended retirement overestimation (-96,000)Undistributed - historical unobligated balances (-65,000)FY 2019 OCO (Title IX) 189,970 Subtotal Budget Activity 02: Pay And Allowances Of Enlisted Personnel 182,026 -74.000 108.026 Subtotal Budget Activity 02: Pay and Allowances of Enlisted 19,681,842 -87,000 19,594,842 **Budget Activity 03: Pay and Allowances of Cadets** 83,875 83,875 83,875 FY 2019 Appropriated Base Subtotal Budget Activity 03: Pay and Allowances of Cadets 83,875 83.875 Budget Activity 04: Subsistence of Enlisted Personnel 1.265.860 -26.000 1.239.860 FY 2019 Appropriated Base 1,231,928 Undistributed - rate adjustments (-26,000)FY 2019 OCO (Title IX) 33,932 Subtotal Budget Activity 04: Subsistence of Enlisted Personnel 1,265,860 -26,000 1,239,860 **Budget Activity 05: Permanent Change of Station Travel** 953.583 953.583 FY 2019 Appropriated Base 941,349 FY 2019 OCO (Title IX) 12,234 Subtotal Budget Activity 05: Permanent Change of Station Travel 953,583 953,583 **Budget Activity 06: Other Military Personnel Costs** 142,741 129,011 -13,730 FY 2019 Appropriated Base 133,130 1 / Program increase for Junior ROTC (270)Undistributed - revised estimate (-14,000)FY 2019 OCO (Title IX) 9.611 Subtotal Budget Activity 06: Other Military Personnel Costs 142,741 -13,730 129,011 Grand Total Military Personnel, Navy, 2019/2019 30,811,672 -261,730 30,549,942

Base for Reprogramming Actions (Dollars in Thousands) Appropriation Account Title: Fiscal Year Program: 2019 Military Personnel, Navy, 2019/2019 (1453N) Program Base Presented to **Program Base Reflecting** Approved Changes Prior to **Changes Reflecting** Line Item **Congress in Printed** Congressional/Presidential Congressional Action/Intent **Final Congressional Action** Justification Action Quantity Amount Quantity Amount Quantity Amount Quantity Amount а b d h Financing APPROPRIATION, P.L. 115-245 (Base) 30,426,211 -261,730 30,164,481 APPROPRIATION, P.L. 115-245 (OCO) 385,461 385,461 **TOTAL FINANCING - FY 2019 PROGRAM** 30,811,672 -261,730 30,549,942

Footnotes:

- 1 / One of the congressional reports specifically provided funds for this item using the phrases "only for" or "only to," or the item appears in one of the project level tables. Congressional prior approval is required before decreasing funds on this program.
- 2 / This effort was specifically reduced by one or more of the congressional committees. Below Threshold Reprogramming (BTR) authority cannot be used to restore specific congressional reductions.

For Military Personnel, the Below Threshold Reprogramming limitation is \$10 million.

Appropriation Account Title:

Base for Reprogramming Actions (Dollars in Thousands) Fiscal Year Program: 2019

| Line Item Congress in Printed Final Congressional Action Congress | | | | | | | 2019 | |
|---|---------------|----------------|---------------|--------|----------|-------------------------------------|-------------|--|
| Line Item | Congre | | | | | es Reflecting onal Action/Intent | Congression | Base Reflecting onal/Presidential Action |
| а | Quantity b | Amount | Quantity d | Amount | Quantity | Amount | Quantity | Amount |
| Budget Activity 01: Pay and Allowances of Officers | D | c 3,064,704 | a | е | Т | g | h | 3,064,70 |
| FY 2019 Appropriated Base | | 3,012,114 | | | | | | 2,223,2 |
| FY 2019 OCO (Title IX) | | 52,590 | | | | | | |
| Subtotal Budget Activity 01: Pay and Allowances of Officers | | 3,064,704 | | | | | | 3,064,704 |
| Budget Activity 02: Pay and Allowances of Enlisted | | 9,582,616 | | | | -66,000 | | 9,516,610 |
| FY 2019 Appropriated Base | | 9,529,054 | | | | | | |
| Undistributed - historical unobligated balances | | | | | | (-50,500) | | |
| Undistributed - revised estimate | | | | | | (-8,500) | | |
| Excess growth for special pays | | | | | | (-7,000) | | |
| FY 2019 OCO (Title IX) | | 53,562 | | | | | | |
| Subtotal Budget Activity 02: Pay and Allowances of Enlisted | | 9,582,616 | | | | -66,000 | | 9,516,610 |
| Budget Activity 04: Subsistence of Enlisted Personnel | | 843,358 | | | | -29,000 | | 814,358 |
| FY 2019 Appropriated Base | | 840,931 | | | | | | |
| Undistributed - rate adjustments | | | | | | (-17,000) | | |
| Undistributed - revised estimate | | | | | | (-12,000) | | |
| FY 2019 OCO (Title IX) | | 2,427 | | | | | | |
| Subtotal Budget Activity 04: Subsistence of Enlisted Personnel | | 843,358 | | | | -29,000 | | 814,358 |
| Budget Activity 05: Permanent Change of Station Travel | | 448,312 | | | | -11,000 | | 437,312 |
| FY 2019 Appropriated Base | | 448,312 | | | | (| | |
| Undistributed - revised estimate | | | | | | (-11,000) | | |
| Subtotal Budget Activity 05: Permanent Change of Station Travel | | 448,312 | | | | -11,000 | | 437,312 |
| Budget Activity 06: Other Military Personnel Costs | | 61,210 | | | | -5,930 | | 55,280 |
| FY 2019 Appropriated Base | | 60,557 | | | | | | |
| 1 / Program increase for Junior ROTC | | | | | | (70) | | |
| Undistributed - revised estimate | | | | | | (-6,000) | | |
| FY 2019 OCO (Title IX) | | 653 | | | | | | |
| Subtotal Budget Activity 06: Other Military Personnel Costs | | 61,210 | | | | -5,930 | | 55,280 |
| Grand Total Military Personnel, Marine Corps, 2019/2019 | | 14,000,200 | | | | -111,930 | | 13,888,270 |
| Financing | | | | | | _ | _ | |
| APPROPRIATION, P.L. 115-245 (Base) | | 13,890,968 | | | | -111,930 | | 13,779,038 |
| APPROPRIATION, P.L. 115-245 (OCO) | | 109,232 | | | | ,000 | | 109,232 |
| , () | | | | | | | | |
| TOTAL FINANCING - FY 2019 PROGRAM | | 14,000,200 | | | | -111,930 | | 13,888,270 |

| Base for R | Reprog | ramming | Action | ıs | | | | |
|---|---|-------------|---|---------------------|--|---------------------|----------------|--|
| | (Dollars in | Thousands) | | | | | | |
| Appropriation Account Title: | | | | | | Fiscal Year Progra | ım: | |
| Military Personnel, Marine Corps, 2019/2019 (1105N) | | | | | | | 2019 | |
| | | | | | | - | | |
| Line Item | Program Base Presented to Congress in Printed Justification | | Approved Changes Prior to Final Congressional Action | | Changes Reflecting Congressional Action/Inten | | Congressi | Base Reflecting onal/Presidential Action |
| а | Quantity b | Amount c | Quantity d | Amount e | Quantity f | Amount g | Quantity h | Amount i |
| Footnotes: 1 / One of the congressional reports specifically provided funds for Congressional prior approval is required before decreasing fur For Military Personnel, the Below Threshold Reprogramming II | nds on this p | rogram. | "only for" or | "only to," or the i | tem appear | s in one of the pro | ject level tab | oles. |

UNCLASSIFIED Base for Reprogramming Actions (Dollars in Thousands) Appropriation Account Title: Fiscal Year Program: **Reserve Personnel, Navy, 2019/2019 (1405N)** 2019 Program Base Presented to **Program Base Reflecting** Approved Changes Prior to **Changes Reflecting** Line Item **Congress in Printed** Congressional/Presidential Final Congressional Action Congressional Action/Intent Justification Action Quantity Amount Quantity Amount Quantity Amount Quantity Amount b d **Budget Activity 01: Reserve Component Training and Support** 2,078,621 -18,500 2,060,121 FY 2019 Appropriated Base 2,067,521 2 / Blended retirement overestimation (-8.000)(-1,200)Historical underexecution for administration and support Undistributed - historical unobligated balances (-3,300)Undistributed - rate adjustments (-1,000)Undistributed - revised estimate (-5,000)FY 2019 OCO (Title IX) 11,100 Subtotal Budget Activity 01: Reserve Component Training and Support 2,078,621 -18,500 2,060,121 Grand Total Reserve Personnel, Navy, 2019/2019 -18.500 2,060,121 2,078,621 Financing 2,067,521 2,049,021 APPROPRIATION, P.L. 115-245 (Base) -18,500

Footnotes:

2 / This effort was specifically reduced by one or more of the congressional committees. Below Threshold Reprogramming (BTR) authority cannot be used to restore specific congressional reductions.

11,100

2,078,621

For Military Personnel, the Below Threshold Reprogramming limitation is \$10 million.

APPROPRIATION, P.L. 115-245 (OCO)

TOTAL FINANCING - FY 2019 PROGRAM

11,100

2,060,121

-18,500

Base for Reprogramming Actions (Dollars in Thousands) Appropriation Account Title: Fiscal Year Program: 2019 Reserve Personnel, Marine Corps, 2019/2019 (1108N) Program Base Presented to **Program Base Reflecting** Approved Changes Prior to **Changes Reflecting** Line Item **Congress in Printed** Congressional/Presidential Congressional Action/Intent **Final Congressional Action** Justification Action Quantity Amount Quantity Amount Quantity Amount Quantity Amount b d h **Budget Activity 01: Reserve Component Training and Support** 790,470 784,770 -5,700 FY 2019 Appropriated Base 788,090 Undistributed - historical unobligated balances (-4,700)Undistributed - rate adjustments (-1,000)FY 2019 OCO (Title IX) 2,380 Subtotal Budget Activity 01: Reserve Component Training and Support 790,470 -5,700 784,770 Grand Total Reserve Personnel, Marine Corps, 2019/2019 790,470 -5,700 784,770 Financing APPROPRIATION, P.L. 115-245 (Base) 788,090 -5,700 782,390 APPROPRIATION, P.L. 115-245 (OCO) 2,380 2,380 **TOTAL FINANCING - FY 2019 PROGRAM** 790,470 -5,700 784,770 Footnotes:

For Military Personnel, the Below Threshold Reprogramming limitation is \$10 million.

(Dollars in Thousands)

Appropriation Account Title: Fiscal Year Program:

Operation and Maintenance, Navy , 2019/2019 (1804N)

| | Line Item | Congres | se Presented to ss in Printed tification | • • | Changes Prior to ressional Action | _ | es Reflecting onal Action/Intent | Congressio | Base Reflecting onal/Presidentia Action |
|----------------------------|--|---------------|--|---------------|-----------------------------------|---------------|-------------------------------------|---------------|---|
| | a | Quantity b | Amount c | Quantity d | Amount e | Quantity f | Amount q | Quantity h | Amount i |
| udget Activity 01: Operati | ng Forces | | 46,144,615 | | | | -87,104 | | 46,057,51 |
| | FY 2019 Appropriated Base | | 41,725,992 | | | | | | |
| 1 / | Program increase - amphibious readiness group planning | | | | | | (1,500) | | |
| 1 / | Program increase - aqueous foam disposal and replacement | | | | | | (28,000) | | |
| 1 / | Program increase - prevention of child abuse and training on safe childcare practices | | | | | | (1,000) | | |
| 1 / | Program increase - shipyards, docks, piers, ranges | | | | | | (50,000) | | |
| 1 / | Program increase - SOUTHCOM ISR requirements | | | | | | (1,700) | | |
| 1 / | Program increase - Sustainment, Restoration and Modernization | | | | | | (240,000) | | |
| 1 / | Public Law 115-68 Implementation at Combatant Commands | | | | | | (1,000) | | |
| 2 / | Classified program adjustment - Other Weapon Systems Support | | | | | | (-11,200) | | |
| | Excess growth - Aircraft Depot Operations Support | | | | | | (-3,779) | | |
| | Excess growth - Enterprise Information Technology | | | | | | (-9,042) | | |
| 2 / | Excess travel - Aircraft Depot Operations Support | | | | | | (-517) | | |
| | Undistributed - Historical Unobligation | | | | | | (-102,917) | | |
| | Navy Supply Management Pricing Adjustment to Reflect Correct Rates | | | | | | (-75,000) | | |
| | Overestimation of Civilian FTE Targets | | | | | | (-27,383) | | |
| | Projected underexecution - Mission and Other Flight Operations | | | | | | (-75,000) | | |
| | Projected underexecution - Fleet Air Training | | | | | | (-58,227) | | |
| | Remove one-time fiscal year 2018 increases | | | | | | (-25,000) | | |
| | OCO Operations - Transfer to Title IX - Mission and Other Flight Operations | | | | | | (-300,000) | | |
| | OCO Operations - Transfer to Title IX - Mission and Other Ship Operations | | | | | | (-300,000) | | |
| | Unjustified growth - Air Systems Support | | | | | | (-12,000) | | |
| | Unjustified growth - Mission and Other Ship Operations | | | | | | (-120,000) | | |
| | Unjustified growth - Warfare Tactics | | | | | | (-15,000) | | |
| | Unjustified growth - Base Operating Support | | | | | | (-27,000) | | |
| | Excess Cash Balances (Section 8133) | | | | | | (-50,000) | | |
| | Fuel Increase (Section 8118) | | | | | | (221,761) | | |
| | Fuel Increase (Section 8118) Base to OCO | | | | | | (-26,007) | | |
| 4 / | The following line items have been identified in the | | | | | | | | |
| | Explanatory Statement as requiring a prior approval | | | | | | | | |
| | reprogramming for transfers in excess of \$15 million out of | | | | | | | | |
| | these lines for Title II funds: Mission and Other Flight | | | | | | | | |
| | Operations; Fleet Air Training; Aircraft Depot Maintenance; | | | | | | | | |
| | Mission and Other Ship Operations; Ship Depot Maintenance; and Facilities Sustainment, Restoration, and Modernization. | | | | | | | | |

Base for Reprogramming Actions (Dollars in Thousands) Appropriation Account Title: Fiscal Year Program: Operation and Maintenance, Navy, 2019/2019 (1804N) 2019 Program Base Presented to **Program Base Reflecting Changes Reflecting** Approved Changes Prior to Line Item **Congress in Printed** Congressional/Presidential Final Congressional Action Congressional Action/Intent Justification Action Quantity Amount Quantity Amount Quantity Amount Quantity Amount а b d h i FY 2019 OCO (Title IX) 4,418,623 Fuel Increase (Section 8118) Base to OCO (26,007)Transfer from Title II - Mission and Other Flight Operations (300,000)Transfer from Title II - Mission and Other Ship Operations (300,000)Unjustified growth - Mission and Other Ship Operations (-20,000)Subtotal Budget Activity 01: Operating Forces 46,144,615 -87,104 46,057,511 1,343,434 862,089 **Budget Activity 02: Mobilization** -481,345 1,165,532 FY 2019 Appropriated Base Undistributed - Historical Unobligation (-5,534)Overestimation of Civilian FTE Targets (-15)Transfer to No-Year - Ship Prepositioning and Surge (-310,805)Fuel Increase (Section 8118) (9)FY 2019 OCO (Title IX) 177.902 Coast Guard funded in Homeland Security bill (-165,000)Subtotal Budget Activity 02: Mobilization 1,343,434 862,089 -481,345 **Budget Activity 03: Training and Recruiting** 1.948.445 2.046.426 -97,981 FY 2019 Appropriated Base 1,995,288 1 / Program increase - Junior ROTC (950)1 / Program increase - Naval Sea Cadet Corps (3,300)1 / Program increase - Navy ROTC (1,500)2 / Program Decrease - RRL (-100,000)Undistributed - Historical Unobligation (-1,657)Transfer to the John C. Stennis Center (Section 8059) Overestimation of Civilian FTE Targets (-2,136)Fuel Increase (Section 8118) (62)Fuel Increase (Section 8118) Base to OCO (-7)FY 2019 OCO (Title IX) 51,138 Fuel Increase (Section 8118) Base to OCO Subtotal Budget Activity 03: Training and Recruiting -97,981 2,046,426 1,948,445

Base for Reprogramming Actions (Dollars in Thousands) Appropriation Account Title: Fiscal Year Program: Operation and Maintenance, Navy, 2019/2019 (1804N) 2019 Program Base Presented to **Program Base Reflecting** Approved Changes Prior to **Changes Reflecting** Line Item **Congress in Printed** Congressional/Presidential Final Congressional Action Congressional Action/Intent Justification Action Quantity Amount Quantity Amount Quantity Amount Quantity Amount b d **Budget Activity 04: Administration and Servicewide Activities** -26,323 4,199,990 4,226,313 FY 2019 Appropriated Base 4,116,821 1 / Program increase - Navy Virtual Operations Center (10,000)Classified adjustment (-5,500)Undistributed - Historical Unobligation (-15,384)Overestimation of Civilian FTE Targets (-5,466)Program decrease not properly accounted - Administration (-10,000)Fuel Increase (Section 8118) (27)FY 2019 OCO (Title IX) 109,492 Subtotal Budget Activity 04: Administration and Servicewide Activities 4,226,313 -26,323 4,199,990 Grand Total Operation and Maintenance, Navy, 2019/2019 53,760,788 53,068,035 -692,753 Financing APPROPRIATION, P.L. 115-245 (Base) 49,003,633 -1,305,626 47,698,007 4,757,155 APPROPRIATION, P.L. 115-245 (OCO) 441,014 5,198,169 Fuel Increase (Section 8118) 221,859 **Subtotal General Provision Additions** 221,859 Excess Cash Balances (Section 8133) -50,000 Subtotal General Provision Reductions -50,000 **Subtotal General Provisions** 171,859

53,760,788

-692,753

53,068,035

TOTAL FINANCING - FY 2019 PROGRAM

| Base for F | Reprog | ramming | Action | S | | | | |
|---|---------------|---|---------------|-----------------------------------|---------------|-------------------------------------|---------------|--|
| | (Dollars in | Thousands) | | | | | | |
| Appropriation Account Title: | | | | | | Fiscal Year Progra | ım: | |
| Operation and Maintenance, Navy , 2019/2019 (1804N) | | | | | | | 2019 | |
| | | | | | | | | |
| Line Item | Congre | ase Presented to ess in Printed stification | | Changes Prior to ressional Action | | es Reflecting onal Action/Intent | Congression | Base Reflecting onal/Presidential Action |
| а | Quantity b | Amount c | Quantity d | Amount e | Quantity f | Amount g | Quantity h | Amount i |
| Footnotes: | | | | | | | | |

- 1 / One of the congressional reports specifically provided funds for this item using the phrases "only for" or "only to," or the item appears in one of the project level tables. Congressional prior approval is required before decreasing funds on this program.
- 2 / This effort was specifically reduced by one or more of the congressional committees. Below Threshold Reprogramming (BTR) authority cannot be used to restore specific congressional reductions.
- 3 / Operation and Maintenance, Navy funding was specifically provided "only for" the cyberspace activities program. These cyberspace activities are defined by the program, project, or activity (PPAs) that comprise the classified cyberspace activities information technology investment budget request for FY 2019. Congressional prior approval reprogramming is required for all transfers or realignments of these funds out of a PPA supporting the cyberspace activities program into any other PPA. Below Threshold Reprogramming (BTR) authority may be used only when funding is realigned among PPAs within the "cyberspace activities" programs that are funded in the same appropriation. The BTR limitations applicable to the appropriation apply.
- 4 / The following line items have been identified in the Explanatory Statement as requiring a prior approval reprogramming for transfers in excess of \$15 million out of these lines for Title II funds: Mission and Other Flight Operations; Fleet Air Training; Aircraft Depot Maintenance; Mission and Other Ship Operations; Ship Depot Maintenance; and Facilities Sustainment, Restoration, and Modernization.

Base for Reprogramming Actions (Dollars in Thousands) **Appropriation Account Title:** Fiscal Year Program: Operation and Maintenance, Navy, 2019/XXXX (1804NX) 2019 **Program Base Presented to Program Base Reflecting** Approved Changes Prior to **Changes Reflecting** Line Item Congress in Printed Congressional/Presidential Final Congressional Action Congressional Action/Intent Justification Action Quantity Quantity Amount Quantity Amount Amount Amount Quantity а b d **Budget Activity 02: Mobilization** 310,805 310,805 FY 2019 Appropriated Base Transfer from 2019/2019 to X Year (310,805)Subtotal Budget Activity 02: Mobilization 310,805 310,805 Grand Total Operation and Maintenance, Navy, 2019/XXXX 310,805 310,805 Financing APPROPRIATION, P.L. 115-245 (Base) 310,805 310,805 **TOTAL FINANCING - FY 2019 PROGRAM** 310,805 310,805 Footnotes:

(Dollars in Thousands)

Appropriation Account Title: Fiscal Year Program:

Operation and Maintenance, Marine Corps , 2019/2019 (1106N)

| Line Item | Congres | se Presented to s in Printed ification | | hanges Prior to essional Action | | es Reflecting anal Action/Intent | Congressio | ase Reflecting nal/Presidential ction |
|--|---------------|--|---------------|---------------------------------|---------------|-------------------------------------|---------------|---|
| a | Quantity b | Amount c | Quantity d | Amount e | Quantity f | Amount a | Quantity h | Amount i |
| Sudget Activity 01: Operating Forces | | 6,570,680 | | | | -97,634 | | 6,473,04 |
| FY 2019 Appropriated Base | | 5,547,397 | | | | | | |
| 1 / Program increase - Marine hearing enhancement and protection | | | | | | (5,000) | | |
| 1 / Program increase - Prevention of child abuse and training on safe childcare practices | | | | | | (1,000) | | |
| Historical Underexecution - Operational Forces | | | | | | (-10,000) | | |
| Historical Underexecution - Field Logistics | | | | | | (-23,050) | | |
| Overestimation of Civilian FTE | | | | | | (-17,000) | | |
| Program decrease not properly accounted - Base Operating Support | | | | | | (-35,000) | | |
| Remove one-time fiscal year 2018 increase - Operational Forces | | | | | | (-25,000) | | |
| OCO Operations - Transfer to Title IX - Operational Force & Base Operations Support | | | | | | (-171,095) | | |
| Unjustified growth - Maritime Prepositioning | | | | | | (-3,581) | | |
| Fuel Increase (Section 8118) | | | | | | (9,997) | | |
| 4 / The following line items have been identified in the Explanatory Statement as requiring a prior approval reprogramming for transfers in excess of \$15 million out of | | | | | | | | |
| these lines for Title II funds: Maneuver Units; Modular Support Brigades; Aviation assets; Land Forces Operations Support; Force Readiness Operations Support; Land Forces Depot Maintenance; Base Operations Support; Facilities Sustainment, Restoration, and Modernization; and | | | | | | | | |
| Specialized Skill Training. | | 4 000 000 | | | | | | |
| FY 2019 OCO (Title IX) Transfer from Title II - Operational Force & Base Operations | | 1,023,283 | | | | (171,095) | | |
| Support | | | | | | (171,095) | | |
| subtotal Budget Activity 01: Operating Forces | | 6,570,680 | | | | -97,634 | | 6,473,04 |
| Budget Activity 03: Training and Recruiting FY 2019 Appropriated Base | | 848,603 818,144 | | | | -3,735 | | 844,86 |
| 1 / Program increase - Junior ROTC | | 010,144 | | | | (390) | | |
| Excess growth - Specialized Skills Training | | | | | | (-4,125) | | |
| FY 2019 OCO (Title IX) | | 30,459 | | | | (','') | | |
| btotal Budget Activity 03: Training and Recruiting | | 848,603 | | | | -3,735 | | 844,86 |
| Sudget Activity 04: Administration and Servicewide Activities | | 535,127 | | | | -10,000 | | 525,12 |
| FY 2019 Appropriated Base Unjustified growth - Administration | | 466,969 | | | | (-10,000) | | |
| FY 2019 OCO (Title IX) | | 68,158 | | | | (-10,000) | | |
| ` , | | · | | | | | | |
| ubtotal Budget Activity 04: Administration and Servicewide Activities | | 535,127 | | | | -10,000 |] | 525,12 |

(Dollars in Thousands)

Appropriation Account Title: Fiscal Year Program:

Operation and Maintenance, Marine Corps, 2019/2019 (1106N)

2019

| Line Item | Congre | lase Presented to less in Printed stification | | Changes Prior to gressional Action | _ | es Reflecting onal Action/Intent | Congression | Base Reflecting onal/Presidential Action |
|---|---------------|---|---------------|---------------------------------------|---------------|-------------------------------------|---------------|--|
| а | Quantity b | Amount c | Quantity d | Amount e | Quantity f | Amount g | Quantity h | Amount i |
| Grand Total Operation and Maintenance, Marine Corps , 2019/2019 | | 7,954,410 | | | | -111,369 | | 7,843,041 |
| Financing | | | | | | | | |
| APPROPRIATION, P.L. 115-245 (Base) | | 6,832,510 | | | | -292,461 | | 6,540,049 |
| APPROPRIATION, P.L. 115-245 (OCO) | | 1,121,900 | | | | 171,095 | | 1,292,995 |
| Fuel Increase (Section 8118) | | | | | | 9,997 | | |
| Subtotal General Provision Additions | | | | | | | | 9,997 |
| TOTAL FINANCING - FY 2019 PROGRAM | | 7,954,410 | | | | -111,369 | | 7,843,041 |

Footnotes:

- 1 / One of the congressional reports specifically provided funds for this item using the phrases "only for" or "only to," or the item appears in one of the project level tables. Congressional prior approval is required before decreasing funds on this program.
- 2 / This effort was specifically reduced by one or more of the congressional committees. Below Threshold Reprogramming (BTR) authority cannot be used to restore specific congressional reductions.
- 3 / Operation and Maintenance, Marine Corps funding was specifically provided "only for" the cyberspace activities program. These cyberspace activities are defined by the program, project, or activity (PPAs) that comprise the classified cyberspace activities information technology investment budget request for FY 2019. Congressional prior approval reprogramming is required for all transfers or realignments of these funds out of a PPA supporting the cyberspace activities program into any other PPA. Below Threshold Reprogramming (BTR) authority may be used only when funding is realigned among PPAs within the "cyberspace activities" programs that are funded in the same appropriation. The BTR limitations applicable to the appropriation apply.
- 4 / The following line items have been identified in the Explanatory Statement as requiring a prior approval reprogramming for transfers in excess of \$15 million out of these lines for Title II funds: Operational forces; Field logistics; Depot Maintenance; and Facilities Sustainment, Restoration, and Modernization.

(Dollars in Thousands)

Appropriation Account Title: Fiscal Year Program:

Operation and Maintenance, Navy Reserve, 2019/2019 (1806N)

2019

| Line Item | Congre | ase Presented to ss in Printed tification | Approved Changes Prior to Final Congressional Action | | Changes Reflecting Congressional Action/Intent | | Congressio | ase Reflecting nal/Presidential action |
|--|---------------|---|--|-------------|---|----------|---------------|--|
| a | Quantity b | Amount c | Quantity d | Amount e | Quantity f | Amount | Quantity h | Amount i |
| Budget Activity 01: Operating Forces | | 1,034,749 | | | | 2,735 | | 1,037,484 |
| FY 2019 Appropriated Base | | 1,009,112 | | | | | | |
| Fuel Increase (Section 8118) Base to OCO | | | | | | (-43) | | |
| Remove one-time fiscal year 2018 increase - Combat Support Forces | | | | | | (-3,000) | | |
| Unjustified growth - Mission and Other Flight Operations | | | | | | (-6,000) | | |
| Fuel Increase (Section 8118) | | | | | | (11,735) | | |
| FY 2019 OCO (Title IX) | | 25,637 | | | | | | |
| Fuel Increase (Section 8118) Base to OCO | | | | | | (43) | | |
| Subtotal Budget Activity 01: Operating Forces | | 1,034,749 | | | | 2,735 | | 1,037,484 |
| Budget Activity 04: Administration and Servicewide Activities | | 17,894 | | | | | | 17,894 |
| FY 2019 Appropriated Base | | 17,894 | | | | | | |
| Subtotal Budget Activity 04: Administration and Servicewide Activities | | 17,894 | | | | | | 17,894 |
| Grand Total Operation and Maintenance, Navy Reserve , 2019/2019 | | 1,052,643 | | | | 2,735 | | 1,055,378 |
| Financing | | | | | | | | |
| APPROPRIATION, P.L. 115-245 (Base) | | 1,027,006 | | | | -9,043 | | 1,017,963 |
| APPROPRIATION, P.L. 115-245 (OCO) | | 25,637 | | | | 43 | | 25,680 |
| Fuel Increase (Section 8118) | | | | | | 11,735 | | |
| Subtotal General Provision Additions | | | | | | · | | 11,735 |
| TOTAL FINANCING - FY 2019 PROGRAM | | 1,052,643 | | | | 2,735 | | 1,055,378 |

Footnotes:

- 1 / This effort was specifically reduced by one or more of the congressional committees. Below Threshold Reprogramming (BTR) authority cannot be used to restore specific congressional reductions.
- 2 / Operation and Maintenance, Navy Reserve funding was specifically provided "only for" the cyberspace activities program. These cyberspace activities are defined by the program, project, or activity (PPAs) that comprise the classified cyberspace activities information technology investment budget request for FY 2019. Congressional prior approval reprogramming is required for all transfers or realignments of these funds out of a PPA supporting the cyberspace activities program into any other PPA. Below Threshold Reprogramming (BTR) authority may be used only when funding is realigned among PPAs within the "cyberspace activities" programs that are funded in the same appropriation. The BTR limitations applicable to the appropriation apply.

(Dollars in Thousands)

Appropriation Account Title:
Operation and Maintenance, Marine Corps Reserve, 2019/2019 (1107N)

Fiscal Year Program:

2019

| Line Item | Congre | ase Presented to ss in Printed tification | | Changes Prior to ressional Action | _ | es Reflecting onal Action/Intent | Congression | Base Reflecting onal/Presidential Action |
|--|---------------|---|----------|--------------------------------------|----------|-------------------------------------|-------------|--|
| а | Quantity b | Amount | Quantity | Amount e | Quantity | Amount a | Quantity | Amount |
| Budget Activity 01: Operating Forces | | 263,739 | <u> </u> | - C | ' | 365 | | 264,104 |
| FY 2019 Appropriated Base | | 260,394 | | | | | | |
| Fuel Increase (Section 8118) | | | | | | (365) | | |
| FY 2019 OCO (Title IX) | | 3,345 | | | | | | |
| Subtotal Budget Activity 01: Operating Forces | | 263,739 | | | | 365 | | 264,104 |
| Budget Activity 04: Administration and Servicewide Activities | | 11,176 | | | | | | 11,176 |
| FY 2019 Appropriated Base | | 11,176 | | | | | | |
| Subtotal Budget Activity 04: Administration and Servicewide Activities | | 11,176 | | | | | | 11,176 |
| Grand Total Operation and Maintenance, Marine Corps Reserve, 2019/2019 | | 274,915 | | | | 365 | | 275,280 |
| Financing | | | | | | | | |
| APPROPRIATION, P.L. 115-245 (Base) | | 271,570 | | | | | | 271,570 |
| APPROPRIATION, P.L. 115-245 (OCO) | | 3,345 | | | | | | 3,345 |
| Fuel Increase (Section 8118) | | | | | | 365 | | |
| Subtotal General Provision Additions | | | | | | | | 365 |
| TOTAL FINANCING - FY 2019 PROGRAM | | 274,915 | | | | 365 | | 275,280 |

Footnotes:

Base for Reprogramming Actions (Dollars in Thousands) Appropriation Account Title: Fiscal Year Program: Environmental Restoration Accounts, Navy, 2019/XXXX (0810NX) 2019 Program Base Presented to **Program Base Reflecting** Approved Changes Prior to **Changes Reflecting** Line Item **Congress in Printed** Congressional/Presidential Congressional Action/Intent **Final Congressional Action** Justification Action Quantity Amount Quantity Amount Quantity Quantity Amount Amount b **Budget Activity 02: Department of the Navy** 329,253 36,630 365,883 329,253 FY 2019 Appropriated Base 1 / Program Increase (7,500)1 / Remediating contamination caused by perfluorinated (29, 130)Subtotal Budget Activity 02: Department of the Navy 329,253 36,630 365,883 Grand Total Environmental Restoration Accounts, Navy, 2019/XXXX 329,253 36,630 365,883 Financing 329,253 36,630 365,883 APPROPRIATION, P.L. 115-245 (Base)

Footnotes:

TOTAL FINANCING - FY 2019 PROGRAM

329,253

36,630

365,883

^{1 /} One of the congressional reports specifically provided funds for this item using the phrases "only for" or "only to," or the item appears in one of the project level tables. Congressional prior approval is required before decreasing funds on this program.

(Dollars in Thousands)

Appropriation Account Title: Fiscal Year Program:

| | Line Item | Congres | se Presented to s in Printed ification | | Approved Changes Prior to Final Congressional Action | | es Reflecting enal Action/Intent | Congressio | ase Reflecting nal/Presidential ction |
|---------------|---|---------------|--|---------------|---|---------------|--|---------------|---|
| | a | Quantity b | Amount c | Quantity d | Amount e | Quantity f | Amount | Quantity h | Amount i |
| Budget Activi | ity 01: Combat Forces | | | | | | <u> </u> | | |
| 01 | F/A-18E/F (Fighter) Hornet FY 2019 Appropriated Base 2 / Production support and ILS previously funded | 24 24 | 1,937,553 1,937,553 | | | | -68,249 (-56,249) | 24 | 1,869,304 |
| 01 | 2 / Unit cost savings F/A-18E/F (Fighter) Hornet Advance Procurement (CY) | | 58,799 | | | | (-12,000) -4,822 | | 53,977 |
| 01 | FY 2019 Appropriated Base 2 / Excess growth Joint Strike Fighter CV | 9 | 58,799 1,144,958 | | | 6 | (-4,822) 809,000 | 15 | 1,953,958 |
| | FY 2019 Appropriated Base 1 / Program increase - four additional aircraft for the Navy 1 / Program increase - two additional aircraft for the Marine Corps 1 / Program increase - additional tooling | 9 | 1,144,958 | | | (4) (2) | (484,000) (242,000) (98,000) | | ,,,,,,,,,, |
| 01 | 2 / Unit cost savings Joint Strike Fighter CV Advance Procurement (CY) FY 2019 Appropriated Base | | 140,010 140,010 | | | | (-15,000) | | 140,010 |
| 01 | JSF STOVL FY 2019 Appropriated Base 1 / Program increase - two additional aircraft 2 / Unit cost savings | 20 20 | 2,312,847 2,312,847 | | | 2 (2) | 215,200 (237,200) (-22,000) | | 2,528,047 |
| 01 | JSF STOVL Advance Procurement (CY) FY 2019 Appropriated Base | | 228,492 228,492 | | | | (22,000) | | 228,492 |
| 01 | CH-53K (Heavy Lift) FY 2019 Appropriated Base 2 / Other GPE excess growth 2 / NRE excess growth 2 / Unjustified support cost growth | 8 | 1,113,804 1,113,804 | | | | -106,205 (-3,681) (-11,524) (-91,000) | 8 | 1,007,599 |
| 01 | CH-53K (Heavy Lift) Advance Procurement (CY) FY 2019 Appropriated Base | | 161,079 161,079 | | | | , , , , , , , , , , , , , , , , , , , | | 161,079 |
| 01 | V-22 (Medium Lift) FY 2019 Appropriated Base 1 / Program increase - four aircraft for the Navy | 7 7 | 806,337 806,337 | | | 6 (4) | 328,000 (316,000) | | 1,134,337 |
| | 2 / Unit cost growth FY 2019 OCO (Title IX) | | | | | (1) | (-140,000) | | |
| | 1 / Program increase - two operational loss replacement aircraft | | | | | (2) | (152,000) | | |

(Dollars in Thousands)

Appropriation Account Title: Fiscal Year Program:

| | | Line Item | Congres | se Presented to s in Printed ification | | Changes Prior to ressional Action | _ | es Reflecting enal Action/Intent | Congression | ase Reflecting nal/Presidential ction |
|--------------|-------------------|--|---------------|--|---------------|-----------------------------------|---------------|-------------------------------------|-------------|---|
| | | a | Quantity b | Amount C | Quantity d | Amount e | Quantity f | Amount | Quantity | Amount |
| 01 | | V-22 (Medium Lift) Advance Procurement (CY) | | 36,955 | | <u> </u> | <u> </u> | -8,200 | | 28,755 |
| | | FY 2019 Appropriated Base | | 36,955 | | | | · | | |
| | 2 / | Excess to need | | | | | | (-8,200) | | |
| 01 | | H-1 Upgrades (UH-1Y/AH-1Z) | 25 | 820,755 | | | | -22,400 | 25 | 798,355 |
| | | FY 2019 Appropriated Base | 25 | 820,755 | | | | · | | |
| | 2 / | Unit cost growth | | , | | | | (-22,400) | | |
| 01 | | P-8A Poseidon | 10 | 1,803,753 | | | | -42,000 | 10 | 1,761,753 |
| | | FY 2019 Appropriated Base | 10 | 1,803,753 | | | | · | | |
| | 2 / | Anticipated unit cost contract award savings | | | | | | (-12,000) | | |
| | 2 / | Excess support costs | | | | | | (-30,000) | | |
| 01 | | P-8A Poseidon Advance Procurement (CY) | | 180,000 | | | | | | 180,000 |
| | | FY 2019 Appropriated Base | | 180,000 | | | | | | |
| 01 | | E-2D Adv Hawkeye | 4 | 742,693 | | | 2 | 329,652 | 6 | 1,072,345 |
| | | FY 2019 Appropriated Base | 4 | 742,693 | | | | | | |
| | 1 / | Program increase - two additional aircraft | | | | | (2) | (340,000) | | |
| | 2 / | Airframe unit cost growth | | | | | | (-8,500) | | |
| | 2 / | GFE electronics excess growth | | | | | | (-1,848) | | |
| 01 | | E-2D Adv Hawkeye Advance Procurement (CY) | | 240,734 | | | | | | 240,734 |
| | | FY 2019 Appropriated Base | | 240,734 | | | | | | |
| Subtotal Bud | lget Activity 0 | 1: Combat Forces | | 11,728,769 | | | | 1,429,976 | | 13,158,745 |
| Budget Activ | ity 02: Airlift A | Aircraft | | | | | | | | |
| 02 | - | C-40A | 2 | 206,000 | | | -2 | -206,000 | | |
| | | FY 2019 Appropriated Base | 2 | 206,000 | | | | , , , , , , | | |
| | 2 / | Requirement funded in fiscal year 2018 | | • | | | (-2) | (-206,000) | | |
| Subtotal Bud | get Activity 0 | 2: Airlift Aircraft | | 206,000 | | | | -206,000 | | |

(Dollars in Thousands)

Appropriation Account Title: Fiscal Year Program:

| | Line Item | Congre | ase Presented to ss in Printed tification | | Changes Prior to ressional Action | | es Reflecting onal Action/Intent | Congression | Base Reflecting onal/Presidential Action |
|--------------|---|---------------|---|---------------|--------------------------------------|---------------|-------------------------------------|---------------|--|
| | a | Quantity b | Amount c | Quantity d | Amount e | Quantity f | Amount a | Quantity h | Amount i |
| Budget Activ | vity 04: Other Aircraft | | | - | - | | <u>_</u> | | |
| 04 | KC-130J | 2 | 160,433 | | | | -10,000 | 2 | 150,433 |
| | FY 2019 Appropriated Base | 2 | 160,433 | | | | · | | |
| | 2 / Unit cost growth | | | | | | (-10,000) | | |
| 04 | KC-130J Advance Procurement (CY) | | 110,013 | | | | -8,000 | | 102,013 |
| | FY 2019 Appropriated Base | | 110,013 | | | | | | |
| | 2 / Excess growth | | | | | | (-8,000) | | |
| 04 | MQ-4 Triton | 3 | 568,743 | | | | -24,726 | 3 | 544,017 |
| | FY 2019 Appropriated Base | 3 | 568,743 | | | | | | |
| | 2 / Support costs excess growth | | | | | | (-24,726) | | |
| 04 | MQ-4 Triton Advance Procurement (CY) | | 58,522 | | | | | | 58,522 |
| | FY 2019 Appropriated Base | | 58,522 | | | | | | |
| 04 | MQ-8 UAV | | 54,761 | | | | 34,300 | | 89,061 |
| | FY 2019 Appropriated Base | | 54,761 | | | | | | |
| | 1 / Program increase - mobile mission control stations for shore-based training | | | | | | (34,300) | | |
| 04 | STUASLO UAV | | 49,931 | | | | -3,000 | | 46,931 |
| | FY 2019 Appropriated Base | | 14,866 | | | | | | |
| | 2 / Excess support costs | | | | | | (-3,000) | | |
| | FY 2019 OCO (Title IX) | | 35,065 | | | | | | |
| 04 | VH-92A Executive Helo | 6 | 649,015 | | | | | 6 | 649,015 |
| | FY 2019 Appropriated Base | 6 | 649,015 | | | | | | |
| Subtotal Bud | dget Activity 04: Other Aircraft | | 1,651,418 | | | | -11,426 | | 1,639,992 |

(Dollars in Thousands)

Appropriation Account Title: Fiscal Year Program:

| | | Line Item | Congre | ase Presented to ss in Printed tification | | Changes Prior to ressional Action | | es Reflecting onal Action/Intent | Congressi | Base Reflecting onal/Presidential Action |
|--------------|------------------|--|---------------|---|---------------|--------------------------------------|---------------|-------------------------------------|---------------|--|
| | | a | Quantity b | Amount c | Quantity d | Amount e | Quantity f | Amount q | Quantity h | Amount i |
| Budget Activ | vity 05: Modific | cation of Aircraft | | | - | | | 9 | | |
| 05 | • | AEA Systems | | 25,277 | | | | 15,000 | | 40,27 |
| | | FY 2019 Appropriated Base | | 25,277 | | | | , | | ŕ |
| | 1 / | Program increase - ALQ-99 band 6S jammer | | • | | | | (15,000) | | |
| 05 | | AV-8 Series | | 58,577 | | | | , | | 58,57 |
| | | FY 2019 Appropriated Base | | 58,577 | | | | | | , |
| 05 | | Adversary | | 14,606 | | | | | | 14,60 |
| | | FY 2019 Appropriated Base | | 14,606 | | | | | | |
| 05 | | F-18 Series | | 1,213,482 | | | | -53,807 | | 1,159,67 |
| | | FY 2019 Appropriated Base | | 1,213,482 | | | | | | |
| | 1 / | Program increase - EA-18G reactive electronic attack measures technology | | | | | | (13,900) | | |
| | 2 / | Other support previously funded (OSIP 11-84) | | | | | | (-1,956) | | |
| | 2 / | Gen 5 radio kits previously funded (OSIP 10-99) | | | | | | (-10,410) | | |
| | 2 / | Installation kits NRE previously funded (OSIP 14-03) | | | | | | (-3,861) | | |
| | 2 / | Installation cost excess growth (OSIP 14-03) | | | | | | (-2,325) | | |
| | 2 / | B kits unit cost growth (OSIP 011-10) | | | | | | (-10,155) | | |
| | 2 / | IRST modifications early to need | | | | | | (-26,400) | | |
| | 2 / | Unjustified growth in non-recurring engineering | | | | | | (-12,600) | | |
| 05 | | H-53 Series | | 70,997 | | | | | | 70,99 |
| | | FY 2019 Appropriated Base | | 70,997 | | | | | | |
| 05 | | SH-60 Series | | 135,519 | | | | -4,799 | | 130,72 |
| | | FY 2019 Appropriated Base | | 130,661 | | | | | | |
| | 2 / | Kit procurement early to need (OSIP 001-06) | | | | | | (-4,799) | | |
| | | FY 2019 OCO (Title IX) | | 4,858 | | | | | | |
| 05 | | H-1 Series | | 87,143 | | | | | | 87,14 |
| | | FY 2019 Appropriated Base | | 87,143 | | | | | | |
| 05 | | EP-3 Series | | 9,013 | | | | | | 9,01 |
| | | FY 2019 Appropriated Base | | 3,633 | | | | | | |
| | | FY 2019 OCO (Title IX) | | 5,380 | | | | | | |
| 05 | | P-3 Series | | 803 | | | | | | 80 |
| | | FY 2019 Appropriated Base | | 803 | | | | | | |
| 05 | | E-2 Series | | 88,780 | | | | -5,800 | | 82,98 |
| | | FY 2019 Appropriated Base | | 88,780 | | | | | | |
| | 2 / | · · · · · · · · · · · · · · · · · | | | | | | (-3,300) | | |
| | 2 / | . 3 | | | | | | (-2,500) | | _ |
| 05 | | Trainer A/C Series | | 11,660 | | | | | | 11,66 |
| | | FY 2019 Appropriated Base | | 11,660 | | | | | | _ |
| 05 | | C-2A | | 11,327 | | | | -3,000 | | 8,32 |
| | | FY 2019 Appropriated Base | | 11,327 | | | | | | |
| | 2 / | Forward financed | | | | | I | (-3,000) | 1 | I |

(Dollars in Thousands)

Appropriation Account Title: Fiscal Year Program:

| | Line Item | | Congres | Program Base Presented to Congress in Printed Justification | | Approved Changes Prior to Final Congressional Action | | Changes Reflecting Congressional Action/Intent | | Program Base Reflecting Congressional/Presidential Action | |
|----------|-----------|---|---------------|---|---------------|--|---------------|---|---------------|---|--|
| | | a | Quantity b | Amount c | Quantity d | Amount e | Quantity f | Amount a | Quantity h | Amount | |
| 05 | | C-130 Series | 5 | 79,075 | | | | -8,538 | | 70,537 | |
| | | FY 2019 Appropriated Base | | 79,075 | | | | • | | · | |
| | 2 / | Kits previously funded (OSIP 008-12) | | | | | | (-1,491) | | | |
| | 2 / | Kits previously funded (OSIP 019-14) | | | | | | (-2,347) | | | |
| | 2 / | Forward financed | | | | | | (-4,700) | | | |
| 05 | | FEWSG | | 597 | | | | | | 597 | |
| | | FY 2019 Appropriated Base | | 597 | | | | | | | |
| 05 | | Cargo/Transport A/C Series | | 8,932 | | | | | | 8,932 | |
| | | FY 2019 Appropriated Base | | 8,932 | | | | | | | |
| 05 | | E-6 Series | | 181,821 | | | | -17,310 | | 164,511 | |
| | | FY 2019 Appropriated Base | | 181,821 | | | | | | | |
| | 2 / | Program growth (OSIP 013-10) | | | | | | (-9,310) | | | |
| | 2 / | Excess installation costs | | | | | | (-8,000) | | | |
| 05 | | Executive Helicopters Series | | 23,566 | | | | | | 23,566 | |
| | | FY 2019 Appropriated Base | | 23,566 | | | | | | | |
| 05 | | Special Project Aircraft | | 9,785 | | | | | | 9,785 | |
| | | FY 2019 Appropriated Base | | 7,620 | | | | | | | |
| | | FY 2019 OCO (Title IX) | | 2,165 | | | | | | | |
| 05 | | T-45 Series | | 195,475 | | | | -1,908 | | 193,567 | |
| | | FY 2019 Appropriated Base | | 195,475 | | | | | | | |
| | 2 / | Installation cost excess growth (OSIP 008-95) | | | | | | (-1,908) | | | |
| 05 05 | | Power Plant Changes | | 21,521 | | | | | | 21,521 | |
| | | FY 2019 Appropriated Base | | 21,521 | | | | | | | |
| | | JPATS Series | | 27,644 | | | | -1,174 | | 26,470 | |
| | | FY 2019 Appropriated Base | | 27,644 | | | | | | | |
| | 2 / | Program delays (OSIP 011-04) | | | | | | (-1,174) | | | |
| 05 | | Aviation Life Support Mods | | 15,864 | | | | | | 15,864 | |
| | | FY 2019 Appropriated Base | | 15,864 | | | | | | | |
| 05 | | Common ECM Equipment | | 176,126 | | | | 18,912 | | 195,038 | |
| | | FY 2019 Appropriated Base | | 166,306 | | | | | | | |
| | 1 / | Program increase - F/A-18 E/F adaptive radar | | | | | | (20,000) | | | |
| | | countermeasures | | | | | | | | | |
| | 2 / | Installation cost excess growth (OSIP 006-00) | | | | | | (-1,088) | | | |
| | | FY 2019 OCO (Title IX) | | 9,820 | | | | | | | |
| 05 | | Common Avionics Changes | | 117,551 | | | | | | 117,551 | |
| | | FY 2019 Appropriated Base | | 117,551 | | | | | | | |
| 05 | | Common Defensive Weapon System | | 5,200 | | | | | | 5,200 | |
| | | FY 2019 Appropriated Base | | 1,994 | | | | | | | |
| | | FY 2019 OCO (Title IX) | | 3,206 | | | | | | | |

(Dollars in Thousands)

Appropriation Account Title: Fiscal Year Program:

| | Line Item | | Program Base Presented to Congress in Printed Justification | | Approved Changes Prior to Final Congressional Action | | Changes Reflecting Congressional Action/Intent | | Program Base Reflecting Congressional/Presidential Action | |
|-----------------|--|----------|---|---------------|--|---------------|---|---------------|---|--|
| | а | Quantity | Amount c | Quantity d | Amount e | Quantity f | Amount a | Quantity h | Amount | |
| 05 | ID Systems | В | 40,696 | | ее | ' | -1,500 | | 39,196 | |
| 00 | FY 2019 Appropriated Base | | 40,696 | | | | 1,000 | | 00,100 | |
| | 2 / Excess installation costs | | 40,000 | | | | (-1,500) | | | |
| 05 | P-8 Series | | 71,251 | | | | -3,835 | | 67,416 | |
| | FY 2019 Appropriated Base | | 71,251 | | | | 0,000 | | 0., | |
| | 2 / Other support excess growth (OSIP 006-18) | | 71,231 | | | | (-3,835) | | | |
| 05 05 | MAGTF EW for Aviation | | 11,590 | | | | (0,000) | | 11,590 | |
| | FY 2019 Appropriated Base | | 11,590 | | | | | | 11,550 | |
| | MQ-8 Series | | 37,907 | | | | | | 37,907 | |
| 03 | FY 2019 Appropriated Base | | 37,907 37,907 | | | | | | 37,907 | |
| 05 | V-22 (Tilt/Rotor ACFT) Osprey | | 214,820 | | | | -16,827 | | 197,993 | |
| 05 | , , , , | | 214,820 | | | | -10,021 | | 197,993 | |
| | FY 2019 Appropriated Base 2 / Installation previously funded (OSIP 022-01) | | 214,020 | | | | (-3,120) | | | |
| | 2 / Other support excess growth (OSIP 009-19) | | | | | | (-4,407) | | | |
| | , | | | | | | , , , | | | |
| | ğ ğ | | | | | | (-4,000) | | | |
| O.F. | | | 050 | | | | (-5,300) | | | |
| 05 | Next Generation Jammer (NGJ) | | 952 | | | | -952 | | | |
| | FY 2019 Appropriated Base | | 952 | | | | (050) | | | |
| 0.5 | 2 / Early to need | | 00.040 | | | | (-952) | | 00.040 | |
| 05 | F-35 STOVL Series | | 36,618 | | | | | | 36,618 | |
| 0.5 | FY 2019 Appropriated Base | | 36,618 | | | | | | 04.000 | |
| 05 | F-35 CV Series | | 21,236 | | | | | | 21,236 | |
| | FY 2019 Appropriated Base | | 21,236 | | | | | | | |
| 05 | QRC | | 103,909 | | | | | | 103,909 | |
| | FY 2019 Appropriated Base | | 101,499 | | | | | | | |
| | FY 2019 OCO (Title IX) | | 2,410 | | | | | | | |
| 05 | MQ-4 Series | | 48,278 | | | | | | 48,278 | |
| | FY 2019 Appropriated Base | | 48,278 | | | | | | | |
| 05 | RQ-21 Series | | 24,119 | | | | | | 24,119 | |
| | FY 2019 Appropriated Base | | 6,904 | | | | | | | |
| | FY 2019 OCO (Title IX) | | 17,215 | | | | | | | |
| Subtotal Budge | t Activity 05: Modification of Aircraft | | 3,201,717 | | | | -85,538 | | 3,116,179 | |
| Budget Activity | 06: Aircraft Spares and Repair Parts | | | | | | | | | |
| 06 | Spares and Repair Parts | | 1,792,920 | | | | 87,500 | | 1,880,420 | |
| | FY 2019 Appropriated Base | | 1,792,920 | | | | | | | |
| | 1 / Program increase - additional F-35B spares | | | | | | (45,500) | | | |
| | 1 / Program increase - additional F-35C spares | | | | | | (42,000) | | | |
| Subtotal Budge | t Activity 06: Aircraft Spares and Repair Parts | | 1,792,920 | | | | 87,500 | | 1,880,420 | |

(Dollars in Thousands)

Appropriation Account Title: Fiscal Year Program:

Aircraft Procurement, Navy, 2019/2021 (1506N) 2019

| | Line Item | Congre | ase Presented to ess in Printed stification | | Changes Prior to ressional Action | _ | jes Reflecting onal Action/Intent | Congressi | Base Reflecting onal/Presidential Action |
|---------------|---|----------|---|---------------|-----------------------------------|----------|--------------------------------------|-----------|--|
| | а | Quantity | Amount | Quantity d | Amount | Quantity | Amount | Quantity | Amount |
| Budget Activi | rity 07: Aircraft Support Equipment and Facilities | b | С | a | е | Т | g | h | <u>'</u> |
| 07 | Common Ground Equipment | | 421,606 | | | | -12,112 | | 409,494 |
| | FY 2019 Appropriated Base | | 421,606 | | | | , | | , |
| | 2 / Other flight training previously funded | | ,, | | | | (-5,207) | | |
| | 2 / Other flight training cost growth | | | | | | (-6,905) | | |
| 07 | Aircraft Industrial Facilities | | 24,496 | | | | (= , = = , | | 24,496 |
| | FY 2019 Appropriated Base | | 24,496 | | | | | | ,, |
| 07 | War Consumables | | 42,108 | | | | | | 42,108 |
| | FY 2019 Appropriated Base | | 42,108 | | | | | | , |
| 07 | Other Production Charges | | 1,444 | | | | | | 1,444 |
| | FY 2019 Appropriated Base | | 1,444 | | | | | | ŕ |
| 07 | Special Support Equipment | | 49,489 | | | | | | 49,489 |
| | FY 2019 Appropriated Base | | 49,489 | | | | | | ., |
| 07 | First Destination Transportation | | 1,951 | | | | | | 1,951 |
| | FY 2019 Appropriated Base | | 1,951 | | | | | | • |
| Subtotal Bud | lget Activity 07: Aircraft Support Equipment and Facilities | | 541,094 | | | | -12,112 | | 528,982 |
| Grand Total A | Aircraft Procurement, Navy, 2019/2021 | | 19,121,918 | | | | 1,202,400 | | 20,324,318 |
| | Financing | | | | | | | | |
| | APPROPRIATION, P.L. 115-245 (Base) | | 19,041,799 | | | | 1,050,400 | | 20,092,199 |
| | APPROPRIATION, P.L. 115-245 (OCO) | | 80,119 | | | | 152,000 | | 232,119 |
| | TOTAL FINANCING - FY 2019 PROGRAM | | 19,121,918 | | | | 1,202,400 | | 20,324,318 |

Footnotes:

- 1 / One of the congressional reports specifically provided funds for this item using the phrases "only for" or "only to," or the item appears in one of the project level tables. Congressional prior approval is required before decreasing funds on this program.
- 2 / This effort was specifically reduced by one or more of the congressional committees. Below Threshold Reprogramming (BTR) authority cannot be used to restore specific congressional reductions.

For Procurement, the Below Threshold Reprogramming limitation is \$20 million or 20%, whichever is less, for each budget line item.

(Dollars in Thousands)

Appropriation Account Title: Fiscal Year Program:

Weapons Procurement, Navy, 2019/2021 (1507N) 2019

| | | | • | | | | _ | | | |
|---------------|----------------|--|---------------|---|---------------|---------------------------------------|---------------|-------------------------------------|---------------|--|
| | | Line Item | Congre | ase Presented to ess in Printed stification | | Changes Prior to gressional Action | _ | es Reflecting onal Action/Intent | Congression | Base Reflecting onal/Presidential Action |
| | | a | Quantity b | Amount c | Quantity d | Amount e | Quantity f | Amount q | Quantity h | Amount i |
| Budget Activi | ty 01: Ballist | ic Missiles | | | | | | Ü | | |
| 01 | | Trident II Mods (001) | | 1,078,750 | | | | -22,000 | | 1,056,750 |
| | | FY 2019 Appropriated Base | | 1,078,750 | | | | | | |
| | 2 / | Prior year carryover | | | | | | (-22,000) | | |
| 01 | | Missile Industrial Facilities (002) | | 6,998 | | | | | | 6,998 |
| | | FY 2019 Appropriated Base | | 6,998 | | | | | | |
| Subtotal Budç | get Activity (| 11: Ballistic Missiles | | 1,085,748 | | | | -22,000 | | 1,063,748 |
| Budget Activi | ty 02: Other | Missiles | | | | | | | | |
| 02 | | Tomahawk (003) | | 98,570 | | | | | | 98,570 |
| | | FY 2019 Appropriated Base | | 98,570 | | | | | | |
| 02 | | AMRAAM (004) | 141 | 212,241 | | | | -23,800 | 141 | 188,441 |
| | | FY 2019 Appropriated Base | 140 | 211,058 | | | | | | |
| | 2 / | Unit cost growth | | | | | | (-23,800) | | |
| | | FY 2019 OCO (Title IX) | 1 | 1,183 | | | | | | |
| 02 | | Sidewinder (005) | 192 | 78,308 | | | 59 | 43,173 | 251 | 121,481 |
| | | FY 2019 Appropriated Base | 191 | 77,927 | | | | | | |
| | | Program increase - additional munitions | | | | | (59) | (45,000) | | |
| | 2 / | CATM unit cost growth | | | | | | (-1,218) | | |
| | | Engineering change orders previously funded | | | | | | (-609) | | |
| | | FY 2019 OCO (Title IX) | 1 | 381 | | | | | | |
| 02 | | JSOW (006) | | 1,330 | | | | | | 1,330 |
| | | FY 2019 Appropriated Base | | 1,330 | | | | | | |
| 02 | | Standard Missile (007) | 125 | 490,210 | | | | | 125 | 490,210 |
| | | FY 2019 Appropriated Base | 125 | 490,210 | | | | | | |
| 02 | | Standard Missile Advance Procurement (CY) (008) | | 125,683 | | | | | | 125,683 |
| | | FY 2019 Appropriated Base | 750 | 125,683 | | | | | 750 | 04.070 |
| 02 | | Small Diameter Bomb II (009) | 750 | | | | | | 750 | 91,272 |
| 02 | | FY 2019 Appropriated Base | 750 | · · | | | | | 100 | 06 224 |
| 02 | | Ram (010) FY 2019 Appropriated Base | 120 120 | 96,221 96,221 | | | | | 120 | 96,221 |
| 02 | | Joint Air Ground Missile (JAGM) (011) | 75 | , | | | | | 75 | 24 400 |
| 02 | | FY 2019 Appropriated Base | 75 | 24,109 24,109 | | | | | 13 | 24,109 |
| 02 | | Hellfire (012) | 23 | 1,530 | | | | | 23 | 1,530 |
| 02 | | FY 2019 OCO (Title IX) | 23 | 1,530 | | | | | 23 | 1,330 |
| 02 | | Stand off Precision Guided Munitions (SOPGM) (014) | 31 | 11,378 | | | | | 31 | 11,378 |
| 52 | | FY 2019 Appropriated Base | 31 | 11,378 | | | | | 31 | 11,370 |

(Dollars in Thousands)

Appropriation Account Title: Fiscal Year Program:

Weapons Procurement, Navy, 2019/2021 (1507N) 2019

| | Line Item | Congre | ase Presented to ess in Printed stification | | Changes Prior to ressional Action | | es Reflecting nal Action/Intent | Action | |
|--------------|---|---------------|---|---------------|-----------------------------------|---------------|------------------------------------|---------------|-------------|
| | a | Quantity b | Amount c | Quantity d | Amount e | Quantity f | Amount | Quantity h | Amount i |
| 02 | Aerial Targets (015) | | 143,637 | | | | -9,700 | | 133,937 |
| | FY 2019 Appropriated Base | | 137,137 | | | | | | |
| | 2 / Other targets unit cost growth | | | | | | (-2,000) | | |
| | 2 / BQM-177A acquisition strategy | | | | | | (-7,700) | | |
| | FY 2019 OCO (Title IX) | | 6,500 | | | | | | |
| 02 | Other Missile Support (016) | | 3,318 | | | | | | 3,318 |
| | FY 2019 Appropriated Base | | 3,318 | | | | | | |
| 02 | LRASM (017) | 25 | 81,190 | | | 10 | 30,000 | 35 | 111,190 |
| | FY 2019 Appropriated Base | 25 | 81,190 | | | | | | |
| | 1 / Program increase - additional munitions | | | | | (10) | (30,000) | | |
| 02 | LCS OTH Missile (018) | 8 | 18,156 | | | | | 8 | 18,156 |
| | FY 2019 Appropriated Base | 8 | 18,156 | | | | | | |
| 02 | ESSM (019) | 45 | 98,384 | | | | | 45 | 98,384 |
| | FY 2019 Appropriated Base | 45 | 98,384 | | | | | | |
| 02 | Harpoon Mods (020) | | 14,840 | | | | 12,000 | | 26,840 |
| | FY 2019 Appropriated Base | | 14,840 | | | | · | | |
| | 1 / Program increase - additional munitions | | • | | | | (12,000) | | |
| 02 | Harm Mods (021) | | 187,985 | | | | -8,100 | | 179,885 |
| | FY 2019 Appropriated Base | | 187,985 | | | | , | | ,,,,, |
| | 2 / Telemetry sections unit cost growth | | ,,,,,,, | | | | (-8,100) | | |
| 02 | Weapons Industrial Facilities (023) | | 2,006 | | | | 10,000 | | 12,006 |
| | FY 2019 Appropriated Base | | 2,006 | | | | , | | , |
| | 1 / Program increase - NIROP facilitization | | _,,,,, | | | | (10,000) | | |
| 02 | Fleet Satellite Comm Follow-On (024) | | 66,779 | | | | -6,500 | 1 | 60,279 |
| | FY 2019 Appropriated Base | | 66,779 | | | | 2,000 | 1 | 22,2.0 |
| | 2 / Ground system updates excess growth | | 55,115 | | | | (-6,500) | | |
| 02 | Ordnance Support Equipment (025) | | 62,008 | | | | (2,300) | 1 | 62,008 |
| | FY 2019 Appropriated Base | | 62,008 | | | | | 1 | 5_,000 |
| | · · · | | , | | | | | | |
| Subtotal Bud | dget Activity 02: Other Missiles | | 1,909,155 | | | | 47,073 | | 1,956,228 |

(Dollars in Thousands)

Appropriation Account Title: Fiscal Year Program:

Weapons Procurement, Navy, 2019/2021 (1507N) 2019

| | | Line Item | Congres | se Presented to ss in Printed tification | | Changes Prior to ressional Action | | es Reflecting onal Action/Intent | Congression | Base Reflecting onal/Presidential Action |
|-------------|-----------------|--|---------------|--|---------------|-----------------------------------|---------------|-------------------------------------|---------------|--|
| | | a | Quantity b | Amount c | Quantity d | Amount e | Quantity f | Amount | Quantity h | Amount |
| Budget Acti | vity 03: Torped | loes and related equipment | | | - | | | 9 | | • |
| 03 | | SSTD (026) | | 6,353 | | | | | | 6,35 |
| | | FY 2019 Appropriated Base | | 6,353 | | | | | | |
| 03 | | MK-48 Torpedo (027) | 45 | 92,616 | | | 5 | 11,000 | 50 | 103,610 |
| | | FY 2019 Appropriated Base | 45 | 92,616 | | | | | | |
| | 1 / | Program increase - additional munitions | | | | | (5) | (11,000) | | |
| 03 | | ASW Targets (028) | | 12,324 | | | | | | 12,32 |
| | | FY 2019 Appropriated Base | | 12,324 | | | | | | |
| 03 | | MK-54 Torpedo Mods (029) | | 105,946 | | | | -22,121 | | 83,82 |
| | | FY 2019 Appropriated Base | | 105,946 | | | | | | |
| | 2 / | NK 54 mod 0 installation ahead of need | | | | | | (-4,212) | | |
| | 2 / | NK 54 mod 1 contract delays | | | | | | (-17,909) | | |
| 03 | | MK-48 Torpedo ADCAP Mods (030) | | 40,005 | | | | | | 40,00 |
| | | FY 2019 Appropriated Base | | 40,005 | | | | | | |
| 03 | | Quickstrike Mine (031) | | 9,758 | | | | | | 9,758 |
| | | FY 2019 Appropriated Base | | 9,758 | | | | | | |
| 03 | | Torpedo Support Equipment (032) | | 79,371 | | | | -1,000 | | 78,37° |
| | | FY 2019 Appropriated Base | | 79,371 | | | | | | |
| | 2 / | Lightweight other equipment unjustified growth | | | | | | (-1,000) | | |
| 03 | | ASW Range Support (033) | | 3,872 | | | | | | 3,87 |
| | | FY 2019 Appropriated Base | | 3,872 | | | | | | |
| 03 | | First Destination Transportation (034) | | 3,726 | | | | | | 3,720 |
| | | FY 2019 Appropriated Base | | 3,726 | | | | | | |
| Subtotal Bu | dget Activity 0 | 3: Torpedoes and related equipment | | 353,971 | | | | -12,121 | | 341,850 |

(Dollars in Thousands)

Appropriation Account Title: Fiscal Year Program:

Weapons Procurement, Navy, 2019/2021 (1507N) 2019

| | Line Item | Congre | ase Presented to ss in Printed tification | | Changes Prior to gressional Action | | es Reflecting onal Action/Intent | Congression | Base Reflecting onal/Presidential Action |
|------------------------|--|---------------|---|---------------|------------------------------------|---------------|-------------------------------------|---------------|--|
| | a | Quantity b | Amount c | Quantity d | Amount e | Quantity f | Amount q | Quantity h | Amount i |
| Budget Activity | 04: Other Weapons | | <u> </u> | | | | 9 | | |
| 04 | Small Arms and Weapons (035) | | 16,607 | | | | | | 16,607 |
| | FY 2019 Appropriated Base | | 15,067 | | | | | | |
| | FY 2019 OCO (Title IX) | | 1,540 | | | | | | |
| 04 | CIWS Mods (036) | | 63,318 | | | | | | 63,318 |
| | FY 2019 Appropriated Base | | 63,318 | | | | | | |
| 04 | Coast Guard Weapons (037) | | 40,823 | | | | | | 40,823 |
| | FY 2019 Appropriated Base | | 40,823 | | | | | | |
| 04 | Gun Mount Mods (038) | | 77,618 | | | | -2,985 | | 74,633 |
| | FY 2019 Appropriated Base | | 74,618 | | | | | | |
| | 2 / Installation cost excess growth | | | | | | (-2,985) | | |
| | FY 2019 OCO (Title IX) | | 3,000 | | | | | | |
| 04 | LCS Module Weapons (039) | 90 | 11,350 | | | | | 90 | 11,350 |
| | FY 2019 Appropriated Base | 90 | 11,350 | | | | | | |
| 04 | Airborne Mine Neutralization Systems (041) | | 22,249 | | | | -784 | | 21,465 |
| | FY 2019 Appropriated Base | | 22,249 | | | | | | |
| | 2 / SEAFOX unit cost growth | | | | | | (-784) | | |
| Subtotal Budge | t Activity 04: Other Weapons | | 231,965 | | | | -3,769 | | 228,196 |
| Budget Activity | 06: Spares and Repair Parts | | | | | | | | |
| 06 | Spares and Repair Parts (043) | | 135,688 | | | | | | 135,688 |
| | FY 2019 Appropriated Base | | 135,688 | | | | | | |
| Subtotal Budge | t Activity 06: Spares and Repair Parts | | 135,688 | | | | | | 135,688 |
| Grand Total We | apons Procurement, Navy, 2019/2021 | | 3,716,527 | | | | 9,183 | | 3,725,710 |
| | Financing | | | | | | | | |
| | ADDDODDIATION D. 445 045 (D) | | 3,702,393 | | | | 9,183 | | 3,711,576 |
| | APPROPRIATION, P.L. 115-245 (Base) | | | | | | 3,103 | | |
| | APPROPRIATION, P.L. 115-245 (OCO) | | 14,134 | | | | | | 14,134 |
| | TOTAL FINANCING - FY 2019 PROGRAM | | 3,716,527 | | | | 9,183 | | 3,725,710 |

Footnotes:

- 1 / One of the congressional reports specifically provided funds for this item using the phrases "only for" or "only to," or the item appears in one of the project level tables.
- 2 / This effort was specifically reduced by one or more of the congressional committees. Below Threshold Reprogramming (BTR) authority cannot be used to restore specific congressional reductions.

For Procurement, the Below Threshold Reprogramming limitation is \$20 million or 20%, whichever is less, for each budget line item.

(Dollars in Thousands)

Appropriation Account Title: Fiscal Year Program:

Procurement of Ammunition, Navy and Marine Corps, 2019/2021 (1508N)

| Budget Activity 0 01 01 01 | 2 / | a ement of Ammunition, Navy General Purpose Bombs FY 2019 Appropriated Base Q2897 GBU-49 precision kit NRE early to need Q2181 lasers guided bombs previously funded FY 2019 OCO (Title IX) Previously funded requirements JDAM FY 2019 Appropriated Base | Quantity b | Amount c 142,401 79,871 62,530 | Quantity d | Amount e | Quantity f | Amount g -25,650 | Quantity h | Amount i 116,751 |
|-------------------------------------|------------|---|----------------|--|---------------|-------------|---------------|---------------------------|---------------|------------------------|
| 01 | 2 / 2 / | General Purpose Bombs FY 2019 Appropriated Base Q2897 GBU-49 precision kit NRE early to need Q2181 lasers guided bombs previously funded FY 2019 OCO (Title IX) Previously funded requirements JDAM | 7 594 | 79,871 | | | | -25,650 | | 116,751 |
| 01 | 2 / | FY 2019 Appropriated Base Q2897 GBU-49 precision kit NRE early to need Q2181 lasers guided bombs previously funded FY 2019 OCO (Title IX) Previously funded requirements JDAM | 7 594 | 79,871 | | | | -25,650 | | 116,751 |
| | | FY 2019 OCO (Title IX) Previously funded requirements JDAM | 7 594 | 62,530 | | | | (-4,150) | | |
| | | | 7 594 | | | | | (-7,500) (-14,000) | | |
| 01 | | FY 2019 OCO (Title IX) | 3,688 3,906 | 180,919 87,900 93,019 | | | | | 7,594 | 180,919 |
| | 2 / | Airborne Rockets, All Types FY 2019 Appropriated Base | | 153,594 151,431 | | | | -15,609 | | 137,985 |
| | 2 / 2 / | MK-44 rocket motor unit cost growth LAU-61 digital rocket launcher unit cost savings | | | | | | (-4,212) (-1,197) | | |
| | 2 / | | | | | | | (-3,000) | | |
| | 2 / | | | | | | | (-2,300) | | |
| | 2 / | APKWS contract savings FY 2019 OCO (Title IX) | | 2,163 | | | | (-4,900) | | |
| 01 | | Machine Gun Ammunition FY 2019 Appropriated Base FY 2019 OCO (Title IX) | | 16,344 11,344 5,000 | | | | | | 16,344 |
| 01 | | Practice Bombs FY 2019 Appropriated Base | | 49,471 49,471 | | | | | | 49,471 |
| 01 | 2 / | Cartridges & Cart Actuated Devices FY 2019 Appropriated Base MK122 unit cost growth | | 61,561 56,227 | | | | -3,005 (-1,508) | | 58,556 |
| | 2 / | Thermal battery contract delay FY 2019 OCO (Title IX) | | 5,334 | | | | (-968) (-529) | | |
| 01 | 21 | MK122 unit cost growth Air Expendable Countermeasures FY 2019 Appropriated Base FY 2019 OCO (Title IX) | | 102,962 66,382 36,580 | | | | (-529) | | 102,962 |
| 01 | | JATOS FY 2019 Appropriated Base FY 2019 OCO (Title IX) | | 3,654 2,907 747 | | | | | | 3,654 |
| 01 | | 5 Inch/54 Gun Ammunition FY 2019 Appropriated Base | | 72,657 72,657 | | | | -2,599 | | 70,058 |
| | 2 / 2 / | BLP/T previously funded 5"/54 propelling charge unit cost growth | | | | | | (-2,419) (-180) | | |

Appropriation Account Title:

Base for Reprogramming Actions (Dollars in Thousands) Fiscal Year Program: Procurement of Ammunition, Navy and Marine Corps, 2019/2021 (1508N) 2019

| | Line Item | Congre | rogram Base Presented to Congress in Printed Justification | | Approved Changes Prior to Final Congressional Action | | Changes Reflecting Congressional Action/Intent | | ase Reflecting nal/Presidential action |
|--------------|---|----------|--|----------|--|----------|---|----------|--|
| | a | Quantity | Amount | Quantity | Amount | Quantity | Amount | Quantity | Amount |
| | u | b | С | d | е | f | g | h | i |
| 01 | Intermediate Caliber Gun Ammunition | | 33,613 | | | | -1,462 | | 32,151 |
| | FY 2019 Appropriated Base | | 33,613 | | | | | | |
| | 2 / CART 57mm HE-PD unit cost growth | | | | | | (-1,462) | | |
| 01 | Other Ship Gun Ammunition | | 44,680 | | | | | | 44,680 |
| | FY 2019 Appropriated Base | | 42,142 | | | | | | |
| | FY 2019 OCO (Title IX) | | 2,538 | | | | | | |
| 01 | Small Arms & Landing Party Ammo | | 49,888 | | | | | | 49,888 |
| | FY 2019 Appropriated Base | | 49,888 | | | | | | |
| 01 | Pyrotechnic and Demolition | | 12,738 | | | | | | 12,738 |
| | FY 2019 Appropriated Base | | 10,931 | | | | | | • |
| | FY 2019 OCO (Title IX) | | 1,807 | | | | | | |
| 01 | Ammunition Less Than \$5 Million | | 3,335 | | | | -2,229 | | 1,106 |
| | FY 2019 Appropriated Base | | 1,106 | | | | _, | | -, |
| | FY 2019 OCO (Title IX) | | 2,229 | | | | | | |
| | 2 / Prior year carryover | | _,0 | | | | (-2,229) | | |
| Subtotal Bud | dget Activity 01: Procurement of Ammunition, Navy | | 927,817 | | | | -50,554 | | 877,263 |

(Dollars in Thousands)

Appropriation Account Title: Fiscal Year Program:

Procurement of Ammunition, Navy and Marine Corps, 2019/2021 (1508N)

2019

| | | Line Item | Congre | ase Presented to ss in Printed tification | | Changes Prior to ressional Action | | es Reflecting onal Action/Intent | Congression | Base Reflecting onal/Presidential Action |
|---------------|----------------|---|---------------|---|---------------|--------------------------------------|---------------|-------------------------------------|---------------|--|
| | | а | Quantity b | Amount c | Quantity d | Amount e | Quantity f | Amount q | Quantity h | Amount i |
| Budget Activi | ty 02: Procur | ement of Ammunition, MC | | | | | | Ĭ | | |
| 02 | | Mortars | | 30,284 | | | | -9,750 | | 20,534 |
| | | FY 2019 Appropriated Base | | 28,266 | | | | | | |
| | 2 / | Previously funded requirements | | | | | | (-9,750) | | |
| | | FY 2019 OCO (Title IX) | | 2,018 | | | | | | |
| 02 | | Direct Support Munitions | | 64,296 | | | | -1,665 | | 62,631 |
| | | FY 2019 Appropriated Base | | 63,664 | | | | | | |
| | 2 / | HX07 unit cost growth | | | | | | (-1,665) | | |
| | | FY 2019 OCO (Title IX) | | 632 | | | | | | |
| 02 | | Infantry Weapons Ammunition | | 60,074 | | | | -4,600 | | 55,474 |
| | | FY 2019 Appropriated Base | | 59,295 | | | | | | |
| | 2 / | 7.62x39mm non-standard previously funded requirement | | | | | | (-1,000) | | |
| | 2 / | MK 281 contract delays | | | | | | (-3,600) | | |
| | | FY 2019 OCO (Title IX) | | 779 | | | | | | |
| 02 | | Combat Support Munitions | | 31,741 | | | | | | 31,741 |
| | | FY 2019 Appropriated Base | | 31,577 | | | | | | |
| | | FY 2019 OCO (Title IX) | | 164 | | | | | | |
| 02 | | Ammo Modernization | | 15,001 | | | | | | 15,001 |
| | | FY 2019 Appropriated Base | | 15,001 | | | | | | |
| 02 | | Artillery Munitions | | 117,298 | | | | -3,716 | | 113,582 |
| | | FY 2019 Appropriated Base | | 86,297 | | | | | | |
| | 2 / | DA54 155mm production engineering excess growth | | | | | | (-3,716) | | |
| | | FY 2019 OCO (Title IX) | | 31,001 | | | | | | |
| 02 | | Items Less Than \$5 Million | | 6,239 | | | | | | 6,239 |
| | | FY 2019 Appropriated Base | | 6,239 | | | | | | |
| Subtotal Budç | get Activity 0 | 2: Procurement of Ammunition, MC | | 324,933 | | | | -19,731 | | 305,202 |
| Grand Total P | Procurement | of Ammunition, Navy and Marine Corps, 2019/2021 | | 1,252,750 | | | | -70,285 | | 1,182,465 |
| | | Financing | | | | | | | | |
| | ٨٥٥٥ | ACRDIATION D.L. 445 245 (Page) | | 1 000 000 | | | | E2 E27 | | 050.000 |
| | | OPRIATION, P.L. 115-245 (Base) OPRIATION, P.L. 115-245 (OCO) | | 1,006,209 | | | | -53,527 | | 952,682 |
| | AFFR | (OOO) | | 246,541 | | | | -16,758 | | 229,783 |
| | | TOTAL FINANCING - FY 2019 PROGRAM | 1 | 1,252,750 | | | | -70,285 | | 1,182,465 |

Footnotes:

2 / This effort was specifically reduced by one or more of the congressional committees. Below Threshold Reprogramming (BTR) authority cannot be used to restore specific congressional reductions.

For Procurement, the Below Threshold Reprogramming limitation is \$20 million or 20%, whichever is less, for each budget line item.

FY 2019 Appropriated Base

Subtotal Budget Activity 05: Auxiliaries, Craft, and Prior-Year Program Costs

8071 - 2015

Grand Total Shipbuilding & Conversion, Navy, 2019/2019

Transfers Completion of Prior Year Shipbuilding per Sec.

Base for Reprogramming Actions (Dollars in Thousands) Appropriation Account Title: Fiscal Year Program: Shipbuilding & Conversion, Navy, 2019/2019 (1611N) 2019 Program Base Presented to **Program Base Reflecting Changes Reflecting** Approved Changes Prior to Line Item Congress in Printed Congressional/Presidential Final Congressional Action Congressional Action/Intent Justification Action Quantity Quantity Amount Quantity Amount Amount Quantity Amount а b d h **Budget Activity 02: Other Warships** 02 **DDG-51** 53,966 53,966 FY 2019 Appropriated Base Transfers Completion of Prior Year Shipbuilding per Sec. (53,966)8071 - 2013 02 **Littoral Combat Ship** 103,184 103,184 FY 2019 Appropriated Base Transfers Completion of Prior Year Shipbuilding per Sec. (19,498)8071 - 2014 Transfers Completion of Prior Year Shipbuilding per Sec. (83,686)8071 - 2015 Subtotal Budget Activity 02: Other Warships 157,150 157,150 **Budget Activity 03: Amphibious Ships LHA Replacement** 03 25,100 25,100 FY 2019 Appropriated Base Transfers Completion of Prior Year Shipbuilding per Sec. (25,100)03 **Expeditionary Sea Base (ESB)** Subtotal Budget Activity 03: Amphibious Ships 25,100 25,100 Budget Activity 05: Auxiliaries, Craft, and Prior-Year Program Costs 05 **TAO Fleet Oiler** 15,449 15,449 FY 2019 Appropriated Base Transfers Completion of Prior Year Shipbuilding per Sec. (15,449)8071 - 2016 **Ship to Shore Connector** 9,400 05 9.400

(9,400)

24,849

207,099

24,849

207,099

Base for Reprogramming Actions (Dollars in Thousands) Appropriation Account Title: Fiscal Year Program: Shipbuilding & Conversion, Navy, 2019/2019 (1611N) 2019 **Program Base Presented to Program Base Reflecting** Approved Changes Prior to **Changes Reflecting** Line Item Congress in Printed Congressional/Presidential **Final Congressional Action Congressional Action/Intent** Justification Action Quantity Quantity Amount Quantity Amount Quantity Amount Amount а d b h Financing 207,099 207,099 APPROPRIATION, P.L. 115-245 (Base) **TOTAL FINANCING - FY 2019 PROGRAM** 207,099 207,099

Footnotes:

For Procurement, the Below Threshold Reprogramming limitation is \$20 million or 20%, whichever is less, for each budget line item.

Shipbuilding & Conversion, Navy, 2019/2023 (1611N)

Base for Reprogramming Actions

(Dollars in Thousands)

Appropriation Account Title: Fiscal Year Program:

| | Line Item | Congres | se Presented to s in Printed ification | | hanges Prior to essional Action | | es Reflecting onal Action/Intent | Congression | Base Reflecting nal/Presidential action |
|----------------|--|--|--|---------------|------------------------------------|---------------|-------------------------------------|---------------|---|
| | a | Quantity b | Amount c | Quantity d | Amount e | Quantity f | Amount | Quantity h | Amount |
| Budget Activit | ty 01: Fleet Ballistic Missile Ships | | · · | | <u> </u> | · | 9 | | • |
| 01 | Columbia Class Submarine Advance Procurement (CY) | | 3,005,330 | | | | 168,070 | | 3,173,40 |
| | FY 2019 Appropriated Base | | 3,005,330 | | | | | | |
| | 1 / Program increase - submarine industrial base expansion | | | | | | (225,000) | | |
| | 2 / Excess to need | | | | | | (-55,930) | | |
| | 2 / Excess incentive fees | | | | | | (-1,000) | | |
| Subtotal Budg | get Activity 01: Fleet Ballistic Missile Ships | | 3,005,330 | | | | 168,070 | | 3,173,40 |
| Budget Activit | ty 02: Other Warships | | | | | | | | |
| 02 | Carrier Replacement Program | | 1,598,181 | | | | -25,000 | | 1,573,18 |
| | FY 2019 Appropriated Base | | 1,598,181 | | | | | | |
| | CVN-78 full ship shock trial - transfer to RDTE,N line 84 | | | | | | (-25,000) | | |
| 02 | Virginia Class Submarine | 2 | 4,373,382 | | | | -32,706 | 2 | 4,340,67 |
| | FY 2019 Appropriated Base | 2 | 4,373,382 | | | | | | |
| | 2 / Change orders excess growth | | | | | | (-20,000) | | |
| | 2 / Plan costs excess growth | | | | | | (-12,706) | | |
| 02 | Virginia Class Submarine Advance Procurement (CY) | | 2,796,401 | | | | | | 2,796,40 |
| | FY 2019 Appropriated Base | | 2,796,401 | | | | | | |
| 02 | CVN Refueling Overhauls Advance Procurement (CY) | | 449,597 | | | | -23,724 | | 425,87 |
| | FY 2019 Appropriated Base | | 449,597 | | | | | | |
| | 2 / Previously funded efforts due to ten month delay | | | | | | (-23,724) | | |
| 02 | DDG 1000 | | 270,965 | | | | | | 270,96 |
| | FY 2019 Appropriated Base | | 270,965 | | | | | | |
| 02 | DDG-51 | 3 | 5,253,327 | | | | -3,490 | 3 | 5,249,83 |
| | FY 2019 Appropriated Base | 3 | 5,253,327 | | | | | | |
| | 2 / Electronics excess growth | | | | | | (-3,490) | | |
| 02 | DDG-51 Advance Procurement (CY) | | 391,928 | | | | 250,000 | | 641,92 |
| | FY 2019 Appropriated Base | | 391,928 | | | | | | |
| | Program increase - advance procurement for an additional fiscal year 2020 ship | | | | | | (250,000) | | |
| 02 | Littoral Combat Ship | 1 | 646,244 | | | 2 | 925,000 | 3 | 1,571,24 |
| | FY 2019 Appropriated Base | 1 | 646,244 | | | | | | |
| | 1 / Program increase - two additional ships | | | | | (2) | (950,000) | | |
| | 2 / Other costs excess growth | <u> </u> | | | | | (-25,000) | | |
| Subtotal Budo | get Activity 02: Other Warships | | 15,780,025 | | | | 1,090,080 | | 16,870,10 |

(Dollars in Thousands)

Appropriation Account Title: Fiscal Year Program:

Shipbuilding & Conversion, Navy, 2019/2023 (1611N)

| | Line Item | Congre | ase Presented to ess in Printed stification | | Changes Prior to gressional Action | | es Reflecting onal Action/Intent | Congressi | Base Reflecting onal/Presidential Action |
|-------------|--|---------------|---|---------------|---------------------------------------|---------------|-------------------------------------|---------------|--|
| | а | Quantity b | Amount c | Quantity d | Amount e | Quantity f | Amount g | Quantity h | Amount i |
| Budget Act | ivity 03: Amphibious Ships | | | | | | <u>5</u> | | |
| 03 | LPD Flight II Advance Procurement (CY) FY 2019 Appropriated Base 1 / Program increase - advance procurement for fiscal year 2020 LPD Flight II and/or multiyear procurement economic order quantity | | | | | | 350,000 (350,000) | | 350,000 |
| 03 | LPD Flight II | | | | | | | | |
| 03 | Expeditionary Sea Base (ESB) FY 2019 Appropriated Base 2 / Excess cost growth | 1 1 | 650,000 650,000 | | | | -3,000 (-3,000) | | 647,000 |
| 03 | LHA Replacement Advance Procurement (CY) FY 2019 Appropriated Base 1 / Program increase - advance procurement for LHA 9 | | | | | | 350,000 (350,000) | | 350,000 |
| 03 | Expeditionary Fast Transport (EPF) FY 2019 Appropriated Base 1 / Program increase - additional ship | | | | | (1) | 225,000 (225,000) | 1 | 225,000 |
| Subtotal Bu | udget Activity 03: Amphibious Ships | | 650,000 | | | | 922,000 | | 1,572,000 |
| Budget Act | ivity 05: Auxiliaries, Craft, and Prior-Year Program Costs | | | | | | | | |
| 05 | TAO Fleet Oiler FY 2019 Appropriated Base | 2 2 | , | | | | | 2 | 977,104 |
| 05 05 | TAO Fleet Oiler Advance Procurement (CY) FY 2019 Appropriated Base Towing, Salvage, and Rescue Ship (ATS) | 1 | 75,046 75,046 80,517 | | | | | _ | 75,046 80,517 |
| 05 | FY 2019 Appropriated Base LCU 1700 | 1 2 | 80,517 80,517 41,520 | | | | | 2 | 41,520 |
| 05 | FY 2019 Appropriated Base Outfitting FY 2019 Appropriated Base | 2 | 41,520 634,038 634,038 | | | | -84,000 | | 550,038 |
| 05 | 2 / Outfitting and post delivery funding early to need Ship to Shore Connector FY 2019 Appropriated Base | 5 | | | | 3 | (-84,000) 182,500 | | 507,875 |
| 05 | 1 / Program increase - three additional vessels Service Craft | , | 72,062 | | | (3) | (182,500) | | 72,062 |
| 05 | FY 2019 Appropriated Base LCAC SLEP FY 2019 Appropriated Base | 1 | 72,062 23,321 23,321 | | | | | 1 | 23,32′ |
| 05 | Completion of PY Shipbuilding Programs FY 2019 Appropriated Base | | 207,099 207,099 | | | | -207,099 | | |
| | Transfers Completion of Prior Year Shipbuilding to 2019/2019 per Sec 8071 | | | | | | (-207,099) | | |

Base for Reprogramming Actions (Dollars in Thousands) Appropriation Account Title: Fiscal Year Program: Shipbuilding & Conversion, Navy, 2019/2023 (1611N) 2019 Program Base Presented to **Program Base Reflecting** Approved Changes Prior to **Changes Reflecting** Line Item **Congress in Printed** Congressional/Presidential **Final Congressional Action** Congressional Action/Intent Justification Action Quantity Quantity Quantity Amount Quantity Amount Amount Amount b h Subtotal Budget Activity 05: Auxiliaries, Craft, and Prior-Year Program Costs 2,436,082 -108,599 2,327,483 Grand Total Shipbuilding & Conversion, Navy, 2019/2023 21,871,437 2,071,551 23,942,988 Financing APPROPRIATION, P.L. 115-245 (Base) 21,871,437 2,071,551 23,942,988 **TOTAL FINANCING - FY 2019 PROGRAM** 21,871,437 2,071,551 23,942,988

Footnotes:

- 1 / One of the congressional reports specifically provided funds for this item using the phrases "only for" or "only to," or the item appears in one of the project level tables. Congressional prior approval is required before decreasing funds on this program.
- 2 / This effort was specifically reduced by one or more of the congressional committees. Below Threshold Reprogramming (BTR) authority cannot be used to restore specific congressional reductions.

For Procurement, the Below Threshold Reprogramming limitation is \$20 million or 20%, whichever is less, for each budget line item.

(Dollars in Thousands)

2019

Appropriation Account Title: Fiscal Year Program:

| | | Line Item | Congre | ase Presented to ss in Printed tification | | Changes Prior to ressional Action | _ | es Reflecting onal Action/Intent | Congression | Base Reflecting onal/Presidential Action |
|----------|-------------------|--|---------------|---|---------------|-----------------------------------|---------------|-------------------------------------|---------------|--|
| | | a | Quantity b | Amount c | Quantity d | Amount e | Quantity f | Amount g | Quantity h | Amount i |
| Budget A | ctivity 01: Ships | Support Equipment | | | - | | | | | |
| 01 | | Surface Power Equipment | | 19,700 | | | | -504 | | 19,196 |
| | | FY 2019 Appropriated Base | | 19,700 | | | | | | |
| | 2 / | Gas turbine digital fuel control shipsets early to need | | | | | | (-504) | | |
| 01 | | Surface Combatant HM&E | | 23,495 | | | | | | 23,495 |
| | | FY 2019 Appropriated Base | | 23,495 | | | | | | |
| 01 | | Other Navigation Equipment | | 63,330 | | | | -2,500 | | 60,830 |
| | | FY 2019 Appropriated Base | | 63,330 | | | | | | |
| | 2 / | Production engineering excess growth | | | | | | (-2,500) | | |
| 01 | | Sub Periscope, Imaging and Supt Equip Prog | | 178,421 | | | | -1,800 | | 176,621 |
| | | FY 2019 Appropriated Base | | 178,421 | | | | | | |
| | 2 / | Periscope interim contractor support previously funded | | | | | | (-900) | | |
| | 2 / | AN/BLQ-10V NRE previously funded | | | | | | (-900) | | |
| 01 | | DDG Mod | | 487,999 | | | | -25,091 | | 462,908 |
| | | FY 2019 Appropriated Base | | 487,999 | | | | | | |
| | 2 / | AWS upgrade installation excess growth | | | | | | (-3,790) | | |
| | 2 / | IVCS upgrade installation excess to growth | | | | | | (-2,122) | | |
| | 2 / | AN/SPA-25H installation excess growth | | | | | | (-679) | | |
| | 2 / | Aegis modernization testing insufficient budget justification | | | | | | (-9,500) | | |
| | 2 / | Combat system ship qualification trials insufficient budget justification | | | | | | (-9,000) | | |
| 01 | | Firefighting Equipment | | 28,143 | | | | | | 28,143 |
| | | FY 2019 Appropriated Base | | 28,143 | | | | | | |
| 01 | | Command and Control Switchboard | | 2,248 | | | | | | 2,248 |
| | | FY 2019 Appropriated Base | | 2,248 | | | | | | |
| 01 | | LHA/LHD Midlife | | 37,694 | | | | -5,341 | | 32,353 |
| | | FY 2019 Appropriated Base | | 37,694 | | | | | | |
| | 2 / | Damage control and ballast control unjustified request | | | | | | (-2,632) | | |
| | 2 / | Propulsion and auxiliary control system engineering services unjustified request | | | | | | (-2,709) | | |
| 01 | | Pollution Control Equipment | | 20,883 | | | | | | 20,883 |
| | | FY 2019 Appropriated Base | | 20,883 | | | | | | |
| 01 | | Submarine Support Equipment | | 37,155 | | | | | | 37,155 |
| | | FY 2019 Appropriated Base | | 37,155 | | | | | | |
| 01 | | Virginia Class Support Equipment | | 66,328 | | | | | | 66,328 |
| | | FY 2019 Appropriated Base | | 66,328 | | | | | | |
| 01 | | LCS Class Support Equipment | | 47,241 | | | | | | 47,241 |
| | | FY 2019 Appropriated Base | | 47,241 | | | | | | |

(Dollars in Thousands)

2019

Appropriation Account Title: Fiscal Year Program:

| | | Line Item | Congres | se Presented to s in Printed ification | | Changes Prior to ressional Action | _ | es Reflecting enal Action/Intent | Congression | Base Reflecting onal/Presidential Action |
|------------|-----|--|---------------|--|---------------|-----------------------------------|---------------|-------------------------------------|---------------|--|
| | | a | Quantity b | Amount c | Quantity d | Amount e | Quantity f | Amount | Quantity h | Amount |
| 01 | | Submarine Batteries | | 27,987 | - T | | i i | -3,527 | | 24,460 |
| | | FY 2019 Appropriated Base | | 27,987 | | | | | | |
| | 2 / | Los Angeles class unit cost growth | | | | | | (-704) | | |
| | 2 / | Ohio class unit cost growth | | | | | | (-1,604) | | |
| | 2 / | Virginia class unit cost growth | | | | | | (-1,219) | | |
| 01 | | LPD Class Support Equipment | | 65,033 | | | | -3,007 | | 62,026 |
| | | FY 2019 Appropriated Base | | 65,033 | | | | | | |
| | 2 / | HW/SW obsolescence excess installation | | | | | | (-3,007) | | |
| 01 | | DDG 1000 Class Support Equipment | | 89,700 | | | | -32,000 | | 57,700 |
| | | FY 2019 Appropriated Base | | 89,700 | | | | • | | |
| | 2 / | DDG 1002 data center early to need | | | | | | (-32,000) | | |
| 01 | | Strategic Platform Support Equip | | 22,254 | | | | , , , | | 22,254 |
| | | FY 2019 Appropriated Base | | 22,254 | | | | | | , |
| 01 | | DSSP Equipment | | 3,629 | | | | | | 3,629 |
| | | FY 2019 Appropriated Base | | 3,629 | | | | | | -,- |
| 01 | | CG Modernization | | 276,446 | | | | -7,937 | | 268,509 |
| | | FY 2019 Appropriated Base | | 276,446 | | | | , | | , |
| | 2 / | Installation/DSA/AIT previously funded | | -, - | | | | (-2,746) | | |
| | 2 / | • • • | | | | | | (-5,191) | | |
| 01 | | LCAC | | 3,709 | | | | (=, : = :) | | 3,709 |
| | | FY 2019 Appropriated Base | | 3,709 | | | | | | -, |
| 01 | | Underwater EOD Programs | | 88,007 | | | | -5,807 | | 82,200 |
| • | | FY 2019 Appropriated Base | | 78,807 | | | | 5,551 | | 0_,_00 |
| | 2 / | Open water transport system early to need | | . 0,001 | | | | (-5,807) | | |
| | | FY 2019 OCO (Title IX) | | 9,200 | | | | (=,===) | | |
| 01 | | Items Less Than \$5 Million | | 126,865 | | | | -3,180 | | 123,685 |
| • | | FY 2019 Appropriated Base | | 126,865 | | | | 0,.00 | | .20,000 |
| | 2 / | LSD boat davit installation cost carryover | | 120,000 | | | | (-1,443) | | |
| | 2 / | • | | | | | | (-1,737) | | |
| 01 | _ , | Chemical Warfare Detectors | | 2,966 | | | | (1,707) | | 2,966 |
| 01 | | FY 2019 Appropriated Base | | 2,966 | | | | | | 2,300 |
| 01 | | Submarine Life Support System | | 11,968 | | | | -5,044 | | 6,924 |
| 01 | | FY 2019 Appropriated Base | | 11,968 | | | | -5,044 | | 0,324 |
| | 2 / | Low pressure electrolyzer early to need | | 11,300 | | | | (-5,044) | | |
| 01 | 21 | Reactor Power Units | | 346,325 | | | | (-3,044) | | 346,325 |
| 3 1 | | | | 346,325 346,325 | | | | | | 340,323 |
| 01 | | FY 2019 Appropriated Base | | • | | | | | | 407.003 |
| UI | | Reactor Components | | 497,063 | | | | | | 497,063 |
| 04 | | FY 2019 Appropriated Base | | 497,063 | | | | | | 40.700 |
| 01 | | Diving and Salvage Equipment FY 2019 Appropriated Base | | 10,706 10,706 | | | | | | 10,706 |

(Dollars in Thousands)

2019

Appropriation Account Title: Fiscal Year Program:

| | | Line Item | Congres | se Presented to is in Printed ification | | hanges Prior to essional Action | | es Reflecting nal Action/Intent | Congression | ase Reflecting nal/Presidential ction |
|--------------|-----------------|--|---------------|---|---------------|------------------------------------|---------------|------------------------------------|---------------|---|
| | | a | Quantity b | Amount c | Quantity d | Amount e | Quantity f | Amount q | Quantity h | Amount i |
| 01 | | Standard Boats | ~ | 68,831 | - | | | 9 | | 68,83 |
| | | FY 2019 Appropriated Base | | 49,771 | | | | | | |
| | | FY 2019 OCO (Title IX) | | 19,060 | | | | | | |
| 01 | | Operating Forces Ipe | | 225,181 | | | | 72,000 | | 297,18° |
| | | FY 2019 Appropriated Base | | 225,181 | | | | | | |
| | 1 / | Program increase - shipyard investment acceleration | | | | | | (75,000) | | |
| | 2 / | Navy maritime maintenance enterprise solution technical refresh unjustified growth | | | | | | (-3,000) | | |
| 01 | | LCS Common Mission Modules Equipment | | 46,732 | | | | -13,495 | | 33,23 |
| | | FY 2019 Appropriated Base | | 46,732 | | | | | | |
| | 2 / | EMM AN/SQS=62 training equipment unjustified request | | | | | | (-4,509) | | |
| | 2 / | EMM mission package computing environment ahead of need | | | | | | (-8,986) | | |
| 01 | | LCS MCM Mission Modules | | 124,147 | | | | -25,246 | | 98,90 ⁻ |
| | | FY 2019 Appropriated Base | | 124,147 | | | | | | |
| | 2 / | MCM USV early to need | | | | | | (-17,480) | | |
| | 2 / | AMNS unit cost growth | | | | | | (-3,026) | | |
| | 2 / | Knifefish unit cost growth | | | | | | (-4,740) | | |
| 01 | | LCS ASW Mission Modules | | 57,294 | | | | -57,294 | | |
| | | FY 2019 Appropriated Base | | 57,294 | | | | | | |
| | 2 / | ASW mission modules ahead of need | | | | | | (-57,294) | | |
| 01 | | LCS SUW Mission Modules | | 26,006 | | | | -12,981 | | 13,02 |
| | | FY 2019 Appropriated Base | | 26,006 | | | | | | |
| | 2 / | Gun module excess production engineering support | | | | | | (-1,040) | | |
| | 2 / | Surface-to-surface missile module excess to need | | | | | | (-11,941) | | |
| 01 | | LCS In-Service Modernization | | 70,526 | | | | -8,000 | | 62,52 |
| | | FY 2019 Appropriated Base | | 70,526 | | | | | | |
| | 2 / | Combat systems modernization unjustified request | | | | | | (-8,000) | | |
| 01 | | LSD Midlife & Modernization | | 4,784 | | | | | | 4,78 |
| | | FY 2019 Appropriated Base | | 4,784 | | | | | | |
| Subtotal Bud | dget Activity 0 | 1: Ships Support Equipment | | 3,208,796 | | | | -140,754 | | 3,068,04 |

(Dollars in Thousands)

Appropriation Account Title: Fiscal Year Program:

Other Procurement, Navy, 2019/2021 (1810N)

| | | Line Item | Congre | ase Presented to ss in Printed tification | | changes Prior to ressional Action | _ | es Reflecting onal Action/Intent | Congression | Base Reflecting onal/Presidential Action |
|---------------|-------------|--|---------------|---|---------------|--------------------------------------|---------------|-------------------------------------|---------------|--|
| | | а | Quantity b | Amount c | Quantity d | Amount e | Quantity f | Amount g | Quantity h | Amount i |
| Budget Activi | ty 02: Comm | unications and Electronics Equipment | | | | - | | Ĭ | | |
| 02 | | SPQ-9B Radar | | 20,309 | | | | -1,130 | | 19,179 |
| | | FY 2019 Appropriated Base | | 20,309 | | | | | | |
| | 2 / | Installation funding early to need | | | | | | (-1,130) | | |
| 02 | | AN/SQQ-89 Surf ASW Combat System | | 115,459 | | | | -1,115 | | 114,34 |
| | | FY 2019 Appropriated Base | | 115,459 | | | | | | |
| | 2 / | Installation cost growth | | | | | | (-1,115) | | |
| 02 | | SSN Acoustic Equipment | | 318,189 | | | | 10,469 | | 328,65 |
| | | FY 2019 Appropriated Base | | 318,189 | | | | | | |
| | 1 / | 3 | | | | | | (14,000) | | |
| | 2 / | Towed systems refurbishment previously funded | | | | | | (-3,531) | | |
| 02 | | Undersea Warfare Support Equipment | | 10,134 | | | | | | 10,13 |
| | | FY 2019 Appropriated Base | | 10,134 | | | | | | |
| 02 | | Submarine Acoustic Warfare System | | 23,815 | | | | -2,200 | | 21,61 |
| | | FY 2019 Appropriated Base | | 23,815 | | | | | | |
| | 2 / | NRE excess growth | | | | | | (-2,200) | | |
| 02 | | SSTD | | 11,277 | | | | -6,500 | | 4,77 |
| | | FY 2019 Appropriated Base | | 11,277 | | | | | | |
| | 2 / | AN/SLQ-25E delay | | | | | | (-6,500) | | |
| 02 | | Fixed Surveillance System | | 294,730 | | | | | | 294,73 |
| | | FY 2019 Appropriated Base | | 237,780 | | | | | | |
| | | FY 2019 OCO (Title IX) | | 56,950 | | | | | | |
| 02 | | SURTASS | | 57,872 | | | | | | 57,87 |
| | | FY 2019 Appropriated Base | | 57,872 | | | | | | |
| 02 | | AN/SLQ-32 | | 420,344 | | | | -54,197 | | 366,14 |
| | | FY 2019 Appropriated Base | | 420,344 | | | | | | |
| | 2 / | 3 | | | | | | (-3,487) | | |
| | 2 / | 3 | | | | | | (-14,671) | | |
| | 2 / | Block 3 excess systems | | | | | | (-30,188) | | |
| | 2 / | 3 | | | | | | (-5,851) | | |
| 02 | | Shipboard IW Exploit | | 220,883 | | | | -2,780 | | 218,10 |
| | 0.1 | FY 2019 Appropriated Base | | 220,883 | | | | (0.700) | | |
| | 2 / | <u> </u> | | | | | | (-2,780) | | |
| 02 | | Automated Identification System (AIS) | | 4,028 | | | | | | 4,02 |
| 00 | | FY 2019 Appropriated Base | | 4,028 | | | | 5.65- | | 20.5= |
| 02 | | Cooperative Engagement Capability | | 44,173 | | | | -5,097 | | 39,07 |
| | 2 / | FY 2019 Appropriated Base | | 44,173 | | | | (404) | | |
| | 2 / | Signal data processors backfits and installation unjustified request | | | | | | (-421) | | |
| | 2 / | • | | | | | ĺ | (-4,676) | | |

(Dollars in Thousands)

Appropriation Account Title: Fiscal Year Program:

| | | Line Item | Congre | ase Presented to ss in Printed tification | | Changes Prior to ressional Action | | es Reflecting onal Action/Intent | Congressio | Base Reflecting onal/Presidential Action |
|----|-----|--|---------------|---|---------------|-----------------------------------|---------------|-------------------------------------|---------------|--|
| | | a | Quantity b | Amount c | Quantity d | Amount e | Quantity f | Amount q | Quantity h | Amount i |
| 02 | | Naval Tactical Command Support System (NTCSS) | | 10,991 | | | - | 3 | | 10,991 |
| | | FY 2019 Appropriated Base | | 10,991 | | | | | | |
| 02 | | ATDLS | | 34,526 | | | | -4,441 | | 30,08 |
| | | FY 2019 Appropriated Base | | 34,526 | | | | | | |
| | 2 / | LMMT ship installation cost growth | | | | | | (-1,090) | | |
| | 2 / | Technology refresh installation cost growth | | | | | | (-3,351) | | |
| 02 | | Navy Command and Control System (NCCS) | | 3,769 | | | | | | 3,769 |
| | | FY 2019 Appropriated Base | | 3,769 | | | | | | |
| 02 | | Minesweeping System Replacement | | 35,709 | | | | -3,342 | | 32,367 |
| | | FY 2019 Appropriated Base | | 35,709 | | | | | | |
| | 1 / | Program increase - EO/IR sensors for MCMs | | | | | | (5,000) | | |
| | 2 / | UISS training equipment contract award delay | | | | | | (-1,893) | | |
| | 2 / | MSF measurement system reductions not properly accounted | | | | | | (-4,079) | | |
| | 2 / | Knifefish unit cost growth | | | | | | (-2,370) | | |
| 02 | | Shallow Water MCM | | 8,616 | | | | | | 8,616 |
| | | FY 2019 Appropriated Base | | 8,616 | | | | | | |
| 02 | | Navstar GPS Receivers (SPACE) | | 10,703 | | | | | | 10,703 |
| | | FY 2019 Appropriated Base | | 10,703 | | | | | | |
| 02 | | American Forces Radio and TV Service | | 2,626 | | | | | | 2,626 |
| | | FY 2019 Appropriated Base | | 2,626 | | | | | | |
| 02 | | Strategic Platform Support Equip | | 9,467 | | | | | | 9,467 |
| | | FY 2019 Appropriated Base | | 9,467 | | | | | | |
| 02 | | Ashore ATC Equipment | | 70,849 | | | | | | 70,849 |
| | | FY 2019 Appropriated Base | | 70,849 | | | | | | |
| 02 | | Afloat ATC Equipment | | 47,890 | | | | | | 47,890 |
| | | FY 2019 Appropriated Base | | 47,890 | | | | | | |
| 02 | | ID Systems | | 26,163 | | | | -3,386 | | 22,777 |
| | | FY 2019 Appropriated Base | | 26,163 | | | | | | |
| | 2 / | Mark XII mode 5 support costs excess growth | | | | | | (-2,095) | | |
| | 2 / | Mark II mode 5 installation cost excess growth | | | | | | (-1,291) | | |
| 02 | | Joint Precision Approach And Landing System | | 38,094 | | | | | | 38,094 |
| | | FY 2019 Appropriated Base | | 38,094 | | | | | | |
| 02 | | Naval Mission Planning Systems | | 11,966 | | | | | | 11,966 |
| | | FY 2019 Appropriated Base | | 11,966 | | | | | | |
| 02 | | Tactical/Mobile C4I Systems | | 42,010 | | | | | | 42,010 |
| | | FY 2019 Appropriated Base | | 42,010 | | | | | | |
| 02 | | DCGS-N | | 12,896 | | | | -2,677 | | 10,219 |
| | | FY 2019 Appropriated Base | | 12,896 | | | | | | • |
| | 2 / | · · · | | | | | | (-2,677) | | |

(Dollars in Thousands)

2019

Appropriation Account Title: Fiscal Year Program:

| | | Line Item | Congre | ase Presented to ss in Printed tification | | Changes Prior to ressional Action | _ | es Reflecting nal Action/Intent | Congressio | Base Reflecting anal/Presidential Action |
|----|-----|---|---------------|---|---------------|-----------------------------------|---------------|------------------------------------|---------------|--|
| | | a | Quantity b | Amount c | Quantity d | Amount e | Quantity f | Amount q | Quantity h | Amount |
| 02 | | CANES | | 423,027 | u | <u> </u> | | -18,136 | | 404,891 |
| | | FY 2019 Appropriated Base | | 423,027 | | | | · | | |
| | 2 / | CANES afloat kit prior year carryover | | | | | | (-10,274) | | |
| | 2 / | Installations previously funded | | | | | | (-7,862) | | |
| 02 | | RADIAC | | 8,175 | | | | | | 8,175 |
| | | FY 2019 Appropriated Base | | 8,175 | | | | | | |
| 02 | | CANES-Intell | | 54,465 | | | | -1,000 | | 53,465 |
| | | FY 2019 Appropriated Base | | 54,465 | | | | · | | |
| | 2 / | Installation previously funded | | | | | | (-1,000) | | |
| 02 | | GPETE | | 5,985 | | | | | | 5,985 |
| | | FY 2019 Appropriated Base | | 5,985 | | | | | | |
| 02 | | MASF | | 5,413 | | | | | | 5,413 |
| | | FY 2019 Appropriated Base | | 5,413 | | | | | | |
| 02 | | Integ Combat System Test Facility | | 6,251 | | | | | | 6,251 |
| | | FY 2019 Appropriated Base | | 6,251 | | | | | | |
| 02 | | EMI Control Instrumentation | | 4,183 | | | | | | 4,183 |
| | | FY 2019 Appropriated Base | | 4,183 | | | | | | |
| 02 | | Items Less Than \$5 Million | | 148,350 | | | | -8,258 | | 140,092 |
| | | FY 2019 Appropriated Base | | 148,350 | | | | · | | |
| | 2 / | DBR ECPs previously funded | | | | | | (-2,016) | | |
| | 2 / | Next generation surface ship radar installation early to need | | | | | | (-6,242) | | |
| 02 | | Shipboard Tactical Communications | | 45,450 | | | | | | 45,450 |
| | | FY 2019 Appropriated Base | | 45,450 | | | | | | |
| 02 | | Ship Communications Automation | | 105,087 | | | | | | 105,087 |
| | | FY 2019 Appropriated Base | | 105,087 | | | | | | |
| 02 | | Communications Items Under \$5M | | 41,123 | | | | -2,042 | | 39,081 |
| | | FY 2019 Appropriated Base | | 41,123 | | | | · | | |
| | 2 / | BFTN system unit cost growth | | | | | | (-520) | | |
| | 2 / | BFTN DSA unjustified request | | | | | | (-1,522) | | |
| 02 | | Submarine Broadcast Support | | 30,897 | | | | -5,014 | | 25,883 |
| | | FY 2019 Appropriated Base | | 30,897 | | | | | | • |
| | 2 / | LBUCS receive procurement and installations previously | | | | | | (-1,014) | | |
| | | funded | | | | | | , , | | |
| | 2 / | TACOMO NRE unjustified request | | | | | | (-4,000) | | |
| 02 | | Submarine Communication Equipment | | 78,580 | | | | | | 78,580 |
| | | FY 2019 Appropriated Base | | 78,580 | | | | | | |

(Dollars in Thousands)

Appropriation Account Title: Fiscal Year Program:

Other Procurement, Navy, 2019/2021 (1810N)

| | Line Item | | Congres | se Presented to ss in Printed ification | Approved Changes Prior to Final Congressional Action | | Changes Reflecting Congressional Action/Intent | | Program Base Reflecting Congressional/Presidentia Action | |
|-------------|----------------|---|---------------|---|--|-------------|---|----------|--|-----------|
| | | a | Quantity b | Amount c | Quantity d | Amount e | Quantity f | Amount | Quantity h | Amount |
| 02 | | Satellite Communications Systems | | 44,405 | | | · | -2,503 | | 41,902 |
| | | FY 2019 Appropriated Base | | 41,205 | | | | | | |
| | 2 / | Commercial broadband satellite program afloat installation cost excess growth | | | | | | (-1,003) | | |
| | 2 / | , , , , , , , , , , , , , , , , , , , | | | | | | (-1,500) | | |
| | | FY 2019 OCO (Title IX) | | 3,200 | | | | 4 ==== | | |
| 02 | | Navy Multiband Terminal (NMT) | | 113,885 | | | | -4,500 | | 109,385 |
| | 2 / | FY 2019 Appropriated Base | | 113,885 | | | | (4 500) | | |
| 00 | 2 / | 3 | | 4 000 | | | | (-4,500) | | 4.000 |
| 02 | | Joint Communications Support Element (JCSE) | | 4,292 | | | | | | 4,292 |
| 02 | | FY 2019 Appropriated Base | | 4,292 153,526 | | | | 4 600 | | 151,828 |
| 02 | | Info Systems Security Program (ISSP) FY 2019 Appropriated Base | | 153,526 | | | | -1,698 | | 151,626 |
| | 2 / | Computer network defense increment 2 ashore installation | | 153,520 | | | | (-1,698) | | |
| | 21 | cost excess growth | | | | | | (-1,090) | | |
| | 3 / | <u> </u> | | | | | | | | |
| 02 | | MIO Intel Exploitation Team | | 951 | | | | | | 951 |
| | | FY 2019 Appropriated Base | | 951 | | | | | | |
| 02 | | Cryptologic Communications Equip | | 16,209 | | | | 2,800 | | 19,009 |
| | | FY 2019 Appropriated Base | | 14,209 | | | | , | | -, |
| | 1 / | Program increase - SOUTHCOM ISR requirements | | , | | | | (2,800) | | |
| | 3 / | Cyberspace Activities FY19 | | | | | | , , | | |
| | | FY 2019 OCO (Title IX) | | 2,000 | | | | | | |
| 02 | | Coast Guard Equipment | | 40,713 | | | | | | 40,713 |
| | | FY 2019 Appropriated Base | | 40,713 | | | | | | • |
| ubtotal Bud | get Activity 0 | 2: Communications and Electronics Equipment | | 3,238,455 | | | | -116,747 | | 3,121,708 |

(Dollars in Thousands)

Appropriation Account Title: Fiscal Year Program:

| | Line Item | Congres | se Presented to ss in Printed ification | | Changes Prior to ressional Action | | es Reflecting onal Action/Intent | Congressio | ase Reflecting nal/Presidential ction |
|-----------------|---|---------------|---|---------------|-----------------------------------|---------------|-------------------------------------|---------------|---|
| | a | Quantity b | Amount c | Quantity d | Amount e | Quantity f | Amount a | Quantity h | Amount i |
| Budget Activity | 03: Aviation Support Equipment | | | - | | - | <u> </u> | | |
| 03 | Sonobuoys - All Types | | 199,047 | | | | 38,300 | | 237,34 |
| | FY 2019 Appropriated Base | | 177,891 | | | | | | |
| | 1 / Program increase | | | | | | (38,300) | | |
| | FY 2019 OCO (Title IX) | | 21,156 | | | | | | |
| 03 | Weapons Range Support Equipment | | 93,864 | | | | | | 93,86 |
| | FY 2019 Appropriated Base | | 93,864 | | | | | | |
| 03 | Aircraft Support Equipment | | 111,724 | | | | -5,781 | | 105,94 |
| | FY 2019 Appropriated Base | | 111,724 | | | | | | |
| | 2 / Air launch and recovery equipment previously funded | | | | | | (-1,977) | | |
| | 2 / LAMPS MK II installation cost excess growth | | | | | | (-3,804) | | |
| 03 | Advanced Arresting Gear (AAG) | | 11,054 | | | | | | 11,05 |
| | FY 2019 Appropriated Base | | 11,054 | | | | | | |
| 03 | Meteorological Equipment | | 21,072 | | | | | | 21,07 |
| | FY 2019 Appropriated Base | | 21,072 | | | | | | |
| 03 | DCRS/DPL | | 656 | | | | | | 65 |
| | FY 2019 Appropriated Base | | 656 | | | | | | |
| 03 | Airborne Mine Countermeasures | | 11,299 | | | | | | 11,29 |
| | FY 2019 Appropriated Base | | 11,299 | | | | | | |
| 03 | Lamps Equipment | | 594 | | | | | | 59 |
| | FY 2019 Appropriated Base | | 594 | | | | | | |
| 03 | Aviation Support Equipment | | 39,374 | | | | -1,500 | | 37,87 |
| | FY 2019 Appropriated Base | | 39,374 | | | | | | |
| | 2 / Unit cost growth | | | | | | (-1,500) | | |
| 03 | UMCS-Unman Carrier Aviation(UCA)Mission Cntrl | | 35,405 | | | | -17,386 | | 18,01 |
| | FY 2019 Appropriated Base | | 35,405 | | | | | | |
| | 2 / Mission system NRE unjustified request | | | | | | (-2,596) | | |
| | 2 / Production engineering support excess growth | | | | | | (-7,564) | | |
| | 2 / MD-5A procurement ahead of need | | | | | | (-3,742) | | |
| | 2 / Ship change document ahead of need | | | | | | (-3,484) | | |
| Cubtatal Dudaa | t Activity 03: Aviation Support Equipment | | 524,089 | | | | 13,633 | | 537,72 |

(Dollars in Thousands)

Appropriation Account Title: Fiscal Year Program:

| | | Line Item | Congres | se Presented to ss in Printed ification | | Changes Prior to ressional Action | _ | es Reflecting onal Action/Intent | Congression | Base Reflecting onal/Presidential Action |
|--------------|----------------|--|---------------|---|---------------|-----------------------------------|---------------|-------------------------------------|---------------|--|
| | | a | Quantity b | Amount c | Quantity d | Amount e | Quantity f | Amount q | Quantity h | Amount i |
| Budget Activ | ity 04: Ordnaı | nce Support Equipment | | - | | | | | | |
| 04 | | Ship Gun Systems Equipment | | 5,337 | | | | | | 5,33 |
| | | FY 2019 Appropriated Base | | 5,337 | | | | | | |
| 04 | | Ship Missile Support Equipment | | 213,090 | | | | -12,972 | | 200,118 |
| | | FY 2019 Appropriated Base | | 213,090 | | | | | | |
| | 2 / | Nuke decoys unit cost growth | | | | | | (-1,953) | | |
| | 2 / | ESSM missile launcher upgrade unjustified funding | | | | | | (-4,619) | | |
| | 2 / | RAM ORDALTs for block 2B ahead of need | | | | | | (-6,400) | | |
| 04 | | Tomahawk Support Equipment | | 92,890 | | | | -6,845 | | 86,04 |
| | | FY 2019 Appropriated Base | | 92,890 | | | | , | | , |
| | 2 / | ••• | | , | | | | (-6,845) | | |
| | | growth | | | | | | , | | |
| 04 | | Strategic Missile Systems Equip | | 271,817 | | | | -15,000 | | 256,81 |
| | | FY 2019 Appropriated Base | | 271,817 | | | | | | |
| | 2 / | SSI increment 15 excess growth | | • | | | | (-15,000) | | |
| 04 | | SSN Combat Control Systems | | 129,501 | | | | -3,598 | | 125,90 |
| | | FY 2019 Appropriated Base | | 129,501 | | | | , | | , |
| | 2 / | •• • | | -, | | | | (-3,598) | | |
| 04 | | ASW Support Equipment | | 19,436 | | | | , , | | 19,43 |
| | | FY 2019 Appropriated Base | | 19,436 | | | | | | 10,10 |
| 04 | | Explosive Ordnance Disposal Equip | | 47,838 | | | | -6,000 | | 41,83 |
| • | | FY 2019 Appropriated Base | | 14,258 | | | | 0,000 | | , |
| | | FY 2019 OCO (Title IX) | | 33,580 | | | | | | |
| | 2/ | JCREW CUAS unit cost growth | | 00,000 | | | | (-6,000) | | |
| 04 | 2 / | Items Less Than \$5 Million | | 5,378 | | | | (5,500) | | 5,37 |
| • • | | FY 2019 Appropriated Base | | 5,378 | | | | | | 3,37 |
| 04 | | Submarine Training Device Mods | | 65,543 | | | | -8,709 | | 56,83 |
| - | | FY 2019 Appropriated Base | | 65,543 | | | | -0,709 | | 30,03 |
| | 2 / | VA SMTT new normal unjustified request | | 05,545 | | | | (-8,709) | | |
| 04 | 21 | Surface Training Equipment | | 230,425 | | | | -2,634 | | 227,79 |
| U-T | | FY 2019 Appropriated Base | | 230,425 | | | | -2,034 | | 221,19 |
| | 2 / | BFTT upgrade kits installation funding ahead of need | | 230,423 | | | | (-2,634) | | |
| | 2 / | Di i i upgrade kits installation funding affeat of fieed | - | | | | | (-2,034) | | |
| Subtotal Bud | get Activity 0 | 4: Ordnance Support Equipment | | 1,081,255 | | | | -55,758 | | 1,025,497 |

(Dollars in Thousands)

Appropriation Account Title: Fiscal Year Program:

Other Procurement, Navy, 2019/2021 (1810N) 2019

| | | | | 1 | | ī | | ī | |
|------------------------|---|---------------|---|---------------|---------------------------------------|---------------|-------------------------------------|---------------|--|
| | Line Item | Congre | ase Presented to ss in Printed tification | | Changes Prior to pressional Action | _ | es Reflecting onal Action/Intent | Congressi | Base Reflecting onal/Presidential Action |
| | a | Quantity b | Amount c | Quantity d | Amount e | Quantity f | Amount g | Quantity h | Amount i |
| Budget Activity | 05: Civil Engineering Support Equipment | | | | | | Ĭ | | |
| 05 | Passenger Carrying Vehicles | | 5,037 | | | | | | 5,037 |
| | FY 2019 Appropriated Base | | 4,867 | | | | | | |
| | FY 2019 OCO (Title IX) | | 170 | | | | | | |
| 05 | General Purpose Trucks | | 3,074 | | | | | | 3,074 |
| | FY 2019 Appropriated Base | | 2,674 | | | | | | |
| | FY 2019 OCO (Title IX) | | 400 | | | | | | |
| 05 | Construction & Maintenance Equip | | 20,994 | | | | | | 20,994 |
| | FY 2019 Appropriated Base | | 20,994 | | | | | | |
| 05 | Fire Fighting Equipment | | 17,959 | | | | | | 17,959 |
| | FY 2019 Appropriated Base | | 17,189 | | | | | | |
| | FY 2019 OCO (Title IX) | | 770 | | | | | | |
| 05 | Tactical Vehicles | | 27,214 | | | | | | 27,214 |
| | FY 2019 Appropriated Base | | 19,916 | | | | | | · |
| | FY 2019 OCO (Title IX) | | 7,298 | | | | | | |
| 05 | Amphibious Equipment | | 7,400 | | | | -1,224 | | 6,176 |
| | FY 2019 Appropriated Base | | 7,400 | | | | | | |
| | 2 / INLS modules unit cost growth | | | | | | (-1,224) | | |
| 05 | Pollution Control Equipment | | 2,713 | | | | | | 2,713 |
| | FY 2019 Appropriated Base | | 2,713 | | | | | | |
| 05 | Items Under \$5 Million | | 35,540 | | | | | | 35,540 |
| | FY 2019 Appropriated Base | | 35,540 | | | | | | |
| 05 | Physical Security Vehicles | | 1,155 | | | | | | 1,155 |
| | FY 2019 Appropriated Base | | 1,155 | | | | | | |
| Subtotal Budge | et Activity 05: Civil Engineering Support Equipment | | 121,086 | | | | -1,224 | | 119,862 |
| Budget Activity | 06: Supply Support Equipment | | | | | | | | |
| 06 | Supply Equipment | | 18,786 | | | | -1,400 | | 17,386 |
| | FY 2019 Appropriated Base | | 18,786 | | | | | | · |
| | 2 / Collateral equipment unjustified growth | | , , , , , , , , , , , , , , , , , , , | | | | (-1,400) | | |
| 06 | First Destination Transportation | | 5,875 | | | | | | 5,875 |
| | FY 2019 Appropriated Base | | 5,375 | | | | | | |
| | FY 2019 OCO (Title IX) | | 500 | | | | | | |
| 06 | Special Purpose Supply Systems | | 580,371 | | | | | | 580,371 |
| | FY 2019 Appropriated Base | | 580,371 | | | | | | |
| Subtotal Budge | et Activity 06: Supply Support Equipment | | 605,032 | | | | -1,400 | | 603,632 |

N-42

(Dollars in Thousands)

Appropriation Account Title: Fiscal Year Program:

| | | Line Item | Congre | ase Presented to ss in Printed tification | | Changes Prior to ressional Action | _ | es Reflecting onal Action/Intent | Congression | Base Reflecting onal/Presidential Action |
|----------------|----------------|---|---------------|---|---------------|-----------------------------------|---------------|-------------------------------------|---------------|--|
| | | а | Quantity b | Amount c | Quantity d | Amount e | Quantity f | Amount g | Quantity h | Amount i |
| Budget Activit | ty 07: Persor | nnel and Command Support Equipment | | | | | | Ü | | |
| 07 | | Training Support Equipment | | 3,400 | | | | | | 3,40 |
| | | FY 2019 Appropriated Base | | 3,400 | | | | | | |
| 07 | | Training and Education Equipment | | 24,283 | | | | -3,600 | | 20,68 |
| | | FY 2019 Appropriated Base | | 24,283 | | | | | | |
| | 2 / | | | | | | | (-3,600) | | |
| 07 | | Command Support Equipment | | 66,681 | | | | -5,104 | | 61,57 |
| | | FY 2019 Appropriated Base | | 66,681 | | | | | | |
| | 2 / | Converged ERP excess growth | | | | | | (-2,028) | | |
| | | Navy personnel and pay ashore equipment excess growth | | | | | | (-3,076) | | |
| | 3 / | Cyberspace Activities FY19 | | | | | | | | |
| 07 | | Medical Support Equipment | | 9,852 | | | | 7,000 | | 16,85 |
| | | FY 2019 Appropriated Base | | 3,352 | | | | | | |
| | 1 / | Program increase - expeditionary medical faciltiies | | | | | | (7,000) | | |
| | | FY 2019 OCO (Title IX) | | 6,500 | | | | | | |
| 07 | | Naval MIP Support Equipment | | 1,984 | | | | | | 1,98 |
| | | FY 2019 Appropriated Base | | 1,984 | | | | | | |
| 07 | | Operating Forces Support Equipment | | 15,131 | | | | | | 15,13 |
| | | FY 2019 Appropriated Base | | 15,131 | | | | | | |
| 07 | | C4ISR Equipment | | 3,576 | | | | | | 3,57 |
| | | FY 2019 Appropriated Base | | 3,576 | | | | | | |
| 07 | | Environmental Support Equipment | | 34,102 | | | | | | 34,10 |
| | | FY 2019 Appropriated Base | | 31,902 | | | | | | |
| | | FY 2019 OCO (Title IX) | | 2,200 | | | | | | |
| 07 | | Physical Security Equipment | | 194,825 | | | | | | 194,82 |
| | | FY 2019 Appropriated Base | | 175,436 | | | | | | |
| | | FY 2019 OCO (Title IX) | | 19,389 | | | | | | |
| 07 | | Enterprise Information Technology | | 25,393 | | | | | | 25,39 |
| | | FY 2019 Appropriated Base | | 25,393 | | | | | | |
| 07 | | Next Generation Enterprise Service | | 96,269 | | | | | | 96,26 |
| | | FY 2019 Appropriated Base | | 96,269 | | | | | | |
| 07 | | Classified Programs | | 20,481 | | | | | | 20,48 |
| | | FY 2019 Appropriated Base | | 15,681 | | | | | | |
| | | FY 2019 OCO (Title IX) | | 4,800 | | | | | | |
| Subtotal Budg | net Activity 0 | 7: Personnel and Command Support Equipment | | 495,977 | | | | -1,704 | | 494,27 |

(Dollars in Thousands)

Appropriation Account Title: Fiscal Year Program:

Other Procurement, Navy, 2019/2021 (1810N) 2019

| Line Item | Congre | Congress in Printed | | Approved Changes Prior to Final Congressional Action | | Congressional Action/Intent | | Base Reflecting onal/Presidential Action |
|--|---------------|----------------------|---------------|--|---------------|--------------------------------|---------------|--|
| a | Quantity b | Amount c | Quantity d | Amount e | Quantity f | Amount q | Quantity h | Amount i |
| Budget Activity 08: Spares and Repair Parts 08 Spares and Repair Parts FY 2019 Appropriated Base 2 / Outfitting unjustified growth 2 / Hybrid electric drive spares program termination 3 / Cyberspace Activities FY19 | | 326,838 326,838 | | | | -19,263 (-18,792) (-471) | | 307,575 |
| Subtotal Budget Activity 08: Spares and Repair Parts | | 326,838 | | | | -19,263 | | 307,575 |
| Grand Total Other Procurement, Navy, 2019/2021 | | 9,601,528 | | | | -323,217 | | 9,278,311 |
| Financing APPROPRIATION, P.L. 115-245 (Base) APPROPRIATION, P.L. 115-245 (OCO) | | 9,414,355 187,173 | | | | -317,217 -6,000 | | 9,097,138 181,173 |
| TOTAL FINANCING - FY 2019 PROGRAM | | 9,601,528 | | | | -323,217 | | 9,278,311 |

Footnotes:

- 1 / One of the congressional reports specifically provided funds for this item using the phrases "only for" or "only to," or the item appears in one of the project level tables. Congressional prior approval is required before decreasing funds on this program.
- 2 / This effort was specifically reduced by one or more of the congressional committees. Below Threshold Reprogramming (BTR) authority cannot be used to restore specific congressional reductions.
- 3 / Funding was specifically appropriated "only for" the cyberspace activities program as defined by the PPAs that comprise the classified cyberspace activities information technology investment budget request for FY 2019. Prior approval reprogramming is required for all transfers or realignments of appropriated funds out of a PPA supporting the cyberspace activities program into any other PPA. Below Threshold Reprogramming (BTR) authority may be used only when funding is realigned among PPAs within the "cyberspace activities" program that are funded in the same appropriation. The BTR limitations applicable to the appropriation apply.

For Procurement, the Below Threshold Reprogramming limitation is \$20 million or 20%, whichever is less, for each budget line item.

(Dollars in Thousands)

Appropriation Account Title: Fiscal Year Program:

Procurement, Marine Corps, 2019/2021 (1109N) 2019

| | Line Item | Congres | se Presented to ss in Printed ification | | Changes Prior to ressional Action | _ | es Reflecting onal Action/Intent | Congression | Base Reflecting onal/Presidential Action |
|---------------|--|---------------|---|---------------|-----------------------------------|---------------|-------------------------------------|---------------|--|
| | а | Quantity b | Amount c | Quantity d | Amount e | Quantity f | Amount g | Quantity h | Amount i |
| Budget Activi | ity 02: Weapons and Combat Vehicles | | | | | | J | | |
| 02 | AAV7A1 PIP | | 156,249 | | | | -59,413 | | 96,836 |
| | FY 2019 Appropriated Base | | 156,249 | | | | | | |
| | 2 / Excess production to smooth ramp | | | | | | (-59,413) | | |
| 02 | Amphibious Combat Vehicle 1.1 | 30 | 167,478 | | | | | 30 | 167,478 |
| | FY 2019 Appropriated Base | 30 | 167,478 | | | | | | |
| 02 | LAV PIP | | 43,701 | | | | -7,049 | | 36,652 |
| | FY 2019 Appropriated Base | | 43,701 | | | | · | | · |
| | 2 / Excess kit procurement and ILS | | • | | | | (-7,049) | | |
| 02 | 155mm Lightweight Towed Howitzer | | 47,158 | | | | -10,000 | | 37,158 |
| | FY 2019 Appropriated Base | | 47,158 | | | | • | | • |
| | 2 / Unjustified budget request | | , | | | | (-10,000) | | |
| 02 | Artillery Weapons System | | 134,246 | | | | -3,265 | | 130,981 |
| | FY 2019 Appropriated Base | | 134,246 | | | | , | | , |
| | 2 / GMLRS unit cost discrepancy | | • | | | | (-1,995) | | |
| | 2 / RRPR unit cost discrepancy | | | | | | (-1,270) | | |
| 02 | Weapons and Combat Vehicles Under \$5 Million | | 40,687 | | | | , , | | 40,687 |
| | FY 2019 Appropriated Base | | 40,687 | | | | | | • |
| 02 | Modification Kits | | 22,904 | | | | | | 22,904 |
| | FY 2019 Appropriated Base | | 22,904 | | | | | | ,,,, |
| Subtotal Budç | get Activity 02: Weapons and Combat Vehicles | | 612,423 | | | | -79,727 | | 532,696 |
| Budget Activi | ity 03: Guided Missiles and Equipment | | | | | | | | |
| 03 | Ground Based Air Defense | | 18,334 | | | | | | 18,334 |
| | FY 2019 Appropriated Base | | 18,334 | | | | | | |
| 03 | Anti-Armor Missile-Javelin | 5 | 3,020 | | | | | 5 | 3,020 |
| | FY 2019 Appropriated Base | 5 | 3,020 | | | | | | |
| 03 | Family Anti-Armor Weapon Systems (FOAAWS) | | 13,760 | | | | | | 13,760 |
| | FY 2019 Appropriated Base | | 13,760 | | | | | | |
| 03 | Anti-Armor Missile-TOW | | 59,702 | | | | -8,470 | | 51,232 |
| | FY 2019 Appropriated Base | | 59,702 | | | | | | |
| | 2 / Unit cost growth | | | | | | (-8,470) | | |
| Subtotal Budg | get Activity 03: Guided Missiles and Equipment | | 94,816 | | | | -8,470 | | 86,346 |

(Dollars in Thousands)

Appropriation Account Title: Fiscal Year Program:

Procurement, Marine Corps, 2019/2021 (1109N)

2019

N-46

| Budget Activity 0- 04 04 04 | | a Inications and Electronics Equipment Common Aviation Command and Control System FY 2019 Appropriated Base MIDS previously funded Repair and Test Equipment | Quantity b | Amount c 35,467 | Quantity d | Amount e | Quantity f | Amount a | Quantity h | Amount |
|--------------------------------------|-----|--|---------------|-----------------------|---------------|--------------|---------------|----------------|---------------|---------------------|
| 04 | 2 / | Common Aviation Command and Control System FY 2019 Appropriated Base MIDS previously funded Repair and Test Equipment | | 35,467 | | - | - | | | . 1 |
| 04 | | FY 2019 Appropriated Base MIDS previously funded Repair and Test Equipment | | • | | | | | | |
| | | MIDS previously funded Repair and Test Equipment | | | | | | -2,880 | | 32,587 |
| | | Repair and Test Equipment | | 35,467 | | | | | | 1 |
| | 2 / | • | | | | | | (-2,880) | | 1 |
| 04 | 2 / | EV 2040 Appropriated Page | | 46,081 | | | | -425 | | 45,656 |
| 04 | 2 / | FY 2019 Appropriated Base | | 46,081 | | | | | | 1 |
| 04 | | General purpose tools and test systems previously funded | | | | | | (-425) | | 1 |
| | | Modification Kits | | 971 | | | | | | 971 |
| | | FY 2019 Appropriated Base | | 971 | | | | | | 1 |
| 04 | | Items Under \$5 Million (Comm & Elec) | | 69,203 | | | | -1,775 | | 67,428 |
| | | FY 2019 Appropriated Base | | 69,203 | | | | | | 1 |
| | 2 / | · · · | | , | | | | (-1,775) | | 1 |
| 04 | | Air Operations C2 Systems | | 14,269 | | | | | | 14,269 |
| | | FY 2019 Appropriated Base | | 14,269 | | | | | | 1 |
| 04 | | Radar Systems | | 6,694 | | | | | | 6,694 |
| | | FY 2019 Appropriated Base | | 6,694 | | | | | | , I |
| 04 | | Ground/Air Task Oriented Radar (G/ATOR) | 6 | 224,969 | | | | -4,553 | 6 | 220,416 |
| | | FY 2019 Appropriated Base | 6 | 224,969 | | | | , | | , I |
| | 2 / | SEPM excess growth | | , | | | | (-2,450) | | 1 |
| | 2 / | Logistics support excess growth | | | | | | (-2,103) | | 1 |
| 04 | | GCSS-MC | | 1,187 | | | | , , | | 1,187 |
| | | FY 2019 Appropriated Base | | 1,187 | | | | | | , - |
| 04 | | Fire Support System | | 65,772 | | | | -846 | | 64,926 |
| | | FY 2019 Appropriated Base | | 60,189 | | | | | | 1 |
| | 2 / | THS excess integration | | 33,.33 | | | | (-846) | | 1 |
| | | FY 2019 OCO (Title IX) | | 5,583 | | | | () | | 1 |
| 04 | | Intelligence Support Equipment | | 73,848 | | | | -880 | | 72,968 |
| • | | FY 2019 Appropriated Base | | 73,848 | | | | 000 | | 1 2,000 |
| | 2 / | • • • | | 70,010 | | | | (-880) | | 1 |
| 04 | | Unmanned Air Systems (Intel) | | 3,848 | | | | () | | 3,848 |
| 04 | | FY 2019 Appropriated Base | | 3,848 | | | | | | J |
| 04 | | DCGS-MC | | 16,081 | | | | | | 16,081 |
| 04 | | FY 2019 Appropriated Base | | 16,081 | | | | | | 10,001 |
| 04 | | Next Generation Enterprise Network (NGEN) | | 87,120 | | | | -5,000 | | 82,120 |
| ∵ ∓ | | FY 2019 Appropriated Base | | 87,120 | | | | -5,000 | | 02,120 I |
| | 2 / | End user devices tech refresh unit cost growth | | 01,120 | | | | (-5,000) | | İ |
| 04 | 21 | Common Computer Resources | | 68,914 | | | | -6,01 0 | | 62,904 |
| U-T | | FY 2019 Appropriated Base | | 68,914 | | | | -0,010 | | 02, 3 04 |
| | 2 / | Unjustified growth | | 00,914 | | | | (-6,010) | | I |
| | 4 / | Cyberspace Activities FY19 | | | | | | (-0,010) | | i |

(Dollars in Thousands)

Appropriation Account Title: Fiscal Year Program:

Procurement, Marine Corps, 2019/2021 (1109N)

| | | Line Item | Congres | Program Base Presented to Congress in Printed Justification | | Approved Changes Prior to Final Congressional Action | | Changes Reflecting Congressional Action/Intent | | Program Base Reflecting Congressional/Presidential Action | |
|----------------|---------------|--|----------|---|----------|--|----------|---|----------|---|--|
| | | а | Quantity | Amount | Quantity | Amount | Quantity | Amount | Quantity | Amount | |
| 04 | | Command Post Systems | b | с 124,838 | d | е | f | g -8,965 | h | 115,873 | |
| 04 | | FY 2019 Appropriated Base | | 124,838 | | | | -0,903 | | 113,073 | |
| | 2 / | JLTV B-kits unjustified request | | 124,030 | | | | (-8,965) | | | |
| 04 | 2 / | Radio Systems | | 279,680 | | | | -28,268 | | 251,412 | |
| 04 | | FY 2019 Appropriated Base | | 279,680 | | | | -20,200 | | 251,712 | |
| | 2 / | •• • | | 219,000 | | | | (-23,093) | | | |
| | | Line of sight ancillary components early to need | | | | | | (-5,175) | | | |
| 04 | 2 / | Comm Switching & Control Systems | | 36,649 | | | | - 5,474 | | 31,175 | |
| 04 | | FY 2019 Appropriated Base | | 36,649 | | | | -5,474 | | 31,173 | |
| | 2 / | ECP small form factor unjustified request | | 30,043 | | | | (-5,474) | | | |
| 04 | 2 / | Comm & Elec Infrastructure Support | | 83,971 | | | | -11,129 | | 72,842 | |
| 04 | | FY 2019 Appropriated Base | | 83,971 | | | | -11,123 | | 72,042 | |
| | 2 / | •• • | | 03,371 | | | | (-11,129) | | | |
| | 4 / | <u> </u> | | | | | | (11,123) | | | |
| 04 | . , | Classified Programs | | 3,626 | | | | | | 3,626 | |
| 04 | | FY 2019 Appropriated Base | | 5,747 | | | | | | 0,020 | |
| | | FY 2019 OCO (Title IX) | | -2,121 | | | | | | | |
| Subtotal Budg | et Activity 0 | 4: Communications and Electronics Equipment | | 1,243,188 | | | | -76,205 | | 1,166,983 | |
| Budget Activit | y 05: Suppo | rt Vehicles | | | | | | | | | |
| 05 | | Commercial Cargo Vehicles | | 25,441 | | | | -1,577 | | 23,864 | |
| | | FY 2019 Appropriated Base | | 25,441 | | | | | | | |
| | 2 / | Unarmored vehicles unit cost growth | | | | | | (-1,577) | | | |
| 05 | | Motor Transport Modifications | | 55,832 | | | | | | 55,832 | |
| | | FY 2019 Appropriated Base | | 11,392 | | | | | | | |
| | | FY 2019 OCO (Title IX) | | 44,440 | | | | | | | |
| 05 | | Joint Light Tactical Vehicle | | 607,011 | | | | -7,737 | | 599,274 | |
| | | FY 2019 Appropriated Base | | 607,011 | | | | | | | |
| | 2 / | Unit cost growth | | | | | | (-7,737) | | | |
| 05 | | Family of Tactical Trailers | | 2,393 | | | | | | 2,393 | |
| | | FY 2019 Appropriated Base | | 2,393 | | | | | | | |
| 05 | | Trailers | | 6,540 | | | | -6,540 | | | |
| | | FY 2019 Appropriated Base | | 6,540 | | | | | | | |
| | 2 / | Unjustified request | | | | | | (-6,540) | | | |
| Subtotal Budg | et Activity 0 | 5: Support Vehicles | | 697,217 | | | | -15,854 | | 681,363 | |

(Dollars in Thousands)

Appropriation Account Title: Fiscal Year Program:

Procurement, Marine Corps, 2019/2021 (1109N) 2019

| | Line Item | Congres | se Presented to ss in Printed ification | | Approved Changes Prior to Final Congressional Action | | Changes Reflecting Congressional Action/Intent | | Program Base Reflecting Congressional/Presidential Action | |
|---------------|--|----------|---|---------------|--|---------------|---|---------------|---|--|
| | a | Quantity | Amount c | Quantity d | Amount e | Quantity f | Amount g | Quantity h | Amount | |
| Budget Activi | ity 06: Engineer and Other Equipment | | | | | | <u> </u> | | | |
| 06 | Environmental Control Equip Assort | | 496 | | | | | | 496 | |
| | FY 2019 Appropriated Base | | 496 | | | | | | | |
| 06 | Tactical Fuel Systems | | 54 | | | | | | 54 | |
| | FY 2019 Appropriated Base | | 54 | | | | | | | |
| 06 | Power Equipment Assorted | | 21,062 | | | | -4,177 | | 16,88 | |
| | FY 2019 Appropriated Base | | 21,062 | | | | | | | |
| | 2 / Advanced power sources unjustified growth | | | | | | (-4,177) | | | |
| 06 | Amphibious Support Equipment | | 5,290 | | | | 9,600 | | 14,890 | |
| | FY 2019 Appropriated Base | | 5,290 | | | | | | | |
| | 1 / Program increase - diver propulsion device | | | | | | (9,600) | | | |
| 06 | EOD Systems | | 55,854 | | | | | | 55,854 | |
| | FY 2019 Appropriated Base | | 47,854 | | | | | | | |
| | FY 2019 OCO (Title IX) | | 8,000 | | | | | | | |
| 06 | Physical Security Equipment | | 28,306 | | | | | | 28,300 | |
| | FY 2019 Appropriated Base | | 28,306 | | | | | | | |
| 06 | Field Medical Equipment | | 33,513 | | | | | | 33,513 | |
| | FY 2019 Appropriated Base | | 33,513 | | | | | | | |
| 06 | Training Devices | | 52,040 | | | | 12,000 | | 64,040 | |
| | FY 2019 Appropriated Base | | 52,040 | | | | | | | |
| | 1 / Program increase - I-TESS II man-worn detection systems | | | | | | (12,000) | | | |
| 06 | Family of Construction Equipment | | 36,156 | | | | 23,700 | | 59,85 | |
| | FY 2019 Appropriated Base | | 36,156 | | | | (40.000) | | | |
| | 1 / Program increase - high mobility engineer excavators | | | | | | (10,200) | | | |
| | 1 / Program increase - laser leveling systems | | | | | | (3,500) | | | |
| | 1 / Program increase - RTCH service life extension program | | | | | | (10,000) | | | |
| 06 | Family of Internally Transportable Veh (ITV) | | 606 | | | | | | 606 | |
| | FY 2019 Appropriated Base | | 606 | | | | | | 44.00 | |
| 06 | Items Less Than \$5 Million | | 11,608 | | | | | | 11,608 | |
| | FY 2019 Appropriated Base | | 11,608 | | | | | | | |
| | get Activity 06: Engineer and Other Equipment | | 244,985 | | | | 41,123 | | 286,108 | |
| | ity 07: Spares and Repair Parts | | 05 00 1 | | | | 4 407 | | 04.00 | |
| 07 | Spares and Repair Parts | | 25,804 | | | | -1,407 | | 24,397 | |
| | FY 2019 Appropriated Base 2 / G/ATOR spares excess cost growth | | 25,804 | | | | (-1,407) | | | |
| Subtotal Bud | get Activity 07: Spares and Repair Parts | | 25,804 | | | | -1,407) | | 24,397 | |
| Zabiotai Buu | got Address VI. Opares and Nepan 1 arts | | 25,004 | | | | -1,407 | | 24,39 | |
| Grand Total F | Procurement, Marine Corps, 2019/2021 | | 2,918,433 | | | | -140,540 | | 2,777,893 | |

Base for Reprogramming Actions (Dollars in Thousands) **Appropriation Account Title:** Fiscal Year Program: Procurement, Marine Corps, 2019/2021 (1109N) 2019 Program Base Presented to **Program Base Reflecting** Approved Changes Prior to Changes Reflecting Line Item **Congress in Printed** Congressional/Presidential **Final Congressional Action** Congressional Action/Intent Justification Action Quantity Amount Quantity Amount Quantity Amount Quantity Amount а b d h Financing APPROPRIATION, P.L. 115-245 (Base) 2,862,531 -140,540 2,721,991 APPROPRIATION, P.L. 115-245 (OCO) 55,902 55,902 **TOTAL FINANCING - FY 2019 PROGRAM** 2,918,433 -140,540 2,777,893

Footnotes:

- 1 / One of the congressional reports specifically provided funds for this item using the phrases "only for" or "only to," or the item appears in one of the project level tables. Congressional prior approval is required before decreasing funds on this program.
- 2 / This effort was specifically reduced by one or more of the congressional committees. Below Threshold Reprogramming (BTR) authority cannot be used to restore specific congressional reductions.
- 4 / Funding was specifically appropriated "only for" the cyberspace activities program as defined by the PPAs that comprise the classified cyberspace activities information technology investment budget request for FY 2019. Prior approval reprogramming is required for all transfers or realignments of appropriated funds out of a PPA supporting the cyberspace activities program into any other PPA. Below Threshold Reprogramming (BTR) authority may be used only when funding is realigned among PPAs within the "cyberspace activities" program that are funded in the same appropriation. The BTR limitations applicable to the appropriation apply.

For Procurement, the Below Threshold Reprogramming limitation is \$20 million or 20%, whichever is less, for each budget line item.

(Dollars in Thousands)

Appropriation Account Title: Fiscal Year Program:

Research, Development, Test, and Evaluation, Navy, 2019/2020 (1319N)

| Rese | earch, Dev | elopn | nent, Test, and Evaluation, Navy , 2019/2020 (| 1319N) | | | | 2019 | | | |
|-------|-----------------|----------|---|---------------|---|--|-------------|---|----------|---|-------------|
| | | | Line Item | Congre | ase Presented to ess in Printed etification | Approved Changes Prior to Final Congressional Action | | Changes Reflecting Congressional Action/Intent | | Program Base Reflecting Congressional/Presidential Action | |
| | | | a | Quantity b | Amount c | Quantity d | Amount e | Quantity f | Amount | Quantity h | Amount i |
| Budge | et Activity 01: | Basic I | Research | | | | | | 9 | | • |
| 01 | 0601103N | | University Research Initiatives | | 119,433 | | | | 42,000 | | 161,433 |
| | | | FY 2019 Appropriated Base | | 119,433 | | | | | | |
| | | 1 / | Program increase - defense university research | | • | | | | (10,000) | | |
| | | | instrumentation program | | | | | | , , | | |
| | | 1 / | Program increase - radar technology | | | | | | (6,000) | | |
| | | 1 / | Program increase - biocoherent energy | | | | | | (6,000) | | |
| | | 1 / | Program increase - basic research | | | | | | (10,000) | | |
| | | 1 / | Program increase - aircraft fleet readiness and sustainment | | | | | | (10,000) | | |
| 01 | 0601152N | | In-House Laboratory Independent Research | | 19,237 | | | | | | 19,237 |
| | | | FY 2019 Appropriated Base | | 19,237 | | | | | | • |
| 01 | 0601153N | | Defense Research Sciences | | 458,708 | | | | 40,394 | | 499,102 |
| | | | FY 2019 Appropriated Base | | 458,708 | | | | , | | Í |
| | | 1 / | Program increase - basic research | | | | | | (35,000) | | |
| | | 1 / | | | | | | | (5,500) | | |
| | | | program | | | | | | , , , | | |
| | | | FFRDC Reductions (Section 8024) | | | | | | (-106) | | |
| Subto | tal Budget Ac | tivity 0 | 1: Basic Research | | 597,378 | | | | 82,394 | | 679,772 |
| Budge | et Activity 02: | Applie | d Research | | | | | | | | |
| 02 | 0602114N | | Power Projection Applied Research | | 14,643 | | | | 13,000 | | 27,643 |
| | | | FY 2019 Appropriated Base | | 14,643 | | | | · | | ŕ |
| | | 1 / | Program increase - directed energy | | | | | | (4,000) | | |
| | | 1 / | Program increase - high performance microwave systems for | | | | | | (9,000) | | |
| | | | counter-UAS defense | | | | | | , , | | |
| 02 | 0602123N | | Force Protection Applied Research | | 124,049 | | | | 56,500 | | 180,549 |
| | | | FY 2019 Appropriated Base | | 124,049 | | | | | | |
| | | 1 / | Program increase - advanced energetics research | | | | | | (7,500) | | |
| | | 1 / | Program increase - advanced hull form development and | | | | | | (8,000) | | |
| | | | demonstration | | | | | | | | |
| | | 1 / | Program increase - hybrid composite structures research for | | | | | | (5,000) | | |
| | | | enhanced mobility | | | | | | | | |
| | | 1 / | 3, | | | | | | (28,000) | | |
| | | 1 / | Program increase - power generation and storage research | | | | | | (5,000) | | |
| | | 1 / | Program increase - standoff detection of buried hazards and munitions | | | | | | (3,000) | | |

(Dollars in Thousands)

Appropriation Account Title: Fiscal Year Program:

Research, Development, Test, and Evaluation, Navy , 2019/2020 (1319N)

| | | | Line Item | Congre | ase Presented to ss in Printed tification | Approved Changes Prior to Final Congressional Action | | Changes Reflecting Congressional Action/Intent | | Program Base Reflecting Congressional/Presidential Action | |
|----|----------|-----|---|---------------|---|---|-------------|---|-------------|---|-------------|
| | | | a | Quantity b | Amount c | Quantity d | Amount e | Quantity f | Amount q | Quantity h | Amount i |
| 02 | 0602131M | | Marine Corps Landing Force Technology | - | 59,607 | | | | 3,605 | | 63,212 |
| | | | FY 2019 Appropriated Base | | 59,607 | | | | | | |
| | | 1 / | Program increase - interdisciplinary expeditionary cybersecurity research | | | | | | (5,000) | | |
| | | 1 / | Program increase - Marine Corps asset lifecycle management | | | | | | (2,000) | | |
| | | 2 / | - | | | | | | (-3,395) | | |
| 02 | 0602235N | | Common Picture Applied Research | | 36,348 | | | | (-,, | | 36,348 |
| | | | FY 2019 Appropriated Base | | 36,348 | | | | | | |
| 02 | 0602236N | | Warfighter Sustainment Applied Research | | 56,197 | | | | 9,585 | | 65,782 |
| | | | FY 2019 Appropriated Base | | 56,197 | | | | ,,,,,, | | , , |
| | | 1 / | Program increase - warfighter safety and performance | | , | | | | (4,500) | | |
| | | 1 / | | | | | | | (2,400) | | |
| | | | Retain previous budget structure - transfer from line 23 (BA03 / 0603671N / Navy Advanced Technology Development (ATD)) | | | | | | (2,685) | | |
| 02 | 0602271N | | Electromagnetic Systems Applied Research | | 83,800 | | | | -7,303 | | 76,497 |
| | | | FY 2019 Appropriated Base | | 83,800 | | | | | | |
| | | 2 / | | | | | | | (-4,573) | | |
| | | 2 / | Solid state electronics unjustified growth | | | | | | (-2,604) | | |
| | | | FFRDC Reductions (Section 8024) | | | | | | (-126) | | |
| 02 | 0602435N | | Ocean Warfighting Environment Applied Research | | 42,998 | | | | 47,000 | | 89,998 |
| | | | FY 2019 Appropriated Base | | 42,998 | | | | | | |
| | | 1 / | Program increase - naval special warfare | | | | | | (10,000) | | |
| | | 1 / | Program increase - task force ocean | | | | | | (10,000) | | |
| | | 1 / | Program increase - acoustics research | | | | | | (2,000) | | |
| | | 1 / | Program increase - multi-modal detection research | | | | | | (10,000) | | |
| | | 1 / | Program increase - persistent maritime surveillance | | | | | | (15,000) | | |
| 02 | 0602651M | | Joint Non-Lethal Weapons Applied Research | | 6,349 | | | | -50 | | 6,299 |
| | | | FY 2019 Appropriated Base | | 6,349 | | | | | | |
| | | | FFRDC Reductions (Section 8024) | | | | | | (-50) | | |
| 02 | 0602747N | | Undersea Warfare Applied Research | | 58,049 | | | | 20,000 | | 78,049 |
| | | | FY 2019 Appropriated Base | | 58,049 | | | | | | |
| | | 1 / | Program increase | | | | | | (5,000) | | |
| | | 1 / | Program increase | | | | | | (15,000) | | |
| 02 | 0602750N | | Future Naval Capabilities Applied Research | | 147,771 | | | | -10,070 | | 137,701 |
| | | | FY 2019 Appropriated Base | | 147,771 | | | | | | |
| | | 2 / | Unjustified request | | | | | | (-10,070) | | |

FY 2019 Appropriated Base

Subtotal Budget Activity 02: Applied Research

Base for Reprogramming Actions (Dollars in Thousands) Appropriation Account Title: Fiscal Year Program: Research, Development, Test, and Evaluation, Navy, 2019/2020 (1319N) 2019 Program Base Presented to Program Base Reflecting Approved Changes Prior to **Changes Reflecting** Line Item Congress in Printed Congressional/Presidential Congressional Action/Intent **Final Congressional Action** Justification Action Quantity Amount Quantity Amount Quantity Amount Quantity Amount а b d h 0602782N Mine and Expeditionary Warfare Applied Research 37,545 669 38,214 FY 2019 Appropriated Base 37,545 1 / Program increase - unmanned aerial and deep submersible (2,000)platforms 2 / Mine technology previously funded (-1,331)Innovative Naval Prototypes (INP) Applied Research 154,085 02 0602792N 159,697 -5,612 FY 2019 Appropriated Base 159,697 2 / Cyber excess growth (-5,612)Science and Technology Management - ONR Field 0602861N 64,418 64,418

64,418

891,471

127,324

1,018,795

(Dollars in Thousands)

Appropriation Account Title: Fiscal Year Program:

Research, Development, Test, and Evaluation, Navy , 2019/2020 (1319N)

| | Line Item a Sudget Activity 03: Advanced Technology Development | | | Congre | Program Base Presented to Congress in Printed Justification Approved Changes Prior to Final Congressional Action C | | | Changes Reflecting Congressional Action/Intent | | Program Base Reflecting Congressional/Presidential Action | |
|------|--|-----|---|---------------|---|---------------|--|---|--------------------|---|-------------|
| | | | | Quantity b | Amount c | Quantity d | Amount e | Quantity f | Amount q | Quantity h | Amount i |
| Budg | | | | | | | | | Ğ | | |
| 03 | 0603123N | | Force Protection Advanced Technology | | 2,423 | | | | 30,192 | | 32,61 |
| | | | FY 2019 Appropriated Base | | 2,423 | | | | | | |
| | | | Retain previous budget structure - transfer from line 23 (BA03 / 0603671N / Navy Advanced Technology Development (ATD)) | | | | | | (30,192) | | |
| 03 | 0603271N | | Electromagnetic Systems Advanced Technology | | | | | | 8,804 | | 8,80 |
| | | | FY 2019 Appropriated Base Retain previous budget structure - transfer from line 23 (BA03 / 0603671N / Navy Advanced Technology Development (ATD)) | | | | | | (8,804) | | |
| 03 | 0603640M | | USMC Advanced Technology Demonstration (ATD) FY 2019 Appropriated Base | | 150,245 150,245 | | | | 24,564 | | 174,80 |
| | | 1 / | Program increase - common unmanned aerial vehicle simulation system | | , | | | | (10,000) | | |
| | | 1 / | Program increase - flight motion simulator and testing of UAVs | | | | | | (6,000) | | |
| | | 1 / | Program increase - modular advanced armed robotic system 2.0 | | | | | | (4,000) | | |
| | | 1 / | Program increase - UAS air-delivered extended range munitions demo | | | | | | (7,000) | | |
| | | 2 / | Expeditionary cyber delayed new start FFRDC Reductions (Section 8024) | | | | | | (-2,000) (-436) | | |
| 03 | 0603651M | | Joint Non-Lethal Weapons Technology Development FY 2019 Appropriated Base | | 13,313 13,313 | | | | , | | 13,31 |

(Dollars in Thousands)

Appropriation Account Title: Fiscal Year Program:

Research, Development, Test, and Evaluation, Navy , 2019/2020 (1319N)

| | | | Line Item | Congres | Program Base Presented to Congress in Printed Justification Approved Change Final Congression | | | | Changes Reflecting Congressional Action/Intent | | ase Reflecting nal/Presidentia ction |
|----|-----------|---------------------------------|--|---------------|---|---------------|-------------|---------------|--|---------------|--|
| | | | a | Quantity b | Amount c | Quantity d | Amount e | Quantity f | Amount g | Quantity h | Amount i |
| 03 | 0603671N | 2 / 2 / | Surface ship and submarine hull mechanical and electrical excess growth Retain previous budget structure - transfer to line 19 (BA03 / 0603123N / Force Protection Advanced Technology) Retain previous budget structure - transfer to line 20 (BA03 / 0603271N / Electromagnetic Systems Advanced Technology) Retain previous budget structure - transfer to line 26 (BA03 / 0603729N / Warfighter Protection Advanced Technology) Retain previous budget structure - transfer to line 28 (BA03 / 0603758N / Navy Warfighting Experiments and Demonstrations) | | 131,502 131,502 | | | | -131,502 (-1,945) (-3,942) (-30,192) (-8,804) (-4,877) (-65,885) | | |
| 03 | 0603673N | | Retain previous budget structure - transfer to line 29 (BA03 / 0603782N / Mine and Expeditionary Warfare Advanced Technology) Retain previous budget structure - transfer to line 8 (BA02 / 0602236N / Warfighter Sustainment Applied Research) Future Naval Capabilities Advanced Technology | | 232,996 | | | | (-13,172) (-2,685) -18,812 | | 214,18 |
| 03 | 000307314 | | Development | | • | | | | -10,012 | | 214,10 |
| | | 1 / | FY 2019 Appropriated Base Program increase - advanced development of high yield conventional energetics | | 232,996 | | | | (7,500) | | |
| | | 2 / 2 / 2 / 2 / 2 / | Expeditionary maneuver warfare excess to growth Air warfare unjustified request Information warfare unjustified request Surface warfare unjustified request Undersea warfare unjustified request FFRDC Reductions (Section 8024) | | | | | | (-4,711) (-3,913) (-8,272) (-3,628) (-5,579) (-209) | | |
| 03 | 0603680N | | Manufacturing Technology Program | | 58,657 | | | | , , | | 58,65 |
| 03 | 0603729N | 1 / | FY 2019 Appropriated Base Warfighter Protection Advanced Technology FY 2019 Appropriated Base Program increase - bone marrow registry program Retain previous budget structure - transfer from line 23 (BA03 / 0603671N / Navy Advanced Technology Development | | 58,657 | | | | 41,377 (31,500) (4,877) | | 41,37 |
| | | 1 / | (ATD)) Program increase - novel therapeutic interventions research | | | | | | (5,000) | | |

(Dollars in Thousands)

Appropriation Account Title: Fiscal Year Program:

Research, Development, Test, and Evaluation, Navy , 2019/2020 (1319N)

| | | Line Item | | | | Approved Changes Prior to Final Congressional Action | | Changes Reflecting Congressional Action/Intent | | Program Base Reflecting Congressional/Presidenti Action | |
|-------|-----------------|-----------|--|----------|---------|---|--------|---|--------------------|---|--------|
| | | | а | Quantity | Amount | Quantity | Amount | Quantity | Amount | Quantity | Amount |
| 03 | 0603758N | | Navy Warfighting Experiments and Demonstrations | b | С | d | е | ī | 9 65,885 | h | 65,88 |
| | | | FY 2019 Appropriated Base | | | | | | 55,555 | | 55,55 |
| | | | Retain previous budget structure - transfer from line 23 (BA03 / 0603671N / Navy Advanced Technology Development (ATD)) | | | | | | (65,885) | | |
| 03 | 0603782N | | Mine and Expeditionary Warfare Advanced Technology | | | | | | 39,672 | | 39,67 |
| | | | FY 2019 Appropriated Base Retain previous budget structure - transfer from line 23 (BA03 / 0603671N / Navy Advanced Technology Development (ATD)) | | | | | | (13,172) | | |
| | | 1 / | Program increase - sensor for maritime capabilities demonstration - transfer from line 23 (BA03 / 0603671N / Navy Advanced Technology Development (ATD)) | | | | | | (23,500) | | |
| | | 1 / | Program increase - additive manufacturing - transfer from line 23 (BA03 / 0603671N / Navy Advanced Technology Development (ATD)) | | | | | | (3,000) | | |
| 03 | 0603801N | | Innovative Naval Prototypes (INP) Advanced Technology Development | | 161,859 | | | | 40,535 | | 202,39 |
| | | | FY 2019 Appropriated Base | | 161,859 | | | | | | |
| | | 1 / | Program increase - electromagnetic railgun | | | | | | (10,000) | | |
| | | 1 / | Program increase - railgun with hypervelocity projectile FFRDC Reductions (Section 8024) | | | | | | (31,000) (-465) | | |
| Subto | ıtal Rudget Δct | ivity O | 3: Advanced Technology Development | | 750,995 | | | | 100,715 | | 851,7 |

(Dollars in Thousands)

Appropriation Account Title: Fiscal Year Program:

Research, Development, Test, and Evaluation, Navy , 2019/2020 (1319N)

| | | | Line Item | Congre | ase Presented to ss in Printed tification | | hanges Prior to essional Action | | es Reflecting onal Action/Intent | Congression | Base Reflecting onal/Presidential Action |
|------|-----------------|-------|---|---------------|---|---------------|---------------------------------|---------------|-------------------------------------|---------------|--|
| | | | a | Quantity b | Amount c | Quantity d | Amount e | Quantity f | Amount g | Quantity h | Amount |
| udge | et Activity 04: | Advan | ced Component Development and Prototypes | | - | - | <u>_</u> | | 9 | | • |
| 04 | 0603207N | | Air/Ocean Tactical Applications | | 29,747 | | | | | | 29,74 |
| | | | FY 2019 Appropriated Base | | 29,747 | | | | | | |
| 04 | 0603216N | | Aviation Survivability | | 7,050 | | | | | | 7,05 |
| | | | FY 2019 Appropriated Base | | 7,050 | | | | | | |
| 04 | 0603251N | | Aircraft Systems | | 793 | | | | | | 79 |
| | | | FY 2019 Appropriated Base | | 793 | | | | | | |
| 04 | 0603254N | | ASW Systems Development | | 7,058 | | | | -14 | | 7,04 |
| | | | FY 2019 Appropriated Base | | 7,058 | | | | | | |
| | | | FFRDC Reductions (Section 8024) | | | | | | (-14) | | |
| 04 | 0603261N | | Tactical Airborne Reconnaissance | | 3,540 | | | | | | 3,54 |
| | | | FY 2019 Appropriated Base | | 3,540 | | | | | | |
| 04 | 0603382N | | Advanced Combat Systems Technology | | 59,741 | | | | -20,501 | | 39,24 |
| | | | FY 2019 Appropriated Base | | 59,741 | | | | | | |
| | | 2 / | Project 3423 (LOCUST) assessment and refinement early to | | | | | | (-1,500) | | |
| | | | need | | | | | | | | |
| | | 2 / | ., | | | | | | (-6,896) | | |
| | | | Systems (HCUS)) unjustified request | | | | | | | | |
| | | 2 / | , | | | | | | (-7,195) | | |
| | | 0 / | shipsets | | | | | | (0 000) | | |
| | | 2/ | Project 3438 (Innovative Naval Prototype (INP) Transition | | | | | | (-2,000) | | |
| | | 2 / | (6.4)) unjustified aerial lift request | | | | | | (2 010) | | |
| | 0000500N | 2 / | Project 3422 (SHARC Surface Platform) unjustified growth | | 60.707 | | | | (-2,910) | | 400.0 |
| 04 | 0603502N | | Surface and Shallow Water Mine Countermeasures | | 62,727 | | | | 57,621 | | 120,3 |
| | | 4 / | FY 2019 Appropriated Base | | 62,727 | | | | (40,000) | | |
| | | 1 / | Program increase - medium displacement unmanned surface vehicle | | | | | | (42,000) | | |
| | | 1 / | | | | | | | (14,100) | | |
| | | 1 / | , | | | | | | (4,000) | | |
| | | 2 / | , , | | | | | | (-1,997) | | |
| | | 2 / | FFRDC Reductions (Section 8024) | | | | | | (-482) | | |
| 04 | 0603506N | | Surface Ship Torpedo Defense | | 8,570 | | | | -1,470 | | 7,1 |
| 04 | 000330014 | | FY 2019 Appropriated Base | | 8,570 | | | | -1,470 | | 7,1 |
| | | 2 / | ••• | | 0,570 | | | | (-1,470) | | |
| 04 | 0603512N | 21 | Carrier Systems Development | | 5,440 | | | | (-1,770) | | 5,4 |
| V-T | 300331214 | | FY 2019 Appropriated Base | | 5,440 5,440 | | | | | | 3,4 |
| 04 | 0603525N | | PILOT FISH | | 162,222 | | | | -25,689 | | 136,5 |
| J- | JUUJJZJIN | | FY 2019 Appropriated Base | | 162,222 | | | | -25,009 | | 130,5 |
| | | 2 / | •• • | | 102,222 | | | | (-23,500) | | |
| | | ۷ / | FFRDC Reductions (Section 8024) | | | | | | (-23,500) (-2,189) | | |

(Dollars in Thousands)

Appropriation Account Title: Fiscal Year Program:

Research, Development, Test, and Evaluation, Navy , 2019/2020 (1319N)

| | | | Line Item | Congre | ase Presented to ss in Printed tification | | Changes Prior to ressional Action | _ | es Reflecting onal Action/Intent | Congression | Base Reflecting onal/Presidential Action |
|----|-----------|-----|---|---------------|---|---------------|-----------------------------------|---------------|-------------------------------------|---------------|--|
| | | | a | Quantity b | Amount | Quantity d | Amount | Quantity f | Amount | Quantity h | Amount |
| 04 | 0603527N | | RETRACT LARCH | ь | 29,745 | u | е | | 9 | п | 29,745 |
| 04 | 000002714 | | FY 2019 Appropriated Base | | 11,745 | | | | | | 25,140 |
| | | | FY 2019 OCO (Title IX) | | 18,000 | | | | | | |
| 04 | 0603536N | | RETRACT JUNIPER | | 114,265 | | | | -586 | | 113,679 |
| • | | | FY 2019 Appropriated Base | | 114,265 | | | | | | , |
| | | | FFRDC Reductions (Section 8024) | | 111,200 | | | | (-586) | | |
| 04 | 0603542N | | Radiological Control | | 740 | | | | (223) | | 740 |
| • | | | FY 2019 Appropriated Base | | 740 | | | | | | |
| 04 | 0603553N | | Surface ASW | | 1,122 | | | | | | 1,122 |
| - | | | FY 2019 Appropriated Base | | 1,122 | | | | | | ., |
| 04 | 0603561N | | Advanced Submarine System Development | | 109,086 | | | | -3,277 | | 105,809 |
| | | | FY 2019 Appropriated Base | | 109,086 | | | | , | | |
| | | 1 / | Program increase - lightweight composite research | | , | | | | (5,000) | | |
| | | 1 / | Program increase - littoral water threats | | | | | | (5,000) | | |
| | | 2 / | Advanced processing build previously funded | | | | | | (-1,220) | | |
| | | 2 / | Project 2096 (Payload Delivery Development) excess growth | | | | | | (-6,900) | | |
| | | 2 / | Project 2096 (Payload Delivery Development) - SL-UKAS | | | | | | (-5,087) | | |
| | | | program termination | | | | | | , , | | |
| | | | FFRDC Reductions (Section 8024) | | | | | | (-70) | | |
| 04 | 0603562N | | Submarine Tactical Warfare Systems | | 9,374 | | | | 3,000 | | 12,374 |
| | | | FY 2019 Appropriated Base | | 9,374 | | | | | | |
| | | 1 / | Program increase - advanced submarine electronic warfare | | | | | | (3,000) | | |
| | | | systems | | | | | | | | |
| 04 | 0603563N | | Ship Concept Advanced Design | | 89,419 | | | | -14,816 | | 74,603 |
| | | | FY 2019 Appropriated Base | | 89,419 | | | | | | |
| | | 2 / | | | | | | | (-14,816) | | |
| 04 | 0603564N | | Ship Preliminary Design & Feasibility Studies | | 13,348 | | | | | | 13,348 |
| | | | FY 2019 Appropriated Base | | 13,348 | | | | | | |
| 04 | 0603570N | | Advanced Nuclear Power Systems | | 256,137 | | | | | | 256,137 |
| | | | FY 2019 Appropriated Base | | 256,137 | | | | | | |
| 04 | 0603573N | | Advanced Surface Machinery Systems | | 22,109 | | | | 5,000 | | 27,109 |
| | | | FY 2019 Appropriated Base | | 22,109 | | | | / | | |
| | | 1 / | 3 | | | | | | (5,000) | | |
| 04 | 0603576N | | CHALK EAGLE | | 29,744 | | | | -391 | | 29,353 |
| | | | FY 2019 Appropriated Base | | 29,744 | | | | (004) | | |
| | 000050411 | | FFRDC Reductions (Section 8024) | | | | | | (-391) | | ^- ^ - |
| 04 | 0603581N | | Littoral Combat Ship (LCS) | | 27,997 | | | | 10,000 | | 37,997 |
| | | 4 / | FY 2019 Appropriated Base | | 27,997 | | | | (40.000) | | |
| | 000050011 | 1 / | Program increase - LCS training courseware | | | | | | (10,000) | | 44.5 |
| 04 | 0603582N | | Combat System Integration FY 2019 Appropriated Base | | 16,351 16,351 | | | | | | 16,351 |

(Dollars in Thousands)

Appropriation Account Title: Fiscal Year Program:

Research, Development, Test, and Evaluation, Navy , 2019/2020 (1319N)

| | | | Line Item | Congre | ase Presented to ss in Printed tification | | Changes Prior to ressional Action | | es Reflecting onal Action/Intent | Congressi | Base Reflecting onal/Presidential Action |
|----|-----------|-----|---|----------|---|----------|--------------------------------------|----------|-------------------------------------|-----------|--|
| | | | a | Quantity | Amount | Quantity | Amount | Quantity | Amount | Quantity | Amount |
| 04 | 0603595N | | Ohio Replacement | b | с 514,846 | d | е | f | g 28,000 | h | 542,846 |
| 04 | 0003393N | | FY 2019 Appropriated Base | | 514,846 | | | | 20,000 | | 342,040 |
| | | 1 / | Program increase - advanced materials propeller program | | 314,040 | | | | (15,000) | | |
| | | 1 / | | | | | | | (13,000) | | |
| | | | power upgrades | | | | | | (10,000) | | |
| 04 | 0603596N | | LCS Mission Modules | | 103,633 | | | | -74 | | 103,559 |
| | | | FY 2019 Appropriated Base | | 103,633 | | | | | | |
| | | | FFRDC Reductions (Section 8024) | | | | | | (-74) | | |
| 04 | 0603597N | | Automated Test and Analysis | | 7,931 | | | | 30,000 | | 37,931 |
| | | | FY 2019 Appropriated Base | | 7,931 | | | | | | |
| | | 1 / | 3 | | | | | | (30,000) | | |
| 04 | 0603599N | | Frigate Development | | 134,772 | | | | -1,997 | | 132,775 |
| | | | FY 2019 Appropriated Base | | 134,772 | | | | (4 00=) | | |
| | | 2 / | Testing and engineering delays | | | | | | (-1,997) | | |
| 04 | 0603609N | | Conventional Munitions | | 9,307 | | | | | | 9,307 |
| • | | | FY 2019 Appropriated Base | | 9,307 | | | | 4 | | |
| 04 | 0603635M | | Marine Corps Ground Combat/Support System | | 1,828 | | | | -1,828 | | |
| | | 2 / | FY 2019 Appropriated Base Unjustified request | | 1,828 | | | | (-1,828) | | |
| 04 | 0603654N | 2 / | Joint Service Explosive Ordnance Development | | 57,048 | | | | 4,709 | | 61,757 |
| 04 | 000303414 | | FY 2019 Appropriated Base | | 43,148 | | | | 4,709 | | 01,737 |
| | | 1 / | • • • | | 43,140 | | | | (5,000) | | |
| | | | FFRDC Reductions (Section 8024) | | | | | | (-291) | | |
| | | | FY 2019 OCO (Title IX) | | 13,900 | | | | (= 0 .) | | |
| 04 | 0603713N | | Ocean Engineering Technology Development | | 5,915 | | | | | | 5,915 |
| | | | FY 2019 Appropriated Base | | 5,915 | | | | | | , |
| 04 | 0603721N | | Environmental Protection | | 19,811 | | | | | | 19,811 |
| | | | FY 2019 Appropriated Base | | 19,811 | | | | | | |
| 04 | 0603724N | | Navy Energy Program | | 25,656 | | | | 7,000 | | 32,656 |
| | | | FY 2019 Appropriated Base | | 25,656 | | | | | | |
| | | 1 / | Program increase - marine hydrokinetic energy | | | | | | (7,000) | | |
| 04 | 0603725N | | Facilities Improvement | | 5,301 | | | | | | 5,301 |
| | | | FY 2019 Appropriated Base | | 5,301 | | | | | | |
| 04 | 0603734N | | CHALK CORAL | | 267,985 | | | | -508 | | 267,477 |
| | | | FY 2019 Appropriated Base | | 267,985 | | | | | | |
| | | | FFRDC Reductions (Section 8024) | | | | | | (-508) | | |
| 04 | 0603739N | | Navy Logistic Productivity | | 4,059 | | | | -1,146 | | 2,913 |
| | | 0 ′ | FY 2019 Appropriated Base | | 4,059 | | | | (4.440) | | |
| | | 2 / | Logistics research and development unclear budget justification | | | | | | (-1,146) | | |

(Dollars in Thousands)

Appropriation Account Title: Fiscal Year Program:

Research, Development, Test, and Evaluation, Navy , 2019/2020 (1319N)

| | | | Line Item | Congre | ase Presented to ss in Printed tification | | Changes Prior to ressional Action | | es Reflecting onal Action/Intent | Congression | Base Reflecting onal/Presidential Action |
|----|----------|-----|---|---------------|---|---------------|--------------------------------------|---------------|-------------------------------------|---------------|--|
| | | | а | Quantity b | Amount c | Quantity d | Amount e | Quantity f | Amount q | Quantity h | Amount i |
| 04 | 0603746N | | RETRACT MAPLE | | 377,878 | | | | -59,000 | | 318,878 |
| | | | FY 2019 Appropriated Base | | 377,878 | | | | | | |
| | | 2 / | Program adjustment | | | | | | (-59,000) | | |
| 04 | 0603748N | | LINK PLUMERIA | | 381,770 | | | | -502 | | 381,268 |
| | | | FY 2019 Appropriated Base | | 381,770 | | | | | | |
| | | | FFRDC Reductions (Section 8024) | | | | | | (-502) | | |
| 04 | 0603751N | | RETRACT ELM | | 60,535 | | | | -2,343 | | 58,192 |
| | | | FY 2019 Appropriated Base | | 60,535 | | | | | | |
| | | | FFRDC Reductions (Section 8024) | | | | | | (-2,343) | | |
| 04 | 0603790N | | NATO Research and Development | | 9,652 | | | | | | 9,652 |
| | | | FY 2019 Appropriated Base | | 9,652 | | | | | | |
| 04 | 0603795N | | Land Attack Technology | | 16,929 | | | | -9,829 | | 7,100 |
| | | | FY 2019 Appropriated Base | | 15,529 | | | | | | |
| | | | Program increase - guided projectile | | | | | | (5,000) | | |
| | | 2 / | Project 3401 (Guided Projectile) lack of program funding | | | | | | (-14,829) | | |
| | | | FY 2019 OCO (Title IX) | | 1,400 | | | | | | |
| 04 | 0603851M | | Joint Non-Lethal Weapons Testing | | 27,581 | | | | | | 27,581 |
| | | | FY 2019 Appropriated Base | | 27,581 | | | | | | |
| 04 | 0603860N | | Joint Precision Approach and Landing Systems - Dem/Val | | 101,566 | | | | | | 101,566 |
| | | | FY 2019 Appropriated Base | | 101,566 | | | | | | |
| 04 | 0603925N | | Directed Energy and Electric Weapon Systems | | 223,344 | | | | -80,530 | | 142,814 |
| | | | FY 2019 Appropriated Base | | 223,344 | | | | | | |
| | | 1 / | SNLWS program rephasing | | | | | | (15,900) | | |
| | | 1 / | Program increase - electromagnetic railgun | | | | | | (10,000) | | |
| | | 2 / | Project 3402 (Surface Navy Laser Weapon System (SNLWS)) additional prototypes | | | | | | (-106,430) | | |
| 04 | 0604014N | | F/A -18 Infrared Search and Track (IRST) | | 108,700 | | | | -11 | | 108,689 |
| | | | FY 2019 Appropriated Base | | 108,700 | | | | | | |
| | | | FFRDC Reductions (Section 8024) | | | | | | (-11) | | |
| 04 | 0604027N | | Digital Warfare Office | | 26,691 | | | | -6,691 | | 20,000 |
| | | | FY 2019 Appropriated Base | | 26,691 | | | | ĺ | | • |
| | | 2 / | Unjustified growth | | | | | | (-6,691) | | |
| 04 | 0604028N | | Small and Medium Unmanned Undersea Vehicles | | 16,717 | | | | | | 16,717 |
| | | | FY 2019 Appropriated Base | | 16,717 | | | | | | |

(Dollars in Thousands)

Appropriation Account Title: Fiscal Year Program:

Research, Development, Test, and Evaluation, Navy , 2019/2020 (1319N)

| | | | Line Item | Congre | ase Presented to ss in Printed tification | | Changes Prior to ressional Action | _ | jes Reflecting onal Action/Intent | Congression | Base Reflecting onal/Presidential Action |
|-----------------|-----------|-----|--|---------------|---|---------------|-----------------------------------|---------------|--------------------------------------|---------------|--|
| | | | a | Quantity b | Amount c | Quantity d | Amount e | Quantity f | Amount a | Quantity h | Amount i |
| 04 | 0604029N | | Unmanned Undersea Vehicle Core Technologies | | 30,187 | | - | | -2,704 | | 27,483 |
| | | | FY 2019 Appropriated Base | | 30,187 | | | | | | |
| | | 2 / | Project 3393 (Adv Undersea Prototyping-Remote Command | | | | | | (-330) | | |
| | | | & Control) unjustified growth | | | | | | (> | | |
| | | 2 / | concurrency | | | | | | (-635) | | |
| | | 2 / | 9 ()1 9 | | | | | | (-1,658) | | |
| | | | Payloads) concurrency | | | | | | (04) | | |
| • | 00040001 | | FFRDC Reductions (Section 8024) | | 40.700 | | | | (-81) | | 00 500 |
| 04 | 0604030N | | Rapid Prototyping, Experimentation and Demonstration | | 48,796 | | | | -20,200 | | 28,596 |
| | | 2 / | FY 2019 Appropriated Base RPED initiatives unjustified request | | 48,796 | | | | (-20,200) | | |
| 04 | 0604031N | 2 / | Large Unmanned Undersea Vehicles | | 92,613 | | | | -32,309 | | 60,304 |
| 04 | 000403114 | | FY 2019 Appropriated Base | | 92,613 | | | | -32,303 | | 00,504 |
| | | 2 / | Change in acquisition strategy to accelerate delta design | | 32,010 | | | | (-7,200) | | |
| | | | Updated acquisition strategy - transfer to line 94 (BA04 / | | | | | | (-25,000) | | |
| | | | 0604536N / Advanced Undersea Prototyping) | | | | | | , | | |
| | | | FFRDC Reductions (Section 8024) | | | | | | (-109) | | |
| 04 | 0604112N | | Gerald R. Ford Class Nuclear Aircraft Carrier (CVN 78 - | | 58,121 | | | | 25,000 | | 83,121 |
| 04 | 000411211 | | 80) | | , | | | | 25,500 | | 00,121 |
| | | | FY 2019 Appropriated Base | | 58,121 | | | | (05.000) | | |
| | | | CVN 78 full ship shock trail - transfer from SCN line 2 (BA02 / Carrier Replacement Program) | | | | | | (25,000) | | |
| 04 | 0604126N | | Littoral Airborne MCM | | 17,622 | | | | -2,997 | | 14,625 |
| 0- | 000412014 | | FY 2019 Appropriated Base | | 17,622 | | | | -2,331 | | 14,020 |
| | | 2 / | | | 11,022 | | | | (-2,997) | | |
| 04 | 0604127N | | Surface Mine Countermeasures | | 18,154 | | | | -2,627 | | 15,527 |
| | | | FY 2019 Appropriated Base | | 18,154 | | | | ,- | | -,- |
| | | 2 / | Excess growth | | | | | | (-2,627) | | |
| 04 | 0604272N | | Tactical Air Directional Infrared Countermeasures | | 47,278 | | | | | | 47,278 |
| 04 | 0004272N | | (TADIRCM) | | 41,210 | | | | | | 41,210 |
| | | | FY 2019 Appropriated Base | | 47,278 | | | | | | |
| 04 | 0604289M | | Next Generation Logistics | | 11,081 | | | | -5,008 | | 6,073 |
| | | ٠, | FY 2019 Appropriated Base | | 11,081 | | | | (4 0 40) | | |
| | | 2 / | Project 2743 (Next Generation Logistics (NexLog)) program termination | | | | | | (-4,946) | | |
| | | | FFRDC Reductions (Section 8024) | | | | | | (-62) | | |
| 04 | 0604320M | | Rapid Technology Capability Prototype | | 7,107 | | | | (-02) | | 7,107 |
| U- 1 | 3007320W | | FY 2019 Appropriated Base | | 7,107 7,107 | | | | | | 7,107 |
| 04 | 0604454N | | LX (R) | | 5,549 | | | | | | 5,549 |
| | 200.10111 | | FY 2019 Appropriated Base |] | 5,549 | | | | 1 | | 5,545 |

(Dollars in Thousands)

Appropriation Account Title: Fiscal Year Program:

Research, Development, Test, and Evaluation, Navy , 2019/2020 (1319N)

| | | | Line Item | Congre | ase Presented to ss in Printed tification | | Changes Prior to ressional Action | | es Reflecting onal Action/Intent | Congression | Base Reflecting onal/Presidential Action |
|----|----------|-----|--|---------------|---|---------------|--------------------------------------|---------------|-------------------------------------|---------------|--|
| | | | a | Quantity b | Amount c | Quantity d | Amount e | Quantity f | Amount a | Quantity h | Amount i |
| 04 | 0604536N | | Advanced Undersea Prototyping | | 87,669 | | - | | 25,000 | | 112,669 |
| | | | FY 2019 Appropriated Base | | 87,669 | | | | | | |
| | | | Updated acquisition strategy - transfer from line 83 (BA04 / 0604031N / Large Unmanned Undersea Vehicles) | | | | | | (25,000) | | |
| 04 | 0604659N | | Precision Strike Weapons Development Program | | 132,818 | | | | -40,985 | | 91,833 |
| | | | FY 2019 Appropriated Base | | 132,818 | | | | | | |
| | | 2 / | Conventional prompt global strike EMD early to need | | | | | | (-3,750) | | |
| | | 2 / | Miniature air launched decoy schedule delays | | | | | | (-24,335) | | |
| | | 2 / | Project 3378 (Next Generation Land Attack Weapon (NGLAW)) schedule delays | | | | | | (-12,900) | | |
| 04 | 0604707N | | Space and Electronic Warfare (SEW) | | 7,230 | | | | | | 7,230 |
| 04 | 0004707N | | Architecture/Engineering Support | | 7,230 | | | | | | 7,230 |
| | | | FY 2019 Appropriated Base | | 7,230 | | | | | | |
| 04 | 0604786N | | Offensive Anti-Surface Warfare Weapon Development | | 143,062 | | | | -3,801 | | 139,261 |
| | | | FY 2019 Appropriated Base | | 143,062 | | | | | | |
| | | 2 / | Support costs excess growth | | | | | | (-3,801) | | |
| | | | Additional capabilities - transfer to fully fund operational test requirements for additional capabilities | | | | | | (-20,000) | | |
| | | | Operational test requirements for additional capabilities - transfer from additional capabilities | | | | | | (20,000) | | |
| 04 | 0303354N | | ASW Systems Development - MIP | | 8,889 | | | | | | 8,889 |
| | | | FY 2019 Appropriated Base | | 8,889 | | | | | | |
| 04 | 0304240M | | Advanced Tactical Unmanned Aircraft System | | 25,291 | | | | -7,730 | | 17,561 |
| | | | FY 2019 Appropriated Base | | 25,291 | | | | | | |
| | | 2 / | Project 3135 (USMC MUX Medium Altitude - Long Endurance (MALE) Group 5 UAV) concurrency | | | | | | (-7,730) | | |
| 04 | 0304240N | | Advanced Tactical Unmanned Aircraft System | | 9,300 | | | | | | 9,300 |
| | | | FY 2019 Appropriated Base | | 9,300 | | | | | | 2,000 |
| 04 | 0304270N | | Electronic Warfare Development - MIP | | 466 | | | | | | 466 |
| | | | FY 2019 Appropriated Base | | 466 | | | | | | 100 |
| | | , . | 4: Advanced Component Development and Prototypes | | 4,327,013 | | | | -154,234 | | 4,172,779 |

(Dollars in Thousands)

Appropriation Account Title: Fiscal Year Program:

Research, Development, Test, and Evaluation, Navy , 2019/2020 (1319N)

| | | | Line Item | Congre | ase Presented to ss in Printed tification | | Changes Prior to ressional Action | | es Reflecting onal Action/Intent | Congression | Base Reflecting onal/Presidential Action |
|-------|-----------------|--------|--|---------------|---|---------------|-----------------------------------|---------------|-------------------------------------|---------------|--|
| | | | a | Quantity b | Amount c | Quantity d | Amount e | Quantity f | Amount q | Quantity h | Amount i |
| Budge | et Activity 05: | Systen | n Development and Demonstration | _ | | | | | 9 | | • |
| 05 | 0603208N | | Training System Aircraft | | 12,798 | | | | | | 12,798 |
| | | | FY 2019 Appropriated Base | | 12,798 | | | | | | |
| 05 | 0604212N | | Other Helo Development | | 32,128 | | | | -8,549 | | 23,579 |
| | | | FY 2019 Appropriated Base | | 32,128 | | | | | | |
| | | 2 / | () | | | | | | (-4,560) | | |
| | | 2 / | Future vertical lift delayed new start | | | | | | (-3,989) | | |
| 05 | 0604214M | | AV-8B Aircraft - Eng Dev | | 46,363 | | | | | | 46,363 |
| | | | FY 2019 Appropriated Base | | 46,363 | | | | | | |
| 05 | 0604215N | | Standards Development | | 3,771 | | | | | | 3,771 |
| | | | FY 2019 Appropriated Base | | 3,771 | | | | | | |
| 05 | 0604216N | | Multi-Mission Helicopter Upgrade Development | | 16,611 | | | | | | 16,611 |
| | | | FY 2019 Appropriated Base | | 16,611 | | | | | | |
| 05 | 0604218N | | Air/Ocean Equipment Engineering | | 17,368 | | | | -1,786 | | 15,582 |
| | | 2 / | FY 2019 Appropriated Base | | 17,368 | | | | (4.700) | | |
| | | 2 / | Naval integrated tactical environmental system next generation unjustified request | | | | | | (-1,786) | | |
| 05 | 0604221N | | P-3 Modernization Program | | 2,134 | | | | | | 2,134 |
| 00 | 000422111 | | FY 2019 Appropriated Base | | 2,134 | | | | | | 2,10 |
| 05 | 0604230N | | Warfare Support System | | 9,729 | | | | | | 9,729 |
| | | | FY 2019 Appropriated Base | | 9,729 | | | | | | 0,: =0 |
| 05 | 0604231N | | Tactical Command System | | 57,688 | | | | -3,388 | | 54,300 |
| | | | FY 2019 Appropriated Base | | 57,688 | | | | 5,555 | | - 1,000 |
| | | 2 / | •• • | | ,,,,,,, | | | | (-3,301) | | |
| | | | start | | | | | | , , | | |
| | | | FFRDC Reductions (Section 8024) | | | | | | (-87) | | |
| 05 | 0604234N | | Advanced Hawkeye | | 223,565 | | | | -13,000 | | 210,565 |
| | | | FY 2019 Appropriated Base | | 223,565 | | | | | | |
| | | 1 / | Program increase - E-2D Hawkeye advanced radar | | | | | | (12,000) | | |
| | | 2 / | E-2D counter electronic attack schedule delays | | | | | | (-2,777) | | |
| | | 2 / | Sensor netting schedule delays | | | | | | (-2,173) | | |
| | | 2 / | Fighter to fighter backlink schedule delays | | | | | | (-2,947) | | |
| | | 2 / | Crypto modernization/frequency remapping schedule delays | | | | | | (-4,142) | | |
| | | 2 / | ,, | | | | | | (-12,961) | | |
| 05 | 0604245M | | H-1 Upgrades | | 58,097 | | | | -3,777 | | 54,320 |
| | | 0 ′ | FY 2019 Appropriated Base | | 58,097 | | | | (0 777) | | |
| 0.5 | 0004004:: | 2 / | Unclear budget justification | | 40 40= | | | | (-3,777) | | 40.40 |
| 05 | 0604261N | | Acoustic Search Sensors | | 42,485 | | | | | | 42,485 |

(Dollars in Thousands)

Appropriation Account Title: Fiscal Year Program:

Research, Development, Test, and Evaluation, Navy , 2019/2020 (1319N)

| | | | Line Item | Congres | se Presented to s in Printed ification | | changes Prior to ressional Action | _ | es Reflecting nal Action/Intent | Congressio | ase Reflecting nal/Presidential ction |
|----|-----------|-----|--|----------|--|----------|--------------------------------------|----------|------------------------------------|------------|---|
| | | | а | Quantity | Amount | Quantity | Amount | Quantity | Amount | Quantity | Amount |
| 05 | 0604262N | | V-22A | b | c 143,079 | d | е | t | g -7,575 | h | 135,504 |
| US | 0004202IN | | FY 2019 Appropriated Base | | 143,079 | | | | -1,515 | | 135,504 |
| | | 2 / | Tech insertion excess to need | | 143,079 | | | | (-7,575) | | |
| 05 | 0604264N | 2 / | Air Crew Systems Development | | 20,980 | | | | 10,000 | | 30,980 |
| 03 | 000420414 | | FY 2019 Appropriated Base | | 20,980 | | | | 10,000 | | 30,900 |
| | | 1 / | •• • | | 20,900 | | | | (10,000) | | |
| 05 | 0604269N | ' ' | EA-18 | | 147,419 | | | | 95,300 | | 242,719 |
| 03 | 000420314 | | FY 2019 Appropriated Base | | 147,419 | | | | 33,300 | | 242,713 |
| | | 1 / | ••• | | 147,413 | | | | (95,300) | | |
| | | . , | electronic warfare acceleration | | | | | | (00,000) | | |
| 05 | 0604270N | | Electronic Warfare Development | | 89,824 | | | | -6,200 | | 83,624 |
| | | | FY 2019 Appropriated Base | | 89,824 | | | | • | | • |
| | | 2 / | UAS EW payload program termination | | • | | | | (-6,200) | | |
| 05 | 0604273M | | Executive Helo Development | | 245,064 | | | | , , | | 245,064 |
| | | | FY 2019 Appropriated Base | | 245,064 | | | | | | |
| 05 | 0604274N | | Next Generation Jammer (NGJ) | | 459,529 | | | | -10,100 | | 449,429 |
| | | | FY 2019 Appropriated Base | | 459,529 | | | | ŕ | | |
| | | 2 / | Schedule delays | | | | | | (-10,100) | | |
| 05 | 0604280N | | Joint Tactical Radio System - Navy (JTRS-Navy) | | 3,272 | | | | | | 3,272 |
| | | | FY 2019 Appropriated Base | | 3,272 | | | | | | |
| 05 | 0604282N | | Next Generation Jammer (NGJ) Increment II | | 115,253 | | | | -21,771 | | 93,482 |
| | | | FY 2019 Appropriated Base | | 115,253 | | | | | | |
| | | 2 / | Engineering previously funded | | | | | | (-5,774) | | |
| | | 2 / | Technology demonstration contracts award delays | | | | | | (-15,997) | | |
| 05 | 0604307N | | Surface Combatant Combat System Engineering | | 397,403 | | | | -18,287 | | 379,116 |
| | | | FY 2019 Appropriated Base | | 397,403 | | | | | | |
| | | 1 / | Program increase - Aegis force-level interoperability definition | | | | | | (10,000) | | |
| | | | and analysis | | | | | | | | |
| | | 2 / | . , , , , | | | | | | (-11,000) | | |
| | | 2 / | | | | | | | (-15,709) | | |
| | | | FFRDC Reductions (Section 8024) | | | | | | (-1,578) | | |
| 05 | 0604311N | | LPD-17 Class Systems Integration | | 939 | | | | | | 939 |
| | | | FY 2019 Appropriated Base | | 939 | | | | | | |
| 05 | 0604329N | | Small Diameter Bomb (SDB) | | 104,448 | | | | -7,468 | | 96,980 |
| | | | FY 2019 Appropriated Base | | 104,448 | | | | (=) | | |
| | | 2 / | | | | | | | (-7,468) | | |
| 05 | 0604366N | | Standard Missile Improvements | | 165,881 | | | | 25,000 | | 190,881 |
| | | . , | FY 2019 Appropriated Base | | 165,881 | | | | | | |
| | | 1 / | Program increase - SM-6 electronics unit | | | | | | (25,000) | | |

(Dollars in Thousands)

Appropriation Account Title: Fiscal Year Program:

Research, Development, Test, and Evaluation, Navy , 2019/2020 (1319N)

| | | | Line Item | Congre | ase Presented to ss in Printed tification | | Changes Prior to pressional Action | | es Reflecting onal Action/Intent | Congression | Base Reflecting onal/Presidential Action |
|----|-----------|-----|---|---------------|---|---------------|---------------------------------------|---------------|-------------------------------------|---------------|--|
| | | | a | Quantity b | Amount c | Quantity d | Amount e | Quantity f | Amount a | Quantity h | Amount i |
| 05 | 0604373N | | Airborne MCM | _ | 10,831 | | | | -2,480 | | 8,351 |
| | | | FY 2019 Appropriated Base | | 10,831 | | | | | | |
| | | 2 / | Project 4026 (Strat Into Medal, Tactics & Trng Organic Force) schedule delays | | | | | | (-2,480) | | |
| 05 | 0604378N | | Naval Integrated Fire Control - Counter Air Systems Engineering | | 33,429 | | | | | | 33,429 |
| | | | FY 2019 Appropriated Base | | 33,429 | | | | | | |
| 05 | 0604501N | | Advanced Above Water Sensors | | 35,635 | | | | -1,751 | | 33,884 |
| | | | FY 2019 Appropriated Base | | 35,635 | | | | | | |
| | | 2 / | EASR systems engineering previously funded FFRDC Reductions (Section 8024) | | | | | | (-1,705) (-46) | | |
| 05 | 0604503N | | SSN-688 and Trident Modernization | | 126,932 | | | | | | 126,932 |
| | | | FY 2019 Appropriated Base | | 126,932 | | | | | | |
| 05 | 0604504N | | Air Control | | 62,448 | | | | -950 | | 61,498 |
| | | | FY 2019 Appropriated Base | | 62,448 | | | | | | |
| | | 2 / | Virtual warfare center support delayed new start | | | | | | (-950) | | |
| 05 | 0604512N | | Shipboard Aviation Systems | | 9,710 | | | | 4,000 | | 13,710 |
| | | | FY 2019 Appropriated Base | | 9,710 | | | | (,,,,,,) | | |
| | | 1 / | g | | | | | | (4,000) | | |
| 05 | 0604518N | | Combat Information Center Conversion | | 19,303 | | | | -40 | | 19,263 |
| | | | FY 2019 Appropriated Base | | 19,303 | | | | (40) | | |
| | | | FFRDC Reductions (Section 8024) | | | | | | (-40) | | |
| 05 | 0604522N | | Air and Missile Defense Radar (AMDR) System | | 27,059 | | | | -51 | | 27,008 |
| | | | FY 2019 Appropriated Base | | 27,059 | | | | (54) | | |
| | | | FFRDC Reductions (Section 8024) | | | | | | (-51) | | |
| 05 | 0604530N | | Advanced Arresting Gear (AAG) | | 184,106 | | | | -11,933 | | 172,173 |
| | | 0 / | FY 2019 Appropriated Base | | 184,106 | | | | (44 000) | | |
| | 000455011 | 2 / | 3 , | | 4.40.000 | | | | (-11,933) | | 400.000 |
| 05 | 0604558N | | New Design SSN | | 148,233 | | | | 32,000 | | 180,233 |
| | | 1 / | FY 2019 Appropriated Base | | 148,233 | | | | (20,000) | | |
| | | | Program increase - SBIR technology insertion | | | | | | (20,000) | | |
| 0E | 00045001 | 1 / | .9 | | 60.004 | | | | (12,000) | | 00.00 |
| 05 | 0604562N | | Submarine Tactical Warfare System | | 60,824 | | | | 19,500 | | 80,324 |
| | | 4 / | FY 2019 Appropriated Base | | 60,824 | | | | (4 500) | | |
| | | 1 / | Program increase - submarine launched unmanned aerial system | | | | | | (4,500) | | |
| | | 1 / | Program increase - SBIR technology insertion | | | | | | (10,000) | | |
| | | 1 / | | | | | | | (5,000) | | |

(Dollars in Thousands)

Appropriation Account Title: Fiscal Year Program:

Research, Development, Test, and Evaluation, Navy , 2019/2020 (1319N)

| | | | Line Item | Congre | ase Presented to ess in Printed stification | | Changes Prior to ressional Action | | es Reflecting onal Action/Intent | Congression | Base Reflecting anal/Presidential Action |
|----|----------|-----|--|---------------|---|---------------|--------------------------------------|---------------|-------------------------------------|---------------|--|
| | | | a | Quantity b | Amount c | Quantity d | Amount e | Quantity f | Amount a | Quantity h | Amount i |
| 05 | 0604567N | | Ship Contract Design/ Live Fire T&E | | 60,062 | | | | 11,000 | | 71,062 |
| | | | FY 2019 Appropriated Base | | 60,062 | | | | | | |
| | | 1 / | Program increase - DDG-51 advance degaussing mine protection system retrofit | | | | | | (5,000) | | |
| | | 1 / | Program increase - planning to support fiscal year 2021 award of LHA-9 | | | | | | (6,000) | | |
| 05 | 0604574N | | Navy Tactical Computer Resources | | 4,642 | | | | | | 4,642 |
| | | | FY 2019 Appropriated Base | | 4,642 | | | | | | |
| 05 | 0604601N | | Mine Development | | 25,756 | | | | -4,009 | | 21,747 |
| | | | FY 2019 Appropriated Base | | 25,756 | | | | | | |
| | | 2 / | Encapsulated effector delayed new start | | | | | | (-4,009) | | |
| 05 | 0604610N | | Lightweight Torpedo Development | | 95,147 | | | | -32,000 | | 63,147 |
| | | | FY 2019 Appropriated Base | | 95,147 | | | | | | |
| | | 2 / | 3 . 3 . | | | | | | (-32,000) | | |
| | | | Torpedo) post-system design and engineering funds early to need | | | | | | | | |
| 05 | 0604654N | | Joint Service Explosive Ordnance Development | | 7,107 | | | | | | 7,107 |
| | | | FY 2019 Appropriated Base | | 7,107 | | | | | | |
| 05 | 0604703N | | Personnel, Training, Simulation, and Human Factors | | 6,539 | | | | | | 6,539 |
| | | | FY 2019 Appropriated Base | | 6,539 | | | | | | |
| 05 | 0604727N | | Joint Standoff Weapon Systems | | 441 | | | | | | 441 |
| | | | FY 2019 Appropriated Base | | 441 | | | | | | |
| 05 | 0604755N | | Ship Self Defense (Detect & Control) | | 181,491 | | | | | | 181,491 |
| | | | FY 2019 Appropriated Base | | 180,391 | | | | | | |
| | | | FY 2019 OCO (Title IX) | | 1,100 | | | | | | |
| 05 | 0604756N | | Ship Self Defense (Engage: Hard Kill) | | 178,538 | | | | 14,706 | | 193,244 |
| | | | FY 2019 Appropriated Base | | 178,538 | | | | | | |
| | | 1 / | Program increase - condition based maintenance | | | | | | (8,000) | | |
| | | 1 / | 3 | | | | | | (7,000) | | |
| | | 1 / | | | | | | | (10,000) | | |
| | | 2 / | | | | | | | (-10,294) | | |
| 05 | 0604757N | | Ship Self Defense (Engage: Soft Kill/EW) | | 120,507 | | | | -297 | | 120,210 |
| | | | FY 2019 Appropriated Base | | 120,507 | | | | | | |
| | | | FFRDC Reductions (Section 8024) | | | | | | (-297) | | |
| 05 | 0604761N | | Intelligence Engineering | | 29,715 | | | | -3,750 | | 25,965 |
| | | | FY 2019 Appropriated Base | | 29,715 | | | | | | |
| | | 2 / | Poor justification material | | | | | | (-3,750) | | |

(Dollars in Thousands)

Appropriation Account Title: Fiscal Year Program:

Research, Development, Test, and Evaluation, Navy , 2019/2020 (1319N)

| | | | Line Item | Congre | ase Presented to ess in Printed stification | | Changes Prior to ressional Action | _ | es Reflecting onal Action/Intent | Congression | Base Reflecting onal/Presidential Action |
|----|----------|-----|---|---------------|---|---------------|-----------------------------------|---------------|-------------------------------------|---------------|--|
| | | | a | Quantity b | Amount c | Quantity d | Amount e | Quantity f | Amount q | Quantity h | Amount i |
| 05 | 0604771N | | Medical Development | | 8,095 | - | | | 30,000 | | 38,095 |
| | | | FY 2019 Appropriated Base | | 8,095 | | | | | | |
| | | 1 / | Program increase - military dental research | | | | | | (10,000) | | |
| | | 1 / | Program increase - wound care research | | | | | | (15,000) | | |
| | | 1 / | Program increase - hypoxia research | | | | | | (5,000) | | |
| 05 | 0604777N | | Navigation/ID System | | 121,026 | | | | 5,000 | | 126,026 |
| | | | FY 2019 Appropriated Base | | 121,026 | | | | | | |
| | | 1 / | Program increase - micro-IFF component | | | | | | (5,000) | | |
| 05 | 0604800M | | Joint Strike Fighter (JSF) - EMD | | 66,566 | | | | | | 66,566 |
| | | | FY 2019 Appropriated Base | | 66,566 | | | | | | |
| 05 | 0604800N | | Joint Strike Fighter (JSF) - EMD | | 65,494 | | | | | | 65,494 |
| | | | FY 2019 Appropriated Base | | 65,494 | | | | | | |
| 05 | 0605013M | | Information Technology Development | | 14,005 | | | | -2,975 | | 11,030 |
| | | | FY 2019 Appropriated Base | | 14,005 | | | | | | |
| | | 2 / | Manpower operations systems delayed new start | | | | | | (-2,863) | | |
| | | | FFRDC Reductions (Section 8024) | | | | | | (-112) | | |
| 05 | 0605013N | | Information Technology Development | | 268,567 | | | | -26,457 | | 242,110 |
| | | | FY 2019 Appropriated Base | | 268,567 | | | | | | |
| | | 1 / | Program increase - advanced radar condition based | | | | | | (10,000) | | |
| | | | maintenance | | | | | | | | |
| | | 2 / | NMCI enterprise service tools delayed new start | | | | | | (-2,600) | | |
| | | 2 / | Electronic procurement system contract award delay | | | | | | (-7,591) | | |
| | | 2 / | SUPDESK - timekeeping for all delayed new start | | | | | | (-1,350) | | |
| | | 2 / | Local application rationalization delayed new start | | | | | | (-1,123) | | |
| | | 2 / | Navy personnel and pay excess growth | | | | | | (-9,983) | | |
| | | 2 / | NMMES-TR excess growth | | | | | | (-11,950) | | |
| | | 2 / | Dynamic scheduling unjustified request | | | | | | (-1,200) | | |
| | | 2 / | Vector unjustified request | | | | | | (-660) | | |
| 05 | 0605024N | | Anti-Tamper Technology Support | | 5,618 | | | | | | 5,618 |
| | | | FY 2019 Appropriated Base | | 5,618 | | | | | | |
| 05 | 0605212M | | CH-53K RDTE | | 326,945 | | | | 10,000 | | 336,945 |
| | | | FY 2019 Appropriated Base | | 326,945 | | | | | | |
| | | 1 / | Program increase - common lightweight cargo system | | | | | | (5,000) | | |
| | | 1 / | Program increase - wireless intercom system | | | | | | (5,000) | | |
| 05 | 0605215N | | Mission Planning | | 32,714 | | | | | | 32,714 |
| | | | FY 2019 Appropriated Base | | 32,714 | | | | | | |
| 05 | 0605217N | | Common Avionics | | 51,486 | | | | | | 51,486 |
| | | | FY 2019 Appropriated Base | | 51,486 | | | | | | |
| 05 | 0605220N | | Ship to Shore Connector (SSC) | | 1,444 | | | | | | 1,444 |
| | | | FY 2019 Appropriated Base | | 1,444 | | | | | | |

(Dollars in Thousands)

Appropriation Account Title: Fiscal Year Program:

Research, Development, Test, and Evaluation, Navy , 2019/2020 (1319N)

| | | | Line Item | Congre | ase Presented to ss in Printed tification | | hanges Prior to essional Action | | es Reflecting onal Action/Intent | Congressio | Base Reflecting mal/Presidential Action |
|------|----------|-----|---|---------------|---|---------------|---------------------------------|---------------|-------------------------------------|---------------|---|
| | | | a | Quantity b | Amount c | Quantity d | Amount e | Quantity f | Amount g | Quantity h | Amount i |
| 05 | 0605327N | | T-AO 205 Class | | 1,298 | | | | • | | 1,29 |
| | | | FY 2019 Appropriated Base | | 1,298 | | | | | | |
| 05 | 0605414N | | Unmanned Carrier Aviation (UCA) | | 718,942 | | | | -200,000 | | 518,94 |
| | | | FY 2019 Appropriated Base | | 718,942 | | | | | | |
| | | 2 / | Contract savings | | | | | | (-200,000) | | |
| 05 | 0605450M | | Joint Air-to-Ground Missile (JAGM) | | 6,759 | | | | 9,800 | | 16,55 |
| | | | FY 2019 Appropriated Base | | 6,759 | | | | | | |
| | | 1 / | Program increase - Marine Corps joint air-to-ground missile for fixed wing aircraft | | | | | | (9,800) | | |
| 05 | 0605500N | | Multi-mission Maritime Aircraft (MMA) | | 37,296 | | | | -3,100 | | 34,19 |
| | | | FY 2019 Appropriated Base | | 37,296 | | | | | | |
| | | 2 / | Airborne weapons simulator hardware development early to need | | | | | | (-3,100) | | |
| 05 | 0605504N | | Multi-Mission Maritime (MMA) Increment III | | 160,389 | | | | 3,420 | | 163,80 |
| | | | FY 2019 Appropriated Base | | 160,389 | | | | | | |
| | | 1 / | Program increase - SBIR technology insertion | | | | | | (5,000) | | |
| | | 2 / | | | | | | | (-1,580) | | |
| 05 | 0605611M | | Marine Corps Assault Vehicles System Development & | | 98,223 | | | | -32,086 | | 66,13 |
| | | | Demonstration | | 00.000 | | | | | | |
| | | 2 / | FY 2019 Appropriated Base Management services unjustified request | | 98,223 | | | | (-1,700) | | |
| | | 2 / | , , | | | | | | (-1,700) (-1,700) | | |
| | | 2 / | 9 11 , 1 | | | | | | (-2,286) | | |
| | | 2 / | , | | | | | | (-26,400) | | |
| | | 2.7 | concurrency | | | | | | (-26,400) | | |
| | | | Joint Light Tactical Vehicle (JLTV) System Development | | | | | | | | |
|)5 | 0605813M | | & Demonstration | | 2,260 | | | | -2,260 | | |
| | | | FY 2019 Appropriated Base | | 2,260 | | | | | | |
| | | 2 / | •• • | | , | | | | (-2,260) | | |
| 05 | 0204202N | | DDG-1000 | | 161,264 | | | | -21,000 | | 140,26 |
| | | | FY 2019 Appropriated Base | | 161,264 | | | | , | | , |
| | | 2 / | •• • | | • | | | | (-9,300) | | |
| | | 2 / | Lack of acquisition and test strategies | | | | | | (-11,700) | | |
| 05 | 0304785N | | Tactical Cryptologic Systems | | 44,098 | | | | -1,700 | | 42,39 |
| | | | FY 2019 Appropriated Base | | 44,098 | | | | · | | |
| | | 2 / | Spectral previously funded | | · | | | | (-1,700) | | |
|)5 | 0306250M | | Cyber Operations Technology Development | | 6,808 | | | | | | 6,80 |
| | | | FY 2019 Appropriated Base | | 6,808 | | | | | | ŕ |
| | | 4 / | Cyberspace Activities FY19 | | , | | | | | | |
| ubto | | | | 1 | | | | | | | |

(Dollars in Thousands)

Appropriation Account Title: Fiscal Year Program:

Research, Development, Test, and Evaluation, Navy , 2019/2020 (1319N)

| | | | Program Ba | ase Presented to | Annrassasia | Changes Brief | Cha | oo Boflooting | Program I | Base Reflecting |
|------|-----------------|---|---------------|-----------------------------|---------------|--------------------------------------|---------------|-------------------------------------|---------------|-----------------------------|
| | | Line Item | Congre | ss in Printed tification | | Changes Prior to ressional Action | | es Reflecting onal Action/Intent | _ | onal/Presidential Action |
| | | а | Quantity b | Amount c | Quantity d | Amount e | Quantity f | Amount g | Quantity h | Amount i |
| Budg | et Activity 06: | Management Support | | | | | | - | | |
| 06 | 0604256N | Threat Simulator Development | | 94,576 | | | | | | 94,576 |
| | | FY 2019 Appropriated Base | | 94,576 | | | | | | |
| 06 | 0604258N | Target Systems Development | | 10,981 | | | | | | 10,98 ⁻ |
| | | FY 2019 Appropriated Base | | 10,981 | | | | | | |
| 06 | 0604759N | Major T&E Investment | | 77,014 | | | | 13,500 | | 90,514 |
| | | FY 2019 Appropriated Base | | 77,014 | | | | | | |
| | | Program increase - fifth generation radar ground test upgrades | | | | | | (4,000) | | |
| | | Program increase - complex electronic warfare test equipment | | | | | | (3,500) | | |
| | | 1 / Program increase - ground based sense and avoid | | | | | | (6,000) | | |
| 06 | 0605126N | Joint Theater Air and Missile Defense Organization | | 48 | | | | | | 48 |
| | | FY 2019 Appropriated Base | | 48 | | | | | | |
| 06 | 0605152N | Studies and Analysis Support - Navy | | 3,942 | | | | | | 3,94 |
| | | FY 2019 Appropriated Base | | 3,942 | | | | | | |
| 06 | 0605154N | Center for Naval Analyses | | 48,797 | | | | -6,104 | | 42,69 |
| | | FY 2019 Appropriated Base | | 48,797 | | | | | | |
| | | FFRDC Reductions (Section 8024) | | | | | | (-6,104) | | |
| 06 | 0605285N | Next Generation Fighter | | 5,000 | | | | | | 5,00 |
| | | FY 2019 Appropriated Base | | 5,000 | | | | | | |
| 06 | 0605804N | Technical Information Services | | 1,029 | | | | | | 1,02 |
| | | FY 2019 Appropriated Base | | 1,029 | | | | | | |
| 06 | 0605853N | Management, Technical & International Support | | 87,565 | | | | -633 | | 86,93 |
| | | FY 2019 Appropriated Base | | 87,565 | | | | | | |
| | | FFRDC Reductions (Section 8024) | | | | | | (-633) | | |
| 06 | 0605856N | Strategic Technical Support | | 4,231 | | | | | | 4,23 |
| | | FY 2019 Appropriated Base | | 4,231 | | | | | | |
| 06 | 0605861N | RDT&E Science and Technology Management | | 1,072 | | | | | | 1,07 |
| | 000500011 | FY 2019 Appropriated Base | | 1,072 | | | | | | 07.47 |
| 06 | 0605863N | RDT&E Ship and Aircraft Support | | 97,471 | | | | | | 97,47 |
| 00 | 00050041 | FY 2019 Appropriated Base | | 97,471 | | | | | | 070.00 |
| 06 | 0605864N | Test and Evaluation Support | | 373,834 | | | | | | 373,83 |
| 06 | OCOEOCEN | FY 2019 Appropriated Base | | 373,834 | | | | | | 24 55 |
| 06 | 0605865N | Operational Test and Evaluation Capability | | 21,554 21,554 | | | | | | 21,55 |
| 06 | 0605866N | FY 2019 Appropriated Base Navy Space and Electronic Warfare (SEW) Support | | 21,554 16,227 | | | | | | 16,22 |
| 06 | NOOOCUO | FY 2019 Appropriated Base | | 16,227 | | | | | | 10,22 |

(Dollars in Thousands)

Appropriation Account Title: Fiscal Year Program:

Research, Development, Test, and Evaluation, Navy , 2019/2020 (1319N)

| | | | Line Item | Congre | ase Presented to ss in Printed tification | Approved Changes Prior to Final Congressional Action | | Changes Reflecting Congressional Action/Intent | | Congressio | ase Reflecting nal/Presidential action |
|-------|---------------|---------|---|----------|---|---|--------|---|----------|------------|--|
| | | | а | Quantity | Amount | Quantity | Amount | Quantity | Amount | Quantity | Amount |
| 06 | 0605873M | | Marine Corps Program Wide Support | b | c 24,303 | d | е | Т | -2,765 | h | 21,538 |
| •• | 0000010111 | | FY 2019 Appropriated Base | | 24,303 | | | | 2,. 00 | | 2.,000 |
| | | 2 / | ••• | | 21,000 | | | | (-2,705) | | |
| | | | FFRDC Reductions (Section 8024) | | | | | | (-60) | | |
| 06 | 0605898N | | Management HQ - R&D | | 43,262 | | | | -1,497 | | 41,76 |
| | | | FY 2019 Appropriated Base | | 43,262 | | | | , | | • |
| | | 2 / | Insufficient compliance with congressional direction | | · | | | | (-1,497) | | |
| 06 | 0606355N | | Warfare Innovation Management | | 41,918 | | | | | | 41,918 |
| | | | FY 2019 Appropriated Base | | 41,918 | | | | | | |
| 06 | 0606942M | | Assessments and Evaluations Cyber Vulnerabilities | | 7,000 | | | | | | 7,000 |
| | | | FY 2019 Appropriated Base | | 7,000 | | | | | | |
| 06 | 0606942N | | Assessments and Evaluations Cyber Vulnerabilities | | 48,800 | | | | | | 48,800 |
| | | | FY 2019 Appropriated Base | | 48,800 | | | | | | |
| 06 | 0305327N | | Insider Threat | | 1,682 | | | | | | 1,682 |
| | | | FY 2019 Appropriated Base | | 1,682 | | | | | | |
| 06 | 0902498N | | Management Headquarters (Departmental Support Activities) | | 1,579 | | | | | | 1,579 |
| | | | FY 2019 Appropriated Base | | 1,579 | | | | | | |
| 06 | 1206867N | | SEW Surveillance/Reconnaissance Support | | 8,684 | | | | | | 8,684 |
| | | | FY 2019 Appropriated Base | | 8,684 | | | | | | |
| Subto | tal Budget Ac | ivity 0 | 6: Management Support | | 1,020,569 | | · | | 2,501 | | 1,023,070 |

(Dollars in Thousands)

Appropriation Account Title: Fiscal Year Program:

Research, Development, Test, and Evaluation, Navy , 2019/2020 (1319N)

| | | | Line Item | Congre | ase Presented to ess in Printed stification | | Changes Prior to ressional Action | _ | es Reflecting onal Action/Intent | Congression | Base Reflecting onal/Presidential Action |
|------|-----------------|--------|---|---------------|---|---------------|-----------------------------------|---------------|-------------------------------------|---------------|--|
| | | | a | Quantity b | Amount c | Quantity d | Amount e | Quantity f | Amount q | Quantity h | Amount i |
| Budg | et Activity 07: | Operat | ional System Development | | | - | | | | | • |
| 07 | 0604227N | - | HARPOON Modifications | | 5,426 | | | | -229 | | 5,197 |
| | | | FY 2019 Appropriated Base | | 5,426 | | | | | | |
| | | 2 / | Test support early to need | | | | | | (-229) | | |
| 07 | 0604840M | | F-35 C2D2 | | 259,122 | | | | -25,015 | | 234,107 |
| | | | FY 2019 Appropriated Base | | 259,122 | | | | | | |
| | | 2 / | ECASE excess growth | | | | | | (-7,904) | | |
| | | 2 / | Developmental foundation excess growth | | | | | | (-13,726) | | |
| | | 2 / | Fixed JPO costs excess growth | | | | | | (-3,385) | | |
| 07 | 0604840N | | F-35 C2D2 | | 252,360 | | | | -24,362 | | 227,998 |
| | | | FY 2019 Appropriated Base | | 252,360 | | | | | | |
| | | 2 / | ECASE excess growth | | | | | | (-7,697) | | |
| | | 2 / | Developmental foundation excess growth | | | | | | (-13,368) | | |
| | | 2 / | Fixed JPO costs excess growth | | | | | | (-3,297) | | |
| 07 | 0607658N | | Cooperative Engagement Capability (CEC) | | 130,515 | | | | -1,700 | | 128,815 |
| | | | FY 2019 Appropriated Base | | 130,515 | | | | | | |
| | | 2 / | EASR delayed new start | | | | | | (-1,700) | | |
| 07 | 0607700N | | Deployable Joint Command and Control | | 3,127 | | | | | | 3,127 |
| | | | FY 2019 Appropriated Base | | 3,127 | | | | | | |
| 07 | 0101221N | | Strategic Sub & Weapons System Support | | 157,679 | | | | -9,300 | | 148,379 |
| | | | FY 2019 Appropriated Base | | 157,679 | | | | | | |
| | | 1 / | Program increase - model based systems engineering | | | | | | (15,000) | | |
| | | 1 / | Program increase - autonomous strategic force protection sensor network | | | | | | (2,700) | | |
| | | 2 / | Mk4A shape stable nose tip delayed new start | | | | | | (-3,000) | | |
| | | 2 / | Interoperable warhead unjustified request | | | | | | (-24,000) | | |
| 07 | 0101224N | | SSBN Security Technology Program | | 43,198 | | | | -1,239 | | 41,959 |
| | | | FY 2019 Appropriated Base | | 43,198 | | | | | | |
| | | 2 / | Miscellaneous support unjustified request | | | | | | (-1,000) | | |
| | | | FFRDC Reductions (Section 8024) | | | | | | (-239) | | |
| 07 | 0101226N | | Submarine Acoustic Warfare Development | | 11,311 | | | | | | 11,311 |
| | | | FY 2019 Appropriated Base | | 11,311 | | | | | | |
| 07 | 0101402N | | Navy Strategic Communications | | 39,313 | | | | -652 | | 38,661 |
| | | | FY 2019 Appropriated Base | | 39,313 | | | | | | |
| | | 2 / | Low band universal communication system schedule delays | | | | | | (-625) | | |
| | | | FFRDC Reductions (Section 8024) | | | | | | (-27) | | |
| 07 | 0204136N | | F/A-18 Squadrons | | 193,086 | | | | 11,800 | | 204,886 |
| | | | FY 2019 Appropriated Base | | 193,086 | | | | | | |
| | | 1 / | Program increase - noise reduction research | | | | | | (2,000) | | |
| | | 1 / | Program increase - Navy joint air-to-ground missile for fixed | | | | | | (9,800) | | |
| | | | wing aircraft | | | | | | | | |

(Dollars in Thousands)

Appropriation Account Title: Fiscal Year Program:

Research, Development, Test, and Evaluation, Navy , 2019/2020 (1319N)

| | | | Line Item | Congre | ase Presented to ess in Printed etification | | Changes Prior to ressional Action | _ | es Reflecting onal Action/Intent | Congressi | Base Reflecting onal/Presidential Action |
|----|------------|-----|---|----------|---|----------|-----------------------------------|----------|-------------------------------------|-----------|--|
| | | | a | Quantity | Amount | Quantity | Amount | Quantity | Amount | Quantity | Amount |
| 07 | 0204163N | | Float Tologommunications (Tostical) | b | C 25 044 | d | е | f | g 22.670 | h | i 4 244 |
| 07 | 0204163N | | Fleet Telecommunications (Tactical) | | 25,014 | | | | -23,670 | | 1,344 |
| | | 2 / | FY 2019 Appropriated Base High frequency over-the-horizon robust communications | | 25,014 | | | | (-23,670) | | |
| | | 2 / | enterprise termination | | | | | | (-23,070) | | |
| 07 | 0204228N | | Surface Support | | 11,661 | | | | -1,953 | | 9,708 |
| • | 020 122011 | | FY 2019 Appropriated Base | | 11,661 | | | | .,,,,, | | 0,1.00 |
| | | 2 / | •• • | | , | | | | (-1,953) | | |
| | | | Tomahawk and Tomahawk Mission Planning Center | | | | | | | | |
| 07 | 0204229N | | (TMPC) | | 282,395 | | | | -30,000 | | 252,395 |
| | | | FY 2019 Appropriated Base | | 282,395 | | | | | | |
| | | 2 / | M-code schedule delay | | | | | | (-7,253) | | |
| | | 2 / | Maritime strike concurrency | | | | | | (-17,070) | | |
| | | 2 / | JMEWS schedule delay | | | | | | (-5,677) | | |
| 07 | 0204311N | | Integrated Surveillance System | | 36,959 | | | | 35,000 | | 71,959 |
| | | | FY 2019 Appropriated Base | | 36,959 | | | | | | |
| | | 1 / | 3 | | | | | | (35,000) | | |
| 07 | 0204313N | | Ship-Towed Array Surveillance Systems | | 15,454 | | | | | | 15,454 |
| | | | FY 2019 Appropriated Base | | 15,454 | | | | | | |
| 07 | 0204413N | | Amphibious Tactical Support Units (Displacement Craft) | | 6,073 | | | | | | 6,073 |
| | | | FY 2019 Appropriated Base | | 6,073 | | | | | | |
| 07 | 0204460M | | Ground/Air Task Oriented Radar (G/ATOR) | | 45,029 | | | | -450 | | 44,579 |
| | | | FY 2019 Appropriated Base | | 45,029 | | | | (450) | | |
| | 000457411 | | FFRDC Reductions (Section 8024) | | 404.000 | | | | (-450) | | 404.000 |
| 07 | 0204571N | | Consolidated Training Systems Development | | 104,903 | | | | | | 104,903 |
| 07 | 0204574N | | FY 2019 Appropriated Base | | 104,903 4,544 | | | | | | 4,544 |
| U1 | 0204574N | | Cryptologic Direct Support FY 2019 Appropriated Base | | 4,544 4,544 | | | | | | 4,344 |
| 07 | 0204575N | | Electronic Warfare (EW) Readiness Support | | 66,889 | | | | | | 66,889 |
| 01 | 020437314 | | FY 2019 Appropriated Base | | 66,889 | | | | | | 00,000 |
| 07 | 0205601N | | HARM Improvement | | 120,762 | | | | | | 120,762 |
| • | 02000111 | | FY 2019 Appropriated Base | | 120,762 | | | | | | ,. |
| 07 | 0205604N | | Tactical Data Links | | 104,696 | | | | -15,717 | | 88,979 |
| • | 020000 | | FY 2019 Appropriated Base | | 104,696 | | | | 10,111 | | 00,010 |
| | | 2 / | MIDS increment 2 unclear justification | | , | | | | (-15,717) | | |
| 07 | 0205620N | | Surface ASW Combat System Integration | | 28,421 | | | | -2,100 | | 26,321 |
| | | | FY 2019 Appropriated Base | | 28,421 | | | | , , , , , | | , |
| | | 2 / | • • • | | • | | | | (-2,100) | | |
| | | | delayed new start | | | | | | | | |
| 07 | 0205632N | | MK-48 ADCAP | | 94,155 | | | | -25,900 | | 68,255 |
| | | | FY 2019 Appropriated Base | | 94,155 | | | | | | |
| | | 2 / | TI-1 phasing contract delays | | | | | | (-25,900) | | |

(Dollars in Thousands)

Appropriation Account Title: Fiscal Year Program:

Research, Development, Test, and Evaluation, Navy , 2019/2020 (1319N)

| | | | Line Item | Congre | ase Presented to ss in Printed tification | | hanges Prior to essional Action | | es Reflecting onal Action/Intent | Congressio | ase Reflecting nal/Presidential action |
|----|------------|-----|--|---------------|---|---------------|---------------------------------|---------------|-------------------------------------|---------------|--|
| | | | a | Quantity b | Amount c | Quantity d | Amount e | Quantity f | Amount a | Quantity h | Amount i |
| 07 | 0205633N | | Aviation Improvements | | 121,805 | | - | | 13,018 | | 134,823 |
| | | | FY 2019 Appropriated Base | | 121,805 | | | | | | |
| | | 1 / | 3 | | | | | | (15,000) | | |
| | | 0 / | enhancements | | | | | | (4 000) | | |
| 07 | 00050751 | 2 / | 3, 11 11 | | 447.000 | | | | (-1,982) | | 447.00 |
| 07 | 0205675N | | Operational Nuclear Power Systems | | 117,028 | | | | | | 117,028 |
| 07 | 020024284 | | FY 2019 Appropriated Base | | 117,028 | | | | 2 000 | | 400.044 |
| 07 | 0206313M | | Marine Corps Communications Systems | | 190,909 | | | | -2,096 | | 188,813 |
| | | 2 / | FY 2019 Appropriated Base Information related capabilities delayed new start | | 174,779 | | | | (-1,528) | | |
| | | 2 / | FFRDC Reductions (Section 8024) | | | | | | (-568) | | |
| | | | FY 2019 OCO (Title IX) | | 16,130 | | | | (-500) | | |
| | | | Common Aviation Command and Control System | | , | | | | | | |
| 07 | 0206335M | | (CAC2S) | | 4,826 | | | | -66 | | 4,760 |
| | | | FY 2019 Appropriated Base | | 4,826 | | | | | | |
| | | | FFRDC Reductions (Section 8024) | | · | | | | (-66) | | |
| 07 | 0206623M | | Marine Corps Ground Combat/Supporting Arms Systems | | 97,152 | | | | 3,698 | | 100,850 |
| | | | FY 2019 Appropriated Base | | 97,152 | | | | | | |
| | | 1 / | Program increase - advanced lightweight polymer cased | | | | | | (8,000) | | |
| | | | 7.62mm ammunition | | | | | | | | |
| | | 2 / | 9 , | | | | | | (-2,268) | | |
| | | 2 / | | | | | | | (-1,849) | | |
| | | | need | | | | | | (405) | | |
| 07 | 0206624M | | FFRDC Reductions (Section 8024) | | 20.450 | | | | (-185) -251 | | 20.004 |
| 07 | U2U6624IVI | | Marine Corps Combat Services Support | | 30,156 30,156 | | | | -231 | | 29,90 |
| | | | FY 2019 Appropriated Base FFRDC Reductions (Section 8024) | | 30,130 | | | | (-251) | | |
| 07 | 0206625M | | USMC Intelligence/Electronic Warfare Systems (MIP) | | 39.976 | | | | -2,155 | | 37,82 |
| ٠. | 0200020111 | | FY 2019 Appropriated Base | | 39,976 | | | | 2,100 | | 01,02 |
| | | 2 / | •• • | | 33,013 | | | | (-2,155) | | |
| | | | funded | | | | | | (,, | | |
| 07 | 0206629M | | Amphibious Assault Vehicle | | 22,637 | | | | -1,947 | | 20,690 |
| | | | FY 2019 Appropriated Base | | 22,637 | | | | | | |
| | | 2 / | Program management excess to need | | | | | | (-1,947) | | |
| 07 | 0207161N | | Tactical AIM Missiles | | 40,121 | | | | | | 40,121 |
| | | | FY 2019 Appropriated Base | | 40,121 | | | | | | |
| 07 | 0207163N | | Advanced Medium Range Air-to-Air Missile (AMRAAM) | | 32,473 | | | | -4,238 | | 28,23 |
| | | | FY 2019 Appropriated Base | | 32,473 | | | | | | |
| | | 2 / | • | | | | | | (-1,371) | | |
| | | 2 / | System improvement program efforts schedule delay | | | | | | (-2,867) | i l | |

(Dollars in Thousands)

Appropriation Account Title: Fiscal Year Program:

Research, Development, Test, and Evaluation, Navy , 2019/2020 (1319N)

| | | | Line Item | Congre | ase Presented to ss in Printed tification | | Changes Prior to ressional Action | _ | es Reflecting onal Action/Intent | Congressi | Base Reflecting onal/Presidential Action |
|----|-----------|-----|---|---------------|---|---------------|--------------------------------------|----------|-------------------------------------|-----------|--|
| | | | а | Quantity b | Amount c | Quantity d | Amount e | Quantity | Amount g | Quantity | Amount |
| 07 | 0303138N | | Consolidated Afloat Network Enterprise Services | | 23,697 | u | | ' | <u> </u> | | 23,697 |
| 01 | 030313014 | | (CANES) | | | | | | | | 23,097 |
| | | | FY 2019 Appropriated Base | | 23,697 | | | | | | |
| 07 | 0303140N | | Information Systems Security Program | | 44,228 | | | | | | 44,228 |
| | | | FY 2019 Appropriated Base | | 44,228 | | | | | | |
| | | 4 / | Cyberspace Activities FY19 | | | | | | | | |
| 07 | 0305192N | | Military Intelligence Program (MIP) Activities | | 6,081 | | | | | | 6,081 |
| | | | FY 2019 Appropriated Base | | 6,081 | | | | | | l |
| 07 | 0305204N | | Tactical Unmanned Aerial Vehicles | | 8,529 | | | | | | 8,529 |
| | | | FY 2019 Appropriated Base | | 8,529 | | | | | | l |
| 07 | 0305205N | | UAS Integration and Interoperability | | 41,212 | | | | -16,549 | | 24,663 |
| | | | FY 2019 Appropriated Base | | 41,212 | | | | | | |
| | | 2 / | | | | | | | (-16,549) | | l |
| 07 | 0305208M | | Distributed Common Ground/Surface Systems | | 7,687 | | | | -77 | | 7,610 |
| | | | FY 2019 Appropriated Base | | 7,687 | | | | | | l |
| | | | FFRDC Reductions (Section 8024) | | | | | | (-77) | | l |
| 07 | 0305208N | | Distributed Common Ground/Surface Systems | | 42,846 | | | | | | 42,846 |
| | | | FY 2019 Appropriated Base | | 42,846 | | | | | | |
| 07 | 0305220N | | MQ-4C Triton | | 14,395 | | | | | | 14,395 |
| | | | FY 2019 Appropriated Base | | 14,395 | | | | | | l |
| 07 | 0305231N | | MQ-8 UAV | | 9,843 | | | | 14,300 | | 24,143 |
| | | | FY 2019 Appropriated Base | | 9,843 | | | | | | l |
| | | 1 / | g | | | | | | (5,500) | | l |
| | | 1 / | 3 | | | | | | (8,800) | | l |
| 07 | 0305232M | | RQ-11 UAV | | 524 | | | | | | 524 |
| | | | FY 2019 Appropriated Base | | 524 | | | | | | |
| 07 | 0305234N | | Small (Level 0) Tactical UAS (STUASL0) | | 5,360 | | | | -95 | | 5,265 |
| | | | FY 2019 Appropriated Base | | 5,360 | | | | | | l |
| | | | FFRDC Reductions (Section 8024) | | | | | | (-95) | | l |
| 07 | 0305239M | | RQ-21A | | 10,914 | | | | -4,914 | | 6,000 |
| | | | FY 2019 Appropriated Base | | 10,914 | | | | | | l |
| | | 2 / | Excess to need | | | | | | (-4,914) | | l |
| 07 | 0305241N | | Multi-Intelligence Sensor Development | | 81,231 | | | | | | 81,231 |
| | | | FY 2019 Appropriated Base | | 81,231 | | | | | | |
| 07 | 0305242M | | Unmanned Aerial Systems (UAS) Payloads (MIP) | | 5,956 | | | | | | 5,956 |
| | | | FY 2019 Appropriated Base | | 5,956 | | | | | | |
| 07 | 0305421N | | RQ-4 Modernization | | 219,894 | | | | -491 | | 219,403 |
| | | | FY 2019 Appropriated Base | | 219,894 | | | | | | |
| | | | FFRDC Reductions (Section 8024) | | | | | | (-491) | | |
| 07 | 0308601N | | Modeling and Simulation Support | | 7,097 | | | | | | 7,097 |
| | | | FY 2019 Appropriated Base | | 7,097 | I | | | | I | 1 |

(Dollars in Thousands)

Appropriation Account Title: Fiscal Year Program:

Research, Development, Test, and Evaluation, Navy, 2019/2020 (1319N)

2019

| Line Item | Congre | ase Presented to ss in Printed tification | Final Congressional Action | | | es Reflecting onal Action/Intent | Program Base Reflecting Congressional/Presidential Action | |
|---|---------------|---|----------------------------|-------------|---------------|-------------------------------------|---|-------------|
| a | Quantity b | Amount c | Quantity d | Amount e | Quantity f | Amount | Quantity h | Amount i |
| 07 0702207N Depot Maintenance (Non-IF) | | 36,560 | | • | · | 10,000 | | 46,560 |
| FY 2019 Appropriated Base | | 36,560 | | | | · | | |
| 1 / Program increase - MH-60 SLAP | | | | | | (10,000) | | |
| 07 0708730N Maritime Technology (MARITECH) | | 7,284 | | | | 20,000 | | 27,284 |
| FY 2019 Appropriated Base | | 7,284 | | | | | | |
| Program increase - advanced additive technologies for sustainment of Navy assets | | | | | | (20,000) | | |
| 07 1203109N Satellite Communications (SPACE) | | 39,174 | | | | -5,000 | | 34,174 |
| FY 2019 Appropriated Base | | 39,174 | | | | | | |
| 2 / Management services excess growth | | | | | | (-5,000) | | |
| 07 XXXXXXXXN Classified Programs | | 1,666,785 | | | | 121,000 | | 1,787,785 |
| FY 2019 Appropriated Base | | 1,549,503 | | | | | | |
| 1 / Classified adjustment | | | | | | (121,000) | | |
| FY 2019 OCO (Title IX) | | 117,282 | | | | | | |
| Subtotal Budget Activity 07: Operational System Development | | 5,018,472 | | | | 28,650 | | 5,047,122 |
| Grand Total Research, Development, Test, and Evaluation, Navy, 2019/2020 | | 18,649,478 | | | | 8,336 | | 18,657,814 |
| Financing | | | | | | | | |
| APPROPRIATION, P.L. 115-245 (Base) | | 18,481,666 | | | | 28,898 | | 18,510,564 |
| APPROPRIATION, P.L. 115-245 (OCO) | | 167,812 | | | | 25,000 | | 167,812 |
| 74 1 101 101 101 101 10 2 10 (000) | | 107,012 | | | | | | 107,012 |
| FFRDC Reductions (Section 8024) | | | | | | -20,562 | | |
| Subtotal General Provision Reductions | | | | | | : , = = | | -20,562 |
| TOTAL FINANCING - FY 2019 PROGRAM | | 18,649,478 | | | | 8,336 | | 18,657,814 |

Footnotes:

- 1 / One of the congressional reports specifically provided funds for this item using the phrases "only for" or "only to," or the item appears in one of the project level tables. Congressional prior approval is required before decreasing funds on this program.
- 2 / This effort was specifically reduced by one or more of the congressional committees. Below Threshold Reprogramming (BTR) authority cannot be used to restore specific congressional reductions.
- 4 / Funding was specifically appropriated "only for" the cyberspace activities program as defined by the PPAs that comprise the classified cyberspace activities information technology investment budget request for FY 2019. Prior approval reprogramming is required for all transfers or realignments of appropriated funds out of a PPA supporting the cyberspace activities program into any other PPA. Below Threshold Reprogramming (BTR) authority may be used only when funding is realigned among PPAs within the "cyberspace activities" program that are funded in the same appropriation. The BTR limitations applicable to the appropriation apply.

For Research, Development, Test, and Evaluation, the Below Threshold Reprogramming limitation is \$10 million or 20%, whichever is less, for each budget line item.





TABLE OF CONTENTS **DEPARTMENT OF THE AIR FORCE**

| Appropriation Title P | <u>Page No.</u> |
|--|-----------------|
| Military Personnel, Air Force | AF-1 |
| Reserve Personnel, Air Force | AF-3 |
| National Guard Personnel, Air Force | AF-4 |
| Operation and Maintenance, Air Force | AF-5 |
| Operation and Maintenance, Air Force Reserve | AF-9 |
| Operation and Maintenance, Air National Guard | AF-10 |
| Environmental Restoration, Air Force | AF-12 |
| Aircraft Procurement, Air Force | AF-13 |
| Missile Procurement, Air Force | AF-21 |
| Space Procurement, Air Force | AF-24 |
| Procurement of Ammunition, Air Force | AF-26 |
| Other Procurement, Air Force | AF-28 |
| Research, Development, Test, and Evaluation, Air Force | AF-35 |



(Dollars in Thousands)

Appropriation Account Title: Fiscal Year Program:

Military Personnel, Air Force, 2019/2019 (3500F)

| Line Item | Congres | se Presented to ss in Printed dification | | Changes Prior to ressional Action | | es Reflecting onal Action/Intent | Congressio | Base Reflecting enal/Presidential Action |
|---|---------------|--|---------------|-----------------------------------|---------------|---|---------------|--|
| а | Quantity b | Amount c | Quantity d | Amount e | Quantity f | Amount a | Quantity h | Amount i |
| Budget Activity 01: Pay and Allowances of Officers FY 2019 Appropriated Base 2 / Blended retirement overestimation Excess growth for incentive pays Historical underexecution for special pays FY 2019 OCO (Title IX) | 2 | 9,823,911 9,625,978 197,933 | | · | · | -50,500 (-43,500) (-5,000) (-2,000) | | 9,773,411 |
| Subtotal Budget Activity 01: Pay and Allowances of Officers | | 9,823,911 | | | | -50,500 | | 9,773,411 |
| Budget Activity 02: Pay and Allowances of Enlisted FY 2019 Appropriated Base 2 / Blended retirement overestimation Undistributed - historical unobligated balances Undistributed - rate adjustments Undistributed - revised estimate 1 / Transfer from OM,AF SAG 11C for transition to OCP uniform FY 2019 OCO (Title IX) | | 18,956,375 18,357,239 599,136 | | | | -293,420 (-164,500) (-45,220) (-20,000) (-87,000) (23,300) | | 18,662,955 |
| Subtotal Budget Activity 02: Pay and Allowances of Enlisted | | 18,956,375 | | | | -293,420 | | 18,662,955 |
| Budget Activity 03: Pay and Allowances of Cadets FY 2019 Appropriated Base | | 79,454 79,454 | | | | | | 79,454 |
| Subtotal Budget Activity 03: Pay and Allowances of Cadets | | 79,454 | | | | | | 79,454 |
| Budget Activity 04: Subsistence of Enlisted Personnel FY 2019 Appropriated Base FY 2019 OCO (Title IX) | | 1,302,125 1,151,061 151,064 | | | | | | 1,302,125 |
| Subtotal Budget Activity 04: Subsistence of Enlisted Personnel | | 1,302,125 | | | | | | 1,302,125 |
| Budget Activity 05: Permanent Change of Station Travel FY 2019 Appropriated Base Undistributed - historical unobligated balances Undistributed - rate adjustments | | 1,201,276 1,201,276 | | - | | -105,380 (-99,380) (-6,000) | | 1,095,896 |
| Subtotal Budget Activity 05: Permanent Change of Station Travel | | 1,201,276 | | | | -105,380 | | 1,095,896 |

Military Personnel, Air Force, 2019/2019 (3500F)

Base for Reprogramming Actions

(Dollars in Thousands)

Appropriation Account Title: Fiscal Year Program:

2019

| Line Item | Congre | ase Presented to ess in Printed stification | Approved Changes Prior to Final Congressional Action Changes Reflecting Congressional Action/In | | | | Congression | Base Reflecting enal/Presidential action |
|---|----------|---|--|--------|----------|----------|-------------|--|
| a | Quantity | Amount | Quantity | Amount | Quantity | Amount | Quantity | Amount |
| · · | b | С | d | е | f | g | h | i |
| Budget Activity 06: Other Military Personnel Costs | | 127,378 | | | | -2,020 | | 125,358 |
| FY 2019 Appropriated Base | | 111,003 | | | | | | |
| Undistributed - historical unobligated balances | | , | | | | (-2,400) | | |
| 1 / Program increase for Junior ROTC | | | | | | (380) | | |
| Ţ , | | | | | | (360) | | |
| FY 2019 OCO (Title IX) | | 16,375 | | | | | | |
| Subtotal Budget Activity 06: Other Military Personnel Costs | | 127,378 | | | | -2,020 | | 125,358 |
| Grand Total Military Personnel, Air Force, 2019/2019 | | 31,490,519 | | | | -451,320 | | 31,039,199 |
| Financing | | | | | | | | |
| | | | | | | | | |
| APPROPRIATION, P.L. 115-245 (Base) | | 30,526,011 | | | | -451,320 | | 30,074,691 |
| APPROPRIATION, P.L. 115-245 (OCO) | | 964,508 | | | | | | 964,508 |
| TOTAL FINANCING - FY 2019 PROGRAM | | 31,490,519 | | | | -451,320 | | 31,039,199 |

Footnotes:

- 1 / One of the congressional reports specifically provided funds for this item using the phrases "only for" or "only to," or the item appears in one of the project level tables. Congressional prior approval is required before decreasing funds on this program.
- 2 / This effort was specifically reduced by one or more of the congressional committees. Below Threshold Reprogramming (BTR) authority cannot be used to restore specific congressional reductions.
 - For Military Personnel, the Below Threshold Reprogramming limitation is \$10 million.

Base for Reprogramming Actions (Dollars in Thousands) Appropriation Account Title: Fiscal Year Program: Reserve Personnel, Air Force, 2019/2019 (3700F) 2019 **Program Base Presented to Program Base Reflecting** Approved Changes Prior to **Changes Reflecting** Line Item **Congress in Printed** Congressional/Presidential **Final Congressional Action** Congressional Action/Intent Justification Action Quantity Amount Quantity Amount Quantity Amount Quantity Amount **Budget Activity 01: Reserve Component Training and Support** 1,915,362 -33,880 1,881,482 FY 2019 Appropriated Base 1,894,286 2 / Blended retirement overestimation (-1,000)Undistributed - historical unobligated balances (-20,880)Undistributed - rate adjustments (-1,000)Undistributed - revised estimate (-11,000)FY 2019 OCO (Title IX) 21,076 Subtotal Budget Activity 01: Reserve Component Training and Support 1,915,362 -33,880 1,881,482 Grand Total Reserve Personnel, Air Force, 2019/2019 1,915,362 -33,880 1,881,482 Financing APPROPRIATION, P.L. 115-245 (Base) 1,894,286 -33,880 1,860,406 APPROPRIATION, P.L. 115-245 (OCO) 21,076 21,076 **TOTAL FINANCING - FY 2019 PROGRAM** 1,915,362 -33,880 1,881,482 Footnotes:

^{2 /} This effort was specifically reduced by one or more of the congressional committees. Below Threshold Reprogramming (BTR) authority cannot be used to restore specific congressional reductions.

For Military Personnel, the Below Threshold Reprogramming limitation is \$10 million.

Base for Reprogramming Actions (Dollars in Thousands) Appropriation Account Title: Fiscal Year Program: National Guard Personnel, Air Force, 2019/2019 (3850F) 2019 Program Base Presented to **Program Base Reflecting** Approved Changes Prior to **Changes Reflecting** Line Item **Congress in Printed** Congressional/Presidential **Final Congressional Action** Congressional Action/Intent Justification Action Quantity Amount Quantity Amount Quantity Amount Quantity Amount Budget Activity 01: Reserve Component Training and Support 3,730,840 3,704,540 -26,300 FY 2019 Appropriated Base 3,725,380 1 / Program increase - State Partnership Program (3,600)1 / Trauma Training (1,800)1 / Wildfire Training (500)2 / Blended retirement overestimation (-17,000)Undistributed - historical unobligated balances (-13,200)Undistributed - rate adjustments (-2,000)FY 2019 OCO (Title IX) 5,460 Subtotal Budget Activity 01: Reserve Component Training and Support 3,730,840 -26,300 3,704,540 Grand Total National Guard Personnel, Air Force, 2019/2019 3,730,840 -26,300 3,704,540 Financing APPROPRIATION, P.L. 115-245 (Base) 3.725.380 -26.3003.699.080 APPROPRIATION, P.L. 115-245 (OCO) 5,460 5,460

Footnotes:

- 1 / One of the congressional reports specifically provided funds for this item using the phrases "only for" or "only to," or the item appears in one of the project level tables. Congressional prior approval is required before decreasing funds on this program.
- 2 / This effort was specifically reduced by one or more of the congressional committees. Below Threshold Reprogramming (BTR) authority cannot be used to restore specific congressional reductions.

3.730.840

For Military Personnel, the Below Threshold Reprogramming limitation is \$10 million.

TOTAL FINANCING - FY 2019 PROGRAM

3.704.540

-26.300

Support; and Flying Hour Program.

FY 2019 OCO (Title IX)

Base for Reprogramming Actions (Dollars in Thousands) Appropriation Account Title: Fiscal Year Program: Operation and Maintenance, Air Force, 2019/2019 (3400F) 2019 Program Base Presented to **Program Base Reflecting** Approved Changes Prior to Changes Reflecting Line Item **Congress in Printed** Congressional/Presidential Congressional Action/Intent **Final Congressional Action** Justification Action Quantity Amount Quantity Amount Quantity Amount Quantity Amount а d **Budget Activity 01: Operating Forces** 40.540.105 41.206.167 -666.062 FY 2019 Appropriated Base 33,797,280 1 / Program increase - energy resiliency studies (3.000)1 / Program increase - restoration of U-2 (38,000)1 / Program increase - training ranges upgrades to support (17,400)F-35A beddown 1 / Program increase -civil engineers equipment (5,000)1 / Public Law 115-68 Implementation at Combatant Commands (1,000)Air Force requested transfer to SAG 42B, Service wide (-66,000)Communications from SAG 012D, Cyberspace Activities Excess growth - Contractor Logistics Support and System (-130,892)Support Undistributed - Historical Unobligation (-170,705)Insufficient justification - Primary Combat Forces (-35,500)Undistributed - Overestimation of Civilian FTE Targets (-40,000)Programming error - BACN including transfer to O&M and (-282,000)MILPERS for OCP uniform Transfer to SAG 11Z, Base Support for transition to OCP (35,900)uniform from SAG 11C, Combat Enhancement Forces Transfer to title IX - SAG 011M, Depot Purchase Equipment (-600,000)Maintenance and SAG 011Y, Flying Hour Program Unjustified growth - Air Operations Training (-45,000)Unjustified growth - Depot Purchase Equipment Maintenance (-17,000)Unjustified growth - Flying Hour Program (-160,000)Unjustified growth - Base Support (-14,000)FFRDC (Section 8024) (-5,397)Fuel Increase (Section 8118) (206, 324)3 / The following line items have been identified in the Explanatory Statement as requiring a prior approval reprogramming for transfers in excess of \$15 million out of these lines for Title II funds: Primary Combat Forces; Combat Enhancement Forces; Depot Purchase Equipment Maintenance; Facilities Sustainment, Restoration, & Modernization; Contractor Logistics Support and System

7,408,887

| Base for R | eprog | ramming | Action | S | | | | |
|---|----------|---|--|--------|---|---|------------|--|
| | | Thousands) | | | | | | |
| Appropriation Account Title: | | | | | | Fiscal Year Progra | m: | |
| Operation and Maintenance, Air Force, 2019/2019 (3400F) | | | | | | | 2019 | |
| Line Item | Congre | ase Presented to ss in Printed tification | Approved Changes Prior to Final Congressional Action | | Changes Reflecting Congressional Action/Intent | | Congressio | ase Reflecting nal/Presidential action |
| а | Quantity | Amount | Quantity | Amount | Quantity | Amount | Quantity | Amount |
| 2 / Unjustified growth - Base Support | b | С | d | е | f | g (-30,000) | h | ı ı |
| Air Force requested transfer of CENTCOM OSC-I costs to SAG 015F, Mission Operations - CENTCOM from SAG 042G, Other Service wide Activities Transfer from title II - SAG 011M, Depot Purchase Equipment | | | | | | (45,500) (600,000) | | |
| Maintenance and SAG 011Y, Flying Hour Program Undistributed Appropriation OCO | | | | | | (-21,692) | | |
| Subtotal Budget Activity 01: Operating Forces | | 41,206,167 | | | | -666,062 | | 40,540,105 |
| Budget Activity 02: Mobilization FY 2019 Appropriated Base Undistributed - Historical Unobligation Program decrease not properly accounted - Airlift Operations Unjustified growth - Airlift Operations FFRDC (Section 8024) Fuel Increase (Section 8118) FY 2019 OCO (Title IX) | | 2,846,835 1,452,112 1,394,723 | | | | -127,621 (-186) (-65,000) (-102,392) (-43) (40,000) | | 2,719,214 |
| Subtotal Budget Activity 02: Mobilization | | 2,846,835 | | | | -127,621 | | 2,719,214 |
| Budget Activity 03: Training and Recruiting FY 2019 Appropriated Base 1 / Program increase - Junior ROTC 2 / Excess growth - Civilian Education and Training FFRDC (Section 8024) Undistributed - Historical Unobligation Program decrease not properly accounted - Off-Duty and Voluntary Education FFRDC (Section 8024) Fuel Increase (Section 8118) FY 2019 OCO (Title IX) | | 2,207,544 2,178,214 29,330 | | | | -7,419 (1,000) (-6,873) (-894) (-5,436) (-5,000) (-216) (10,000) | | 2,200,125 |
| Subtotal Budget Activity 03: Training and Recruiting | | 2,207,544 | | | | -7,419 | | 2,200,125 |

Base for Reprogramming Actions (Dollars in Thousands) Appropriation Account Title: Fiscal Year Program: Operation and Maintenance, Air Force, 2019/2019 (3400F) 2019 Program Base Presented to **Program Base Reflecting** Approved Changes Prior to **Changes Reflecting** Line Item **Congress in Printed** Congressional/Presidential Congressional Action/Intent **Final Congressional Action** Justification Quantity Amount Quantity Amount Quantity Amount Quantity Amount **Budget Activity 04: Administration and Service wide Activities** 5.085.811 -63.781 5.022.030 FY 2019 Appropriated Base 4,632,962 1 / Program increase - Civil Air Patrol Corporation (4.006)1 / Program increase - prevention of child abuse and training on (1,000)safe childcare practices 2 / Classified adjustment (-5,500)2 / FFRDC (Section 8024) (-205)2 / Unjustified growth - security clearance investigations (-40,000)Air Force requested transfer to SAG 42B, Service wide (66,000)Communications from SAG 012D, Cyberspace Activities Excess growth - Administration (-25,000)FFRDC (Section 8024) (-5,953)Undistributed - Historical Unobligation (-17,206)Unjustified growth Administration (-20,000)Fuel Increase (Section 8118) (30,000)FY 2019 OCO (Title IX) 452.849 Air Force requested transfer of CENTCOM OSC-I costs to (-45,500)SAG 15F, Mission Operations - USCENTCOM from SAG 042G. Other Service wide Activities **Undistributed Appropriation OCO** (-5,423)Subtotal Budget Activity 04: Administration and Service wide Activities 5,085,811 -63,781 5,022,030 Grand Total Operation and Maintenance, Air Force, 2019/2019 51,346,357 -864,883 50,481,474 Financing APPROPRIATION, P.L. 115-245 (Base) 42,060,568 -1,688,436 40,372,132 APPROPRIATION, P.L. 115-245 (OCO) 9.285.789 542.885 9.828.674 Fuel Increase (Section 8118) 286,324 286,324 FFRDC Reductions (Section 8024) -5,656 -5,656 **Subtotal General Provisions** 280,668 **TOTAL FINANCING - FY 2019 PROGRAM** 51,346,357 -864,883 50,481,474

Base for Reprogramming Actions (Dollars in Thousands) Appropriation Account Title: Fiscal Year Program: Operation and Maintenance, Air Force, 2019/2019 (3400F) 2019 Program Base Presented to **Program Base Reflecting** Approved Changes Prior to **Changes Reflecting** Line Item **Congress in Printed** Congressional/Presidential **Congressional Action/Intent Final Congressional Action** Justification Action Quantity Amount Quantity Quantity Amount Quantity Amount Amount а d Footnotes: 1 / One of the congressional reports specifically provided funds for this item using the phrases "only for" or "only to," or the item appears in one of the project level tables.

- Congressional prior approval is required before decreasing funds on this program.
- 2 / This effort was specifically reduced by one or more of the congressional committees. Below Threshold Reprogramming (BTR) authority cannot be used to restore specific congressional reductions.
- 3 / The following line items have been identified in the Explanatory Statement as requiring a prior approval reprogramming for transfers in excess of \$15 million out of these lines for Title II funds: Primary Combat Forces; Combat Enhancement Forces; Depot Purchase Equipment Maintenance; Facilities Sustainment, Restoration, & Modernization; Contractor Logistics Support and System Support; and Flying Hour Program.
- 4 / Operation and Maintenance, Air Force funding was specifically provided "only for" the cyberspace activities program. These cyberspace activities are defined by the program, project, or activity (PPAs) that comprise the classified cyberspace activities information technology investment budget request for FY 2019. Congressional prior approval reprogramming is required for all transfers or realignments of these funds out of a PPA supporting the cyberspace activities program into any other PPA. Below Threshold Reprogramming (BTR) authority may be used only when funding is realigned among PPAs within the "cyberspace activities" programs that are funded in the same appropriation. The BTR limitations applicable to the appropriation apply.

For Operation and Maintenance, the Below Threshold Reprogramming limitation is \$15 million.

Operation and Maintenance, Air Force Reserve, 2019/2019 (3740F)

Base for Reprogramming Actions

(Dollars in Thousands)

Appropriation Account Title: Fiscal Year Program:

2019

| Line Item | Congres | se Presented to s in Printed ification | | changes Prior to ressional Action | Changes Reflecting Congressional Action/Intent | | Congression | ase Reflecting nal/Presidential ction |
|---|---------------|--|---------------|--------------------------------------|---|---|---------------|---|
| a | Quantity b | Amount c | Quantity d | Amount e | Quantity f | Amount a | Quantity h | Amount i |
| Budget Activity 01: Operating Forces | | 3,212,779 | | <u> </u> | · | -33,496 | | 3,179,283 |
| FY 2019 Appropriated Base Undistributed - Decrease Unaccounted for Program increase not properly accounted - Contractor Logistics Support and System Support Projected under execution - Primary Combat Forces Fuel Increase (Section 8118) 1 / The Primary Combat Forces line item has been identified in the Explanatory Statement as requiring a prior approval reprogramming for transfers in excess of \$15 million out of this line for Title II funds. FY 2019 OCO (Title IX) | | 3,152,279 60,500 | | | | (-8,500) (-9,000) (-50,000) (34,004) | | |
| Subtotal Budget Activity 01: Operating Forces | | 3,212,779 | | | | -33,496 | | 3,179,283 |
| Budget Activity 04: Administration and Service wide Activities FY 2019 Appropriated Base Fiscal year 2018 decrease not properly accounted - Recruiting and Advertising | | 107,955 107,955 | | | | -1,000 (-1,000) | | 106,955 |
| Subtotal Budget Activity 04: Administration and Service wide Activities | | 107,955 | | | | -1,000 | | 106,955 |
| Grand Total Operation and Maintenance, Air Force Reserve, 2019/2019 | | 3,320,734 | | | | -34,496 | | 3,286,238 |
| Financing | | | | | | | | |
| APPROPRIATION, P.L. 115-245 (Base) APPROPRIATION, P.L. 115-245 (OCO) | | 3,260,234 60,500 | | | | -68,500 | | 3,191,734 60,500 |
| Fuel Increase (Section 8118) Subtotal General Provision Additions | | | | | | 34,004 | | 34,004 |
| TOTAL FINANCING - FY 2019 PROGRAM | | 3,320,734 | | | | -34,496 | | 3,286,238 |

Footnotes:

^{1 /} The Primary Combat Forces line item has been identified in the Explanatory Statement as requiring a prior approval reprogramming for transfers in excess of \$15 million out of this line for Title II funds.

For Operation and Maintenance, the Below Threshold Reprogramming limitation is \$15 million.

UNCLASSIFIED Base for Reprogramming Actions (Dollars in Thousands) Appropriation Account Title: Fiscal Year Program: Operation and Maintenance, Air National Guard, 2019/2019 (3840F) 2019 Program Base Presented to **Program Base Reflecting** Approved Changes Prior to **Changes Reflecting** Line Item **Congress in Printed** Congressional/Presidential Congressional Action/Intent **Final Congressional Action** Justification Action Quantity Amount Quantity Amount Quantity Amount Quantity Amount а **Budget Activity 01: Operating Forces** 6.403.063 6,361,246 41.817

| Base for Reprogramming Actions | | | | | | | | | | |
|--|-----------|---|---------------|--|--------|----------|-------------------------------------|--------------------|---|--|
| | | | (Dollars in | Thousands) | | | | | | |
| Appropriation Account | nt Title: | | | | | | | Fiscal Year Progra | am: | |
| Operation and Maintenance, Air National Guard, 2019/2019 (3840F) | | | | | | | 2019 | | | |
| | | | | • | | • | | • | | |
| Line Item | | Program Base Presented to Congress in Printed Justification | | Approved Changes Prior to Final Congressional Action | | | es Reflecting onal Action/Intent | Congression | Program Base Reflecting Congressional/Presidential Action | |
| а | | Quantity | Amount | Quantity | Amount | Quantity | Amount | Quantity | Amount | |
| | | b | С | d | е | f | g | h | i | |
| Footnotes: | 1 / 2 / | One of the congressional reports specifically provided funds from Congressional prior approval is required before decreasing further Aircraft Operations line item has been identified in the Exfor Title II funds. | nds on this p | rogram. | · | • | • • • | | | |

For Operation and Maintenance, the Below Threshold Reprogramming limitation is \$15 million.

Base for Reprogramming Actions (Dollars in Thousands) Appropriation Account Title: Fiscal Year Program: **Environmental Restoration, Air Force, 2019/XXXX (0810FX)** 2019 **Program Base Presented to Program Base Reflecting** Approved Changes Prior to **Changes Reflecting** Line Item **Congress in Printed** Congressional/Presidential **Final Congressional Action** Congressional Action/Intent Justification Action Quantity Amount Quantity Amount Quantity Amount Quantity Amount b d Budget Activity 03: Department of the Air Force 296,808 69,000 365,808 FY 2019 Appropriated Base 296,808 Remediating contamination caused by perfluorinated (80,000)chemicals Transfer to Operation and Maintenance, Air National Guard (-11,000)for execution Subtotal Budget Activity 03: Department of the Air Force 296,808 69,000 365,808 Grand Total Environmental Restoration, Air Force, 2019/XXXX 296,808 69,000 365,808 Financing APPROPRIATION, P.L. 115-245 (Base) 296,808 69,000 365,808 **TOTAL FINANCING - FY 2019 PROGRAM** 296,808 69,000 365,808

Footnotes:

^{1 /} One of the congressional reports specifically provided funds for this item using the phrases "only for" or "only to," or the item appears in one of the project level tables. Congressional prior approval is required before decreasing funds on this program.

(Dollars in Thousands)

Appropriation Account Title: Fiscal Year Program:

Aircraft Procurement, Air Force, 2019/2021 (3010F)

| Line Item | | Program Base Presented to Congress in Printed Justification | | Approved Changes Prior to Final Congressional Action | | Changes Reflecting Congressional Action/Intent | | Program Base Reflecting Congressional/Presidential Action | |
|--|--|---|-------------|---|-------------|---|-------------|---|-------------|
| | | Quantity b | Amount c | Quantity d | Amount e | Quantity f | Amount g | Quantity h | Amount i |
| Budget Activ | rity 01: Combat Aircraft | 1 1 | - | - | - | | 9 | | |
| 01 | F-35 | 48 | 4,261,021 | | | 8 | 600,000 | 56 | 4,861,02° |
| | FY 2019 Appropriated Base | 48 | 4,261,021 | | | | | | |
| | 1 / Program increase - eight aircraft | | | | | (8) | (740,000) | | |
| | 2 / Unit cost savings | | | | | | (-140,000) | | |
| 01 | F-35 Advance Procurement (CY) | | 406,000 | | | | | | 406,000 |
| | FY 2019 Appropriated Base | | 406,000 | | | | | | |
| 01 | C-135B | 2 | 222,176 | | | -1 | -97,176 | 1 | 125,000 |
| | FY 2019 Appropriated Base | 2 | 222,176 | | | | | | |
| | 2 / Second aircraft ahead of need | | | | | (-1) | (-75,802) | | |
| | OC-135 recap integration and risk reduction - transfer to | | | | | | (-21,374) | | |
| | RDTE, AF line 260 (BA 07, PE 030705145F Arms Control | | | | | | | | |
| | Implementation) | | | | | | | | |
| Subtotal Budget Activity 01: Combat Aircraft | | | 4,889,197 | | | | 502,824 | | 5,392,02 |
| Budget Activ | rity 02: Airlift Aircraft | | | | | | | | |
| 02 | C-130J | | 35,858 | | | 8 | 640,000 | 8 | 675,858 |
| | FY 2019 Appropriated Base | | 35,858 | | | | | | |
| | 1 / Program increase - eight aircraft for the Air National Guard | | | | | (8) | (640,000) | | |
| 02 | KC-46A Tanker | 15 | 2,559,911 | | | | -268,979 | 15 | 2,290,93 |
| | FY 2019 Appropriated Base | 15 | 2,559,911 | | | | | | |
| | 2 / Unit cost savings | | | | | | (-75,000) | | |
| | 2 / ICS excess to need | | | | | | (-93,926) | | |
| | 2 / Depot stand up ahead of need | | | | | | (-65,235) | | |
| | 2 / Aircrew training system ahead of need | | | | | | (-34,818) | | |
| 02 | HC-130J | 2 | 229,437 | | | | -45,600 | 2 | 183,837 |
| | FY 2019 Appropriated Base | 1 | 129,437 | | | | | | |
| | 2 / Unit cost growth | | | | | | (-11,000) | | |
| | 2 / Spares funding ahead of need | | | | | | (-23,600) | | |
| | FY 2019 OCO (Title IX) | 1 | 100,000 | | | | | | |
| | 2 / Unit cost growth | | | | | | (-11,000) | | |
| 02 | MC-130J | 6 | 770,201 | | | | -42,322 | 6 | 727,879 |
| | FY 2019 Appropriated Base | 6 | 770,201 | | | | | | |
| | 2 / Unit cost growth | | | | | | (-42,322) | | |
| 02 | MC-130J Advance Procurement (CY) | | 218,000 | | | | | | 218,000 |
| | FY 2019 Appropriated Base | | 218,000 | | | | | | |
| Subtotal Bud | lget Activity 02: Airlift Aircraft | | 3,813,407 | | | | 283,099 | | 4,096,500 |

(Dollars in Thousands)

Appropriation Account Title: Fiscal Year Program:

Aircraft Procurement, Air Force, 2019/2021 (3010F)

| Line Item | | Congres | Program Base Presented to Congress in Printed Justification | | Approved Changes Prior to Final Congressional Action | | Changes Reflecting Congressional Action/Intent | | Program Base Reflecting Congressional/Presidential Action | |
|---|--|---------|---|---------------|---|---------------|---|---------------|---|--|
| | a | | Amount c | Quantity d | Amount e | Quantity f | Amount g | Quantity h | Amount i | |
| Budget Activit | ty 04: Other Aircraft | b | | | | | | | • | |
| 04 | Combat Rescue Helicopter | 10 | 680,201 | | | | -19,843 | 10 | 660,358 | |
| | FY 2019 Appropriated Base | 10 | 680,201 | | | | | | | |
| | 2 / Depot strategy undetermined | | | | | | (-1,843) | | | |
| | 2 / Excess unit cost | | | | | | (-18,000) | | | |
| 04 | Civil Air Patrol A/C | 4 | 2,719 | | | 13 | 8,081 | 17 | 10,800 | |
| | FY 2019 Appropriated Base | 4 | 2,719 | | | | | | | |
| | 1 / Program increase | | | | | (13) | (8,081) | | | |
| 04 | Target Drones | 48 | 139,053 | | | -11 | -38,100 | 37 | 100,953 | |
| | FY 2019 Appropriated Base | 48 | 139,053 | | | | | | | |
| | 2 / Forward financing | | | | | (-11) | (-38,100) | | | |
| 04 | Compass Call Mods | 1 | 108,113 | | | 1 | 108,000 | 2 | 216,113 | |
| | FY 2019 Appropriated Base | 1 | 108,113 | | | | | | | |
| | 1 / Program increase - accelerate fourth EC-37B aircraft | | • | | | (1) | (108,000) | | | |
| 04 | O/A-X Light Attack Aircraft | | | | | , , | 100,000 | | 100,000 | |
| | FY 2019 Appropriated Base | | | | | | • | | , | |
| | Program increase - procurement of aircraft and long lead materials | | | | | | (100,000) | | | |
| 04 | MQ-9 | 29 | 561,447 | | | -5 | -159,844 | 24 | 401,603 | |
| | FY 2019 Appropriated Base | 8 | 221,707 | | | | | | | |
| | 2 / Prior year unit cost savings | | | | | | (-5,664) | | | |
| | 2 / Dual ground control station funding excess to need | | | | | | (-80,140) | | | |
| | FY 2019 OCO (Title IX) | 21 | 339,740 | | | | | | | |
| | 2 / Remove five aircraft for efficient production rate | | | | | (-5) | (-74,040) | | | |
| 04 | RQ-20B Puma | | 13,500 | | | | | | 13,500 | |
| | FY 2019 OCO (Title IX) | | 13,500 | | | | | | | |
| Subtotal Budget Activity 04: Other Aircraft | | | 1,505,033 | | | | -1,706 | | 1,503,327 | |
| Budget Activit | ty 05: Modification of In-service Aircraft | | | | | | | | | |
| 05 | B-2A | | 60,301 | | | | | | 60,301 | |
| | FY 2019 Appropriated Base | | 60,301 | | | | | | , | |
| 05 | B-1B | | 55,290 | | | | -15,600 | | 39,690 | |
| | FY 2019 Appropriated Base | | 51,290 | | | | - 7 | | , | |
| | 2 / Integrated battle station excess to need | | - ,= | | | | (-9,400) | | | |
| | 2 / MIDS-JTRS ahead of need | | | | | | (-3,719) | | | |
| | 2 / Radio crypto ahead of need | | | | | | (-1,181) | | | |
| | 2 / ADS-B out ahead of need | | | | | | (-1,300) | | | |
| | FY 2019 OCO (Title IX) | | 4.000 | | | | (,,,,,,, | | | |

(Dollars in Thousands)

Appropriation Account Title:

Fiscal Year Program:

| Aircraft Pr | <u>ocuremer</u> | nt, Air Force, 2019/2021 (3010F) | | | | | | | 2019 | |
|-------------|-----------------|---|---------------|---|---------------|-----------------------------------|---------------|-------------------------------------|---------------|--|
| | | Line Item | Congres | ise Presented to ss in Printed tification | | Changes Prior to ressional Action | _ | es Reflecting onal Action/Intent | Congression | Base Reflecting onal/Presidential Action |
| | | a | Quantity b | Amount c | Quantity d | Amount e | Quantity f | Amount a | Quantity h | Amount |
| 05 | | B-52 | | 105,519 | | <u> </u> | · | 11,711 | | 117,230 |
| | | FY 2019 Appropriated Base | | 105,519 | | | | | | |
| | 1 / | Program increase - LRASM certification | | | | | | (10,000) | | |
| | 2 / | Crypto mod excess to need | | | | | | (-2,759) | | |
| | 2 / | Tactical Data Link excess to need | | | | | | (-1,526) | | |
| | 2 / | Airspace compliance funding ahead of need | | | | | | (-1,954) | | |
| | | Crypto mod - Air Force requested transfer to RDTE,AF line | | | | | | (-12,000) | | |
| | | 173 (BA 07, PE 0101113F B-52 Squadrons) Tactical Data Link - Air Force requested transfer to RDTE,AF line 173 (BA 07, PE 0101113F B-52 Squadrons) | | | | | | (-1,450) | | |
| | | FY 2019 OCO (Title IX) | | | | | | | | |
| | 1 / | Program increase - B-52 infrared threat defense UON | | | | | | (16,400) | | |
| | | Program increase - B-52 mission data recorder | | | | | | (5,000) | | |
| 05 | | Large Aircraft Infrared Countermeasures | | 149,778 | | | | (0,000) | | 149,778 |
| | | FY 2019 OCO (Title IX) | | 149,778 | | | | | | , |
| 05 | | A-10 | | 109,070 | | | | 58,990 | | 168,060 |
| 00 | | FY 2019 Appropriated Base | | 98,720 | | | | 00,000 | | 100,000 |
| | 1 / | A-10 wing replacements | | 00,. =0 | | | | (65,000) | | |
| | | ADS-B out delay | | | | | | (-6,010) | | |
| | | FY 2019 OCO (Title IX) | | 10,350 | | | | (5,5 1 5) | | |
| 05 | | C-130J | | 10,831 | | | | -10,831 | | |
| 00 | | FY 2019 Appropriated Base | | 10,831 | | | | 10,001 | | |
| | 2 / | Unjustified request | | 10,001 | | | | (-10,831) | | |
| 05 | - / | F-15 | | 548,109 | | | | -101,462 | | 446,647 |
| 03 | | FY 2019 Appropriated Base | | 548,109 | | | | -101,402 | | 770,077 |
| | 1 / | • • • | | 340,103 | | | | (10,000) | | |
| | | IRST - previously funded requirement | | | | | | (-10,000) | | |
| | | APG-82 install cost growth | | | | | | (-6,535) | | |
| | 2 / | • | | | | | | (-6,311) | | |
| | | APG-63 ahead of need | | | | | | (-69,130) | | |
| | | APG-53 installation cost growth | | | | | | (-9,486) | | |
| | 4 / | | | | | | | (-10,000) | | |
| | 4 / | ALQ-128 (BA 05, BLI F01500 F-15 to BA 07, BLI 000075 Other Production Charges) for proper execution | | | | | | (-10,000) | | |
| 05 | | F-16 | | 324,323 | | | | -20,899 | | 303,424 |
| - - | | FY 2019 Appropriated Base | | 324,323 | | | | | | 555, 42- |
| | 2 / | | | 02-7,020 | | | | (-899) | | |
| | 2 / | · | | | | | | (-20,000) | | |

(Dollars in Thousands)

Appropriation Account Title: Fiscal Year Program:

| | | Line Item | Congre | ase Presented to ess in Printed etification | | Changes Prior to ressional Action | _ | es Reflecting onal Action/Intent | Congression | Base Reflecting onal/Presidential Action |
|----|-----|---|---------------|---|---------------|--------------------------------------|---------------|-------------------------------------|---------------|--|
| | | a | Quantity b | Amount c | Quantity d | Amount e | Quantity f | Amount g | Quantity h | Amount i |
| 05 | | F-22A | | 250,710 | | - | - | 10,000 | | 260,710 |
| | | FY 2019 Appropriated Base | | 250,710 | | | | | | |
| | 1 / | Program increase - RAMMP | | | | | | (10,000) | | |
| 05 | | F-35 Modifications | | 247,271 | | | | -10,000 | | 237,271 |
| | | FY 2019 Appropriated Base | | 247,271 | | | | | | |
| | 2 / | Concurrency growth | | | | | | (-10,000) | | |
| 05 | | F-15 EPAW | | 147,685 | | | | 67,200 | | 214,885 |
| | | FY 2019 Appropriated Base | | 147,685 | | | | | | |
| | 1 / | Program increase - restore EPAWSS for F-15C | | | | | | (67,200) | | |
| 05 | | Increment 3.2b | | 9,007 | | | | -7,000 | | 2,007 |
| | | FY 2019 Appropriated Base | | 9,007 | | | | | | |
| | 2 / | Install funding ahead of need | | , | | | | (-7,000) | | |
| 05 | | KC-46A Tanker | | 8,547 | | | | , | | 8,547 |
| | | FY 2019 Appropriated Base | | 8,547 | | | | | | • |
| 05 | | C-5 | | 77,845 | | | | -9,936 | | 67,909 |
| | | FY 2019 Appropriated Base | | 77,845 | | | | ŕ | | , |
| | 2 / | | | , | | | | (-9,936) | | |
| 05 | | C-17A | | 102,121 | | | | -24,900 | | 77,221 |
| | | FY 2019 Appropriated Base | | 102,121 | | | | ŕ | | , |
| | 2 / | Training system ahead of need | | - , | | | | (-24,900) | | |
| 05 | | C-21 | | 17,516 | | | | , , | | 17,516 |
| | | FY 2019 Appropriated Base | | 17,516 | | | | | | ,- |
| 05 | | C-32A | | 4,537 | | | | | | 4,537 |
| | | FY 2019 Appropriated Base | | 4,537 | | | | | | ,,,,, |
| 05 | | C-37A | | 419 | | | | | | 419 |
| | | FY 2019 Appropriated Base | | 419 | | | | | | |
| 05 | | Glider Mods | | 137 | | | | | | 137 |
| | | FY 2019 Appropriated Base | | 137 | | | | | | |
| 05 | | T-6 | | 22,550 | | | | | | 22,550 |
| | | FY 2019 Appropriated Base | | 22,550 | | | | | | , |
| 05 | | T-1 | | 21,952 | | | | | | 21,952 |
| - | | FY 2019 Appropriated Base | | 21,952 | | | | | | 21,332 |
| 05 | | T-38 | | 70,623 | | | | | | 70,623 |
| | | FY 2019 Appropriated Base | | 70,623 | | | | | | 7 0,020 |

(Dollars in Thousands)

Appropriation Account Title: Fiscal Year Program:

| | | Line Item | Congre | ase Presented to ss in Printed tification | | changes Prior to ressional Action | _ | es Reflecting enal Action/Intent | Congressio | ase Reflecting nal/Presidential action |
|------------|-----|--|---------------|---|---------------|--------------------------------------|---------------|-------------------------------------|---------------|--|
| | | a | Quantity b | Amount c | Quantity d | Amount e | Quantity f | Amount q | Quantity h | Amount i |
| 05 | | U-2 Mods | | 56,674 | | | | 9 | | 56,674 |
| | | FY 2019 Appropriated Base | | 48,774 | | | | | | |
| | | FY 2019 OCO (Title IX) | | 7,900 | | | | | | |
| 05 | | KC-10A (ATCA) | | 11,104 | | | | | | 11,104 |
| | | FY 2019 Appropriated Base | | 11,104 | | | | | | |
| 05 | | C-12 | | 4,900 | | | | | | 4,900 |
| | | FY 2019 Appropriated Base | | 4,900 | | | | | | |
| 05 | | VC-25A Mod | | 36,938 | | | | -9,700 | | 27,238 |
| | | FY 2019 Appropriated Base | | 36,938 | | | | | | |
| | 2 / | Chiller replacement terminated | | | | | | (-9,700) | | |
| 05 | | C-40 | | 251 | | | | | | 251 |
| | | FY 2019 Appropriated Base | | 251 | | | | | | |
| 05 | | C-130 | | 22,094 | | | | 159,000 | | 181,094 |
| | | FY 2019 Appropriated Base | | 22,094 | | | | | | |
| | 1 / | Program increase - engine enhancement program | | | | | | (74,000) | | |
| | 1 / | Program increase - eight-blade propeller upgrade | | | | | | (55,000) | | |
| | 1 / | Program increase - C-130H modernization | | | | | | (30,000) | | |
| 05 | | C-130J Mods | | 132,045 | | | | -4,611 | | 127,434 |
| | | FY 2019 Appropriated Base | | 132,045 | | | | | | |
| | 2 / | Block 8.1b kit unit cost growth | | · | | | | (-4,611) | | |
| 05 | | C-135 | | 113,076 | | | | -21,666 | | 91,410 |
| | | FY 2019 Appropriated Base | | 113,076 | | | | • | | • |
| | 2 / | Aero-I SATCOM ahead of need | | • | | | | (-21,666) | | |
| 05 | | OC-135B | | 5,913 | | | | , , | | 5,913 |
| | | FY 2019 Appropriated Base | | 5,913 | | | | | | • |
| 05 | | Compass Call Mods | | 86,285 | | | | 86,000 | | 172,285 |
| | | FY 2019 Appropriated Base | | 49,885 | | | | • | | • |
| | 1 / | Program increase - accelerate fourth EC-37B aircraft | | • | | | | (86,000) | | |
| | | FY 2019 OCO (Title IX) | | 36,400 | | | | , | | |
| 05 | | combat flight inspection (CFIN) | | 499 | | | | | | 499 |
| | | FY 2019 Appropriated Base | | 499 | | | | | | |
| 05 | | RC-135 | | 394,532 | | | | | | 394,532 |
| | | FY 2019 Appropriated Base | | 394,532 | | | | | | , |
| 05 | | E-3 | | 133,906 | | | | -17,041 | | 116,865 |
| - - | | FY 2019 Appropriated Base | | 133,906 | | | | , | | , |
| | 2 / | | | , | | | | (-17,041) | | |

(Dollars in Thousands)

Appropriation Account Title: Fiscal Year Program:

| | | Line Item | Congre | ase Presented to ss in Printed tification | | Changes Prior to ressional Action | | es Reflecting onal Action/Intent | Congression | Base Reflecting onal/Presidential Action |
|----------------|-----------------|---|----------|---|----------|-----------------------------------|----------|-------------------------------------|-------------|--|
| | | a | Quantity | Amount | Quantity | Amount | Quantity | Amount | Quantity | Amount |
| 05 | | E-4 | b | c 67,858 | d | е | f | g | h | 67,858 |
| 03 | | FY 2019 Appropriated Base | | 67,858 | | | | | | 07,636 |
| 05 | | E-8 | | 22,919 | | | | 14,888 | | 37,807 |
| 03 | | FY 2019 Appropriated Base | | 9,919 | | | | 14,000 | | 37,007 |
| | | Air Force requested transfer from RDTE,AF line 213 (BA 07, PE 0207581F Joint Surveillance/Target Attack Radar System (JSTARS)) FY 2019 OCO (Title IX) | | 13,000 | | | | (14,888) | | |
| 05 | | Airborne Warning and Cntr Sys (AWACS) 40/45 | | 57,780 | | | | | | 57,780 |
| | | FY 2019 Appropriated Base | | 57,780 | | | | | | • |
| 05 | | Family of Beyond Line-of-Sight Terminals | | 14,293 | | | | | | 14,293 |
| | | FY 2019 Appropriated Base | | 14,293 | | | | | | |
| 05 | | H-1 | | 2,940 | | | | 8,884 | | 11,824 |
| | | FY 2019 Appropriated Base | | 2,940 | | | | | | |
| | | Air Force requested transfer from line 89 (BA 07, BLI 000075 Other Production Charges to BA 05, BLI 00100 H-1) | | | | | | (8,884) | | |
| 05 | | H-60 | | 96,026 | | | | -4,000 | | 92,026 |
| | | FY 2019 Appropriated Base | | 55,466 | | | | | | |
| | 2 / | | | | | | | (-4,000) | | |
| | | FY 2019 OCO (Title IX) | | 40,560 | | | | | | |
| 05 | | RQ-4 Mods | | 23,715 | | | | 100,000 | | 123,715 |
| | | FY 2019 Appropriated Base | | 23,715 | | | | | | |
| | 1 / | Program increase - Battlefield Airborne Communication Node | | | | | | (100,000) | | |
| 05 | | HC/MC-130 Modifications | | 125,654 | | | | | | 125,654 |
| | | FY 2019 Appropriated Base | | 37,754 | | | | | | |
| 0.5 | | FY 2019 OCO (Title IX) | | 87,900 | | | | 4 000 | | 444.444 |
| 05 | | Other Aircraft | | 115,741 | | | | -4,600 | | 111,141 |
| | 2./ | FY 2019 Appropriated Base FCMT excess to need | | 62,010 | | | | (4 600) | | |
| | 21 | | | E2 724 | | | | (-4,600) | | |
| 05 | | FY 2019 OCO (Title IX) MQ-9 Mods | | 53,731 | | | | | | 171 E10 |
| 05 | | FY 2019 Appropriated Base | | 171,548 171,548 | | | | | | 171,548 |
| 05 | | MQ-9 UAS Payloads | | 16,000 | | | | | | 16,000 |
| UJ | | FY 2019 OCO (Title IX) | | 16,000 | | | | | | 10,000 |
| 05 | | CV-22 Mods | | 60,416 | | | | | | 60,416 |
| 0 5 | | FY 2019 Appropriated Base | | 60,416 | | | | | | 00,410 |
| | | | | | | | | | | |
| Subtotal Bud | Iget Activity 0 | 5: Modification of In-service Aircraft | | 4,117,248 | | | | 254,427 | | 4,371,675 |

(Dollars in Thousands)

Appropriation Account Title: Fiscal Year Program:

| | Line Item | Congre | ase Presented to ess in Printed stification | | Changes Prior to ressional Action | | es Reflecting onal Action/Intent | Congression | Base Reflecting onal/Presidential Action |
|-----------------|---|---------------|---|---------------|-----------------------------------|---------------|---|---------------|--|
| | a | Quantity b | Amount c | Quantity d | Amount e | Quantity f | Amount g | Quantity h | Amount i |
| Budget Activity | 06: Aircraft Spares and Repair Parts | | | u | | | y | | <u> </u> |
| 06 | Initial Spares/Repair Parts FY 2019 Appropriated Base 1 / Program increase - F-35A additional spares 1 / Program increase - F-22 mission critical spares 2 / KC-46 spares excess to requirement 2 / F-15 spares excess to requirement 2 / E-3 spares excess to requirement 5 / Technical Correction - Realignment of Program increase - F-22 mission critical spares (BA 06, BLI 000999 Initial Spares/Repair Parts to BA 07, F02200 F-22A) for proper execution FY 2019 OCO (Title IX) | | 1,047,908 956,408 91,500 | | | | -135,900 (42,000) (50,000) (-133,000) (-29,500) (-15,400) (-50,000) | | 912,008 |
| Subtotal Budge | et Activity 06: Aircraft Spares and Repair Parts | | 1,047,908 | | | | -135,900 | | 912,008 |
| | 07: Aircraft Support Equipment and Facilities | | | | | | | | |
| 07 | Aircraft Replacement Support Equip FY 2019 Appropriated Base FY 2019 OCO (Title IX) Other Production Charges | | 113,770 81,241 32,529 22,000 | | | | | | 113,770 22,000 |
| 07 | FY 2019 OCO (Title IX) Other Production Charges FY 2019 Appropriated Base 2 / Classified adjustment 2 / Classified adjustment 4 / Technical Correction - Realignment of Program increase - ALQ-128 (BA 05, BLI F01500 F-15 to BA 07, BLI 000075 Other Production Charges) for proper execution H-1 Air Force requested transfer to line 62 (BA 07, BLI 000075 Other Production Charges to BA 05, BLI 00100 H-1) | | 22,000 1,502,386 1,502,386 | | | | -104,184 (-28,500) (-76,800) (10,000) (-8,884) | | 1,398,202 |
| 07 | B-2A FY 2019 Appropriated Base | | 1,763 1,763 | | | | | | 1,763 |
| 07 | B-2B FY 2019 Appropriated Base | | 35,861 35,861 | | | | | | 35,861 |
| 07 | B-52 FY 2019 Appropriated Base | | 12,819 12,819 | | | | | | 12,819 |
| 07 | C-17A FY 2019 Appropriated Base | | 10,114 10,114 | | | | | | 10,114 |
| 07 | F-15 FY 2019 Appropriated Base | | 2,545 2,545 | | | | | | 2,545 |

(Dollars in Thousands)

2019

Appropriation Account Title: Fiscal Year Program:

Aircraft Procurement, Air Force, 2019/2021 (3010F)

| | Line Item | Congre | ase Presented to ss in Printed tification | | Changes Prior to ressional Action | | es Reflecting onal Action/Intent | Congression | Base Reflecting onal/Presidential Action |
|--------------|---|---------------|---|---------------|-----------------------------------|----------|-------------------------------------|---------------|--|
| | a | Quantity b | Amount c | Quantity d | Amount e | Quantity | Amount a | Quantity h | Amount |
| 07 | F-16 | | 11,718 | | | | -6,800 | | 4,918 |
| | FY 2019 Appropriated Base | | 11,718 | | | | | | |
| | 2 / AESA - previously funded requirement | | | | | | (-2,600) | | |
| | 2 / Funds excess to need | | | | | | (-4,200) | | |
| 07 | F-22A | | 14,489 | | | | 50,000 | | 64,489 |
| | FY 2019 Appropriated Base | | 14,489 | | | | · | | |
| | 5 / Technical Correction - Realignment of Program increase - F-22 mission critical spares (BA 06, BLI 000999 Initial Spares/Repair Parts to BA 07, F02200 F-22A) for proper execution | | ŕ | | | | (50,000) | | |
| 07 | Other Aircraft | | 9,928 | | | | | | 9,928 |
| | FY 2019 Appropriated Base | | 9,928 | | | | | | -,- |
| 07 | RQ-4 Post Production Charges | | 40,641 | | | | | | 40,641 |
| · · | FY 2019 Appropriated Base | | 40,641 | | | | | | 10,011 |
| 07 | Industrial Responsiveness | | 17,378 | | | | | | 17,378 |
| · · | FY 2019 Appropriated Base | | 17,378 | | | | | | 11,010 |
| 07 | War Consumables | | 29,342 | | | | | | 29,342 |
| · · | FY 2019 Appropriated Base | | 29,342 | | | | | | 20,012 |
| 07 | Classified Programs | | 28,278 | | | | | | 28,278 |
| 01 | FY 2019 Appropriated Base | | 28,278 | | | | | | 20,270 |
| Subtotal Bud | dget Activity 07: Aircraft Support Equipment and Facilities | | 1,853,032 | | | | -60,984 | | 1,792,048 |
| Grand Total | Aircraft Procurement, Air Force, 2019/2021 | | 17,225,825 | | | | 841,760 | | 18,067,585 |
| | Financing | | | | | | , | | , , |
| | APPROPRIATION, P.L. 115-245 (Base) APPROPRIATION, P.L. 115-245 (OCO) | | 16,206,937 1,018,888 | | | | 905,400 -63,640 | | 17,112,337 955,248 |
| | . , | | | | | | | | |
| | TOTAL FINANCING - FY 2019 PROGRAM | | 17,225,825 | | | | 841,760 | | 18,067,585 |

Footnotes:

- 1 / One of the congressional reports specifically provided funds for this item using the phrases "only for" or "only to," or the item appears in one of the project level tables. Congressional prior approval is required before decreasing funds on this program.
- 2 / This effort was specifically reduced by one or more of the congressional committees. Below Threshold Reprogramming (BTR) authority cannot be used to restore specific congressional reductions.
- 4 / Technical Correction Realignment of Program increase ALQ-128 (BA 05, BLI F01500 F-15 to BA 07, BLI 000075 Other Production Charges) for proper execution.
- 5 / Technical Correction Realignment of Program increase F-22 mission critical spares (BA 06, BLI 000999 Initial Spares/Repair Parts to BA 07, F02200 F-22A) for proper execution.
 - For Procurement, the Below Threshold Reprogramming limitation is \$20 million or 20%, whichever is less, for each budget line item.

(Dollars in Thousands)

Appropriation Account Title: Fiscal Year Program:

Missile Procurement, Air Force, 2019/2021 (3020F)

| 2 / Subtotal Budget Activity 01: Budget Activity 02: Other Mi 02 1 / 2 / | Missile Replacement Eq-Ballistic FY 2019 Appropriated Base TERP delays FFRDC Reductions (Section 8024) Ballistic Missiles issiles Joint Air-Surface Standoff Missile FY 2019 Appropriated Base | Quantity b | Amount c 36,786 36,786 36,786 | | Amount e | Quantity f | Amount g -22,859 | Quantity h | Amount i |
|---|--|---------------|---|-----|-------------|---------------|------------------------|---------------|-------------|
| 01 2 / Subtotal Budget Activity 01: Budget Activity 02: Other Mi 02 1 / 2 / | Missile Replacement Eq-Ballistic FY 2019 Appropriated Base TERP delays FFRDC Reductions (Section 8024) Ballistic Missiles issiles Joint Air-Surface Standoff Missile FY 2019 Appropriated Base | | 36,786 36,786 | | · | · | - | | <u> </u> |
| 2 / Subtotal Budget Activity 01: Budget Activity 02: Other Mi 02 1 / 2 / | FY 2019 Appropriated Base TERP delays FFRDC Reductions (Section 8024) Ballistic Missiles issiles Joint Air-Surface Standoff Missile FY 2019 Appropriated Base | | 36,786 | | | | -22,859 | | |
| 2 / Subtotal Budget Activity 01: Budget Activity 02: Other Mi 02 1 / 2 / | TERP delays FFRDC Reductions (Section 8024) Ballistic Missiles issiles Joint Air-Surface Standoff Missile FY 2019 Appropriated Base | | | | | | I | | 13,927 |
| 2 / Subtotal Budget Activity 01: Budget Activity 02: Other Mi 02 1 / 2 / | TERP delays FFRDC Reductions (Section 8024) Ballistic Missiles issiles Joint Air-Surface Standoff Missile FY 2019 Appropriated Base | | 36,786 | | | | | | |
| Subtotal Budget Activity 01: Budget Activity 02: Other Mi 02 1 / 2 / | : Ballistic Missiles issiles Joint Air-Surface Standoff Missile FY 2019 Appropriated Base | | 36,786 | | | | (-18,720) | | |
| Budget Activity 02: Other Mi 02 1 / 2 / | issiles Joint Air-Surface Standoff Missile FY 2019 Appropriated Base | | 36,786 | | | | (-4,139) | | |
| 02 1 / 2 / | Joint Air-Surface Standoff Missile FY 2019 Appropriated Base | | | | | | -22,859 | | 13,927 |
| 02 1 / 2 / | Joint Air-Surface Standoff Missile FY 2019 Appropriated Base | | | | | | | | |
| 1 / 2 / | FY 2019 Appropriated Base | 360 | 492,308 | | | | 110,520 | 360 | 602,828 |
| 2 / | Drogram ingranga | 312 | 430,708 | | | | -,- | | ,- |
| | Program increase | | , | | | | (125,000) | | |
| | Forward financing support costs | | | | | | (-14,480) | | |
| 02 | FY 2019 OCO (Title IX) | 48 | 61,600 | | | | , , | | |
| | LRASM0 | 12 | 44,185 | | | 3 | 10,200 | 15 | 54,38 |
| | FY 2019 Appropriated Base | 12 | 44,185 | | | | | | |
| 1 / | Program increase - restore reduction | | | | | (3) | (10,200) | | |
| 02 | Sidewinder (AIM-9X) | 256 | 121,253 | | | | | 256 | 121,253 |
| | FY 2019 Appropriated Base | 256 | 121,253 | | | | | | |
| 02 | AMRAAM | 222 | 340,486 | | | (-35) | -33,000 | 187 | 307,486 |
| | FY 2019 Appropriated Base | 220 | 337,886 | | | | | | |
| 2 / | Unit cost adjustment | | | | | | (-33,000) | | |
| | Quantity adjustment - updated initial estimate based on | | | | | (-35) | | | |
| | revised pricing | | | | | | | | |
| | FY 2019 OCO (Title IX) | 2 | 2,600 | | | | | | |
| | Predator Hellfire Missile | 4,338 | 368,765 | | | -901 | -80,000 | 3,437 | 288,76 |
| | FY 2019 Appropriated Base | 1,338 | 113,765 | | | (004) | (50,000) | | |
| | Previously funded requirement | | | | | (-901) | (-50,000) | | |
| | Prior year carryover | | | | | | (-30,000) | | |
| | FY 2019 OCO (Title IX) | 3,000 | 255,000 | | | | | | |
| | Small Diameter Bomb | 6,826 | 245,758 | | | -1,082 | -36,400 | 5,744 | 209,35 |
| | FY 2019 Appropriated Base | 2,917 | 105,034 | | | (4.000) | (00, 400) | | |
| | Previously funded requirement | 2 222 | 440 === | | | (-1,082) | (-36,400) | | |
| | FY 2019 OCO (Title IX) | 3,909 | 140,724 | | | | | | 400.00 |
| | SMALL DIAMETER BOMB II | 510 | 100,861 | | | | | 510 | 100,861 |
| | FY 2019 Appropriated Base | 510 | 100,861 | | | | | | |
| | Industry's Preparedness/Pol Prevention | | 787 | | | | | | 78 |
| | FY 2019 Appropriated Base | + | 787 | I I | | | | | |

UNCLASSIFIED Base for Reprogramming Actions (Dollars in Thousands) Appropriation Account Title: Fiscal Year Program: Missile Procurement, Air Force, 2019/2021 (3020F) 2019 Program Base Presented to **Program Base Reflecting** Approved Changes Prior to **Changes Reflecting** Line Item **Congress in Printed** Congressional/Presidential **Final Congressional Action** Congressional Action/Intent Justification Action Quantity Amount Quantity Amount Quantity Amount Quantity Amount **Budget Activity 03: Modification of In-service Missiles** 03 **ICBM FUZE MOD** 15,767 15,767 FY 2019 Appropriated Base 15,767 03 ICBM FUZE MOD Advance Procurement (CY) 4,100 4,100 FY 2019 Appropriated Base 4,100 03 **MM III Modifications** 129,199 -4,607 124,592 FY 2019 Appropriated Base 129,199 2 / LCCBU - savings from single contract award (-550)2 / Unjustified program management growth (-1,500)FFRDC Reductions (Section 8024) (-2,557)03 AGM-65D Maverick 33.890 33.890 288 FY 2019 Appropriated Base FY 2019 OCO (Title IX) 33,602 03 Air Launch Cruise Missile (ALCM) 47,632 47,632

FY 2019 Appropriated Base

Replen Spares/Repair Parts

FY 2019 Appropriated Base

Special Update Programs

Classified Programs

2 / Classified adjustment

FY 2019 Appropriated Base

FY 2019 Appropriated Base

Subtotal Budget Activity 03: Modification of In-service Missiles

Budget Activity 04: Spares and Repair Parts

Subtotal Budget Activity 05: Other Support

Budget Activity 05: Other Support

Subtotal Budget Activity 04: Spares and Repair Parts

04

05

05

47,632

230.588

97,481

97,481

97,481

188,539

188,539

895,183

895,183

1,083,722

-4.607

-35,000

(-35,000)

-35,000

225.981

97,481

97,481

188,539

860,183

1,048,722

Base for Reprogramming Actions (Dollars in Thousands) Appropriation Account Title: Fiscal Year Program: Missile Procurement, Air Force, 2019/2021 (3020F) 2019 **Program Base Presented to Program Base Reflecting** Approved Changes Prior to **Changes Reflecting** Line Item **Congress in Printed** Congressional/Presidential **Final Congressional Action** Congressional Action/Intent Justification Quantity Amount Quantity Amount Quantity Amount Quantity Amount а Grand Total Missile Procurement, Air Force, 2019/2021 3,162,980 -91,146 3,071,834 Financing APPROPRIATION, P.L. 115-245 (Base) 2,669,454 -84,450 2,585,004 APPROPRIATION, P.L. 115-245 (OCO) 493,526 493,526 FFRDC Reductions (Section 8024) -6,696 **Subtotal General Provision Reductions** -6,696 **TOTAL FINANCING - FY 2019 PROGRAM** 3,162,980 3,071,834 -91,146

Footnotes:

- 1 / One of the congressional reports specifically provided funds for this item using the phrases "only for" or "only to," or the item appears in one of the project level tables. Congressional prior approval is required before decreasing funds on this program.
- 2 / This effort was specifically reduced by one or more of the congressional committees. Below Threshold Reprogramming (BTR) authority cannot be used to restore specific congressional reductions.

For Procurement, the Below Threshold Reprogramming limitation is \$20 million or 20%, whichever is less, for each budget line item.

(Dollars in Thousands)

Appropriation Account Title: Fiscal Year Program:

Space Procurement, Air Force, 2019/2021 (3021F)

| | | Line Item | Congre | ase Presented to ess in Printed stification | | Changes Prior to ressional Action | _ | es Reflecting onal Action/Intent | Congressi | Base Reflecting onal/Presidential Action |
|--------------|-----------------|--|---------------|---|---------------|-----------------------------------|---------------|-------------------------------------|---------------|--|
| | | a | Quantity b | Amount C | Quantity d | Amount e | Quantity f | Amount a | Quantity h | Amount |
| Budget Activ | ivity 01: Space | Procurement, Air Force | | , , | | | | 9 | | |
| 01 | | Advanced EHF | | 29,829 | | | | | | 29,829 |
| | | FY 2019 Appropriated Base | | 29,829 | | | | | | |
| 01 | | AF Satellite Comm System | | 35,400 | | | | | | 35,400 |
| | | FY 2019 Appropriated Base | | 35,400 | | | | | | |
| 01 | | Counterspace Systems | | 1,121 | | | | | | 1,121 |
| | | FY 2019 Appropriated Base | | 1,121 | | | | | | |
| 01 | | Family of Beyond Line-of-Sight Terminals | | 27,867 | | | | | | 27,867 |
| | | FY 2019 Appropriated Base | | 27,867 | | | | | | |
| 01 | | Wideband Gapfiller Satellites(Space) | | 61,606 | | | | -49,500 | | 12,106 |
| | | FY 2019 Appropriated Base | | 61,606 | | | | | | |
| | | Commercial Satellite Communications - transfer to RDTE,AF | | | | | | (-49,500) | | |
| | | line 127A (BA05 / 1206445F / Commercial SATCOM) | | | | | | | | |
| 01 | | General Information Tech - Space | | 3,425 | | | | -1,000 | | 2,425 |
| | 0.4 | FY 2019 Appropriated Base | | 3,425 | | | | (4 000) | | |
| | 2 / | , | | | | | | (-1,000) | | |
| 01 | | GPS III Space Segment | | 69,386 | | | | | | 69,386 |
| | | FY 2019 Appropriated Base | | 69,386 | | | | | | |
| 01 | | Global Positioning (Space) | | 2,181 | | | | | | 2,181 |
| | | FY 2019 Appropriated Base | | 2,181 | | | | | | |
| 01 | | INTEG BROADCAST SERV | | 16,445 | | | | | | 16,445 |
| | | FY 2019 Appropriated Base | | 16,445 | | | | | | |
| 01 | | Spaceborne Equip (Comsec) | | 31,895 | | | | -3,417 | | 28,478 |
| | 0./ | FY 2019 Appropriated Base | | 31,895 | | | | (0, 400) | | |
| | 21 | Insufficient justification | | | | | | (-3,400) | | |
| | 4 / | FFRDC Reductions (Section 8024) | | | | | | (-17) | | |
| 04 | 4 / | -, | | 44.005 | | | | | | 44.00 |
| 01 | | MILSATCOM EV 2010 Appropriated Boso | | 11,265 11,265 | | | | | | 11,265 |
| 01 | | FY 2019 Appropriated Base Evolved Expendable Launch Capability | | 709,981 | | | | -50,000 | | 659,981 |
| U I | | | | · | | | | -50,000 | | 059,90 |
| | 2 / | FY 2019 Appropriated Base Historical underrun | | 709,981 | | | | (-50,000) | | |
| 01 | 21 | Evolved Expendable Launch Veh(Space) | 5 | 994,555 | | | | (-30,000) - 40,000 | | 954,555 |
| V I | | FY 2019 Appropriated Base | 5 | 994,555 994,555 | | | | -40,000 | | 954,555 |
| | 2 / | •• • | | 334,333 | | | | (-40,000) | | |
| 01 | 21 | SBIR High (Space) | | 138,397 | | | | - 30,000 | | 108,397 |
| V I | | FY 2019 Appropriated Base | | 138,397 | | | | -30,000 | | 100,397 |
| | 2 / | Early to need | | 130,397 | | | | (-30,000) | | |
| | ۷ / | Lany to need | | l | | | 1 | (-30,000) | I | |

(Dollars in Thousands)

2019

Appropriation Account Title: Fiscal Year Program:

Space Procurement, Air Force, 2019/2021 (3021F)

| Line Item | Congre | ase Presented to ss in Printed tification | | Changes Prior to ressional Action | | es Reflecting onal Action/Intent | Congression | Base Reflecting onal/Presidential Action |
|---|---------------|---|---------------|--------------------------------------|----------|-------------------------------------|---------------|--|
| a | Quantity b | Amount C | Quantity d | Amount e | Quantity | Amount a | Quantity h | Amount |
| 01 NUDET Detection System FY 2019 Appropriated Base | | 7,705 7,705 | | | | <u> </u> | | 7,705 |
| 01 Rocket Systems Launch Program FY 2019 Appropriated Base | | 47,609 47,609 | | | | | | 47,609 |
| 01 Space Fence FY 2019 Appropriated Base 2 / Insufficient justification | | 51,361 51,361 | | | | -5,000 (-5,000) | | 46,361 |
| 01 Space Mods FY 2019 Appropriated Base FFRDC Reductions (Section 8024) | | 148,065 148,065 | | | | -14,211 (-14,211) | | 133,854 |
| 01 Space lift Range System Space FY 2019 Appropriated Base | | 117,637 117,637 | | | | (17,211) | | 117,637 |
| Subtotal Budget Activity 01: Space Procurement, Air Force | | 2,505,730 | | | | -193,128 | | 2,312,602 |
| Budget Activity 02: Spares 02 | | 21,812 21,812 | | | | -5,000 (-5,000) | | 16,812 |
| Subtotal Budget Activity 02: Spares | | 21,812 | | | | -5,000 | | 16,812 |
| Grand Total Space Procurement, Air Force, 2019/2021 | | 2,527,542 | | | | -198,128 | | 2,329,414 |
| Financing | | | | | | | | |
| APPROPRIATION, P.L. 115-245 (Base) | | 2,527,542 | | | | -183,900 | | 2,343,642 |
| FFRDC Reductions (Section 8024) Subtotal General Provision Reductions | | | | | | -14,228 | | -14,228 |
| TOTAL FINANCING - FY 2019 PROGRAM | | 2,527,542 | | | | -198,128 | | 2,329,414 |

Footnotes:

- 2 / This effort was specifically reduced by one or more of the congressional committees. Below Threshold Reprogramming (BTR) authority cannot be used to restore specific congressional reductions.
- 4 / Funding was specifically appropriated "only for" the cyberspace activities program as defined by the PPAs that comprise the classified cyberspace activities information technology investment budget request for FY 2019. Prior approval reprogramming is required for all transfers or realignments of appropriated funds out of a PPA supporting the cyberspace activities program into any other PPA. Below Threshold Reprogramming (BTR) authority may be used only when funding is realigned among PPAs within the "cyberspace activities" program that are funded in the same appropriation. The BTR limitations applicable to the appropriation apply.

For Procurement, the Below Threshold Reprogramming limitation is \$20 million or 20%, whichever is less, for each budget line item.

(Dollars in Thousands)

Appropriation Account Title: Fiscal Year Program:

Procurement of Ammunition, Air Force, 2019/2021 (3011F)

| | | Line Item | Congres | se Presented to s in Printed ification | | Changes Prior to ressional Action | _ | es Reflecting onal Action/Intent | Congression | Base Reflecting onal/Presidential Action |
|--------------|-----------------|---|---------------|--|---------------|-----------------------------------|---------------|-------------------------------------|---------------|--|
| | | a | Quantity b | Amount C | Quantity d | Amount e | Quantity f | Amount g | Quantity h | Amount |
| Budget Activ | vity 01: Procur | ement of Ammo, Air Force | | <u> </u> | _ | | · | 9 | | • |
| 01 | | Rockets | | 345,911 | | | | -74,300 | | 271,61 |
| | | FY 2019 Appropriated Base | | 345,911 | | | | | | |
| | 2 / | Previously funded requirement | | | | | | (-73,300) | | |
| | 2 / | Hardware end item cost growth (2.75 Warhead WP Smoke) | | | | | | (-1,000) | | |
| 01 | | Cartridges | | 193,427 | | | | -5,200 | | 188,22 |
| | | FY 2019 Appropriated Base | | 163,840 | | | | · | | |
| | 2 / | · · · | | | | | | (-5,200) | | |
| | | FY 2019 OCO (Title IX) | | 29,587 | | | | | | |
| 01 | | Practice Bombs | | 20,876 | | | | | | 20,87 |
| | | FY 2019 Appropriated Base | | 20,876 | | | | | | |
| 01 | | General Purpose Bombs | | 811,170 | | | | | | 811,17 |
| | | FY 2019 Appropriated Base | | 259,308 | | | | | | |
| | | FY 2019 OCO (Title IX) | | 551,862 | | | | | | |
| 01 | | Massive Ordnance Penetrator (MOP) | | 38,111 | | | | | | 38,1° |
| | | FY 2019 Appropriated Base | | 38,111 | | | | | | • |
| 01 | | Joint Direct Attack Munition | 36,000 | 972,649 | | | | -50,000 | 36,000 | 922,64 |
| | | FY 2019 Appropriated Base | 7,899 | 234,198 | | | | • | , | • |
| | | FY 2019 OCO (Title IX) | 28,101 | 738,451 | | | | | | |
| | 2 / | Previously funded requirement | | , | | | | (-50,000) | | |
| 01 | | B61 | 250 | 109,292 | | | | -9,800 | 250 | 99,49 |
| | | FY 2019 Appropriated Base | 250 | 109,292 | | | | • | | • |
| | 2 / | •• • | | , | | | | (-9,800) | | |
| 01 | | B61 Advance Procurement (CY) | | 52,731 | | | | , , | | 52,73 |
| | | FY 2019 Appropriated Base | | 52,731 | | | | | | · |
| 01 | | Cad/Pad | | 51,455 | | | | | | 51,45 |
| | | FY 2019 Appropriated Base | | 51,455 | | | | | | , |
| 01 | | Explosive Ordnance Disposal (EOD) | | 6,038 | | | | | | 6,03 |
| | | FY 2019 Appropriated Base | | 6,038 | | | | | | , , , |
| 01 | | Spares And Repair Parts | | 524 | | | | -524 | | |
| | | FY 2019 Appropriated Base | | 524 | | | | | | |
| | 2 / | Unjustified request | | | | | | (-524) | | |
| 01 | _, | Modifications | | 1,270 | | | | -423 | | 84 |
| | | FY 2019 Appropriated Base | | 1,270 | | | | .20 | | 0- |
| | 2/ | Insufficient budget justification | | 1,210 | | | | (-423) | | |
| 01 | - / | Items Less Than \$5,000,000 | | 4,604 | | | | -1,534 | | 3,07 |
| | | FY 2019 Appropriated Base | | 4,604 | | | | 1,004 | | 5,01 |
| | 2 / | Insufficient budget justification | | 4,004 | | | | (-1,534) | | |

(Dollars in Thousands)

Appropriation Account Title: Fiscal Year Program:

Procurement of Ammunition, Air Force, 2019/2021 (3011F)

2019

| | | | | | | | | • | |
|-----------------|---|---------------|--|---------------|---------------------------------------|----------|-------------------------------------|---------------|--|
| | Line Item | Congre | ase Presented to ess in Printed etification | | Changes Prior to pressional Action | _ | es Reflecting onal Action/Intent | Congression | Base Reflecting onal/Presidential Action |
| | a | Quantity b | Amount c | Quantity d | Amount e | Quantity | Amount a | Quantity h | Amount |
| 01 | Flares FY 2019 Appropriated Base FY 2019 OCO (Title IX) Fuzes FY 2019 Appropriated Base 2 / Unit cost discrepancy and support cost growth (FMU-139 FY 2019 OCO (Title IX) | 5 | 137,402 125,286 12,116 190,358 109,358 | | - | | - 9,667 (-9,667) | | 137,402 180,691 |
| Subtotal Budge | et Activity 01: Procurement of Ammo, Air Force | | 2,935,818 | | | | -151,448 | | 2,784,370 |
| Budget Activity | y 02: Weapons | | | | | | | | |
| 02 | Small Arms | | 73,002 | | | | | | 73,002 |
| | FY 2019 Appropriated Base | | 64,502 | | | | | | |
| | FY 2019 OCO (Title IX) | | 8,500 | | | | | | |
| Subtotal Budge | et Activity 02: Weapons | | 73,002 | | | | | | 73,002 |
| Grand Total Pr | rocurement of Ammunition, Air Force, 2019/2021 | | 3,008,820 | | | | -151,448 | | 2,857,372 |
| | Financing | | | | | | | | |
| | APPROPRIATION, P.L. 115-245 (Base) APPROPRIATION, P.L. 115-245 (OCO) | | 1,587,304 1,421,516 | | | | -101,448 -50,000 | | 1,485,856 1,371,516 |
| | TOTAL FINANCING - FY 2019 PROGRAM | | 3,008,820 | | | | -151,448 | | 2,857,372 |

Footnotes:

^{2 /} This effort was specifically reduced by one or more of the congressional committees. Below Threshold Reprogramming (BTR) authority cannot be used to restore specific congressional reductions.

For Procurement, the Below Threshold Reprogramming limitation is \$20 million or 20%, whichever is less, for each budget line item.

(Dollars in Thousands)

Appropriation Account Title: Fiscal Year Program:

| | Line Item | Congre | ase Presented to ss in Printed tification | | Changes Prior to ressional Action | | es Reflecting onal Action/Intent | Congression | Base Reflecting onal/Presidential Action |
|---------------|---|---------------|---|---------------|-----------------------------------|---------------|-------------------------------------|---------------|--|
| | a | Quantity b | Amount c | Quantity d | Amount e | Quantity f | Amount q | Quantity h | Amount i |
| Budget Activi | ty 02: Vehicular Equipment | | | - u | J | | 9 | | • |
| 02 | Passenger Carrying Vehicles | | 16,629 | | | | | | 16,629 |
| | FY 2019 Appropriated Base | | 6,949 | | | | | | |
| | FY 2019 OCO (Title IX) | | 9,680 | | | | | | |
| 02 | Medium Tactical Vehicle | | 45,682 | | | | | | 45,682 |
| | FY 2019 Appropriated Base | | 36,002 | | | | | | |
| | FY 2019 OCO (Title IX) | | 9,680 | | | | | | |
| 02 | Cap Vehicles | | 1,022 | | | | 678 | | 1,700 |
| | FY 2019 Appropriated Base | | 1,022 | | | | | | |
| | 1 / Program increase | | | | | | (678) | | |
| 02 | Cargo and Utility Vehicles | | 62,376 | | | | | | 62,376 |
| | FY 2019 Appropriated Base | | 42,696 | | | | | | |
| | FY 2019 OCO (Title IX) | | 19,680 | | | | | | |
| 02 | Joint Light Tactical Vehicle | | 30,145 | | | | 16,032 | | 46,177 |
| | FY 2019 Appropriated Base | | 30,145 | | | | | | |
| | 2 / Unit cost adjustment | | | | | | (-1,450) | | |
| | FY 2019 OCO (Title IX) | | | | | | | | |
| | 2 / JLTV unit cost adjustment | | | | | | (-7,268) | | |
| | Transfer from line 6 (BA02 / 823230 / Security And Tactical | | | | | | (24,750) | | |
| | Vehicles) | | | | | | | | |
| 02 | Security And Tactical Vehicles | | 26,110 | | | | -24,997 | | 1,113 |
| | FY 2019 Appropriated Base | | 1,230 | | | | (0 4=) | | |
| | Undistributed reduction (FFRDC requirements overestimated) | | | | | | (-247) | | |
| | FY 2019 OCO (Title IX) | | 24,880 | | | | (01750) | | |
| | Transfer to line 5 (BA02 / 823210 / Joint Light Tactical | | | | | | (-24,750) | | |
| 02 | Special Purpose Vehicles | | 77,683 | | | | | | 77,683 |
| | FY 2019 Appropriated Base | | 43,003 | | | | | | |
| | FY 2019 OCO (Title IX) | | 34,680 | | | | | | |
| 02 | Fire Fighting/Crash Rescue Vehicles | | 33,064 | | | | | | 33,064 |
| | FY 2019 Appropriated Base | | 23,328 | | | | | | |
| | FY 2019 OCO (Title IX) | | 9,736 | | | | | | |
| 02 | Materials Handling Vehicles | | 36,217 | | | | | | 36,217 |
| | FY 2019 Appropriated Base | | 11,537 | | | | | | |
| | FY 2019 OCO (Title IX) | | 24,680 | | | | | | |
| 02 | Runway Snow Remov And Cleaning Equ | | 47,280 | | | | | | 47,280 |
| | FY 2019 Appropriated Base | | 37,600 | | | | | | |
| | FY 2019 OCO (Title IX) | | 9,680 | | | | | | |

(Dollars in Thousands)

Appropriation Account Title: Fiscal Year Program:

| | Line Item | Congre | ase Presented to ess in Printed etification | | Changes Prior to ressional Action | _ | es Reflecting onal Action/Intent | Congressio | Base Reflecting mal/Presidential action |
|--------------|--|---------------|---|---------------|-----------------------------------|---------------|-------------------------------------|---------------|---|
| | a | Quantity b | Amount c | Quantity d | Amount e | Quantity f | Amount a | Quantity h | Amount i |
| 02 | Base Maintenance Support Vehicles | | 114,603 | | | | Ĭ | | 114,603 |
| | FY 2019 Appropriated Base | | 104,923 | | | | | | |
| | FY 2019 OCO (Title IX) | | 9,680 | | | | | | |
| Subtotal Bud | dget Activity 02: Vehicular Equipment | | 490,811 | | | | -8,287 | | 482,524 |
| Budget Activ | vity 03: Electronics and Telecommunications Equipment | | | | | | | | |
| 03 | Comsec Equipment | | 114,372 | | | | -10,142 | | 104,230 |
| | FY 2019 Appropriated Base | | 114,372 | | | | | | |
| | 2 / VACM late contract award | | | | | | (-1,023) | | |
| | 2 / Unjustified growth for COMSEC equipment | | | | | | (-8,300) | | |
| | Undistributed reduction (FFRDC requirements overestimated) | | | | | | (-819) | | |
| | 4 / Cyberspace Activities FY19 | | | | | | | | |
| 03 | International Intel Tech & Architectures | | 8,290 | | | | | | 8,290 |
| | FY 2019 Appropriated Base | | 8,290 | | | | | | |
| 03 | Intelligence Training Equipment | | 2,099 | | | | -500 | | 1,599 |
| | FY 2019 Appropriated Base | | 2,099 | | | | | | |
| | 2 / Insufficient justification/underexecution | | | | | | (-500) | | |
| 03 | Intelligence Comm Equipment | | 43,571 | | | | -21,851 | | 21,720 |
| | FY 2019 Appropriated Base | | 37,415 | | | | | | |
| | 2 / FSST previously funded | | | | | | (-21,269) | | |
| | Undistributed reduction (FFRDC requirements overestimated) | | | | | | (-582) | | |
| | FY 2019 OCO (Title IX) | | 6,156 | | | | | | |
| 03 | Air Traffic Control & Landing Sys | | 114,821 | | | | -31,091 | | 83,730 |
| | FY 2019 Appropriated Base | | 57,937 | | | | | | |
| | 1, 6 / Precision approach radar | | | | | | (5,000) | | |
| | 2 / Maintain program affordability - D-RAPCON | | | | | | (-15,000) | | |
| | Undistributed reduction (FFRDC requirements overestimated) | | | | | | (-191) | | |
| | FY 2019 OCO (Title IX) | | 56,884 | | | | | | |
| | 2 / D-RAPCON cost growth | | | | | | (-20,900) | | |
| 03 | Battle Control System - Fixed | | 3,012 | | | | -163 | | 2,849 |
| | FY 2019 Appropriated Base | | 3,012 | | | | | | |
| | Undistributed reduction (FFRDC requirements overestimated) | | | | | | (-163) | | |
| 03 | Theater Air Control Sys Improvemen | | 19,989 | | | | -565 | | 19,424 |
| | FY 2019 Appropriated Base | | 19,989 | | | | | | |
| | Undistributed reduction (FFRDC requirements overestimated) | | | | | | (-565) | | |

(Dollars in Thousands)

Appropriation Account Title: Fiscal Year Program:

| | | Line Item | Congre | ase Presented to ss in Printed tification | | Changes Prior to ressional Action | _ | es Reflecting onal Action/Intent | Congressio | Base Reflecting enal/Presidential Action |
|----|-----|--|---------------|---|---------------|-----------------------------------|----------|-------------------------------------|---------------|--|
| | | a | Quantity b | Amount c | Quantity d | Amount e | Quantity | Amount | Quantity h | Amount : |
| 03 | | Weather Observation Forecast | b | 45,020 | u | е | ı | 7,093 | 11 | 52,113 |
| | | FY 2019 Appropriated Base | | 45,020 | | | | | | |
| | 1 / | Portable doppler radar | | | | | | (7,500) | | |
| | | Undistributed reduction (FFRDC requirements overestimated) | | | | | | (-407) | | |
| 03 | | Strategic Command And Control | | 32,836 | | | | | | 32,836 |
| | | FY 2019 Appropriated Base | | 32,836 | | | | | | |
| 03 | | Cheyenne Mountain Complex | | 12,454 | | | | -451 | | 12,003 |
| | | FY 2019 Appropriated Base | | 12,454 | | | | | | |
| | | Undistributed reduction (FFRDC requirements overestimated) | | | | | | (-451) | | |
| 03 | | Mission Planning Systems | | 14,263 | | | | -2,171 | | 12,092 |
| | | FY 2019 Appropriated Base | | 14,263 | | | | | | |
| | 2 / | Underexecution | | | | | | (-2,000) | | |
| | | Undistributed reduction (FFRDC requirements overestimated) | | | | | | (-171) | | |
| 03 | | Integrated Strat Plan & Analy Network (ISPAN) | | 7,769 | | | | -432 | | 7,337 |
| | | FY 2019 Appropriated Base | | 7,769 | | | | | | |
| | | Undistributed reduction (FFRDC requirements overestimated) | | | | | | (-432) | | |
| 03 | | General Information Technology | | 40,450 | | | | -10,578 | | 29,872 |
| | | FY 2019 Appropriated Base | | 40,450 | | | | | | |
| | 2 / | Historical underexecution | | | | | | (-10,000) | | |
| | | Undistributed reduction (FFRDC requirements overestimated) | | | | | | (-578) | | |
| | 4 / | Cyberspace Activities FY19 | | | | | | | | |
| 03 | | AF Global Command & Control Sys | | 6,619 | | | | -467 | | 6,152 |
| | | FY 2019 Appropriated Base | | 6,619 | | | | | | |
| | | Undistributed reduction (FFRDC requirements overestimated) | | | | | | (-467) | | |
| 03 | | Mobility Command And Control | | 10,192 | | | | | | 10,192 |
| | | FY 2019 Appropriated Base | | 10,192 | | | | | | |
| 03 | | Air Force Physical Security System | | 205,549 | | | | -116,661 | | 88,888 |
| | | FY 2019 Appropriated Base | | 159,313 | | | | | | |
| | 2 / | Previously funded requirement | | | | | | (-114,200) | | |
| | | Undistributed reduction (FFRDC requirements overestimated) | | | | | | (-2,461) | | |
| | | FY 2019 OCO (Title IX) | | 46,236 | | | | | | |

(Dollars in Thousands)

Appropriation Account Title: Fiscal Year Program:

| | | Line Item | Congre | ase Presented to ss in Printed tification | | Changes Prior to ressional Action | | es Reflecting onal Action/Intent | Congression | Base Reflecting onal/Presidential Action |
|----|-----|--|---------------|---|---------------|-----------------------------------|---------------|-------------------------------------|---------------|--|
| | | а | Quantity b | Amount c | Quantity d | Amount e | Quantity f | Amount a | Quantity h | Amount i |
| 03 | | Combat Training Ranges | | 132,675 | | - | | 102,523 | | 235,198 |
| | | FY 2019 Appropriated Base | | 132,675 | | | | (40.000) | | |
| | 1 / | Program increase - ANG electronic warfare range requirements - threat emitters | | | | | | (40,000) | | |
| | 1 / | · | | | | | | (63,500) | | |
| | | support F-35A beddown | | | | | | , , | | |
| | | Undistributed reduction (FFRDC requirements overestimated) | | | | | | (-977) | | |
| 03 | | Minimum Essential Emergency Comm N | | 140,875 | | | | | | 140,875 |
| | | FY 2019 Appropriated Base | | 140,875 | | | | | | |
| 03 | | Wide Area Surveillance (WAS) | | 92,104 | | | | -5,000 | | 87,104 |
| | | FY 2019 Appropriated Base | | 92,104 | | | | | | |
| | 2 / | Program excess | | | | | | (-5,000) | | |
| 03 | | C3 Countermeasures | | 45,152 | | | | -15,151 | | 30,001 |
| | | FY 2019 Appropriated Base | | 45,152 | | | | | | |
| | 2 / | Underexecution | | | | | | (-15,000) | | |
| | | Undistributed reduction (FFRDC requirements overestimated) | | | | | | (-151) | | |
| | 4 / | -71 | | | | | | | | |
| 03 | | GCSS-AF Fos | | 483 | | | | | | 483 |
| | | FY 2019 Appropriated Base | | 483 | | | | | | |
| 03 | | Defense Enterprise Accounting & Mgt Sys | | 802 | | | | | | 802 |
| | | FY 2019 Appropriated Base | | 802 | | | | | | |
| 03 | | Maintenance Repair & Overhaul Initiative | | 12,207 | | | | | | 12,207 |
| | | FY 2019 Appropriated Base | | 12,207 | | | | | | |
| 03 | | Theater Battle Mgt C2 System | | 10,144 | | | | -4,953 | | 5,191 |
| | 0.1 | FY 2019 Appropriated Base | | 7,644 | | | | (0 400) | | |
| | 2 / | , | | | | | | (-2,120) | | |
| | | Undistributed reduction (FFRDC requirements overestimated) | | 0.500 | | | | (-333) | | |
| | 2./ | FY 2019 OCO (Title IX) | | 2,500 | | | | (2 500) | | |
| 00 | 2 / | · | | 40.000 | | | | (-2,500) | | 20 522 |
| 03 | | Air & Space Operations Center (AOC) | | 40,066 | | | | -1,477 | | 38,589 |
| | | FY 2019 Appropriated Base | | 40,066 | | | | (1,477) | | |
| | | Undistributed reduction (FFRDC requirements overestimated) | | | | | | (-1,477) | | |

(Dollars in Thousands)

Appropriation Account Title: Fiscal Year Program:

| | | Line Item | Congre | ase Presented to ss in Printed tification | | Changes Prior to ressional Action | | es Reflecting onal Action/Intent | Congression | Base Reflecting onal/Presidential Action |
|---------------|------------------|--|---------------|---|---------------|-----------------------------------|---------------|-------------------------------------|---------------|--|
| | | а | Quantity b | Amount c | Quantity d | Amount e | Quantity f | Amount a | Quantity h | Amount i |
| 03 | | Base Information Transpt Infrast (BITI) Wired | _ | 22,357 | <u> </u> | | | -5,086 | | 17,271 |
| | | FY 2019 Appropriated Base | | 22,357 | | | | | | |
| | 2 / | Underexecution | | | | | | (-5,000) | | |
| | | Undistributed reduction (FFRDC requirements overestimated) | | | | | | (-86) | | |
| 03 | | AFNET | | 102,836 | | | | -30,240 | | 72,596 |
| | | FY 2019 Appropriated Base | | 102,836 | | | | | | |
| | 2 / | , , , | | | | | | (-26,000) | | |
| | | Undistributed reduction (FFRDC requirements overestimated) | | | | | | (-4,240) | | |
| | 4 / | Cyberspace Activities FY19 | | | | | | | | |
| 03 | | Joint Communications Support Element (JCSE) | | 3,145 | | | | | | 3,145 |
| | | FY 2019 Appropriated Base | | 3,145 | | | | | | |
| 03 | | USCENTCOM | | 13,194 | | | | -5,000 | | 8,194 |
| | | FY 2019 Appropriated Base | | 13,194 | | | | | | |
| | 2 / | Underexecution | | | | | | (-5,000) | | |
| 03 | | Tactical C-E Equipment | | 189,142 | | | | -11,582 | | 177,560 |
| | | FY 2019 Appropriated Base | | 161,231 | | | | | | |
| | 2 / | Carryover | | | | | | (-10,000) | | |
| | | Undistributed reduction (FFRDC requirements overestimated) | | | | | | (-1,582) | | |
| | | FY 2019 OCO (Title IX) | | 27,911 | | | | | | |
| 03 | | Radio Equipment | | 12,142 | | | | -181 | | 11,961 |
| | | FY 2019 Appropriated Base | | 12,142 | | | | | | |
| | | Undistributed reduction (FFRDC requirements overestimated) | | | | | | (-181) | | |
| 03 | | CCTV/Audiovisual Equipment | | 6,505 | | | | -3,500 | | 3,005 |
| | | FY 2019 Appropriated Base | | 6,505 | | | | | | |
| | 2 / | , | | | | | | (-3,500) | | |
| 03 | | Base Comm Infrastructure | | 169,404 | | | | -15,748 | | 153,656 |
| | | FY 2019 Appropriated Base | | 169,404 | | | | | | |
| | 2 / | | | | | | | (-15,000) | | |
| | | Undistributed reduction (FFRDC requirements overestimated) | | | | | | (-748) | | |
| 03 | | Comm Elect Mods | | 10,654 | | | | | | 10,654 |
| | | FY 2019 Appropriated Base | | 10,654 | | | | | | |
| Subtotal Budg | get Activity 03: | Electronics and Telecommunications Equipment | | 1,685,193 | | | | -183,374 | | 1,501,819 |

(Dollars in Thousands)

Appropriation Account Title: Fiscal Year Program:

| | Line Item | Congre | se Presented to ss in Printed tification | | Changes Prior to ressional Action | _ | es Reflecting onal Action/Intent | Congression | Base Reflecting onal/Presidential Action |
|--------------|--|---------------|--|---------------|-----------------------------------|---------------|-------------------------------------|---------------|--|
| | a | Quantity b | Amount c | Quantity d | Amount e | Quantity f | Amount q | Quantity h | Amount |
| Budget Activ | vity 04: Other base maintenance and support equipment | | | u | | | y | | ' |
| 04 | Personal Safety and Rescue Equipment | | 65,506 | | | | | | 65,506 |
| | FY 2019 Appropriated Base | | 51,906 | | | | | | |
| | FY 2019 OCO (Title IX) | | 13,600 | | | | | | |
| 04 | Mechanized Material Handling Equip | | 88,298 | | | | | | 88,298 |
| | FY 2019 Appropriated Base | | 88,298 | | | | | | |
| 04 | Base Procured Equipment | | 45,831 | | | | | | 45,831 |
| | FY 2019 Appropriated Base | | 17,031 | | | | | | • |
| | FY 2019 OCO (Title IX) | | 28,800 | | | | | | |
| 04 | Engineering and EOD Equipment | | 136,135 | | | | | | 136,13 |
| | FY 2019 Appropriated Base | | 82,635 | | | | | | |
| | FY 2019 OCO (Title IX) | | 53,500 | | | | | | |
| 04 | Mobility Equipment | | 88,111 | | | | -376 | | 87,73 |
| | FY 2019 Appropriated Base | | 9,549 | | | | - | | 21,121 |
| | Undistributed reduction (FFRDC requirements overestimated) | | 2,2 12 | | | | (-376) | | |
| | FY 2019 OCO (Title IX) | | 78,562 | | | | () | | |
| 04 | Base Maintenance and Support Equipment | | 52,060 | | | | | | 52,060 |
| | FY 2019 Appropriated Base | | 24,005 | | | | | | -, |
| | 1 / Precision approach radar | | ,, | | | | (5,000) | | |
| | 1, 5 / Precision approach radar | | | | | | (-5,000) | | |
| | FY 2019 OCO (Title IX) | | 28,055 | | | | (2,223) | | |
| 04 | DARP RC135 | | 26,262 | | | | | | 26,26 |
| • • | FY 2019 Appropriated Base | | 26,262 | | | | | | 20,20 |
| 04 | DCGS-AF | | 450,290 | | | | -71,853 | | 378,43 |
| 04 | FY 2019 Appropriated Base | | 448,290 | | | | 71,000 | | 010,401 |
| | 2 / Previously funded requirement | | 440,230 | | | | (-69,800) | | |
| | Undistributed reduction (FFRDC requirements overestimated) | | | | | | (-2,053) | | |
| | FY 2019 OCO (Title IX) | | 2,000 | | | | (2,000) | | |
| 04 | Special Update Program | | 913,813 | | | | -3,262 | | 910,55 |
| 04 | FY 2019 Appropriated Base | | 913,813 | | | | -3,202 | | 910,55 |
| | 2 / Classified adjustment | | 913,013 | | | | (-3,000) | | |
| | Undistributed reduction (FFRDC requirements overestimated) | | | | | | (-3,000) (-262) | | |
| 04 | Classified Programs | | 20,487,433 | | | | (-262) 212,545 | | 20,699,978 |
| U4 | FY 2019 Appropriated Base | | 17,258,069 | | | | 212,345 | | 20,099,976 |
| | 1 / Classified adjustment | | 17,230,009 | | | | (230,545) | | |
| | • | | 2 220 264 | | | | (230,345) | | |
| | FY 2019 OCO (Title IX) 2 / Classified adjustment | | 3,229,364 | | | | (10 000) | | |
| | Z / Classilieu aujustilient | + | | | | | (-18,000) | | |
| Subtotal Bu | dget Activity 04: Other base maintenance and support equipment | | 22,353,739 | | | | 137,054 | | 22,490,793 |

Base for Reprogramming Actions (Dollars in Thousands) Appropriation Account Title: Other Procurement, Air Force, 2019/2021 (3080F) Fiscal Year Program: 2019

| Line Item | Congre | ase Presented to ess in Printed stification | | Changes Prior to ressional Action | _ | es Reflecting onal Action/Intent | Congression | Base Reflecting onal/Presidential Action |
|---|----------|---|----------|--------------------------------------|----------|-------------------------------------|-------------|--|
| a | Quantity | Amount | Quantity | Amount | Quantity | Amount | Quantity | Amount |
| | b | С | d | е | f | g | h | i |
| Budget Activity 05: Spare and repair parts | | | | | | | | |
| 05 Spares And Repair Parts | | 86,365 | | | | | | 86,365 |
| FY 2019 Appropriated Base | | 86,365 | | | | | | |
| 4 / Cyberspace Activities FY19 | | | | | | | | |
| Subtotal Budget Activity 05: Spare and repair parts | | 86,365 | | | | | | 86,365 |
| Grand Total Other Procurement, Air Force, 2019/2021 | | 24,616,108 | | | | -54,607 | | 24,561,501 |
| Financing | | | | | | | | |
| APPROPRIATION, P.L. 115-245 (Base) | | 20,890,164 | | | | -5,939 | | 20,884,225 |
| APPROPRIATION, P.L. 115-245 (OCO) | | 3,725,944 | | | | -48,668 | | 3,677,276 |
| 70 1 NOT NOVEL 110-240 (000) | | 0,720,044 | | | | -40,000 | | 5,017,210 |
| TOTAL FINANCING - FY 2019 PROGRAM | | 24,616,108 | | | | -54,607 | | 24,561,501 |

Footnotes:

- 1 / One of the congressional reports specifically provided funds for this item using the phrases "only for" or "only to," or the item appears in one of the project level tables. Congressional prior approval is required before decreasing funds on this program.
- 2 / This effort was specifically reduced by one or more of the congressional committees. Below Threshold Reprogramming (BTR) authority cannot be used to restore specific congressional reductions.
- 4 / Funding was specifically appropriated "only for" the cyberspace activities program as defined by the PPAs that comprise the classified cyberspace activities information technology investment budget request for FY 2019. Prior approval reprogramming is required for all transfers or realignments of appropriated funds out of a PPA supporting the cyberspace activities program into any other PPA. Below Threshold Reprogramming (BTR) authority may be used only when funding is realigned among PPAs within the "cyberspace activities" program that are funded in the same appropriation. The BTR limitations applicable to the appropriation apply.
- 5 / This item reflects an adjustment to realign a congressional increase for Precision Approach Radar. Realignment for proper execution from Budget Activity 04, Budget Line Item 845990 (Base Maintenance and Support Equipment) to Budget Activity 03, Budget Line Item 833010 (Air Traffic Control/Landing System ATCALS). The adjustment does not change the purpose for which the funds were appropriated.
- 6 / This item reflects an adjustment to realign a congressional increase for Precision Approach Radar. Realignment for proper execution from Budget Activity 04, Budget Line Item 845990 (Base Maintenance and Support Equipment) to Budget Activity 03, Budget Line Item 833010 (Air Traffic Control/Landing System ATCALS). The adjustment does not change the purpose for which the funds were appropriated.

For Procurement, the Below Threshold Reprogramming limitation is \$20 million or 20%, whichever is less, for each budget line item.

(Dollars in Thousands)

Appropriation Account Title: Fiscal Year Program:

Research, Development, Test, and Evaluation, Air Force, 2019/2020 (3600F)

| Nescarcii, De | velopi | nent, rest, and Evaluation, All Force , 2019/20 | JZU (3000) | , | | | | | 2019 | |
|--------------------|------------|---|---------------|---|---------------|-----------------------------------|---------------|-------------------------------------|---------------|--|
| | | Line Item | Congres | ise Presented to ss in Printed dification | | Changes Prior to ressional Action | | es Reflecting onal Action/Intent | Congression | Base Reflecting onal/Presidential Action |
| | | a | Quantity b | Amount c | Quantity d | Amount e | Quantity f | Amount q | Quantity h | Amount |
| Budget Activity 01 | 1: Basic | research | | <u> </u> | u u | | | <u> </u> | | • |
| 01 0601102F | | Defense Research Sciences | | 348,322 | | | | 35,000 | | 383,32 |
| | | FY 2019 Appropriated Base | | 348,322 | | | | | | |
| | 1 / | Program increase - basic research | | | | | | (35,000) | | |
| 01 0601103F | | University Research Initiatives | | 154,991 | | | | 10,000 | | 164,99 |
| | | FY 2019 Appropriated Base | | 154,991 | | | | | | |
| | 1 / | Program increase - basic research | | | | | | (10,000) | | |
| 01 0601108F | | High Energy Laser Research Initiatives | | 14,506 | | | | -1,490 | | 13,01 |
| | | FY 2019 Appropriated Base | | 14,506 | | | | | | |
| | 2 / | Under execution | | | | | | (-1,450) | | |
| | | FFRDC Reductions (Section 8024) | | | | | | (-40) | | |
| Subtotal Budget A | Activity 0 | 1: Basic research | | 517,819 | | | | 43,510 | | 561,32 |
| Budget Activity 02 | 2: Applie | d Research | | | | | | | | |
| 02 0602102F | | Materials | | 125,373 | | | | 56,000 | | 181,37 |
| | | FY 2019 Appropriated Base | | 125,373 | | | | | | |
| | 1 / | Program increase - thermal protection for hypersonic vehicles | | | | | | (10,000) | | |
| | 1 / | Program increase - biosensor materials | | | | | | (5,000) | | |
| | 1 / | Program increase - coating technologies | | | | | | (10,000) | | |
| | 1 / | Program increase - high temperature material technologies | | | | | | (5,000) | | |
| | | for turbine engines | | | | | | | | |
| | 1 / | Program increase - certification of advanced composites | | | | | | (15,000) | | |
| | 1 / | Program increase - high performance materials | | | | | | (8,000) | | |
| | 1 / | Program increase - turbine airfoil demonstration | | | | | | (3,000) | | |
| 02 0602201F | | Aerospace Vehicle Technologies | | 130,547 | | | | 29,914 | | 160,46 |
| | | FY 2019 Appropriated Base | | 130,547 | | | | | | |
| | 1 / | Program increase - hypersonic vehicle structures | | | | | | (10,000) | | |
| | 1 / | Program increase - flight controls and pilot-vehicle interfaces | | | | | | (5,000) | | |
| | 1 / | Program increase - high speed systems technology | | | | | | (6,000) | | |
| | 1 / | Program increase - human-machine teaming | | | | | | (4,000) | | |
| | 1 / | Program increase - hypersonic wind tunnels | | | | | | (5,000) | | |
| | | FFRDC Reductions (Section 8024) | | 440 = 40 | | | | (-86) | | 440.04 |
| 02 0602202F | | Human Effectiveness Applied Research | | 112,518 | | | | 6,500 | | 119,01 |
| | 4 / | FY 2019 Appropriated Base | | 112,518 | | | | (F. 000) | | |
| | 1/ | Program increase - hypoxia research | | | | | | (5,000) | | |
| | 1 / | Program increase - warfighter physiology program | | | | | | (1,500) | | |

(Dollars in Thousands)

Appropriation Account Title: Fiscal Year Program:

Research, Development, Test, and Evaluation, Air Force , 2019/2020 (3600F)

| | | | Line Item | Congres | se Presented to is in Printed ification | | hanges Prior to essional Action | | es Reflecting onal Action/Intent | Congressio | ase Reflecting nal/Presidential ction |
|------|---------------|-----------|--|---------------|---|---------------|------------------------------------|---------------|-------------------------------------|---------------|---|
| | | | a | Quantity b | Amount C | Quantity d | Amount e | Quantity f | Amount a | Quantity h | Amount i |
| 02 | 0602203F | | Aerospace Propulsion | | 190,919 | - | | | 27,500 | | 218,419 |
| | | | FY 2019 Appropriated Base | | 190,919 | | | | | | |
| | | 1 / | Program increase - thermal management technologies | | | | | | (6,000) | | |
| | | 1 / | Program increase - centers of excellence | | | | | | (5,000) | | |
| | | 1 / | Program increase - next generation hall thrusters | | | | | | (10,000) | | |
| | | 1 / | Program increase - next generation heat exchangers | | | | | | (6,500) | | |
| | | 1 / | Program increase - MADDIE - modular arrays for energy | | | | | | (12,000) | | |
| | | 1,5/ | Program increase - MADDIE - modular arrays for energy | | | | | | (-12,000) | | |
| 02 | 0602204F | | Aerospace Sensors | | 166,534 | | | | 4,773 | | 171,307 |
| | | | FY 2019 Appropriated Base | | 166,534 | | | | , | | , |
| | | 1 / | Program increase - Air Force Minority Leaders Program | | , | | | | (5,000) | | |
| | | | FFRDC Reductions (Section 8024) | | | | | | (-227) | | |
| | | 4 / | , | | | | | | ` , | | |
| | | | Science and Technology Management - Major | | | | | | | | |
| 02 | 0602298F | | Headquarters Activities | | 8,288 | | | | | | 8,288 |
| | | | FY 2019 Appropriated Base | | 8,288 | | | | | | |
| 02 | 0602602F | | Conventional Munitions | | 112,841 | | | | | | 112,841 |
| | | | FY 2019 Appropriated Base | | 112,841 | | | | | | , |
| 02 | 0602605F | | Directed Energy Technology | | 141,898 | | | | -99 | | 141,799 |
| | | | FY 2019 Appropriated Base | | 141,898 | | | | | | , |
| | | | FFRDC Reductions (Section 8024) | | , | | | | (-99) | | |
| 02 | 0602788F | | Dominant Information Sciences and Methods | | 162,420 | | | | 22,856 | | 185,276 |
| - | 0002.00. | | FY 2019 Appropriated Base | | 162,420 | | | | 22,000 | | 100,21 |
| | | 1 / | Program increase | | 102,420 | | | | (10,000) | | |
| | | 1/ | Program increase - cyber testbed for unidentified C-UAS | | | | | | (5,500) | | |
| | | 1 / | Program increase - quantum computing CoE | | | | | | (7,500) | | |
| | | 1 / | FFRDC Reductions (Section 8024) | | | | | | (7,500) (-144) | | |
| | | 1 / | Cyberspace Activities FY19 | | | | | | (-144) | | |
| ^^ | 0000000 | 4 / | • | | 40.050 | | | | 407 | | 40.400 |
| 02 | 0602890F | | High Energy Laser Research | | 43,359 | | | | -167 | | 43,192 |
| | | | FY 2019 Appropriated Base | | 43,359 | | | | (407) | | |
| | | | FFRDC Reductions (Section 8024) | | | | | | (-167) | | 400 504 |
| 02 | 1206601F | | Space Technology | | 117,645 | | | | 20,953 | | 138,598 |
| | | | FY 2019 Appropriated Base | | 117,645 | | | | /E 000) | | |
| | | | Program increase - advanced spacecraft technologies | | | | | | (5,000) | | |
| | | 1 / | Program increase - advanced materials and process for | | | | | | (4,000) | | |
| | | 16/ | magnetic graphene memory systems Program increase - MADDIE - modular arrays for energy | | | | | | (12,000) | | |
| | | 1, 0 / | FFRDC Reductions (Section 8024) | | | | | | (12,000) (-47) | | |
| | | | 11 NDO Neductions (Occitor 0024) | + + | | - | | | (-47) | | |
| ubto | otal Budget A | ctivity 0 | 2: Applied Research | | 1,312,342 | | | | 168,231 | | 1,480,573 |

(Dollars in Thousands)

Appropriation Account Title: Fiscal Year Program:

Research, Development, Test, and Evaluation, Air Force, 2019/2020 (3600F)

| | | | Line Item | Congres | se Presented to ss in Printed ification | | Changes Prior to ressional Action | _ | es Reflecting onal Action/Intent | Congressio | Base Reflecting onal/Presidential Action |
|------|----------------|---------|--|---------------|---|---------------|-----------------------------------|---------------|-------------------------------------|---------------|--|
| | | | а | Quantity b | Amount c | Quantity d | Amount e | Quantity f | Amount q | Quantity h | Amount i |
| Budg | et Activity 03 | : Advan | ced Technology Development | | | | | | Ĭ | | |
| 03 | 0603112F | | Advanced Materials for Weapon Systems | | 34,426 | | | | 13,000 | | 47,420 |
| | | | FY 2019 Appropriated Base | | 34,426 | | | | | | |
| | | 1 / | Program increase - metals affordability research | | | | | | (10,000) | | |
| | | 1 / | Program increase - materials transition of metals for | | | | | | (3,000) | | |
| | | | hypersonics | | | | | | | | |
| 03 | 0603199F | | Sustainment Science and Technology (S&T) | | 15,150 | | | | | | 15,15 |
| | | | FY 2019 Appropriated Base | | 15,150 | | | | | | |
| 03 | 0603203F | | Advanced Aerospace Sensors | | 39,968 | | | | 5,000 | | 44,96 |
| | | | FY 2019 Appropriated Base | | 39,968 | | | | | | |
| | | 1 / | · · · · · · · · · · · · · · · · · · · | | | | | | (5,000) | | |
| 03 | 0603211F | | Aerospace Technology Dev/Demo | | 121,002 | | | | 5,000 | | 126,00 |
| | | | FY 2019 Appropriated Base | | 121,002 | | | | | | |
| | | 1 / | Program increase - aircraft winglets and drag reduction | | | | | | (5,000) | | |
| | | | devices | | | | | | | | |
| 03 | 0603216F | | Aerospace Propulsion and Power Technology | | 115,462 | | | | 32,956 | | 148,41 |
| | | 4./ | FY 2019 Appropriated Base | | 115,462 | | | | (7.000) | | |
| | | 1 / | 3 | | | | | | (7,000) | | |
| | | 1 / | | | | | | | (2,500) | | |
| | | 1 / | Program increase - upper stage engine maturation | | | | | | (8,500) | | |
| | | 1 / | 3 | | | | | | (15,000) | | |
| | | | FFRDC Reductions (Section 8024) | | | | | | (-44) | | |
| 03 | 0603270F | | Electronic Combat Technology | | 55,319 | | | | -265 | | 55,05 |
| | | | FY 2019 Appropriated Base | | 55,319 | | | | | | |
| | | | FFRDC Reductions (Section 8024) | | | | | | (-265) | | |
| | | 4 / | Cyberspace Activities FY19 | | | | | | | | |
| 03 | 0603401F | | Advanced Spacecraft Technology | | 54,895 | | | | 15,839 | | 70,73 |
| | | | FY 2019 Appropriated Base | | 54,895 | | | | | | |
| | | 1 / | 3 | | | | | | (6,000) | | |
| | | 4./ | processors | | | | | | (40,000) | | |
| | | 1 / | · 9 · · · · · · · · · · · · · · · · · · | | | | | | (10,000) | | |
| | | | FFRDC Reductions (Section 8024) | | 4 | | | | (-161) | | 40.00 |
| 03 | 0603444F | | Maui Space Surveillance System (MSSS) | | 10,674 | | | | | | 10,67 |
| | | | FY 2019 Appropriated Base | | 10,674 | | | | | | |
| 03 | 0603456F | | Human Effectiveness Advanced Technology | | 36,463 | | | | -43 | | 36,42 |
| | | | Development | | • | | | | | | -, |
| | | | FY 2019 Appropriated Base FFRDC Reductions (Section 8024) | | 36,463 | | | | (-43) | | |

(Dollars in Thousands)

Appropriation Account Title: Fiscal Year Program:

Research, Development, Test, and Evaluation, Air Force, 2019/2020 (3600F)

| | | | Line Heart | | ase Presented to | Approved (| Changes Prior to | Chang | es Reflecting | | Base Reflecting |
|-------|-----------------|-------|---|---------------|-----------------------------|---------------|------------------|---------------|--------------------|---------------|----------------------------|
| | | | Line Item | _ | ss in Printed tification | | ressional Action | | onal Action/Intent | | nal/Presidential action |
| | | | а | Quantity b | Amount c | Quantity d | Amount e | Quantity f | Amount g | Quantity h | Amount i |
| 03 | 0603601F | | Conventional Weapons Technology | | 194,981 | | | | 9,775 | | 204,756 |
| | | | FY 2019 Appropriated Base | | 194,981 | | | | | | |
| | | 1 / | Program increase - rotary launcher development | | | | | | (10,000) | | |
| | | | FFRDC Reductions (Section 8024) | | | | | | (-225) | | |
| 03 | 0603605F | | Advanced Weapons Technology | | 43,368 | | | | | | 43,368 |
| | | | FY 2019 Appropriated Base | | 43,368 | | | | | | |
| 03 | 0603680F | | Manufacturing Technology Program | | 42,025 | | | | 23,735 | | 65,76 |
| | | | FY 2019 Appropriated Base | | 42,025 | | | | | | |
| | | 1 / | 3 | | | | | | (4,000) | | |
| | | 1 / | engines Program ingresses E 25 hottony technology | | | | | | (9,800) | | |
| | | 1 / | , ,, | | | | | | (10,000) | | |
| | | 1 / | FFRDC Reductions (Section 8024) | | | | | | (10,000) (-65) | | |
| 03 | 0603788F | | Battlespace Knowledge Development and Demonstration | | 51,064 | | | | 8,953 | | 60,01 |
| US | 0003766F | | FY 2019 Appropriated Base | | 51,064 51,064 | | | | 0,933 | | 00,01 |
| | | 1 / | Program increase - assured worldwide connectivity | | 31,004 | | | | (9,000) | | |
| | | . , | FFRDC Reductions (Section 8024) | | | | | | (-47) | | |
| | | 4 / | • | | | | | | () | | |
| Subto | otal Budget Ad | | 33: Advanced Technology Development | | 814,797 | | | | 113,950 | | 928,747 |
| Budg | et Activity 04: | Advan | nced Component Development and Prototypes | | | | | | | | |
| 04 | 0603260F | | Intelligence Advanced Development | | 5,568 | | | | | | 5,568 |
| | | | FY 2019 Appropriated Base | | 5,568 | | | | | | |
| 04 | 0603742F | | Combat Identification Technology | | 18,194 | | | | | | 18,194 |
| | | | FY 2019 Appropriated Base | | 18,194 | | | | | | |
| 04 | 0603790F | | NATO Research and Development | | 2,305 | | | | | | 2,30 |
| | | | FY 2019 Appropriated Base | | 2,305 | | | | | | |
| 04 | 0603851F | | Intercontinental Ballistic Missile - Dem/Val | | 41,856 | | | | -9,500 | | 32,350 |
| | | | FY 2019 Appropriated Base | | 41,856 | | | | | | |
| | | 2 / | GAP unjustified growth | | | | | | (-2,000) | | |
| | | 2 / | RVAP unjustified growth | | | | | | (-5,200) | | |
| | | 2 / | C2AP unjustified growth | | | | | | (-2,300) | | |
| 04 | 0603859F | | Pollution Prevention - Dem/Val | | | | | | 200 | | 200 |
| | | | FY 2019 Appropriated Base | | | | | | | | |
| | | 1 / | Program increase - alternative energy aircraft tugs | | | | | | (200) | | |
| 04 | 0604015F | | Long Range Strike - Bomber | | 2,314,196 | | | | -35,000 | | 2,279,190 |
| | | | FY 2019 Appropriated Base | | 2,314,196 | | | | | | |
| | | 2 / | Classified adjustment | | | | | | (-35,000) | | |

(Dollars in Thousands)

Appropriation Account Title: Fiscal Year Program:

Research, Development, Test, and Evaluation, Air Force, 2019/2020 (3600F)

| | | | Line Item | Congres | se Presented to ss in Printed dification | | Changes Prior to ressional Action | _ | es Reflecting onal Action/Intent | Congressio | Base Reflecting onal/Presidential Action |
|-----|----------|-----|--|---------------|--|---------------|-----------------------------------|---------------|-------------------------------------|---------------|--|
| | | | a | Quantity b | Amount C | Quantity d | Amount e | Quantity f | Amount a | Quantity h | Amount i |
| 04 | 0604201F | | Integrated Avionics Planning and Development | | 14,894 | | - | | 66,377 | | 81,271 |
| | | | FY 2019 Appropriated Base | | 14,894 | | | | | | |
| | | | Air Force requested transfer from lines 42 (BA04 / 0604327F | | | | | | (66,377) | | |
| | | | / Hard and Deeply Buried Target Defeat System (HDBTDS) Program), 86 (BA05 / 0604618F / Joint Direct Attack | | | | | | | | |
| | | | Munition), and 202 (BA07 / 0207325F / Joint Air-to-Surface | | | | | | | | |
| | | | Standoff Weapon (.IASSM)) | | | | | | | | |
| 04 | 0604257F | | Advanced Technology and Sensors | | 34,585 | | | | | | 34,585 |
| | | | FY 2019 Appropriated Base | | 34,585 | | | | | | |
| 04 | 0604288F | | National Airborne Ops Center (NAOC) Recap | | 9,740 | | | | -2,300 | | 7,440 |
| | | 0 / | FY 2019 Appropriated Base | | 9,740 | | | | (0 000) | | |
| 0.4 | 00042475 | 2 / | ,, | | 42.000 | | | | (-2,300) | | 46.00 |
| 04 | 0604317F | | Technology Transfer | | 12,960 | | | | 3,964 | | 16,924 |
| | | 1 / | FY 2019 Appropriated Base Program increase - technology partnerships | | 12,960 | | | | (4,000) | | |
| | | 1 / | FFRDC Reductions (Section 8024) | | | | | | (-36) | | |
| | | | Hard and Deeply Buried Target Defeat System (HDBTDS) | | | | | | ` , | | |
| 04 | 0604327F | | Program | | 71,501 | | | | -34,800 | | 36,701 |
| | | | FY 2019 Appropriated Base | | 71,501 | | | | | | |
| | | 2 / | Program excess | | | | | | (-1,800) | | |
| | | | Air Force requested transfer to line 38 (BA04 / 0604015F / | | | | | | (-33,000) | | |
| | | | Integrated Avionics Planning and Development) | | | | | | | | |
| 04 | 0604414F | | Cyber Resiliency of Weapon Systems-ACS | | 62,618 | | | | | | 62,618 |
| | | | FY 2019 Appropriated Base | | 62,618 | | | | | | |
| | | 4 / | -, | | | | | | | | |
| 04 | 0604776F | | Deployment & Distribution Enterprise R&D | | 28,350 | | | | -386 | | 27,964 |
| | | | FY 2019 Appropriated Base | | 28,350 | | | | (000) | | |
| | | | FFRDC Reductions (Section 8024) | | | | | | (-386) | | |
| 04 | 0604004F | | Advanced Engine Development | | | | | | 720,355 | | 720,355 |
| | | 2 / | FY 2019 Appropriated Base | | | | | | (70,000) | | |
| | | 2/ | Adaptive Engine Transition Program unjustified growth Transfer from line 48 (BA04 / 0604858F / Tech Transition | | | | | | (-70,000) | | |
| | | | Program) | | | | | | (790,355) | | |
| 04 | 0604032F | | Directed Energy Prototyping | | | | | | 50,000 | | 50,000 |
| | | | FY 2019 Appropriated Base | | | | | | | | • |
| | | 1 / | •• • | | | | | | (50,000) |] | |

(Dollars in Thousands)

Appropriation Account Title: Fiscal Year Program:

Research, Development, Test, and Evaluation, Air Force, 2019/2020 (3600F)

| | | | Line Item | Congres | se Presented to s in Printed ification | | hanges Prior to essional Action | | es Reflecting onal Action/Intent | Congressio | ase Reflecting nal/Presidential ction |
|----|----------|-----|--|---------------|--|---------------|------------------------------------|---------------|-------------------------------------|---------------|---|
| | | | a | Quantity b | Amount c | Quantity d | Amount e | Quantity f | Amount | Quantity h | Amount i |
| 04 | 0604033F | | Hypersonics Prototyping FY 2019 Appropriated Base | | | - 4 | <u> </u> | | 508,858 | - | 508,858 |
| | | 1 / | | | | | | | (50,500) | | |
| | | 1/ | | | | | | | (200,300) | | |
| | | | Transfer from line 48 (BA04 / 0604858F / Tech Transition | | | | | | (258,058) | | |
| | | | Program) | | | | | | , , | | |
| 04 | 0604858F | | Tech Transition Program | | 1,186,075 | | | | -1,018,798 | | 167,277 |
| | | | FY 2019 Appropriated Base | | 1,186,075 | | | | | | |
| | | 1 / | Program increase - competitively awarded technology | | | | | | (10,000) | | |
| | | | transition initiatives | | | | | | (= 000) | | |
| | | 1 / | Program increase - health and logistics management | | | | | | (5,000) | | |
| | | 1 / | technology Program increase - alternative energy research | | | | | | (5,000) | | |
| | | 2 / | | | | | | | (10,000) | | |
| | | _ , | Transfer to lines 48A (BA04 / 0604004F / Advanced Engine | | | | | | (-1,048,413) | | |
| | | | Development) and 48B (BA04 / 0604033F / Hypersonics Prototyping) | | | | | | (1,040,410) | | |
| | | | FFRDC Reductions (Section 8024) | | | | | | (-385) | | |
| 04 | 0605230F | | Ground Based Strategic Deterrent | | 345,041 | | | | 69,400 | | 414,441 |
| | | | FY 2019 Appropriated Base | | 345,041 | | | | | | , |
| | | 1 / | Program increase - unfunded requirement | | • | | | | (69,400) | | |
| 04 | 0207110F | | Next Generation Air Dominance | | 503,997 | | | | -74,387 | | 429,610 |
| | | | FY 2019 Appropriated Base | | 503,997 | | | | , | | , |
| | | 2 / | Classified adjustment | | | | | | (-70,000) | | |
| | | | FFRDC Reductions (Section 8024) | | | | | | (-4,387) | | |
| 04 | 0207455F | | Three Dimensional Long-Range Radar (3DELRR) | | 40,326 | | | | -15,470 | | 24,856 |
| | | | FY 2019 Appropriated Base | | 40,326 | | | | , | | |
| | | 2 / | EMD unit funding excess to need | | | | | | (-14,900) | | |
| | | | FFRDC Reductions (Section 8024) | | | | | | (-570) | | |
| 04 | 0208099F | | Unified Platform (UP) | | 29,800 | | | | | | 29,800 |
| | | | FY 2019 Appropriated Base | | 29,800 | | | | | | |
| 04 | 0305236F | | Common Data Link Executive Agent (CDL EA) | | 41,880 | | | | | | 41,880 |
| | | | FY 2019 Appropriated Base | | 41,880 | | | | | | - |
| 04 | 0305601F | | Mission Partner Environments | | 10,074 | | | | | | 10,074 |
| | | | FY 2019 Appropriated Base | | 10,074 | | | | | | • |

(Dollars in Thousands)

Appropriation Account Title: Fiscal Year Program:

Research, Development, Test, and Evaluation, Air Force, 2019/2020 (3600F)

| | | | Line Item | Congres | ase Presented to ss in Printed tification | | Changes Prior to ressional Action | _ | es Reflecting onal Action/Intent | Congressio | Base Reflecting nal/Presidential action |
|----|----------|-----|--|---------------|---|---------------|-----------------------------------|---------------|-------------------------------------|---------------|---|
| | | | а | Quantity b | Amount c | Quantity d | Amount e | Quantity f | Amount a | Quantity h | Amount i |
| 04 | 0306250F | | Cyber Operations Technology Development | | 253,825 | | - | | -7,323 | | 246,502 |
| | | | FY 2019 Appropriated Base | | 253,825 | | | | | | |
| | | 2 / | Excess growth | | | | | | (-5,000) | | |
| | | | FFRDC Reductions (Section 8024) | | | | | | (-2,323) | | |
| | | 4 / | Cyberspace Activities FY19 | | | | | | | | |
| 04 | 0306415F | | Enabled Cyber Activities | | 16,325 | | | | | | 16,32 |
| | | | FY 2019 Appropriated Base | | 16,325 | | | | | | |
| | | 4 / | Cyberspace Activities FY19 | | | | | | | | |
| 04 | 0901410F | | Contracting Information Technology System | | 17,577 | | | | | | 17,57 |
| | | | FY 2019 Appropriated Base | | 17,577 | | | | | | |
| 04 | 1203164F | | NAVSTAR Global Positioning System (User Equipment) | | 286,629 | | | | -33,795 | | 252,83 |
| ٠. | .200.0 | | (SPACE) | | • | | | | 00,100 | | 202,00 |
| | | | FY 2019 Appropriated Base | | 286,629 | | | | | | |
| | | 2 / | Increment 2 development funded in PL 115-41 | | | | | | (-30,000) | | |
| | | | FFRDC Reductions (Section 8024) | | | | | | (-3,795) | | |
| 04 | 1203710F | | EO/IR Weather Systems | | 7,940 | | | | | | 7,94 |
| | | | FY 2019 Appropriated Base | | 7,940 | | | | | | |
| 04 | 1206422F | | Weather System Follow-on | | 138,052 | | | | | | 138,05 |
| | | | FY 2019 Appropriated Base | | 138,052 | | | | | | |
| 04 | 1206425F | | Space Situation Awareness Systems | | 39,338 | | | | -5,868 | | 33,47 |
| | | | FY 2019 Appropriated Base | | 39,338 | | | | | | |
| | | 2 / | Insufficient justification | | | | | | (-5,000) | | |
| | | | FFRDC Reductions (Section 8024) | | | | | | (-868) | | |
| 04 | 1206434F | | Midterm Polar MILSATCOM System | | 383,113 | | | | | | 383,11 |
| | | | FY 2019 Appropriated Base | | 383,113 | | | | | | |
| 04 | 1206438F | | Space Control Technology | | 92,118 | | | | -472 | | 91,64 |
| | | | FY 2019 Appropriated Base | | 91,018 | | | | | | |
| | | | FFRDC Reductions (Section 8024) | | | | | | (-472) | | |
| | | | FY 2019 OCO (Title IX) | | 1,100 | | | | | | |
| 04 | 1206730F | | Space Security and Defense Program | | 45,542 | | | | | | 45,54 |
| | | | FY 2019 Appropriated Base | | 45,542 | | | | | | |
| 04 | 1206760F | | Protected Tactical Enterprise Service (PTES) | | 51,419 | | | | -5,000 | | 46,419 |
| | | | FY 2019 Appropriated Base | | 51,419 | | | | | | |
| | | 2 / | Schedule slip | | | | | | (-5,000) | | |
| 04 | 1206761F | | Protected Tactical Service (PTS) | | 29,776 | | | | -150 | | 29,62 |
| | | | FY 2019 Appropriated Base | | 29,776 | | | | | | |
| | | | FFRDC Reductions (Section 8024) | | | | | | (-150) | | |

(Dollars in Thousands)

Appropriation Account Title: Fiscal Year Program:

Research, Development, Test, and Evaluation, Air Force, 2019/2020 (3600F)

| | | | Line Item | Congres | se Presented to ss in Printed dification | | changes Prior to ressional Action | _ | es Reflecting onal Action/Intent | Program Base Reflect Congressional/Preside Action | |
|------|---------------|------------|--|---------------|--|---------------|-----------------------------------|---------------|---|---|-----------|
| | | | a | Quantity b | Amount c | Quantity d | Amount e | Quantity f | Amount q | Quantity h | Amount |
| 04 | 1206855F | | Protected SATCOM Services (PSCS) - Aggregated FY 2019 Appropriated Base FFRDC Reductions (Section 8024) | | 29,379 29,379 | u | ее | 1 | -150 (-150) | II | 29,229 |
| 04 | 1206857F | 1 / 2 / | Space Rapid Capabilities Office FY 2019 Appropriated Base Program increase - Project Blackjack Phasing - Solae Power Project Air Demonstration | | 378,445 366,050 | | | | - 80,000 (25,000) (-105,000) | | 298,44 |
| | | | FY 2019 OCO (Title IX) | | 12,395 | | | | | | |
| Subt | otal Budget A | ctivity 0 | 4: Advanced Component Development and Prototypes | | 6,543,438 | | | | 95,754 | | 6,639,192 |
| O5 | • | : Systen | n Development and Demonstration Future Advanced Weapon Analysis & Programs FY 2019 Appropriated Base | | 39,602 39,602 | | | | | | 39,602 |
| 05 | 0604201F | 0.1 | Integrated Avionics Planning and Development FY 2019 Appropriated Base | | 58,531 58,531 | | | | -11,800 | | 46,73 |
| 05 | 0604222F | 2/ | EGI-M delays Nuclear Weapons Support FY 2019 Appropriated Base | | 4,468 4,468 | | | | (-11,800) | | 4,468 |
| 05 | 0604270F | | Electronic Warfare Development FY 2019 Appropriated Base | | 1,909 1,909 | | | | | | 1,909 |
| 05 | 0604281F | 1 / | Tactical Data Networks Enterprise FY 2019 Appropriated Base Program increase - accelerate 21st century battle | | 207,746 207,746 | | | | 62,269 (50,000) | | 270,01 |
| | | | management command and control Air Force requested transfer from line 110 (BA05 / 0207423F / Advanced Communications Systems) | | | | | | (14,888) | | |
| 05 | 0604287F | | FFRDC Reductions (Section 8024) Physical Security Equipment | | 14,421 | | | | (-2,619) | | 14,42 |
| 05 | 0604329F | | FY 2019 Appropriated Base Small Diameter Bomb (SDB) - EMD FY 2019 Appropriated Base | | 14,421 73,158 73,158 | | | | 4,933 | | 78,09° |
| | | 1 / | •• • | | 75,150 | | | | (5,000) (-67) | | |
| 05 | 0604429F | 0 / | Airborne Electronic Attack FY 2019 Appropriated Base | | 7,153 7,153 | | | | -1,000 | | 6,153 |
| 05 | 0604602F | 2 / | Excess growth Armament/Ordnance Development FY 2019 Appropriated Base | | 58,590 58,590 | | | | (-1,000) -9,000 | | 49,59 |
| | | 2 / | ••• | | 30,390 | | | | (-9,000) | | |

(Dollars in Thousands)

Appropriation Account Title: Fiscal Year Program:

Research, Development, Test, and Evaluation, Air Force, 2019/2020 (3600F)

| | | | Line Item | Congres | se Presented to ss in Printed tification | | Changes Prior to ressional Action | | es Reflecting onal Action/Intent | Congression | Base Reflecting onal/Presidential Action |
|----|----------|-----|--|---------------|--|---------------|-----------------------------------|---------------|-------------------------------------|---------------|--|
| | | | a | Quantity b | Amount c | Quantity d | Amount e | Quantity f | Amount q | Quantity h | Amount i |
| 05 | 0604604F | | Submunitions | | 2,990 | | - | | 3 | | 2,990 |
| | | | FY 2019 Appropriated Base | | 2,990 | | | | | | |
| 05 | 0604617F | | Agile Combat Support | | 20,028 | | | | 3,461 | | 23,489 |
| | | | FY 2019 Appropriated Base | | 20,028 | | | | | | |
| | | 1 / | Program increase - explosion resistant window technology | | | | | | (3,500) | | |
| | | | FFRDC Reductions (Section 8024) | | | | | | (-39) | | |
| 05 | 0604618F | | Joint Direct Attack Munition | | 15,787 | | | | -15,787 | | |
| | | | FY 2019 Appropriated Base | | 15,787 | | | | | | |
| | | | Air Force requested transfer to line 38 (BA04 / 0604015F / Integrated Avionics Planning and Development) | | | | | | (-15,787) | | |
| 05 | 0604706F | | Life Support Systems | | 8,919 | | | | | | 8,919 |
| | | | FY 2019 Appropriated Base | | 8,919 | | | | | | |
| 05 | 0604735F | | Combat Training Ranges | | 35,895 | | | | 8,000 | | 43,89 |
| | | | FY 2019 Appropriated Base | | 35,895 | | | | | | |
| | | 1 / | Program increase - F-35 advanced threat simulator | | | | | | (8,000) | | |
| 05 | 0604800F | | F-35 - EMD | | 69,001 | | | | | | 69,00° |
| | | | FY 2019 Appropriated Base | | 69,001 | | | | | | |
| 05 | 0604932F | | Long Range Standoff Weapon | | 614,920 | | | | 50,000 | | 664,920 |
| | | | FY 2019 Appropriated Base | | 614,920 | | | | | | |
| | | 1 / | Program increase - unfunded requirement | | | | | | (50,000) | | |
| 05 | 0604933F | | ICBM Fuze Modernization | | 172,902 | | | | -5,243 | | 167,65 |
| | | | FY 2019 Appropriated Base | | 172,902 | | | | | | |
| | | | FFRDC Reductions (Section 8024) | | | | | | (-5,243) | | |
| 05 | 0605221F | | KC-46 | | 88,170 | | | | -8,000 | | 80,17 |
| | | | FY 2019 Appropriated Base | | 88,170 | | | | | | |
| | | 2 / | Forward financed | | | | | | (-8,000) | | |
| 05 | 0605223F | | Advanced Pilot Training | | 265,465 | | | | -20,000 | | 245,46 |
| | | | FY 2019 Appropriated Base | | 265,465 | | | | | | |
| | | 2 / | Excess to need | | | | | | (-20,000) | | |
| 05 | 0605229F | | Combat Rescue Helicopter | | 457,652 | | | | -12,000 | | 445,65 |
| | | | FY 2019 Appropriated Base | | 457,652 | | | | , | | • |
| | | 2 / | •• • | | , | | | | (-12,000) | | |
| 05 | 0605830F | | Acq Workforce- Global Battle Mgmt | | 3,617 | | | | , , , | | 3,61 |
| | | | FY 2019 Appropriated Base | | 3,617 | | | | | | ., |
| 05 | 0605931F | | B-2 Defensive Management System | | 261,758 | | | | -8,500 | | 253,258 |
| | | | FY 2019 Appropriated Base | | 261,758 | | | | - 7 | | , |
| | | 2 / | •• • | | - , | | | | (-8,500) | | |

(Dollars in Thousands)

Appropriation Account Title: Fiscal Year Program:

Research, Development, Test, and Evaluation, Air Force, 2019/2020 (3600F)

| | | | Line Item | Congres | se Presented to ss in Printed ification | | Changes Prior to ressional Action | _ | es Reflecting anal Action/Intent | Program Base Reflecting Congressional/Presidentia Action | |
|----|----------|-----|--|---------------|---|---------------|-----------------------------------|---------------|-------------------------------------|--|---------|
| | | | a | Quantity b | Amount C | Quantity d | Amount e | Quantity f | Amount q | Quantity h | Amount |
| 05 | 0101125F | | Nuclear Weapons Modernization | | 91,907 | u | | | -10,315 | ,, | 81,592 |
| | | | FY 2019 Appropriated Base | | 91,907 | | | | · | | |
| | | 2 / | Test support excess to need | | | | | | (-3,500) | | |
| | | | FFRDC Reductions (Section 8024) | | | | | | (-6,815) | | |
| 05 | 0207171F | | F-15 EPAWSS | | 137,095 | | | | | | 137,095 |
| | | | FY 2019 Appropriated Base | | 137,095 | | | | | | |
| 05 | 0207328F | | Stand In Attack Weapon | | 43,175 | | | | -28,200 | | 14,975 |
| | | | FY 2019 Appropriated Base | | 43,175 | | | | • | | • |
| | | 2 / | •• • | | , | | | | (-28,200) | | |
| 05 | 0207423F | | Advanced Communications Systems | | 14,888 | | | | -14,888 | | |
| | | | FY 2019 Appropriated Base | | 14,888 | | | | • | | |
| | | | Air Force requested transfer to line 75 (BA05 / 0604218F / | | , | | | | (-14,888) | | |
| | | | Tactical Data Networks Enterprise) | | | | | | (, , | | |
| 05 | 0207701F | | Full Combat Mission Training | | 1,015 | | | | | | 1,015 |
| | | | FY 2019 Appropriated Base | | 1,015 | | | | | | |
| 05 | 0401310F | | C-32 Executive Transport Recapitalization | | 7,943 | | | | | | 7,943 |
| | | | FY 2019 Appropriated Base | | 7,943 | | | | | | |
| 05 | 0401319F | | Presidential Aircraft Recapitalization (PAR) | | 673,032 | | | | -15,100 | | 657,932 |
| | | | FY 2019 Appropriated Base | | 673,032 | | | | | | |
| | | 2 / | EMD hot start unjustified | | | | | | (-5,100) | | |
| | | 2 / | EMD funding unjustified | | | | | | (-10,000) | | |
| 05 | 0701212F | | Automated Test Systems | | 13,653 | | | | | | 13,653 |
| | | | FY 2019 Appropriated Base | | 13,653 | | | | | | |
| 05 | 1203176F | | Combat Survivor Evader Locator | | 939 | | | | | | 939 |
| | | | FY 2019 Appropriated Base | | 939 | | | | | | |
| 05 | 1203269F | | GPS IIIC | | 451,889 | | | | -25,000 | | 426,889 |
| | | | FY 2019 Appropriated Base | | 451,889 | | | | · | | • |
| | | 2 / | | | , | | | | (-25,000) | | |
| 05 | 1203940F | | Space Situation Awareness Operations | | 46,668 | | | | -653 | | 46,015 |
| | | | FY 2019 Appropriated Base | | 46,668 | | | | | | , |
| | | | FFRDC Reductions (Section 8024) | | -, | | | | (-653) | | |
| 05 | 1206421F | | Counterspace Systems | | 20,676 | | | | -434 | | 20,242 |
| | | | FY 2019 Appropriated Base | | 20,676 | | | | .01 | | , |
| | | | FFRDC Reductions (Section 8024) | | | | | | (-434) | | |
| 05 | 1206425F | | Space Situation Awareness Systems | | 134,463 | | | | (, | | 134,463 |
| | | | FY 2019 Appropriated Base | | 134,463 | | | | | | , |

(Dollars in Thousands)

Appropriation Account Title: Fiscal Year Program:

Research, Development, Test, and Evaluation, Air Force, 2019/2020 (3600F)

| | Line Item | Congres | se Presented to ss in Printed ification | | Changes Prior to ressional Action | _ | es Reflecting onal Action/Intent | Program Base Reflecting Congressional/Presidentia Action | |
|-------------------------|--|---------------|---|---------------|-----------------------------------|---------------|-------------------------------------|--|-----------------------|
| | a | Quantity b | Amount C | Quantity d | Amount e | Quantity f | Amount q | Quantity h | Amount i |
| 05 1206426F | Space Fence | | 20,215 | | - | | -790 | | 19,42 |
| | FY 2019 Appropriated Base | | 20,215 | | | | | | |
| | FFRDC Reductions (Section 8024) | | | | | | (-790) | | |
| 05 1206431F | Advanced EHF MILSATCOM (SPACE) | | 151,506 | | | | -6,753 | | 144,75 |
| | FY 2019 Appropriated Base | | 151,506 | | | | | | |
| | 2 / Insufficient justification | | | | | | (-5,000) | | |
| | FFRDC Reductions (Section 8024) | | | | | | (-1,753) | | |
| 05 1206432F | Polar MILSATCOM (SPACE) | | 27,337 | | | | -957 | | 26,38 |
| | FY 2019 Appropriated Base | | 27,337 | | | | | | |
| | FFRDC Reductions (Section 8024) | | | | | | (-957) | | |
| 05 1206433F | Wideband Global SATCOM (SPACE) | | 3,970 | | | | | | 3,97 |
| | FY 2019 Appropriated Base | | 3,970 | | | | | | |
| 05 1206445F | Commercial SATCOM | | | | | | 49,500 | | 49,50 |
| | FY 2019 Appropriated Base | | | | | | | | |
| | Commercial Satellite Communications - transfer from SP, AF line 5 (BA01 / GAP000 / Wideband Gapfiller Satellites | | | | | | (49,500) | | |
| 05 1206441F | Space Based Infrared System (SBIRS) High EMD | | 60,565 | | | | | | 60,56 |
| | FY 2019 Appropriated Base | | 60,565 | | | | | | |
| 05 1206442F | Evolved SBIRS | | 643,126 | | | | -643,126 | | |
| | FY 2019 Appropriated Base | | 643,126 | | | | | | |
| | Next Generation OPIR - transfer to line 129A (BA05 / | | | | | | (-643,126) | | |
| | 1206442F / Next-Generation OPIR) | | | | | | | | |
| 05 1206442F | Next-Generation OPIR | | | | | | 643,126 | | 643,12 |
| | FY 2019 Appropriated Base | | | | | | (0.40.400) | | |
| | Transfer from line 129 (BA05 / 1206442F / Evolved SBIRS) | | | | | | (643,126) | | |
| 05 1206853F | Evolved Expendable Launch Vehicle Program (SPACE) - | | 245,447 | | | | 197,588 | | 443,03 |
| | EMD | | 245 447 | | | | | | , |
| | FY 2019 Appropriated Base 1 / Program increase | | 245,447 | | | | (200,000) | | |
| | FFRDC Reductions (Section 8024) | | | | | | (200,000) (-2,412) | | |
| Subtotal Budget Δct | ivity 05: System Development and Demonstration | | 5,272,191 | | | | 181,332 | | 5,453,52 |
| | <u> </u> | | 5,272,191 | | | | 101,332 | | J, 4 JJ,J/ |
| • | Management Support | | | | | | | | |
| 06 0604256F | Threat Simulator Development | | 34,256 | | | | -50 | | 34,20 |
| | FY 2019 Appropriated Base | | 34,256 | | | | | | |
| | FFRDC Reductions (Section 8024) | | | | | | (-50) | | |

(Dollars in Thousands)

Appropriation Account Title: Fiscal Year Program:

Research, Development, Test, and Evaluation, Air Force , 2019/2020 (3600F)

| | | Line Item | Congres | se Presented to ss in Printed dification | | changes Prior to ressional Action | | es Reflecting onal Action/Intent | Program Base Reflecting Congressional/Presidentia Action | |
|-------------|-----|---|---------------|--|---------------|--------------------------------------|---------------|-------------------------------------|--|-------------|
| | | а | Quantity b | Amount c | Quantity d | Amount e | Quantity f | Amount g | Quantity h | Amount i |
| 06 0604759F | | Major T&E Investment | | 91,844 | | - | | 125,000 | | 216,84 |
| | | FY 2019 Appropriated Base | | 91,844 | | | | | | |
| | 1 / | Program increase | | | | | | (95,000) | | |
| | 1 / | Program increase - Eastern Gulf test and training range | | | | | | (10,000) | | |
| | 1 / | Program increase - instrumentation technology | | | | | | (10,000) | | |
| | 1 / | Program increase - UAV electronic warfare capabilities | | | | | | (5,000) | | |
| | 1 / | Program increase - avionics cyber range | | | | | | (5,000) | | |
| | 4 / | Cyberspace Activities FY19 | | | | | | | | |
| 06 0605101F | | RAND Project Air Force | | 34,614 | | | | | | 34,6 |
| | | FY 2019 Appropriated Base | | 34,614 | | | | | | |
| 06 0605712F | | Initial Operational Test & Evaluation | | 18,043 | | | | | | 18,04 |
| | | FY 2019 Appropriated Base | | 18,043 | | | | | | |
| 06 0605807F | | Test and Evaluation Support | | 692,784 | | | | | | 692,7 |
| | | FY 2019 Appropriated Base | | 692,784 | | | | | | , |
| | 4 / | • • • | | , | | | | | | |
| 06 0605826F | | Acq Workforce- Global Power | | 233,924 | | | | -6,100 | | 227,82 |
| | | FY 2019 Appropriated Base | | 233,924 | | | | , | | , |
| | 2 / | Unjustified growth | | • | | | | (-6,100) | | |
| 06 0605827F | | Acq Workforce- Global Vig & Combat Sys | | 263,488 | | | | -6,871 | | 256,6° |
| | | FY 2019 Appropriated Base | | 263,488 | | | | -,- | | ,- |
| | 2 / | ••• | | , | | | | (-6,871) | | |
| 06 0605828F | | Acq Workforce- Global Reach | | 153,591 | | | | -4,005 | | 149,58 |
| | | FY 2019 Appropriated Base | | 153,591 | | | | 1,000 | | |
| | 2 / | Unjustified growth | | , | | | | (-4,005) | | |
| 06 0605829F | | Acq Workforce- Cyber, Network, & Bus Sys | | 232,315 | | | | -6,058 | | 226,2 |
| | | FY 2019 Appropriated Base | | 232,315 | | | | 0,000 | | |
| | 2/ | Unjustified growth | | 202,010 | | | | (-6,058) | | |
| 06 0605830F | | Acq Workforce- Global Battle Mgmt | | 169,868 | | | | -4,430 | | 165,43 |
| | | FY 2019 Appropriated Base | | 169,868 | | | | 1,100 | | , |
| | 2 / | • • • | | 100,000 | | | | (-4,430) | | |
| 06 0605831F | - / | Acq Workforce- Capability Integration | | 226,219 | | | | -5,899 | | 220,32 |
| 0003031F | | FY 2019 Appropriated Base | | 226,219 | | | | -5,033 | | 220,32 |
| | 2 / | Unjustified growth | | 220,219 | | | | (-5,899) | | |
| 06 0605832F | ۷ / | Acq Workforce- Advanced Prgm Technology | | 38,400 | | | | (-5,899) - 1,001 | | 37,3 |
| JU UUUJOJZF | | FY 2019 Appropriated Base | | 38,400 38,400 | | | | -1,001 | | 31,38 |
| | 2 / | | | 30,400 | | | | (-1,001) | | |

(Dollars in Thousands)

Appropriation Account Title: Fiscal Year Program:

Research, Development, Test, and Evaluation, Air Force, 2019/2020 (3600F)

| | | Line Item | Congres | se Presented to ss in Printed tification | | Changes Prior to ressional Action | | es Reflecting onal Action/Intent | Program Base Reflecting Congressional/Presidentia Action | |
|-------------|-----|--|---------------|--|---------------|-----------------------------------|---------------|-------------------------------------|--|-------------|
| | | a | Quantity b | Amount c | Quantity d | Amount e | Quantity f | Amount a | Quantity h | Amount i |
| 06 0605833F | | Acq Workforce- Nuclear Systems | | 125,761 | | | · | -3,280 | | 122,48 |
| | | FY 2019 Appropriated Base | | 125,761 | | | | | | |
| | 2 / | Unjustified growth | | | | | | (-3,280) | | |
| 06 0605898F | | Management HQ - R&D | | 10,642 | | | | -278 | | 10,36 |
| | | FY 2019 Appropriated Base | | 10,642 | | | | | | |
| | 2 / | Unjustified growth | | | | | | (-278) | | |
| 06 0605976F | | Facilities Restoration and Modernization - Test and | | 162,216 | | | | 25,000 | | 187,21 |
| 00 0003970F | | Evaluation Support | | · | | | | 25,000 | | 107,21 |
| | | FY 2019 Appropriated Base | | 162,216 | | | | | | |
| | 1 / | 3 | | | | | | (25,000) | | |
| 06 0605978F | | Facilities Sustainment - Test and Evaluation Support | | 28,888 | | | | | | 28,88 |
| | | FY 2019 Appropriated Base | | 28,888 | | | | | | |
| 06 0606017F | | Requirements Analysis and Maturation | | 35,285 | | | | 12,784 | | 48,06 |
| | | FY 2019 Appropriated Base | | 35,285 | | | | | | |
| | 1 / | Program increase - nuclear modernization analytics | | | | | | (8,000) | | |
| | 1 / | Program increase - nuclear deterrence research | | | | | | (5,000) | | |
| | | FFRDC Reductions (Section 8024) | | | | | | (-216) | | |
| 06 0308602F | | ENTEPRISE INFORMATION SERVICES (EIS) | | 20,545 | | | | -110 | | 20,43 |
| | | FY 2019 Appropriated Base | | 20,545 | | | | | | |
| | | FFRDC Reductions (Section 8024) | | | | | | (-110) | | |
| 06 0702806F | | Acquisition and Management Support | | 12,367 | | | | | | 12,36 |
| | | FY 2019 Appropriated Base | | 12,367 | | | | | | |
| 06 0804731F | | General Skill Training | | 1,448 | | | | -1,000 | | 44 |
| | | FY 2019 Appropriated Base | | 1,448 | | | | | | |
| | 2 / | Historical under execution | | | | | | (-1,000) | | |
| 06 1001004F | | International Activities | | 3,998 | | | | | | 3,99 |
| | | FY 2019 Appropriated Base | | 3,998 | | | | | | |
| 06 1206116F | | Space Test and Training Range Development | | 23,254 | | | | -97 | | 23,15 |
| | | FY 2019 Appropriated Base | | 23,254 | | | | | | |
| | | FFRDC Reductions (Section 8024) | | | | | | (-97) | | |

(Dollars in Thousands)

Appropriation Account Title: Fiscal Year Program:

Research, Development, Test, and Evaluation, Air Force, 2019/2020 (3600F)

| | | | Line Item | Congres | se Presented to ss in Printed ification | | Changes Prior to ressional Action | Changes Reflecting Congressional Action/Intent | | Congressio | ase Reflecting nal/Presidential ction |
|------|-----------------|---------|--|---------------|---|---------------|--------------------------------------|---|-------------|---------------|---|
| | | | a | Quantity b | Amount c | Quantity d | Amount e | Quantity f | Amount q | Quantity h | Amount i |
| 06 | 1206392F | | Space and Missile Center (SMC) Civilian Workforce | | 169,912 | | | | 3 | | 169,91 |
| | | | FY 2019 Appropriated Base | | 169,912 | | | | | | |
| 06 | 1206398F | | Space & Missile Systems Center - MHA | | 10,508 | | | | | | 10,5 |
| | | | FY 2019 Appropriated Base | | 10,508 | | | | | | |
| 06 | 1206860F | | Rocket Systems Launch Program (SPACE) | | 19,721 | | | | | | 19,7 |
| | | | FY 2019 Appropriated Base | | 19,721 | | | | | | |
| 06 | 1206864F | | Space Test Program (STP) | | 25,620 | | | | | | 25,6 |
| | | | FY 2019 Appropriated Base | | 25,620 | | | | | | |
| Subt | otal Budget A | ctivity | 06: Management Support | | 2,839,511 | | | | 123,606 | | 2,963,11 |
| Budg | et Activity 07: | Opera | ational System Development | | | | | | | | |
| 07 | 0604003F | | Advanced Battle Management System | | | | | | 27,883 | | 27,8 |
| | | | FY 2019 Appropriated Base | | | | | | | | |
| | | 1 / | Program increase - continue GMTI radar development | | | | | | (30,000) | | |
| | | | FFRDC Reductions (Section 8024) | | | | | | (-2,117) | | |
| 07 | 0604233F | | Specialized Undergraduate Flight Training | | 11,344 | | | | | | 11,3 |
| | | | FY 2019 Appropriated Base | | 11,344 | | | | | | |
| 07 | 0605018F | | AF Integrated Personnel and Pay System (AF-IPPS) | | 47,287 | | | | -6,229 | | 41,0 |
| | | | FY 2019 Appropriated Base | | 47,287 | | | | | | |
| | | 2 / | Management services excess to need | | | | | | (-6,185) | | |
| | | | FFRDC Reductions (Section 8024) | | | | | | (-44) | | |
| 07 | 0605024F | | Anti-Tamper Technology Executive Agency | | 32,770 | | | | | | 32,7 |
| | | | FY 2019 Appropriated Base | | 32,770 | | | | | | |
| 07 | 0605117F | | Foreign Materiel Acquisition and Exploitation | | 68,368 | | | | | | 68,30 |
| | | | FY 2019 Appropriated Base | | 68,368 | | | | | | |
| 07 | 0605278F | | HC/MC-130 Recap RDT&E | | 32,574 | | | | -16,400 | | 16,1 |
| | | | FY 2019 Appropriated Base | | 32,574 | | | | | | |
| | | 2 / | Block 8.1 program delays | | | | | | (-16,400) | | |
| 07 | 0606018F | | NC3 Integration | | 26,112 | | | | -6,800 | | 19,3° |
| | | | FY 2019 Appropriated Base | | 26,112 | | | | | | |
| | | 2 / | Unjustified growth in direct mission support | | | | | | (-6,800) | | |

(Dollars in Thousands)

Appropriation Account Title: Fiscal Year Program:

Research, Development, Test, and Evaluation, Air Force, 2019/2020 (3600F)

| | | | Line Item | Congre | ase Presented to ss in Printed tification | | Changes Prior to ressional Action | | es Reflecting onal Action/Intent | Congressio | ase Reflecting nal/Presidential ction |
|----|----------|-----|--|---------------|---|---------------|-----------------------------------|---------------|-------------------------------------|---------------|---|
| | | | a | Quantity b | Amount c | Quantity d | Amount e | Quantity f | Amount a | Quantity h | Amount |
| 07 | 0606942F | | Assessments and Evaluations Cyber Vulnerabilities | | 99,100 | u | | | -11,300 | | 87,800 |
| | | | FY 2019 Appropriated Base | | 99,100 | | | | | | |
| | | 2 / | Unjustified growth in infrastructure assessments | | | | | | (-11,300) | | |
| 07 | 0101113F | | B-52 Squadrons | | 280,414 | | | | 44,850 | | 325,264 |
| | | | FY 2019 Appropriated Base | | 280,414 | | | | | | |
| | | 2 / | B-52 re-engine - delayed new start | | | | | | (-2,600) | | |
| | | | Crypto mod - Air Force requested transfer from AP,AF line 21 | | | | | | (12,000) | | |
| | | | (BA05 / B05200 / B-52) | | | | | | | | |
| | | | Tactical Data Link - Air Force requested transfer from AP,AF | | | | | | (1,450) | | |
| | | | line 21 (BA05 / B05200 / B-52) FY 2019 OCO (Title IX) | | | | | | | | |
| | | 1 / | • | | | | | | (24,000) | | |
| | | 1/ | Program increase - B-52 mission data recorder | | | | | | (10,000) | | |
| 07 | 0101122F | . , | Air-Launched Cruise Missile (ALCM) | | 5,955 | | | | (10,000) | | 5,95 |
| 0, | 01011221 | | FY 2019 Appropriated Base | | 5,955 | | | | | | 3,33. |
| 07 | 0101126F | | B-1B Squadrons | | 76,030 | | | | -15,735 | | 60,29 |
| ٠. | 01011201 | | FY 2019 Appropriated Base | | 76,030 | | | | 10,700 | | 00,23 |
| | | 2 / | Fully integrated targeting pod excess to need | | . 0,000 | | | | (-13,300) | | |
| | | | MID-JTRS delayed new start | | | | | | (-2,435) | | |
| 07 | 0101127F | | B-2 Squadrons | | 105,561 | | | | -54 | | 105,508 |
| •. | 0.0 | | FY 2019 Appropriated Base | | 105,561 | | | | • | | 100,000 |
| | | | FFRDC Reductions (Section 8024) | | , | | | | (-54) | | |
| 07 | 0101213F | | Minuteman Squadrons | | 156,047 | | | | -1,314 | | 154,733 |
| | | | FY 2019 Appropriated Base | | 156,047 | | | | ,- | | , |
| | | 2 / | FRBP SLEP - program under reassessment | | , | | | | (-814) | | |
| | | 2 / | Ground test upgrade program descoped | | | | | | (-500) | | |
| 07 | 0101316F | | Worldwide Joint Strategic Communications | | 10,442 | | | | 8,000 | | 18,442 |
| | | | FY 2019 Appropriated Base | | 10,442 | | | | , | | • |
| | | 1 / | Program increase - NC3 architecture | | | | | | (8,000) | | |
| 07 | 0101324F | | Integrated Strategic Planning & Analysis Network | | 22,833 | | | | | | 22,833 |
| | | | FY 2019 Appropriated Base | | 22,833 | | | | | | |
| 07 | 0101328F | | ICBM Reentry Vehicles | | 18,412 | | | | -4,245 | | 14,167 |
| | | | FY 2019 Appropriated Base | | 18,412 | | | | | | |
| | | 2 / | Excess to need | | | | | | (-4,245) | | |
| 07 | 0102110F | | UH-1N Replacement Program | | 288,022 | | | | -30,000 | | 258,022 |
| | | | FY 2019 Appropriated Base | | 288,022 | | | | | | |
| | | 2 / | Program delay | | | | | | (-30,000) | | |
| 07 | 0102326F | | Region/Sector Operation Control Center Modernization | | 9,252 | | | | -3,140 | | 6,112 |
| 01 | 31023201 | | Program | | • | | | | -5,140 | | 0,112 |
| | | | FY 2019 Appropriated Base | | 9,252 | | | | | | |
| | | 2 / | | | | | | | (-3,000) | | |
| | | | FFRDC Reductions (Section 8024) | | | | | | (-140) | | |

(Dollars in Thousands)

Appropriation Account Title: Fiscal Year Program:

Research, Development, Test, and Evaluation, Air Force, 2019/2020 (3600F)

| | | | | | | Ť | | 1 | | Ť | |
|----|----------|-----|---|---------------|---|---------------|-----------------------------------|---------------|-------------------------------------|---|-------------|
| | | | Line Item | Congre | ase Presented to ess in Printed etification | | Changes Prior to ressional Action | _ | es Reflecting onal Action/Intent | Program Base Reflecting Congressional/Presidential Action | |
| | | | a | Quantity b | Amount c | Quantity d | Amount e | Quantity f | Amount a | Quantity h | Amount i |
| 07 | 0205219F | | MQ-9 UAV | , D | 119,845 | | | | -11,000 | | 108,845 |
| | | | FY 2019 Appropriated Base | | 115,345 | | | | , | | , . |
| | | 2 / | • • • | | -,- | | | | (-11,000) | | |
| | | | FY 2019 OCO (Title IX) | | 4,500 | | | | , , , | | |
| 07 | 0205671F | | Joint Counter RCIED Electronic Warfare | | 4,000 | | | | | | 4,000 |
| | | | FY 2019 OCO (Title IX) | | 4,000 | | | | | | • |
| 07 | 0207131F | | A-10 Squadrons | | 27,738 | | | | | | 27,738 |
| | | | FY 2019 Appropriated Base | | 26,738 | | | | | | , |
| | | | FY 2019 OCO (Title IX) | | 1,000 | | | | | | |
| 07 | 0207133F | | F-16 Squadrons | | 191,564 | | | | -5,700 | | 185,864 |
| | | | FY 2019 Appropriated Base | | 191,564 | | | | | | |
| | | 2 / | Communications suite upgrade early to need | | | | | | (-5,700) | | |
| 07 | 0207134F | | F-15E Squadrons | | 192,883 | | | | 10,300 | | 203,183 |
| | | | FY 2019 Appropriated Base | | 192,883 | | | | | | |
| | | 1 / | Program increase - electronic warfare warning set | | | | | | (50,000) | | |
| | | 2 / | SLEP wings delayed new start | | | | | | (-4,700) | | |
| | | 2 / | OFP excess to need | | | | | | (-35,000) | | |
| 07 | 0207136F | | Manned Destructive Suppression | | 15,238 | | | | | | 15,238 |
| | | | FY 2019 Appropriated Base | | 15,238 | | | | | | |
| 07 | 0207138F | | F-22A Squadrons | | 603,553 | | | | -18,810 | | 584,743 |
| | | | FY 2019 Appropriated Base | | 603,553 | | | | | | |
| | | 2 / | Navigation systems program delay | | | | | | (-15,100) | | |
| | | | FFRDC Reductions (Section 8024) | | | | | | (-3,710) | | |
| 07 | 0207142F | | F-35 Squadrons | | 549,501 | | | | -45,573 | | 503,928 |
| | | | FY 2019 Appropriated Base | | 549,501 | | | | | | |
| | | 2 / | ECASE excess growth | | | | | | (-14,399) | | |
| | | 2 / | Developmental foundation excess growth | | | | | | (-25,006) | | |
| | | 2 / | Fixed JPO costs excess growth | | | | | | (-6,168) | | |
| 07 | 0207161F | | Tactical AIM Missiles | | 37,230 | | | | | | 37,230 |
| | | | FY 2019 Appropriated Base | | 37,230 | | | | | | |
| 07 | 0207163F | | Advanced Medium Range Air-to-Air Missile (AMRAAM) | | 61,393 | | | | -4,100 | | 57,293 |
| | | | FY 2019 Appropriated Base | | 61,393 | | | | | | |
| | | 2 / | SIP 4 early to need | | | | | | (-4,100) | | |
| 07 | 0207227F | | Combat Rescue - Pararescue | | 647 | | | | | | 647 |
| | | | FY 2019 Appropriated Base | | 647 | | | | | | |
| 07 | 0207249F | | Precision Attack Systems Procurement | | 14,891 | | | | | | 14,891 |
| | | | FY 2019 Appropriated Base | | 14,891 | | | | | | |
| 07 | 0207253F | | Compass Call | | 13,901 | | | | 30,000 | | 43,901 |
| | | | FY 2019 Appropriated Base | | 13,901 | | | | | | |
| | | 1 / | Program increase - baseline acceleration | | | | | | (30,000) | | |

(Dollars in Thousands)

Appropriation Account Title: Fiscal Year Program:

Research, Development, Test, and Evaluation, Air Force, 2019/2020 (3600F)

| | | | Line Item | Congres | se Presented to ss in Printed dification | | changes Prior to ressional Action | _ | es Reflecting onal Action/Intent | Congressio | Base Reflecting anal/Presidential Action |
|----|----------|-----|--|---------------|--|---------------|-----------------------------------|----------|-------------------------------------|---------------|--|
| | | | а | Quantity b | Amount c | Quantity d | Amount e | Quantity | Amount g | Quantity h | Amount i |
| 07 | 0207268F | | Aircraft Engine Component Improvement Program | - | 121,203 | ű | | | 9 | | 121,20 |
| 07 | 0207325F | | FY 2019 Appropriated Base Joint Air-to-Surface Standoff Missile (JASSM) | | 121,203 60,062 | | | | -17,590 | | 42,47 |
| 01 | 02073231 | | FY 2019 Appropriated Base | | 60,062 | | | | -17,590 | | 42,47 |
| | | | Air Force requested transfer to line 38 (BA04 / 0604015F / Integrated Avionics Planning and Development) | | | | | | (-17,590) | | |
| 07 | 0207410F | | Air & Space Operations Center (AOC) | | 106,102 | | | | -1,148 | | 104,95 |
| | | | FY 2019 Appropriated Base FFRDC Reductions (Section 8024) | | 106,102 | | | | (-1,148) | | |
| 07 | 0207412F | | Control and Reporting Center (CRC) | | 6,413 | | | | (1,110) | | 6,41 |
| | | | FY 2019 Appropriated Base | | 6,413 | | | | | | 2,11 |
| 07 | 0207417F | | Airborne Warning and Control System (AWACS) | | 120,664 | | | | -8,384 | | 112,28 |
| | | | FY 2019 Appropriated Base | | 120,664 | | | | | | |
| | | 1 / | · · · · · · · · · · · · · · · · · · · | | | | | | (10,000) | | |
| | | 2 / | management command and control Electronic protection program delay/change in acquisition strategy | | | | | | (-17,280) | | |
| | | | FFRDC Reductions (Section 8024) | | | | | | (-1,104) | | |
| 07 | 0207418F | | Tactical Airborne Control Systems | | 2,659 | | | | | | 2,65 |
| | | | FY 2019 Appropriated Base | | 2,659 | | | | | | |
| 07 | 0207431F | | Combat Air Intelligence System Activities | | 10,316 | | | | | | 10,31 |
| | | | FY 2019 Appropriated Base | | 10,316 | | | | | | |
| 07 | 0207444F | | Tactical Air Control Party-Mod | | 6,149 | | | | | | 6,14 |
| | | | FY 2019 Appropriated Base | | 6,149 | | | | | | |
| 07 | 0207448F | | C2ISR Tactical Data Link | | 1,738 | | | | -1,200 | | 53 |
| | | 2 / | FY 2019 Appropriated Base | | 1,738 | | | | (4 200) | | |
| ~~ | 00074505 | 2 / | | | 40.007 | | | | (-1,200) | | 40.04 |
| 07 | 0207452F | | DCAPES EV 2010 Appropriated Page | | 13,297 13,297 | | | | -49 | | 13,24 |
| | | | FY 2019 Appropriated Base FFRDC Reductions (Section 8024) | | 13,297 | | | | (-49) | | |
| 07 | 0207573F | | National Technical Nuclear Forensics | | 1,788 | | | | (-43) | | 1,78 |
| 0, | 02073731 | | FY 2019 Appropriated Base | | 1,788 | | | | | | 1,70 |
| 07 | 0207581F | | Joint Surveillance/Target Attack Radar System (JSTARS) | | 14,888 | | | | -14,888 | | |
| | | | FY 2019 Appropriated Base | | 14,888 | | | | , | | |
| | | | Air Force requested transfer to AP,AF line 59 (BA05 / E00800 | | , | | | | (-14,888) | | |
| | | | / E-8) for common data link | | | | | | | | |
| 07 | 0207590F | | Seek Eagle | | 24,699 | | | | | | 24,69 |
| | | | FY 2019 Appropriated Base | | 24,699 | | | | | | |
| 07 | 0207601F | | USAF Modeling and Simulation FY 2019 Appropriated Base | | 17,078 17,078 | | | | | | 17,07 |

(Dollars in Thousands)

Appropriation Account Title: Fiscal Year Program:

Research, Development, Test, and Evaluation, Air Force, 2019/2020 (3600F)

| | | | Line Item | Congre | ase Presented to ss in Printed tification | | Changes Prior to ressional Action | _ | es Reflecting onal Action/Intent | Congression | Base Reflecting onal/Presidential Action |
|----|----------|-----|---|---------------|---|---------------|-----------------------------------|----------|-------------------------------------|-------------|--|
| | | | a | Quantity b | Amount c | Quantity d | Amount e | Quantity | Amount g | Quantity | Amount |
| 07 | 0207605F | | War gaming and Simulation Centers | , b | 6,141 | u | ее | ! ! | g | | 6,14 |
| | | | FY 2019 Appropriated Base | | 6,141 | | | | | | |
| 07 | 0207610F | | Battlefield Abn Comm Node (BACN) | | 42,349 | | | | | | 42,34 |
| | | | FY 2019 OCO (Title IX) | | 42,349 | | | | | | |
| 07 | 0207697F | | Distributed Training and Exercises | | 4,225 | | | | -400 | | 3,8 |
| | | | FY 2019 Appropriated Base | | 4,225 | | | | | | |
| | | 2 / | Under execution | | | | | | (-400) | | |
| 07 | 0208006F | | Mission Planning Systems | | 63,653 | | | | -579 | | 63,0 |
| | | | FY 2019 Appropriated Base | | 63,653 | | | | | | |
| | | | FFRDC Reductions (Section 8024) | | | | | | (-579) | | |
| 07 | 0208007F | | Tactical Deception | | 6,949 | | | | | | 6,9 |
| | | | FY 2019 Appropriated Base | | 6,949 | | | | | | |
| 07 | 0208087F | | AF Offensive Cyberspace Operations | | 40,526 | | | | -358 | | 40,1 |
| | | | FY 2019 Appropriated Base | | 40,526 | | | | | | |
| | | | FFRDC Reductions (Section 8024) | | | | | | (-358) | | |
| | | 4 / | Cyberspace Activities FY19 | | | | | | | | |
| 07 | 0208088F | | AF Defensive Cyberspace Operations | | 24,166 | | | | 14,221 | | 38,3 |
| | | | FY 2019 Appropriated Base | | 24,166 | | | | | | |
| | | 1 / | Program increase - internet of things protective technologies | | | | | | (7,500) | | |
| | | 1 / | | | | | | | (7,500) | | |
| | | | FFRDC Reductions (Section 8024) | | | | | | (-779) | | |
| | | 4 / | Cyberspace Activities FY19 | | | | | | | | |
| 07 | 0208097F | | Joint Cyber Command and Control (JCC2) | | 13,000 | | | | | | 13,0 |
| | | | FY 2019 Appropriated Base | | 13,000 | | | | | | |
| 07 | 0208099F | | Unified Platform (UP) | | 28,759 | | | | -2,200 | | 26,5 |
| | | | FY 2019 Appropriated Base | | 28,759 | | | | | | |
| | | 2 / | Lack of justification on foundational efforts | | | | | | (-2,200) | | |
| 07 | 0208288F | | Intel Data Applications | | 1,200 | | | | | | 1,2 |
| | | | FY 2019 OCO (Title IX) | | 1,200 | | | | | | |
| 07 | 0301017F | | Global Sensor Integrated on Network (GSIN) | | 3,579 | | | | | | 3,5 |
| | | | FY 2019 Appropriated Base | | 3,579 | | | | | | |
| 07 | 0301112F | | Nuclear Planning and Execution System (NPES) | | 29,620 | | | | | | 29,6 |
| | | | FY 2019 Appropriated Base | | 29,620 | | | | | | |
| 07 | 0301401F | | Air Force Space and Cyber Non-Traditional ISR for | | 6,633 | | | | | | 6,6 |
| 91 | 03014011 | | Battlespace Awareness | | · | | | | | | 0,0 |
| | | | FY 2019 Appropriated Base | | 6,633 | | | ĺ | | | |

(Dollars in Thousands)

Appropriation Account Title: Fiscal Year Program:

Research, Development, Test, and Evaluation, Air Force, 2019/2020 (3600F)

| | | | Line Item | Congres | se Presented to ss in Printed tification | | Changes Prior to ressional Action | _ | es Reflecting onal Action/Intent | Congression | Base Reflecting onal/Presidential Action |
|----|----------|-----|---|----------|--|----------|-----------------------------------|----------|-------------------------------------|-------------|--|
| | | | a | Quantity | Amount | Quantity | Amount | Quantity | Amount | Quantity | Amount |
| 07 | 0302015F | | E-4B National Airborne Operations Center (NAOC) | b | <u>с</u> 57,758 | d | е | f | g | h | <u>i</u> 57,758 |
| 07 | 0302015F | | FY 2019 Appropriated Base | | 57,758 57,758 | | | | | | 51,150 |
| | | | Minimum Essential Emergency Communications Network | | 31,130 | | | | | | |
| 07 | 0303131F | | (MEECN) | | 99,088 | | | | -34,545 | | 64,543 |
| | | | FY 2019 Appropriated Base | | 99,088 | | | | | | |
| | | 2 / | Unjustified growth in GASNT Increment 2 | | , | | | | (-32,000) | | |
| | | | FFRDC Reductions (Section 8024) | | | | | | (-2,545) | | |
| 07 | 0303133F | | High Frequency Radio Systems | | 51,612 | | | | , , | | 51,612 |
| | | | FY 2019 Appropriated Base | | 51,612 | | | | | | • |
| 07 | 0303140F | | Information Systems Security Program | | 34,612 | | | | -633 | | 33,979 |
| | | | FY 2019 Appropriated Base | | 34,612 | | | | | | • |
| | | | FFRDC Reductions (Section 8024) | | , | | | | (-633) | | |
| | | 4 / | Cyberspace Activities FY19 | | | | | | ` , | | |
| 07 | 0303142F | | Global Force Management - Data Initiative | | 2,170 | | | | | | 2,170 |
| | | | FY 2019 Appropriated Base | | 2,170 | | | | | | |
| 07 | 0304260F | | Airborne SIGINT Enterprise | | 106,873 | | | | 3,000 | | 109,87 |
| | | | FY 2019 Appropriated Base | | 106,873 | | | | , | | , |
| | | 1 / | Program increase - SIGINT sensor development | | , | | | | (3,000) | | |
| 07 | 0304310F | | Commercial Economic Analysis | | 3,472 | | | | , , | | 3,47 |
| | | | FY 2019 Appropriated Base | | 3,472 | | | | | | |
| 07 | 0305015F | | C2 Air Operations Suite - C2 Info Services | | 8,608 | | | | | | 8,60 |
| | | | FY 2019 Appropriated Base | | 8,608 | | | | | | |
| 07 | 0305020F | | CCMD Intelligence Information Technology | | 1,586 | | | | | | 1,58 |
| | | | FY 2019 Appropriated Base | | 1,586 | | | | | | |
| 07 | 0305099F | | Global Air Traffic Management (GATM) | | 4,492 | | | | -386 | | 4,10 |
| | | | FY 2019 Appropriated Base | | 4,492 | | | | | | |
| | | | FFRDC Reductions (Section 8024) | | | | | | (-386) | | |
| 07 | 0305111F | | Weather Service | | 29,942 | | | | 4,673 | | 34,61 |
| | | | FY 2019 Appropriated Base | | 26,942 | | | | | | |
| | | 1 / | Program increase - commercial weather data pilot | | | | | | (5,000) | | |
| | | | FFRDC Reductions (Section 8024) | | | | | | (-327) | | |
| | | | FY 2019 OCO (Title IX) | | 3,000 | | | | | | |
| 07 | 0305114F | | Air Traffic Control, Approach, and Landing System | | 6 274 | | | | 7 000 | | 12 27 |
| U/ | U3U3114F | | (ATCALS) | | 6,271 | | | | 7,000 | | 13,27 |
| | | | FY 2019 Appropriated Base | | 6,271 | | | | | | |
| | | 1 / | 3 | | | | | | (2,000) | | |
| | | 1 / | Program increase - air traffic management of UAS operations | | | | | | (5,000) | | |
| 07 | 0305116F | | Aerial Targets | | 8,383 | | | | -1,700 | | 6,68 |
| | | | FY 2019 Appropriated Base | | 8,383 | | | | | | |
| | | 2 / | EA pods under execution | | | | | | (-1,700) | | |

(Dollars in Thousands)

Appropriation Account Title: Fiscal Year Program:

Research, Development, Test, and Evaluation, Air Force, 2019/2020 (3600F)

| | | | Line Item | Congres | se Presented to ss in Printed ification | | Changes Prior to ressional Action | | es Reflecting onal Action/Intent | Congression | Base Reflecting onal/Presidential Action |
|----|----------|-----|---|---------------|---|---------------|-----------------------------------|----------|-------------------------------------|-------------|--|
| | | | а | Quantity b | Amount C | Quantity d | Amount e | Quantity | Amount g | Quantity | Amount |
| 07 | 0305128F | | Security and Investigative Activities | 1 5 | 418 | u | Е | | g | - " | 418 |
| | | | FY 2019 Appropriated Base | | 418 | | | | | | |
| 07 | 0305145F | | Arms Control Implementation | | | | | | 21,374 | | 21,374 |
| | | | FY 2019 Appropriated Base | | | | | | ,- | | ,- |
| | | | OC-135 recap integration and risk reduction - transfer from | | | | | | (21,374) | | |
| | | | AP,AF line 3 (BA01 / C135B0 / C-135B) | | | | | | , , | | |
| 07 | 0305146F | | Defense Joint Counterintelligence Activities | | 3,845 | | | | | | 3,845 |
| | | | FY 2019 Appropriated Base | | 3,845 | | | | | | |
| 07 | 0305202F | | Dragon U-2 | | 70,618 | | | | 17,000 | | 87,618 |
| | | | FY 2019 Appropriated Base | | 48,518 | | | | | | |
| | | 1 / | 3 | | | | | | (17,000) | | |
| | | | FY 2019 OCO (Title IX) | | 22,100 | | | | | | |
| 07 | 0305205F | | Endurance Unmanned Aerial Vehicles | | | | | | 15,000 | | 15,000 |
| | | | FY 2019 Appropriated Base | | | | | | | | |
| | | 1 / | 3 | | | | | | (15,000) | | |
| 07 | 0305206F | | Airborne Reconnaissance Systems | | 175,334 | | | | 20,000 | | 195,334 |
| | | | FY 2019 Appropriated Base | | 175,334 | | | | | | |
| | | 1 / | 3 | | | | | | (10,000) | | |
| | | 1 / | Program increase - sensor open system architecture | | | | | | (10,000) | | |
| 07 | 0305207F | | Manned Reconnaissance Systems | | 14,223 | | | | | | 14,223 |
| | | | FY 2019 Appropriated Base | | 14,223 | | | | | | |
| 07 | 0305208F | | Distributed Common Ground/Surface Systems | | 54,054 | | | | | | 54,054 |
| | | | FY 2019 Appropriated Base | | 24,554 | | | | | | |
| | | | FY 2019 OCO (Title IX) | | 29,500 | | | | | | |
| 07 | 0305220F | | RQ-4 UAV | | 221,690 | | | | | | 221,690 |
| | | | FY 2019 Appropriated Base | | 221,690 | | | | | | |
| 07 | 0305221F | | Network-Centric Collaborative Targeting | | 14,288 | | | | | | 14,288 |
| | | | FY 2019 Appropriated Base | | 14,288 | | | | | | |
| 07 | 0305238F | | NATO AGS | | 51,527 | | | | | | 51,527 |
| | | | FY 2019 Appropriated Base | | 51,527 | | | | | | |
| 07 | 0305240F | | Support to DCGS Enterprise | | 26,579 | | | | | | 26,579 |
| | 0005555 | | FY 2019 Appropriated Base | | 26,579 | | | | | | |
| 07 | 0305600F | | International Intelligence Technology and Architectures | | 8,464 | | | | | | 8,464 |
| | 00050045 | | FY 2019 Appropriated Base | | 8,464 | | | | | | |
| 07 | 0305881F | | Rapid Cyber Acquisition | | 4,303 | | | | | | 4,303 |
| | | 4 / | FY 2019 Appropriated Base | | 4,303 | | | | | | |
| | | 4 / | , , | | | | | | | | |
| 07 | 0305984F | | Personnel Recovery Command & Ctrl (PRC2) | | 2,466 | | | | | | 2,466 |
| | | | FY 2019 Appropriated Base | | 2,466 | | | | | | |
| 07 | 0307577F | | Intelligence Mission Data (IMD) | | 4,117 | | | | | | 4,117 |
| | | | FY 2019 Appropriated Base | 1 | 4,117 | i I | | | | | |

(Dollars in Thousands)

Appropriation Account Title: Fiscal Year Program:

Research, Development, Test, and Evaluation, Air Force, 2019/2020 (3600F)

| | | | Line Item | Congre | ase Presented to ss in Printed tification | | Changes Prior to ressional Action | _ | es Reflecting onal Action/Intent | Congression | Base Reflecting onal/Presidential Action |
|----|----------|-----|--|---------------|---|---------------|-----------------------------------|---------------|-------------------------------------|---------------|--|
| | | | a | Quantity b | Amount c | Quantity d | Amount e | Quantity f | Amount g | Quantity h | Amount i |
| 07 | 0401115F | | C-130 Airlift Squadron | | 105,988 | | | | 9 | | 105,988 |
| | | | FY 2019 Appropriated Base | | 105,988 | | | | | | |
| 07 | 0401119F | | C-5 Airlift Squadrons (IF) | | 25,071 | | | | | | 25,07° |
| | | | FY 2019 Appropriated Base | | 25,071 | | | | | | |
| 07 | 0401130F | | C-17 Aircraft (IF) | | 48,299 | | | | | | 48,29 |
| | | | FY 2019 Appropriated Base | | 48,299 | | | | | | |
| 07 | 0401132F | | C-130J Program | | 15,409 | | | | | | 15,409 |
| | | | FY 2019 Appropriated Base | | 15,409 | | | | | | |
| 07 | 0401134F | | Large Aircraft IR Countermeasures (LAIRCM) | | 4,334 | | | | | | 4,334 |
| | | | FY 2019 Appropriated Base | | 4,334 | | | | | | |
| 07 | 0401218F | | KC-135s | | 3,493 | | | | | | 3,493 |
| | | | FY 2019 Appropriated Base | | 3,493 | | | | | | |
| 07 | 0401219F | | KC-10s | | 6,569 | | | | | | 6,569 |
| | | | FY 2019 Appropriated Base | | 6,569 | | | | | | |
| 07 | 0401314F | | Operational Support Airlift | | 3,172 | | | | | | 3,172 |
| | | | FY 2019 Appropriated Base | | 3,172 | | | | | | |
| 07 | 0401318F | | CV-22 | | 18,502 | | | | -2,000 | | 16,502 |
| | | | FY 2019 Appropriated Base | | 18,502 | | | | | | |
| | | 2 / | IIS delays | | | | | | (-2,000) | | |
| 07 | 0401840F | | AMC Command and Control System | | 1,688 | | | | | | 1,688 |
| | | | FY 2019 Appropriated Base | | 1,688 | | | | | | |
| 07 | 0408011F | | Special Tactics / Combat Control | | 2,541 | | | | -108 | | 2,433 |
| | | | FY 2019 Appropriated Base | | 2,541 | | | | | | |
| | | | FFRDC Reductions (Section 8024) | | | | | | (-108) | | |
| 07 | 0702207F | | Depot Maintenance (Non-IF) | | 1,897 | | | | | | 1,897 |
| | | | FY 2019 Appropriated Base | | 1,897 | | | | | | |
| 07 | 0708055F | | Maintenance, Repair & Overhaul System | | 50,933 | | | | | | 50,933 |
| | | | FY 2019 Appropriated Base | | 50,933 | | | | | | |
| 07 | 0708610F | | Logistics Information Technology (LOGIT) | | 13,787 | | | | -308 | | 13,479 |
| | | | FY 2019 Appropriated Base | | 13,787 | | | | | | |
| | | | FFRDC Reductions (Section 8024) | | | | | | (-308) | | |
| 07 | 0708611F | | Support Systems Development | | 4,497 | | | | , | | 4,497 |
| | | | FY 2019 Appropriated Base | | 4,497 | | | | | | , |
| 07 | 0804743F | | Other Flight Training | | 2,022 | | | | | | 2,022 |
| | | | FY 2019 Appropriated Base | | 2,022 | | | | | | ,- |
| 07 | 0808716F | | Other Personnel Activities | | 108 | | | | | | 108 |
| | | | FY 2019 Appropriated Base | | 108 | | | | | | |
| 07 | 0901202F | | Joint Personnel Recovery Agency | | 2,023 | | | | | | 2,023 |
| | | | FY 2019 Appropriated Base | | 2,023 | | | | | | _,•= |

(Dollars in Thousands)

Appropriation Account Title: Fiscal Year Program:

Research, Development, Test, and Evaluation, Air Force, 2019/2020 (3600F)

| | | | Line Item | Congre | se Presented to ss in Printed tification | | Changes Prior to ressional Action | _ | es Reflecting onal Action/Intent | Congressio | Base Reflecting onal/Presidential Action |
|----|----------|------|--|---------------|--|---------------|-----------------------------------|---------------|-------------------------------------|---------------|--|
| | | | а | Quantity b | Amount c | Quantity d | Amount e | Quantity f | Amount g | Quantity h | Amount i |
| 07 | 0901218F | | Civilian Compensation Program FY 2019 Appropriated Base FFRDC Reductions (Section 8024) | | 3,772 3,772 | | - | - | - 211 (-211) | | 3,56 |
| 07 | 0901220F | 2 / | Personnel Administration FY 2019 Appropriated Base | | 6,358 6,358 | | | | -2,100 (-2,100) | | 4,258 |
| 07 | 0901226F | 2 / | Air Force Studies and Analysis Agency FY 2019 Appropriated Base | | 1,418 1,418 | | | | (2,100) | | 1,418 |
| 07 | 0901538F | 2 / | Financial Management Information Systems Development FY 2019 Appropriated Base Increment 2 excess to need | | 99,734 99,734 | | | | - 6,316 (-5,900) | | 93,418 |
| 07 | 1201921F | | FFRDC Reductions (Section 8024) Service Support to STRATCOM - Space Activities FY 2019 Appropriated Base | | 14,161 14,161 | | | | (-416) | | 14,16 |
| 07 | 1202247F | | AF TENCAP FY 2019 Appropriated Base FY 2019 OCO (Title IX) | | 31,986 26,986 5,000 | | | | | | 31,986 |
| 07 | 1203001F | 0. / | Family of Advanced BLoS Terminals (FAB-T) FY 2019 Appropriated Base | | 80,168 80,168 | | | | -20,000 | | 60,16 |
| 07 | 1203110F | 21 | FET terminals early to need Satellite Control Network (SPACE) FY 2019 Appropriated Base | | 17,808 17,808 | | | | (-20,000) 8,632 | | 26,44 |
| | | 1 / | Program increase - commercial augmentation service FFRDC Reductions (Section 8024) | | | | | | (10,000) (-1,368) | | |
| 07 | 1203165F | | NAVSTAR Global Positioning System (Space and Control Segments) FY 2019 Appropriated Base | | 8,937 8,937 | | | | | | 8,93 |
| 07 | 1203173F | | Space and Missile Test and Evaluation Center FY 2019 Appropriated Base | | 59,935 59,935 | | | | 20,000 | | 79,93 |
| 07 | 1203174F | 1 / | Program increase Space Innovation, Integration and Rapid Technology Development FY 2019 Appropriated Base | | 21,019 21,019 | | | | (20,000) | | 21,019 |
| 07 | 1203179F | | Integrated Broadcast Service (IBS) FY 2019 Appropriated Base | | 8,568 8,568 | | | | | | 8,568 |
| 07 | 1203182F | | Space lift Range System (SPACE) FY 2019 Appropriated Base | | 10,641 10,641 | | | | 9,527 | | 20,168 |
| | | 1 / | Space launch range services and capability FFRDC Reductions (Section 8024) | | | | | | (10,000) (-473) | | |

(Dollars in Thousands)

Appropriation Account Title: Fiscal Year Program:

Research, Development, Test, and Evaluation, Air Force , 2019/2020 (3600F)

| rescaron, beve | eropinent, rest, and Evaluation, Air roice, 2019/2 | .020 (0000 | . , | | | | | 2013 | |
|---------------------|--|---------------|---|---------------|-----------------------------------|---------------|-------------------------------------|---------------|--|
| | Line Item | Congres | ase Presented to ss in Printed tification | | Changes Prior to ressional Action | _ | es Reflecting onal Action/Intent | Congression | Base Reflecting onal/Presidential Action |
| | a | Quantity b | Amount c | Quantity d | Amount e | Quantity f | Amount a | Quantity h | Amount |
| 07 1203265F | GPS III Space Segment | | 144,543 | | | | -2,651 | | 141,892 |
| | FY 2019 Appropriated Base | | 144,543 | | | | | | |
| | FFRDC Reductions (Section 8024) | | | | | | (-2,651) | | |
| 07 1203400F | Space Superiority Intelligence | | 16,278 | | | | | | 16,278 |
| | FY 2019 Appropriated Base | | 16,278 | | | | | | |
| 07 1203614F | JSpOC Mission System | | 72,256 | | | | -1,873 | | 70,383 |
| | FY 2019 Appropriated Base | | 72,256 | | | | | | |
| | FFRDC Reductions (Section 8024) | | | | | | (-1,873) | | |
| 07 1203620F | National Space Defense Center | | 42,209 | | | | 13,100 | | 55,309 |
| | FY 2019 Appropriated Base | | 42,209 | | | | | | |
| | 1 / Program increase | | | | | | (13,100) | | |
| 07 1203913F | NUDET Detection System (SPACE) | | 19,778 | | | | | | 19,778 |
| | FY 2019 Appropriated Base | | 19,778 | | | | | | |
| 07 1203940F | Space Situation Awareness Operations | | 19,572 | | | | | | 19,572 |
| | FY 2019 Appropriated Base | | 19,572 | | | | | | |
| 07 1206423F | Global Positioning System III - Operational Control | | 513,235 | | | | -3,977 | | 509,258 |
| | Segment | | | | | | ,,,,,, | | |
| | FY 2019 Appropriated Base | | 513,235 | | | | (0.077) | | |
| | FFRDC Reductions (Section 8024) | | | | | | (-3,977) | | |
| 07 XXXXXXXXF | Classified Programs | | 16,722,251 | | | | 299,063 | | 17,021,31 |
| | FY 2019 Appropriated Base | | 16,534,124 | | | | (005 400) | | |
| | 1 / Classified adjustment | | | | | | (325,400) | | |
| | FY 2019 OCO (Title IX) | | 188,127 | | | | (00 00=) | | |
| | 2 / Classified adjustment | | | | | | (-26,337) | | |
| Subtotal Budget Act | ivity 07: Operational System Development | | 23,192,516 | | | | 269,620 | | 23,462,136 |
| Grand Total Researd | ch, Development, Test, and Evaluation, Air Force , 2019/2020 | | 40,492,614 | | | | 996,003 | | 41,488,617 |
| | Financing | | | | | | | | - |
| Δ | PPROPRIATION, P.L. 115-245 (Base) | | 40,178,343 | | | | 1,051,132 | | 41,229,47 |
| | PPROPRIATION, P.L. 115-245 (OCO) | | 314,271 | | | | 7,663 | | 321,93 |
| ^ | 11.101.101.1101.110.240 (000) | | 017,271 | | | | ,,505 | | 021,00- |
| FI | FRDC Reductions (Section 8024) | | | | | | -62,792 | | |
| | ubtotal General Provision Reductions | | | | | | | | -62,792 |
| | | | | | | | | | , |
| | TOTAL FINANCING - FY 2019 PROGRAM | | 40,492,614 | | | | 996,003 | | 41,488,617 |

| | Base for F | Reprog | ramming | Action | S | | | | |
|------------------------------|---|-------------------------------|---|--------------------------------|-------------------------------------|---------------|-------------------------------------|-----------------|--|
| | | (Dollars in | Thousands) | | | | | | |
| Appropriation Account Title: | | | | | | | Fiscal Year Progra | am: | |
| Research, Developr | ment, Test, and Evaluation, Air Force, 2019/20 | 020 (3600 | F) | | | | | 2019 | |
| | | | | | | T | | | |
| | Line Item | Congre | ase Presented to ss in Printed tification | | Changes Prior to ressional Action | | es Reflecting onal Action/Intent | Congressio | Base Reflecting onal/Presidential Action |
| | а | Quantity b | Amount c | Quantity d | Amount e | Quantity f | Amount g | Quantity h | Amount i |
| Footnotes: | | | | | | | | | |
| 1 / | One of the congressional reports specifically provided funds for Congressional prior approval is required before decreasing fur | | • | only for" or ' | only to," or the it | em appears | in one of the proj | ect level table | 9S . |
| 2 / | This effort was specifically reduced by one or more of the con- congressional reductions. | gressional co | mmittees. Below | Threshold R | Reprogramming (| BTR) author | ity cannot be used | d to restore s | pecific |
| 4 / | Funding was specifically appropriated "only for" the cyberspace investment budget request for FY 2019. Prior approval reprogactivities program into any other PPA. Below Threshold Repractivities" program that are funded in the same appropriation. | gramming is r ogramming (l | required for all tra BTR) authority m | insfers or rea ay be used o | alignments of appoints when funding | ropriated fu | nds out of a PPA | supporting th | ne cyberspace |
| 5 / | This item reflects a technical adjustment to realign funding to (PE 0602203F Aerospace Propulsion) to Budget Activity 02 (F | | | | n. The \$12,000, | 000 congres | sional add is reali | gned from Bu | udget Activity 02 |


(PE 0602203F Aerospace Propulsion) to Budget Activity 02 (PE 1206601F Space Technology).

6 / This item reflects a technical adjustment to realign funding to the correct budget line for proper execution. The \$12,000,000 congressional add is realigned from Budget Activity 02

For Research, Development, Test, and Evaluation, the Below Threshold Reprogramming limitation is \$10 million or 20%, whichever is less, for each budget line item.

TABLE OF CONTENTS **DEFENSE-WIDE**

| Appropriation Title | <u>Page No.</u> |
|--|-----------------|
| Operation and Maintenance, Defense-Wide | DW-1 |
| Office of the Inspector General | DW-16 |
| United States Court of Appeals for the Armed Forces | DW-19 |
| Drug Interdiction and Counter-Drug Activities, Defense | DW-20 |
| Defense Health Program | DW-21 |
| Environmental Restoration, Defense | DW-26 |
| Environmental Restoration, Formerly Used Defense Sites | DW-27 |
| Overseas Humanitarian, Disaster and Civic Aid | DW-28 |
| Cooperative Threat Reduction Account. | DW-29 |
| Department of Defense Acquisition Workforce Development Fund | DW-30 |
| Procurement, Defense-Wide | DW-31 |
| National Guard and Reserve Equipment | DW-42 |
| Chemical Agents and Munitions Destruction, Defense | DW-44 |
| Research, Development, Test, and Evaluation, Defense-Wide | DW-47 |
| Operational Test and Evaluation, Defense | DW-75 |



UNCLASSIFIED Base for Reprogramming Actions (Dollars in Thousands) Appropriation Account Title: Fiscal Year Program: Operation and Maintenance, Defense-Wide, 2019/2019 (0100D) 2019 Program Base Presented to **Program Base Reflecting Changes Reflecting** Approved Changes Prior to Line Item Congress in Printed Congressional/Presidential Final Congressional Action Congressional Action/Intent Justification Action Quantity Amount Quantity Amount Quantity Amount Quantity Amount а b С d h Civil Military Programs **Budget Activity 04: Administration and Servicewide Activities** 166,131 70,250 236,381 166.131 FY 2019 Appropriated Base 1 / Program increase - Innovative Readiness Training (10,000)1 / Program increase - National Guard Youth Challenge (30,677)1 / Program increase - STARBASE (30,000)Across-The-Board Reduction: Historical Underexecution (-427)Subtotal Budget Activity 04: Administration and Servicewide Activities 70,250 166,131 236,381 Subtotal Civil Military Programs 70,250 166,131 236,381

17,590,005

15,645,192

1,944,813

17,590,005

17,590,005

181,601

181,601

181,601

181,601

-529,653

(-19,160)

(-40,117)

(-462, 485)

(-7,900)

-529,653

-529,653

-471

(-5)

-471

-471

(-151)

(160)

17,060,352

17,060,352

17,060,352

181,130

181,130

181,130

Classified Programs

Subtotal Classified Programs

Defense Acquisition University

Budget Activity 03: Training and Recruiting

Subtotal Defense Acquisition University

Subtotal Budget Activity 03: Training and Recruiting

Budget Activity 04: Administration and Servicewide Activities

FY 2019 Appropriated Base

3 / Fuel Increase (Section 8118)

FY 2019 OCO (Title IX)

FY 2019 Appropriated Base

2 / FFRDC Reductions (Section 8024)

2 / Classified adjustment

2 / Classified adjustment

Subtotal Budget Activity 04: Administration and Servicewide Activities

FFRDC Reductions (Section 8024)

Transfer to X-year for Classified Activities

Across-The-Board Reduction: Historical Underexecution

Across-The-Board Reduction: Historical Underexecution

Subtotal Defense Human Resource Activities

Base for Reprogramming Actions (Dollars in Thousands) Appropriation Account Title: Fiscal Year Program: Operation and Maintenance, Defense-Wide, 2019/2019 (0100D) 2019 Program Base Presented to **Program Base Reflecting Changes Reflecting** Approved Changes Prior to Line Item Congress in Printed Congressional/Presidential Final Congressional Action Congressional Action/Intent Justification Action Quantity Amount Quantity Amount Quantity Amount Quantity Amount а b С d h **Defense Contract Audit Agency Budget Activity 04: Administration and Servicewide Activities** 627,414 -1,606 625,808 625.633 FY 2019 Appropriated Base Across-The-Board Reduction: Historical Underexecution (-1,606)FY 2019 OCO (Title IX) 1,781 Subtotal Budget Activity 04: Administration and Servicewide Activities 627,414 625,808 -1,606 Subtotal Defense Contract Audit Agency 627,414 -1,606 625,808 Defense Contract Management Agency **Budget Activity 04: Administration and Servicewide Activities** 1,487,077 -24,135 1,462,942 FY 2019 Appropriated Base 1,465,354 PCS excess growth (-932)2 / Personnel excess growth (-3,441)2 / Unjustified growth (-16,000)Across-The-Board Reduction: Historical Underexecution (-3,762)FY 2019 OCO (Title IX) 21,723 Subtotal Budget Activity 04: Administration and Servicewide Activities 1,487,077 -24,135 1,462,942 Subtotal Defense Contract Management Agency 1,487,077 -24,135 1,462,942 **Defense Human Resource Activities Budget Activity 04: Administration and Servicewide Activities** 859,923 31,456 891,379 859,923 FY 2019 Appropriated Base 1 / Program increase - Beyond the Yellow Ribbon (20,000)1 / Program increase - Defense critical language and culture (6,000)Program increase - Special Victims' Counsel (35,000)2 / Fiscal year 2018 decrease not properly accounted (-20,000)2 / Unjustified growth (-6,480)Across-The-Board Reduction: Historical Underexecution (-2,208)FFRDC Reductions (Section 8024) (-856)Subtotal Budget Activity 04: Administration and Servicewide Activities 859,923 31,456 891,379

859,923

31,456

891,379

(Dollars in Thousands)

Appropriation Account Title: Fiscal Year Program:

Operation and Maintenance, Defense-Wide , 2019/2019 (0100D)

| Line Item | Congres | se Presented to s in Printed fication | | hanges Prior to essional Action | | es Reflecting nal Action/Intent | Congression | ase Reflecting nal/Presidential ction |
|---|---------------|---|---------------|------------------------------------|---------------|--|---------------|---|
| a | Quantity b | Amount c | Quantity d | Amount e | Quantity f | Amount q | Quantity h | Amount i |
| Defense Information Systems Agency Budget Activity 04: Administration and Servicewide Activities FY 2019 Appropriated Base 1 / Program increase - joint regional security stack 2 / NBIS unjustified growth 2 / DISA transfer to RDTE,DW - Fed Invest Serv Info Tech 2 / Excess growth 2 / Overestimation of need Across-The-Board Reduction: Historical Underexecution FFRDC Reductions (Section 8024) | 5 | 2,218,632 2,106,930 | u | 6 | | -60,496 (2,500) (-36,200) (-16,000) (-1,935) (-2,000) (-5,410) (-1,451) | ï | 2,158,13 |
| FY 2019 OCO (Title IX) Subtotal Budget Activity 04: Administration and Servicewide Activities | | 111,702 2,218,632 | | | | -60,496 | | 2,158,136 |
| Subtotal Defense Information Systems Agency | | 2,218,632 | | | | -60,496 | | 2,158,136 |
| Defense Legal Services Agency Budget Activity 04: Administration and Servicewide Activities FY 2019 Appropriated Base Across-The-Board Reduction: Historical Underexecution FY 2019 OCO (Title IX) | | 154,426 27,403 127,023 | | | | -70 (-70) | | 154,356 |
| Subtotal Budget Activity 04: Administration and Servicewide Activities | | 154,426 | | | | -70 | | 154,356 |
| Subtotal Defense Legal Services Agency | | 154,426 | | | | -70 | | 154,356 |
| Defense Logistics Agency Budget Activity 04: Administration and Servicewide Activities FY 2019 Appropriated Base 1 / Program increase - AM-2 airfield landing matting 1 / Program increase - Procurement Technical Assistance Program 2 / Unjustified growth Across-The-Board Reduction: Historical Underexecution 2 / FFRDC Reductions (Section 8024) | | 379,275 379,275 | | | | (10,000) (17,775) (-25,717) (-974) (-327) | | 380,032 |
| Subtotal Budget Activity 04: Administration and Servicewide Activities | | 379,275 | | | | 757 | | 380,032 |
| Subtotal Defense Logistics Agency | | 379,275 | | | | 757 | + | 380,032 |

(Dollars in Thousands)

Appropriation Account Title: Fiscal Year Program:

Operation and Maintenance, Defense-Wide , 2019/2019 (0100D)

| Operation and Maintenance, Defense-Wide , 2019/2019 (0100D) | | | | | | | 2019 | |
|---|---------------|--|---------------|-------------------------------------|---------------|-------------------------------------|---------------|---|
| Line Item | Congres | se Presented to s in Printed ification | | changes Prior to essional Action | _ | es Reflecting onal Action/Intent | Congressio | dase Reflecting nal/Presidential action |
| a | Quantity b | Amount c | Quantity d | Amount e | Quantity f | Amount g | Quantity h | Amount i |
| Defense Media Activity | | - | - | | - | <u> </u> | | - |
| Budget Activity 04: Administration and Servicewide Activities | | 221,914 | | | | 9,467 | | 231,381 |
| FY 2019 Appropriated Base | | 207,537 | | | | | | |
| 1 / Program increase - IP streaming | | | | | | (10,000) | | |
| Across-The-Board Reduction: Historical Underexecution | | | | | | (-533) | | |
| FY 2019 OCO (Title IX) | + + | 14,377 | | | | | | |
| Subtotal Budget Activity 04: Administration and Servicewide Activities | | 221,914 | | | | 9,467 | | 231,381 |
| Subtotal Defense Media Activity | | 221,914 | | | | 9,467 | | 231,381 |
| Defense POW/MIA Accounting Agency | | | | | | | | |
| Budget Activity 04: Administration and Servicewide Activities | | 130,696 | | | | 29,664 | | 160,360 |
| FY 2019 Appropriated Base | | 130,696 | | | | | | |
| 1 / Program increase | | | | | | (20,000) | | |
| 1 / Program increase - Southeast Asia | | | | | | (10,000) | | |
| Across-The-Board Reduction: Historical Underexecution | | | | | | (-336) | | |
| Subtotal Budget Activity 04: Administration and Servicewide Activities | | 130,696 | | | | 29,664 | | 160,360 |
| Defense POW/MIA Accounting Agency | | 130,696 | | | | 29,664 | | 160,360 |
| Defense Security Cooperation Agency | | | | | | | | |
| Budget Activity 04: Administration and Servicewide Activities | | 2,963,153 | | | | -390,017 | | 2,573,136 |
| FY 2019 Appropriated Base | | 754,711 | | | | | | |
| Transfer to 2019/2020 for Security Cooperation Programs | | | | | | (-165,992) | | |
| 2 / AFRICOM insufficient budget justification | | | | | | (-5,000) | | |
| 2 / Defense Institution Reform Initiative program reduction | | | | | | (-5,000) | | |
| 2 / Excess growth not to be reduced from audit readiness program reduction | | | | | | (-3,000) | | |
| 2 / Program reduction | | | | | | (-60,000) | | |
| 2 / SE Asia Maritime Security Initiative program reduction | | | | | | (-13,742) | | |
| 2 / Wales Initiative program reduction | | | | | | (-4,000) | | |
| Across-The-Board Reduction: Historical Underexecution | | | | | | (-1,938) | | |
| FFRDC Reductions (Section 8024) | | | | | | (-1,345) | | |
| FY 2019 OCO (Title IX) | | 2,208,442 | | | | | | |
| 2 / Lift and Sustain unjustified growth | | • | | | | (-30,000) | | |
| 2 / Security cooperation program reduction | | | | | | (-150,000) | | |
| 2 / Transfer to Ukraine Security Assistance (Section 9013) | | | | | | (-200,000) | | |
| 1 / Ukraine Security Assistance (Section 9013) | | | | | | (250,000) | | |
| Subtotal Budget Activity 04: Administration and Servicewide Activities | | 2,963,153 | | | | -390,017 | | 2,573,136 |
| Subtotal Defense Security Cooperation Agency | | 2,963,153 | | | | -390,017 | | 2,573,136 |

Subtotal Budget Activity 04: Administration and Servicewide Activities

Subtotal Defense Threat Reduction Agency

Base for Reprogramming Actions (Dollars in Thousands) Appropriation Account Title: Fiscal Year Program: Operation and Maintenance, Defense-Wide, 2019/2019 (0100D) 2019 Program Base Presented to Program Base Reflecting **Changes Reflecting** Approved Changes Prior to Line Item Congress in Printed Congressional/Presidential Final Congressional Action Congressional Action/Intent Justification Action Quantity Amount Quantity Amount Quantity Amount Quantity Amount а b d h **Defense Security Service Budget Activity 04: Administration and Servicewide Activities** 789,175 -16,891 772,284 789.175 FY 2019 Appropriated Base 2 / Civilian FTE pricing (-4,500)2 / Microelectronics program decrease (-4,000)2 / Personnel excess growth (-3,179)2 / Travel unjustified growth (-1,157)2 / Program excess growth (-2,000)Across-The-Board Reduction: Historical Underexecution (-2,055)Subtotal Budget Activity 04: Administration and Servicewide Activities 789,175 -16,891 772,284 **Subtotal Defense Security Service** 789,175 -16,891 772,284 **Defense Technology Security Administration Budget Activity 04: Administration and Servicewide Activities** 34,951 -90 34,861 FY 2019 Appropriated Base 34,951 Across-The-Board Reduction: Historical Underexecution (-90)Subtotal Budget Activity 04: Administration and Servicewide Activities -90 34,951 34,861 Subtotal Defense Technology Security Administration -90 34,951 34,861 **Defense Threat Reduction Agency Budget Activity 04: Administration and Servicewide Activities** 855,579 -8,808 846,771 FY 2019 Appropriated Base 553,329 3 / Fuel Increase (Section 8118) (128)2 / JIDO mission enablers unjustified growth (-3,611)2 / Remove one-time costs (-3,878)Across-The-Board Reduction: Historical Underexecution (-1,447)FY 2019 OCO (Title IX) 302.250

855,579

855.579

-8,808

-8.808

846,771

846,771

(Dollars in Thousands)

Appropriation Account Title: Fiscal Year Program:

Operation and Maintenance, Defense-Wide , 2019/2019 (0100D)

| Operation and Maintenance, Defense-Wide , 2019/2019 (0100D) | | | | | | | 2019 | |
|---|---------------|---|---------------|-----------------------------------|---------------|--|---------------|--|
| Line Item | Congres | se Presented to ss in Printed ification | | changes Prior to ressional Action | | es Reflecting onal Action/Intent | Congression | Base Reflecting onal/Presidential Action |
| a | Quantity b | Amount c | Quantity d | Amount e | Quantity f | Amount q | Quantity h | Amount i |
| Department of Defense Education Activity | | | | | · | | | • |
| Budget Activity 04: Administration and Servicewide Activities | | 2,923,904 | | | | 489 | | 2,924,393 |
| FY 2019 Appropriated Base | | 2,892,284 | | | | | | |
| 1 / Family Advocacy Program | | | | | | (10,000) | | |
| 1 / Program increase - Impact Aid | | | | | | (40,000) | | |
| 1 / Program increase - Impact Aid for Children with Disabilities | | | | | | (10,000) | | |
| 1 / Program increase - autism spectrum disorder | | | | | | (2,500) | | |
| 2 / Civilian FTE pricing | | | | | | (-12,300) | | |
| 2 / Contract services unjustified growth | | | | | | (-17,000) | | |
| 2 / Pricing adjustment | | | | | | (-7,745) | | |
| 2 / Fiscal year 2018 decrease not properly accounted | | | | | | (-16,250) | | |
| 2 / Funding ahead of need | | | | | | (-1,200) | | |
| Across-The-Board Reduction: Historical Underexecution | | | | | | (-7,426) | | |
| 2 / FFRDC Reductions (Section 8024) | | | | | | (-90) | | |
| FY 2019 OCO (Title IX) | | 31,620 | | | | | | |
| Subtotal Budget Activity 04: Administration and Servicewide Activities | | 2,923,904 | | | | 489 | | 2,924,393 |
| Subtotal Department of Defense Education Activity | | 2,923,904 | | | | 489 | | 2,924,393 |
| Missile Defense Agency Budget Activity 04: Administration and Servicewide Activities FY 2019 Appropriated Base 2 / Re-baselining of requirements Across-The-Board Reduction: Historical Underexecution 3 / Fuel Increase (Section 8118) | | 499,817 499,817 | | | | -27,344 (-26,150) (-1,283) (89) | | 472,473 |
| Subtotal Budget Activity 04: Administration and Servicewide Activities | | 499,817 | | | | -27,344 | | 472,473 |
| Subtotal Missile Defense Agency | | 499,817 | | | | -27,344 | | 472,473 |
| Office of Economic Adjustment | | | | | | | | |
| Budget Activity 04: Administration and Servicewide Activities | | 70,035 | | | | -10,501 | | 59,534 |
| FY 2019 Appropriated Base | | 70,035 | | | | | | |
| 1 / Public Schools on Military Installations (Section 8128) | | | | | | (270,000) | | |
| 1 / Transfer to X-year for Public Schools on Military Installations | | | | | | (-270,000) | | |
| (Section 8128) | | | | | | , , , , , , | | |
| 2 / Infrastructure improvements program decrease | | | | | | (-10,321) | | |
| Across-The-Board Reduction: Historical Underexecution | | | | | | (-180) | | |
| Subtotal Budget Activity 04: Administration and Servicewide Activities | | 70,035 | | | | -10,501 | | 59,534 |
| Subtotal Office of Economic Adjustment | | 70,035 | | | | -10,501 | | 59,534 |

UNCLASSIFIED Base for Reprogramming Actions (Dollars in Thousands) Appropriation Account Title: Fiscal Year Program: Operation and Maintenance, Defense-Wide, 2019/2019 (0100D) 2019 **Program Base Presented to Program Base Reflecting** Approved Changes Prior to **Changes Reflecting** Line Item Congress in Printed Congressional/Presidential Final Congressional Action Congressional Action/Intent Justification Action Quantity Amount Quantity Amount Quantity Amount Quantity Amount а b С d h i Office of the Secretary of Defense **Budget Activity 04: Administration and Servicewide Activities** 1,536,234 82,118 1,618,352 FY 2019 Appropriated Base 1,519,655 1 / Program increase - CDC Water Contamination Study and (10,000)Assessment 1 / Program increase - DoD Environmental Resiliency (1,000)1 / Program increase - Readiness and Environmental Protection (10,000)Initiative 1 / Program increase - Artificial Intelligence (6,000)1 / Program increase - Information Assurance Scholarship (7,000)Program 1 / Red Cross (Section 8048) (24,000)1 / United Service Organization (Section 8048) (20,000)Sexual Trauma Treatment Pilot Program (2,000)1 / Vietnam Dioxin Remediation (15,000)

(250)

(5,000)

(1,000)

(-3,053)

(-9,000)

(-3,902)

(-3,177)

82,118

82,118

1,618,352

1,618,352

1 / Atomic Veterans Service Medal

Prosecution & Defense (IPAD)
2 / Civilian personnel unjustified growth

2 / Studies and Analysis excess growth

2 / FFRDC Reductions (Section 8024)

FY 2019 OCO (Title IX)

Subtotal Budget Activity 04: Administration and Servicewide Activities

Subtotal Office of the Secretary of Defense

1 / Defense Advisory Committee (DAC) - Investigations,

Across-The-Board Reduction: Historical Underexecution

1 / Cybersecurity Professionals

16,579

1,536,234

1,536,234

(Dollars in Thousands)

Appropriation Account Title: Fiscal Year Program:

| Operation and Maintenance, Defense-Wide , 2019/2019 (0100D) | | | | | | 2019 | | | |
|--|---------------|-------------|--|-------------|---|-------------|---|----------|--|
| Line Item | | | Approved Changes Prior to Final Congressional Action | | Changes Reflecting Congressional Action/Intent | | Program Base Reflecting Congressional/Presidenti Action | | |
| a | Quantity b | Amount c | Quantity d | Amount e | Quantity | Amount g | Quantity h | Amount | |
| Special Operations Command | | <u> </u> | | | | 9 | | • | |
| Budget Activity 01: Operating Forces | | 9,122,411 | | | | -147,907 | | 8,974,50 | |
| Base Support | | 45,478 | | | | -8,400 | | 37,07 | |
| FY 2019 Appropriated Base | | 45,478 | | | | -8,400 | | 37,07 | |
| 2 / Base support | | | | | | (-8,400) | | | |
| Subtotal Base Support | | 45,478 | | | | -8,400 | | 37,07 | |
| Combat Development Activities | | 2,297,596 | | | | -19,142 | | 2,278,45 | |
| FY 2019 Appropriated Base | | 1,115,724 | | | | -15,653 | | 1,100,07 | |
| 2 / Combat development activities - classified adjustment | | | | | | (-3,639) | | | |
| 2 / Contract services - unjustified growth | | | | | | (-3,694) | | | |
| 2 / Excess civilian pay | | | | | | (-3,988) | | | |
| Across-The-Board Reduction: Historical Underexecution | | | | | | (-4,332) | | | |
| FY 2019 OCO (Title IX) | | 1,181,172 | | | | -3,489 | | 1,177,68 | |
| 2 / Travel | | , , | | | | (-3,489) | | | |
| Subtotal Combat Development Activities | | 2,297,596 | | | | -19,142 | | 2,278,45 | |
| Communications | | 661,412 | | | | -14,761 | | 646,65 | |
| FY 2019 Appropriated Base | | 556,600 | | | | -14,451 | | 542,14 | |
| 2 / SOCOM requested transfer to P,DW line 64 (BA: 02, Other | | | | | | (-5,477) | | | |
| 2 / SOCOM requested transfer to P,DW line 68 (BA 02, Warrior | | | | | | (-8,974) | | | |
| Systems, <\$5M) | | | | | | , , | | | |
| FY 2019 OCO (Title IX) | | 104,812 | | | | -310 | | 104,50 | |
| 2 / Travel | | | | | | (-310) | | | |
| Subtotal Communications | | 661,412 | | | | -14,761 | | 646,65 | |
| Flight Operations | | 1,352,073 | | | | 10,803 | | 1,362,87 | |
| FY 2019 Appropriated Base | | 1,109,538 | | | | 8,082 | | 1,117,62 | |
| 2 / Excess civilian pay | | | | | | (-1,371) | | | |
| 2 / Contract services - unjustified growth | | | | | | (-1,714) | | | |
| 3 / Fuel Increase (Section 8118) | | | | | | (13,177) | | | |
| Across-The-Board Reduction: Historical Underexecution | | | | | | (-2,010) | | | |
| FY 2019 OCO (Title IX) | | 242,535 | | | | 2,721 | | 245,25 | |
| 2 / Travel | | | | | | (-296) | | | |
| 1 / Fuel Increase (Section 8118) | | | | | | (3,017) | | | |
| Subtotal Flight Operations | | 1,352,073 | | | | 10,803 | | 1,362,87 | |

Operational Support

Excess civilian pay

Subtotal Operational Support

FY 2019 Appropriated Base

UNCLASSIFIED **Base for Reprogramming Actions** (Dollars in Thousands) **Appropriation Account Title:** Fiscal Year Program: Operation and Maintenance, Defense-Wide, 2019/2019 (0100D) 2019 Program Base Presented to **Program Base Reflecting Changes Reflecting** Approved Changes Prior to Line Item **Congress in Printed** Congressional/Presidential Final Congressional Action Congressional Action/Intent Justification Action Quantity Amount Quantity Quantity Quantity Amount Amount Amount а b d h **Force Related Training** 74,095 -635 73,460 FY 2019 Appropriated Base 74,095 -635 73,460 2 / Contract services - unjustified growth (-292)Across-The-Board Reduction: Historical Underexecution (-343)**Subtotal Force Related Training** 74,095 -635 73,460 Intelligence 1,790,550 -30,574 1,759,976 FY 2019 Appropriated Base 487,260 -6,767 480,493 2 / Intelligence - Classified Adjustment (-2,400)2 / Excess civilian pay (-498)2 / Contract services - unjustified growth (-1,781)Across-The-Board Reduction: Historical Underexecution (-2,088)FY 2019 OCO (Title IX) 1,303,290 -23,807 1,279,483 Intelligence - Classified Adjustment (-20,000)Travel (-3,807)1,790,550 Subtotal Intelligence -30,574 1,759,976 927.442 Maintenance 960.825 -33.383 FY 2019 Appropriated Base 498,790 -15,000 483,790 2 / Maintenance - unjustified growth (-15,000)FY 2019 OCO (Title IX) 462,035 -18,383 443,652 2 / MRAP reset maintenance (-17,064)(-1,319)Travel **Subtotal Maintenance** 960,825 -33,383 927,442 Management/Operational Headquarters 177,091 -538 176,553 FY 2019 Appropriated Base 177,091 -538 176,553 2 / Contract services - unjustified growth (-248)Across-The-Board Reduction: Historical Underexecution (-291)**Subtotal Management/Operational Headquarters** 177,091 -538 176,553

120,943

120,943

120,943

-1,246

-1,246

-1,246

(-1,246)

119,697

119,697

119,697

(Dollars in Thousands)

Appropriation Account Title: Fiscal Year Program:

Operation and Maintenance, Defense-Wide, 2019/2019 (0100D)

| | T | | | | 1 | | 1 | |
|--|---------------|--|---------------|--------------------------------------|---------------|-------------------------------------|---------------|---|
| Line Item | Congres | se Presented to s in Printed ification | • • | changes Prior to ressional Action | | es Reflecting onal Action/Intent | Congressio | ase Reflecting nal/Presidentia action |
| a | Quantity b | Amount c | Quantity d | Amount e | Quantity f | Amount | Quantity h | Amount |
| Other Operations | | 1,523,294 | - | <u>_</u> | | -49,153 | | 1,474,14 |
| FY 2019 Appropriated Base | | 1,084,677 | | | | -40,721 | | 1,043,95 |
| 2 / Other operations - NSW CBRN defense | | | | | | (-12,185) | | |
| 2 / Other operations - SPEAR | | | | | | (-4,368) | | |
| 2 / Other operations - civilian FTE pricing | | | | | | (-3,600) | | |
| 2 / Other operations - tactical local area network | | | | | | (-3,700) | | |
| 2 / Excess civilian pay | | | | | | (-3,614) | | |
| 2 / Other operations - unjustified growth | | | | | | (-5,286) | | |
| 2 / Contract services - unjustified growth | | | | | | (-3,667) | | |
| Across-The-Board Reduction: Historical Underexecution | | | | | | (-4,301) | | |
| FY 2019 OCO (Title IX) | | 438,617 | | | | -8,432 | | 430,18 |
| 2 / Critical Mission Needs Statement (CMNS) | | | | | | (-5,000) | | |
| 2 / Other operations - Section 1202 authority | | | | | | (-3,000) | | |
| 2 / Travel | | | | | | (-432) | | |
| Subtotal Oher Operations | | 1,523,294 | | | | -49,153 | | 1,474,14 |
| Ship/Boat Operations | 1 1 | 119,054 | | | | -877 | | 118,17 |
| FY 2019 Appropriated Base | | 119,054 | | | | -877 | | 118,17 |
| 2 / Contract services - unjustified growth | | | | | | (-404) | | |
| Across-The-Board Reduction: Historical Underexecution | | | | | | (-473) | | |
| Subtotal Ship/Boat Operations | | 119,054 | | | | -877 | | 118,17 |
| Subtotal Budget Activity 01: Operating Forces | | 9,122,411 | | | | -147,907 | | 8,974,50 |
| Budget Activity 03: Training and Recruiting | | 370,583 | | | | 1,048 | | 371,63 |
| Professional Development | | · | | | | • | | • |
| FY 2019 Appropriated Base | | 31,609 | | | | -81 | | 31,52 |
| Across-The-Board Reduction: Historical Underexecution | | · | | | | (-81) | | · |
| Subtotal Professional Development | | 31,609 | | | | -81 | | 31,52 |
| Specialized Skill Training | | | | | | | | |
| FY 2019 Appropriated Base | | 338,974 | | | | 1,130 | | 340,10 |
| 1 / Program increase - Defense critical language/culture program | -[L | | | | | 2,000 | | |
| - transfer from 4GT1 (BA 04, Special Operations Command) | | | | | | • | | |
| Across-The-Board Reduction: Historical Underexecution | | | | | | (-870) | | |
| Subtotal Specialized Skill Training | | 338,974 | | | | 1,130 | | 340,10 |
| ubtotal Budget Activity 03: Training and Recruiting | | 370,583 | | | | 1,048 | | 371,63 |

Subtotal The Joint Staff

Base for Reprogramming Actions (Dollars in Thousands) Appropriation Account Title: Fiscal Year Program: Operation and Maintenance, Defense-Wide, 2019/2019 (0100D) 2019 **Program Base Presented to Program Base Reflecting** Approved Changes Prior to **Changes Reflecting** Line Item **Congress in Printed** Congressional/Presidential Final Congressional Action Congressional Action/Intent Justification Action Quantity Amount Quantity Amount Quantity Amount Quantity Amount а b **Budget Activity 04: Administration and Servicewide Activities** 102.536 97,787 4,749 **Acquisition/Program Management** FY 2019 Appropriated Base 97,787 4.749 102.536 1 / Additional training (5,000)Across-The-Board Reduction: Historical Underexecution (-251)**Subtotal Acquisition/Program Management** 97,787 4,749 102,536 Subtotal Budget Activity 04: Administration and Servicewide Activities 97,787 4,749 102,536 **Subtotal Special Operations Command** 9,590,781 -142,109 9,448,672 The Joint Staff **Budget Activity 01: Operating Forces** 1,061,072 1,022,701 -38,371 FY 2019 Appropriated Base 1,032,401 1 / Gender Advisors (1,000)2 / Civilian FTE pricing (-1,720)2 / Unjustified growth (-30,000)2 / Historical Underexecution (-5,000)Across-The-Board Reduction: Historical Underexecution (-2,651)FY 2019 OCO (Title IX) 28.671 Subtotal Budget Activity 01: Operating Forces 1,061,072 -38,371 1,022,701 **Budget Activity 03: Training and Recruiting** 96,565 -2,548 94,017 FY 2019 Appropriated Base 96,565 2 / Unjustified growth (-2,300)Across-The-Board Reduction: Historical Underexecution (-248)Subtotal Budget Activity 03: Training and Recruiting 96,565 -2,548 94,017

1,157,637

-40,919

1,116,718

| Base | for Reprog | ramming | Action | ıs | | | | |
|--|-------------|---|----------|--|----------|-------------------------------------|---|--------|
| | (Dollars in | | | | | | | |
| Appropriation Account Title: | | | | | | Fiscal Year Progra | ım: | |
| Operation and Maintenance, Defense-Wide, 2019/2019 (010 | 0D) | | | | | | 2019 | |
| Line Item | Congre | Program Base Presented to Congress in Printed Justification | | Approved Changes Prior to Final Congressional Action | | es Reflecting onal Action/Intent | Program Base Reflecting Congressional/Presidenti Action | |
| a | Quantity | Amount | Quantity | Amount | Quantity | Amount | Quantity | Amount |
| | b | С | d | е | f | g | h | i |
| Washington Headquarters Services | | 404.470 | | | | 20.040 | | 407.50 |
| Budget Activity 04: Administration and Servicewide Activities | | 464,173 | | | | -36,649 | | 427,52 |
| FY 2019 Appropriated Base 2 / DIU mission unjustified growth | | 456,407 | | | | (22 240) | | |
| 2 / DIU personnel unjustified growth | | | | | | (-23,249) (-2,862) | | |
| 2 / Fiscal year 2018 decrease not properly accounted | | | | | | (-6,000) | | |
| 2 / Other operations - civilian FTE pricing | | | | | | (-1,680) | | |
| Across-The-Board Reduction: Historical Underexecuti | on | | | | | (-1,172) | | |
| FFRDC Reductions (Section 8024) | OII | | | | | (-386) | | |
| FY 2019 OCO (Title IX) | | 7,766 | | | | (-300) | | |
| 2 / DIU program decrease | | 7,700 | | | | (-1,000) | | |
| 2 / Defense Digital Service program decrease | | | | | | (-300) | | |
| Subtotal Budget Activity 04: Administration and Servicewide Activities | | 464,173 | | | | -36,649 | | 427,52 |
| Subtotal Washington Headquarters Services | | 464,173 | | | | -36,649 | | 427,52 |

(Dollars in Thousands)

Appropriation Account Title: Fiscal Year Program:

Operation and Maintenance, Defense-Wide, 2019/2019 (0100D)

2019

| Line Item | Congre | ase Presented to ess in Printed stification | | Changes Prior to pressional Action | | es Reflecting onal Action/Intent | Congression | Base Reflecting anal/Presidential Action |
|--|---------------|---|---------------|---------------------------------------|---------------|-------------------------------------|---------------|--|
| a | Quantity b | Amount c | Quantity d | Amount e | Quantity f | Amount a | Quantity h | Amount i |
| Defense-Wide (General Provisions) | | , , | | | | 9 | | · · · · · · · · · · · · · · · · · · · |
| Budget Activity 04: Administration and Servicewide Activities | | | | | | 500,000 | | 500,000 |
| FY 2019 Title IX, OCO 1 / Section 9018 Transfer to operation and maintenance, military personnel, and procurement accounts to improve intelligence, surveillance and reconnaissance | | | | | | (500,000) | | |
| Subtotal Budget Activity 04: Administration and Servicewide Activities | | | | | | 500,000 | | 500,000 |
| Subtotal Defense-Wide (General Provisions) | | | | | | 500,000 | | 500,000 |
| Grand Total Operation and Maintenance, Defense-Wide , 2019/2019 | | 44,902,533 | | | | -565,557 | | 44,336,976 |
| Financing | | | | | | | | |
| APPROPRIATION, P.L. 115-245 (Base) | | 36,352,625 | | | | -924,423 | | 35,428,202 |
| APPROPRIATION, P.L. 115-245 (OCO) | | 8,549,908 | | | | -443,917 | | 8,105,991 |
| FFRDC Reductions (Section 8024) (Base) | | | | | | (-7,788) | | |
| Red Cross/United Service Organizations (Base) (Section 8048) Fuel Increase (Section 8118) (Base) | | | | | | (44,000) (13,554) | | |
| Fuel Increase (Section 8118) (OCO) | | | | | | (3,017) | | |
| Public Schools on Military Installations (Base) (Section 8128) | | | | | | , | | |
| Ukraine Security Assistance (OCO) (Section 9013) | | | | | | (250,000) | | |
| Intelligence, Surveillance and Reconnaissance (OCO)(Section 9018) | | | | | | (500,000) | | 200 722 |
| Subtotal General Provision Adjustments | | | | | | 802,783 | | 802,783 |
| TOTAL FINANCING - FY 2019/2019 PROGRAM | | 44,902,533 | | | | -565,557 | | 44,336,976 |

Footnotes:

- 1 / One of the congressional reports specifically provided funds for this item using the phrases "only for" or "only to," or the item appears in one of the project level tables. Congressional prior approval is required before decreasing funds on this program.
- 2 / This effort was specifically reduced by one or more of the congressional committees. Below Threshold Reprogramming (BTR) authority cannot be used to restore specific congressional reductions.
- 3 / Section 8118 of the FY 2019 Consolidated Appropriations Act (P.L. 115-245) increased amounts appropriated in Title II, Operation and Maintenance, Defense-Wide (O&M,DW) by \$16.571 million to reflect adjustments due to higher than budgeted fuel costs. Because the O&M,DW Components purchase fuel using both base and overseas contingency operations funds; this increase has been allocated proportionally to base (\$13.554 million) and OCO O&M appropriations (\$3.017 million). General Provision 8118 funds have been realigned to reflect congressional intent for proper execution.

For Operation and Maintenance, the Below Threshold Reprogramming limitation is \$15 million.

| Base for I | Reprog | ramming | Action | าร | | | | | | |
|--|---------------------|-------------|---------------------|-------------|---------------|------------------------------------|---------------|-------------|-----------|--|
| | (Dollars in | Thousands) | | | | | | | | |
| Appropriation Account Title: | | | | | | Fiscal Year Progra | ım: | | | |
| Operation and Maintenance, Defense-Wide, 2019/2020 (0100D) | | | | | | | 2019 | | | |
| Line Item | Congress in Printed | | Congress in Printed | | | Changes Prior to gressional Action | | | Congressi | Base Reflecting onal/Presidential Action |
| a | Quantity b | Amount c | Quantity d | Amount e | Quantity f | Amount q | Quantity h | Amount i | | |
| Defense Security Cooperation Agency Budget Activity 04: Administration and Servicewide Activities FY 2019 Appropriated Base Transfer from Operation and Maintenance, Defense-Wide, Defense Security Cooperation Agency, 2019/2019, to Operation and Maintenance, Defense-Wide, Defense Security Cooperation Agency, 2019/2020, for Security Cooperation Programs | | | | | | 165,992 (165,992) | | 165,992 | | |
| Subtotal Budget Activity 04: Administration and Servicewide Activities | | | | | | 165,992 | | 165,992 | | |
| Subtotal Defense Security Cooperation Agency | | | | | | 165,992 | | 165,992 | | |
| Grand Total Operation and Maintenance, Defense-Wide, 2019/2020 | | | | | | 165,992 | | 165,992 | | |
| Financing | | | | | | | | | | |
| APPROPRIATION, P.L. 115-245 (Base) | | | | | | 165,992 | | 165,992 | | |
| TOTAL FINANCING - FY 2019 PROGRAM | | | | | | 165,992 | | 165,992 | | |

Base for Reprogramming Actions (Dollars in Thousands) Appropriation Account Title: Fiscal Year Program: Operation and Maintenance, Defense-Wide, 2019/XXXX (0100DX) 2019 **Program Base Presented to Program Base Reflecting** Approved Changes Prior to Changes Reflecting Line Item **Congress in Printed** Congressional/Presidential Final Congressional Action Congressional Action/Intent Justification Action Quantity Amount Quantity Amount Quantity Amount Quantity Amount а b С d h Classified Programs **Budget Activity 04: Administration and Servicewide Activities** 19,160 19,160 FY 2019 Appropriated Base Transfer from Operation and Maintenace, Defense-Wide, (19,160)Classified Programs, 2019/2019 to Operation and Maintenace, Defense-Wide, Classified Programs, 2019/XXXX for classified activities Subtotal Budget Activity 04: Administration and Servicewide Activities 19,160 19,160 Subtotal Classified Programs 19,160 19,160 Office of Economic Adjustment **Budget Activity 04: Administration and Servicewide Activities** 270,000 270.000 FY 2019 Appropriated Base Transfer from Operation and Maintenace, Defense-Wide, (270,000)Office of Economic Adjustment, 2019/2019, to Operation and Maintenace, Defense-Wide, Office of Economic Adjustment, 2019/XXXX, for public schools on military installations (Section 8128) 270,000 Subtotal Budget Activity 04: Administration and Servicewide Activities 270.000 Subtotal Office of Economic Adjustment 270,000 270,000 Grand Total Operation and Maintenance, Defense-Wide, 2019/XXXX 289,160 289,160 Financing 289.160 289,160 APPROPRIATION, P.L. 115-245 (Base) **TOTAL FINANCING - FY 2019 PROGRAM** 289,160 289,160

Base for Reprogramming Actions (Dollars in Thousands) Appropriation Account Title: Fiscal Year Program: Office of the Inspector General, 2019/2019 (0107D) 2019 Program Base Presented to **Program Base Reflecting** Approved Changes Prior to **Changes Reflecting** Line Item **Congress in Printed** Congressional/Presidential Congressional Action/Intent Final Congressional Action Justification Action Quantity Amount Quantity Amount Quantity Amount Quantity Amount b **Budget Activity 01: Operation and Maintenance** 352,303 -2,375 349,928 FY 2019 Appropriated Base 327,611 2 / DCATSe and CRIMS - Department requested transfer from (-2,375)OIG O&M (BA01) to OIG RDT&E (BA02) FY 2019 OCO (Title IX) 24,692 Subtotal Budget Activity 01: Operation and Maintenance 349,928 352,303 -2,375 Grand Total Office of the Inspector General, 2019/2019 352,303 -2,375 349,928 Financing 327,611 APPROPRIATION, P.L. 115-245 (Base) -2,375325,236 24,692 24,692 APPROPRIATION, P.L. 115-245 (OCO) **TOTAL FINANCING - FY 2019 PROGRAM** 352,303 -2,375 349,928

^{2 /} This effort was specifically reduced by one or more of the congressional committees. Below Threshold Reprogramming (BTR) authority cannot be used to restore specific congressional reductions.

Base for Reprogramming Actions (Dollars in Thousands) Appropriation Account Title: Fiscal Year Program: 2019 Office of the Inspector General, 2019/2020 (0107D) **Program Base Presented to Program Base Reflecting** Approved Changes Prior to **Changes Reflecting** Line Item Congress in Printed Congressional/Presidential Congressional Action/Intent **Final Congressional Action** Justification Action Quantity Amount Quantity Amount Quantity Amount Quantity Amount а b Budget Activity 02: RDT&E 1,602 2,375 3,977 1,602 FY 2019 Appropriated Base 1 / DCATSe and CRIMS - Department requested transfer to OIG (2,375)RDT&E (BA02) from OIG O&M (BA01) Subtotal Budget Activity 02: RDT&E 1,602 2,375 3,977 Grand Total Office of the Inspector General, 2019/2020 1,602 2,375 3,977 Financing 1,602 2,375 3,977 APPROPRIATION, P.L. 115-245 (Base) **TOTAL FINANCING - FY 2019 PROGRAM** 1,602 2,375 3,977

^{1 /} One of the congressional reports specifically provided funds for this item using the phrases "only for" or "only to," or the item appears in one of the project level tables. Congressional prior approval is required before decreasing funds on this program.

| Base for I | Base for Reprogramming Actions | | | | | | | | | | | |
|---|--------------------------------|---|---|-------------|--------------------------------|--------------------|---------------|-------------------------------------|-----------|--|--|--|
| | (Dollars in | Thousands) | | | | | | | | | | |
| Appropriation Account Title: | | | | | | Fiscal Year Progra | ım: | | | | | |
| Office of the Inspector General, 2019/2021 (0107D) | | | | | | | 2019 | | | | | |
| | 1 | | | | 1 | | | | | | | |
| Line Item | Congre | ase Presented to ess in Printed stification | Approved Changes Prior to Final Congressional Action | | Approved Changes Prior to Chai | | _ | es Reflecting onal Action/Intent | Congressi | Base Reflecting onal/Presidential Action | | |
| a | Quantity b | Amount c | Quantity d | Amount e | Quantity f | Amount g | Quantity h | Amount i | | | | |
| Budget Activity 03: Procurement FY 2019 Appropriated Base | | 60 60 | | | | | | 60 | | | | |
| Subtotal Budget Activity 03: Procurement | | 60 | | | | | | 60 | | | | |
| Grand Total Office of the Inspector General, 2019/2021 | | 60 | | | | | | 60 | | | | |
| Financing | | | | | | | | | | | | |
| APPROPRIATION, P.L. 115-245 (Base) | | 60 | | | | | | 60 | | | | |
| TOTAL FINANCING - FY 2019 PROGRAM | | 60 | | | | | | 60 | | | | |

| Base for I | Base for Reprogramming Actions | | | | | | | | | | | |
|--|--------------------------------|----------------------|---------------|-----------------------|---------------|--|---------------|-------------------------------------|---|--|--|--|
| | (Dollars in | Thousands) | | | | | | | | | | |
| Appropriation Account Title: | | | | | | Fiscal Year Progra | m: | | | | | |
| United States Court of Appeals for the Armed Forces, 2019/2019 | (0104D) | | | | | | 2019 | | | | | |
| | | | | | | | | | | | | |
| Line Item | Congre | gress in Printed App | | Congress in Printed 1 | | Approved Changes Prior to Final Congressional Action | | es Reflecting onal Action/Intent | Program Base Reflecting Congressional/Presidenti Action | | | |
| a | Quantity b | Amount c | Quantity d | Amount e | Quantity f | Amount g | Quantity h | Amount i | | | | |
| Budget Activity 04: Administration and Associated Activities | | 14,662 | | | | Ğ | | 14,662 | | | | |
| FY 2019 Appropriated Base | | 14,662 | | | | | | | | | | |
| Subtotal Budget Activity 04: Administration and Associated Activities | | 14,662 | | | | | | 14,662 | | | | |
| Grand Total United States Court of Appeals for the Armed Forces, 2019/2019 | | 14,662 | | | | | | 14,662 | | | | |
| Financing | | | | | | | | | | | | |
| APPROPRIATION, P.L. 115-245 (Base) | | 14,662 | | | | | | 14,662 | | | | |
| TOTAL FINANCING - FY 2019 PROGRAM | | 14,662 | | | | | | 14,662 | | | | |

(Dollars in Thousands)

Appropriation Account Title: Fiscal Year Program:

Drug Interdiction and Counter-Drug Activities, Defense, 2019/2019 (0105D)

2019

| Line Item | Congre | ase Presented to ss in Printed tification | | Changes Prior to ressional Action | | es Reflecting onal Action/Intent | Congressio | ase Reflecting nal/Presidential ction |
|--|---------------|---|---------------|--------------------------------------|---------------|-------------------------------------|---------------|---|
| a | Quantity b | Amount c | Quantity d | Amount e | Quantity f | Amount | Quantity h | Amount i |
| Budget Activity 01: Counter-Narcotics Support FY 2019 Appropriated Base 2 / Excess to need FY 2019 OCO (Title IX) | ~ | 700,271 547,171 153,100 | - | | · | -30,000 (-30,000) | | 670,271 |
| Subtotal Budget Activity 01: Counter-Narcotics Support | | 700,271 | | | | -30,000 | | 670,271 |
| Budget Activity 02: Drug Demand Reduction Program FY 2019 Appropriated Base 1 / Program increase - young Marines drug demand reduction | | 117,900 117,900 | | | | 4,000 (4,000) | | 121,900 |
| Subtotal Budget Activity 02: Drug Demand Reduction Program | | 117,900 | | | | 4,000 | | 121,900 |
| Budget Activity 03: National Guard Counter-Drug Program FY 2019 Appropriated Base 1 / Program increase - National Guard counter-drug plans | | 117,178 117,178 | | | | 100,000 (100,000) | | 217,178 |
| Subtotal Budget Activity 03: National Guard Counter-Drug Program | | 117,178 | | | | 100,000 | | 217,178 |
| Budget Activity 04: National Guard Counter-Drug Schools FY 2019 Appropriated Base 1 / National Guard counter-drug schools | | 5,276 5,276 | | | | 20,000 (20,000) | | 25,276 |
| Subtotal Budget Activity 04: National Guard Counter-Drug Schools | | 5,276 | | | | 20,000 | | 25,276 |
| Grand Total Drug Interdiction and Counter-Drug Activities, Defense, 2019/2019 | | 940,625 | | | | 94,000 | | 1,034,625 |
| Financing | | | | | | | | |
| APPROPRIATION, P.L. 115-245 (Base) APPROPRIATION, P.L. 115-245 (OCO) | | 787,525 153,100 | | | | 94,000 | | 881,525 153,100 |
| TOTAL FINANCING - FY 2019 PROGRAM | | 940,625 | | | | 94,000 | | 1,034,625 |

^{1 /} One of the congressional reports specifically provided funds for this item using the phrases "only for" or "only to," or the item appears in one of the project level tables. Congressional prior approval is required before decreasing funds on this program.

^{2 /} This effort was specifically reduced by one or more of the congressional committees. Below Threshold Reprogramming (BTR) authority cannot be used to restore specific congressional reductions.

(Dollars in Thousands)

Appropriation Account Title: Fiscal Year Program:

Defense Health Program, 2019/2019 (0130D)

2019

| Line Item | Congre | ase Presented to ss in Printed tification | | Changes Prior to ressional Action | _ | es Reflecting onal Action/Intent | Program Base Reflecting Congressional/Presidentia Action | |
|---|---------------|---|---------------|-----------------------------------|----------|-------------------------------------|--|------------|
| a | Quantity b | Amount c | Quantity d | Amount e | Quantity | Amount | Quantity h | Amount |
| Budget Activity 01: Operation and Maintenance | | 32,497,463 | | | | -1,191,973 | | 31,305,490 |
| FY 2019 Appropriated Base | | 32,145,395 | | | | 1,101,010 | | , , |
| 1 / Program increase - DOD/VA burn pit coordination | | ,, | | | | (2,000) | | |
| 1 / Program increase - therapeutic service dog training program | | | | | | (10,000) | | |
| 2 / Defense Health headquarters protection excess growth | | | | | | (-3,500) | | |
| 2 / Historical underexecution | | | | | | (-215,000) | | |
| 2 / JOMIS funds excess to need | | | | | | (-5,000) | | |
| 2 / Medical care contracts excess growth | | | | | | (-120,000) | | |
| 2 / Other costs excess growth | | | | | | (-16,000) | | |
| 2 / Pharmaceuticals excess growth | | | | | | (-213,000) | | |
| 2 / Printing and reproduction excess growth | | | | | | (-4,100) | | |
| 2 / Supplies and materials unjustified growth | | | | | | (-2,000) | | |
| 2 / TMIP-J funds excess to need | | | | | | (-20,000) | | |
| 2 / Travel excess growth | | | | | | (-5,300) | | |
| 2 / Visual information systems underexecution | | | | | | (-3,000) | | |
| Fiscal year 2018 decrease not properly accounted | | | | | | (-597,073) | | |
| 3 / Cyberspace Activities FY19 | | | | | | (,) | | |
| FY 2019 OCO (Title IX) | | 352,068 | | | | | | |
| Grand Total Defense Health Program, 2019/2019 | | 32,497,463 | | | | -1,191,973 | | 31,305,490 |
| Financing | | | | | | | | |
| APPROPRIATION, P.L. 115-245 (Base) | | 32,145,395 | | | | -1,191,973 | | 30,953,422 |
| APPROPRIATION, P.L. 115-245 (OCO) | | 352,068 | | | | , ,- | | 352,068 |
| TOTAL FINANCING - FY 2019 PROGRAM | | 32,497,463 | | | | -1,191,973 | | 31,305,49 |

Footnotes:

- 1 / One of the congressional reports specifically provided funds for this item using the phrases "only for" or "only to," or the item appears in one of the project level tables. Congressional prior approval is required before decreasing funds on this program.
- 2 / This effort was specifically reduced by one or more of the congressional committees. Below Threshold Reprogramming (BTR) authority cannot be used to restore specific congressional reductions.
- 3 / Funding was specifically appropriated "only for" the cyberspace activities program as defined by the PPAs that comprise the classified cyberspace activities information technology investment budget request for FY 2019. Prior approval reprogramming is required for all transfers or realignments of appropriated funds out of a PPA supporting the cyberspace activities program into any other PPA. Below Threshold Reprogramming (BTR) authority may be used only when funding is realigned among PPAs within the "cyberspace activities" program that are funded in the same appropriation. The BTR limitations applicable to the appropriation apply.

For Operation and Maintenance, the Below Threshold Reprogramming limitation is \$15 million between Defense Agencies

Peer-reviewed tickborne disease research

research

Peer-reviewed traumatic brain injury and psychological health

Base for Reprogramming Actions (Dollars in Thousands) Appropriation Account Title: Fiscal Year Program: Defense Health Program, 2019/2020 (0130D) 2019 Program Base Presented to Program Base Reflecting **Changes Reflecting** Approved Changes Prior to Line Item Congress in Printed Congressional/Presidential Final Congressional Action Congressional Action/Intent Justification Action Amount Quantity Amount Quantity Amount Quantity Amount Quantity b 2,179,621 Budget Activity 02: Research, Development, Test, and Evaluation 710,637 1,468,984 710,637 FY 2019 Appropriated Base 1 / Chronic pain management (10,000)Combat readiness medical research (15,000)Global HIV/AIDS prevention (8,000)1 / HIV/AIDS program increase (12,900)Joint warfighter medical research (50,000)Orthotics and prosthetics outcome research (10,000)Peer-reviewed ALS research (10,000)Peer-reviewed Duchenne muscular dystrophy research (3,200)Peer-reviewed alcohol and substance abuse disorders (4,000)research Peer-reviewed alzheimer research 1 / (15,000)Peer-reviewed autism research (7,500)Peer-reviewed bone marrow failure disease research (3,000)Peer-reviewed breast cancer research (130,000)Peer-reviewed cancer research (90,000)Peer-reviewed epilepsy research (7,500)Peer-reviewed gulf war illness research (22,000)Peer-reviewed hearing restoration research (10,000)Peer-reviewed kidney cancer research (20,000)Peer-reviewed lung cancer research (14,000)Peer-reviewed lupus research (5,000)Peer-reviewed medical research (350,000)Peer-reviewed melanoma research (10,000)Peer-reviewed multiple sclerosis research (6,000)Peer-reviewed orthopedic research (30,000)Peer-reviewed ovarian cancer research (20,000)Peer-reviewed prostate cancer research (100,000)Peer-reviewed reconstructive transplant research (12,000)Peer-reviewed spinal cord research (30,000)

(5,000)

(125,000)

Base for Reprogramming Actions (Dollars in Thousands) Appropriation Account Title: Fiscal Year Program: Defense Health Program, 2019/2020 (0130D) 2019 Program Base Presented to **Program Base Reflecting** Approved Changes Prior to **Changes Reflecting** Line Item Congress in Printed Congressional/Presidential Final Congressional Action Congressional Action/Intent Justification Action Quantity Quantity Amount Quantity Amount Quantity Amount Amount b d Peer-reviewed tuberous sclerosis complex research (6,000)Peer-reviewed vision research (20,000)1 / Restore core funding reduction (299,200)1 / Trauma clinical research program (10,000)FFRDC Reductions (Section 8024) (-1,316)Grand Total Defense Health Program, 2019/2020 710,637 1,468,984 2,179,621 Financing APPROPRIATION, P.L. 115-245 (Base) 710,637 1,470,300 2,180,937 FFRDC Reductions (Section 8024) -1,316 **Subtotal General Provision Reductions** -1,316 **TOTAL FINANCING - FY 2019 PROGRAM** 710,637 1,468,984 2,179,621 Footnotes: 1 / One of the congressional reports specifically provided funds for this item using the phrases "only for" or "only to," or the item appears in one of the project level tables. Congressional prior approval is required before decreasing funds on this program.

For Research, Development, Test, and Evaluation, the Below Threshold Reprogramming limitation is \$10 million or 20%, whichever is less, for each budget line item.

Base for Reprogramming Actions (Dollars in Thousands) Appropriation Account Title: Fiscal Year Program: **Defense Health Program, 2019/2021 (0130D)** 2019 **Program Base Presented to Program Base Reflecting** Approved Changes Prior to **Changes Reflecting** Line Item Congress in Printed Congressional/Presidential **Final Congressional Action** Congressional Action/Intent Justification Action Amount Quantity Quantity Amount Quantity Quantity Amount Amount а b h **Budget Activity 03: Procurement** 873,160 873,160 FY 2019 Appropriated Base 873,160 Grand Total Defense Health Program, 2019/2021 873,160 873,160 Financing 873,160 APPROPRIATION, P.L. 115-245 (Base) 873,160 **TOTAL FINANCING - FY 2019 PROGRAM** 873,160 873,160

Footnotes:

For Procurement, the Below Threshold Reprogramming limitation is \$20 million or 20%, whichever is less, for each budget line item.

Base for Reprogramming Actions (Dollars in Thousands) Appropriation Account Title: Fiscal Year Program: Defense Health Program, 2019/XXXX (0130DX) 2019 Program Base Presented to **Program Base Reflecting** Approved Changes Prior to **Changes Reflecting** Line Item Congress in Printed Congressional/Presidential **Final Congressional Action** Congressional Action/Intent Justification Action Quantity Quantity Quantity Amount Quantity Amount Amount Amount b d **Budget Activity 01: Operation and Maintenance** 10,000 10,000 FY 2019 Appropriated Base 1 / Fisher House (Section 8067) (10,000)Grand Total Defense Health Program, 2019/XXXX 10,000 10,000 Financing APPROPRIATION, P.L. 115-245 (Base) 10,000 10,000 **TOTAL FINANCING - FY 2019 PROGRAM** 10,000 10,000 Footnotes: One of the congressional reports specifically provided funds for this item using the phrases "only for" or "only to," or the item appears in one of the project level tables. Congressional prior approval is required before decreasing funds on this program.

For Operation and Maintenance, the Below Threshold Reprogramming limitation is \$15 million between Defense Agencies

Base for Reprogramming Actions (Dollars in Thousands) Appropriation Account Title: Environmental Restoration Accounts, Defense, 2019/XXXX (0810DX) Program Base Presented to Approved Changes Prior to Changes Reflecting Program Base Reflecting

| Line Item | Congre | ase Presented to ess in Printed stification | | Changes Prior to gressional Action | | | Program Base Reflecting Congressional/Presidential Action | |
|---|----------|---|----------|---------------------------------------|----------|---------------------------------------|---|--------|
| a | Quantity | Amount | Quantity | Amount | Quantity | Amount | Quantity | Amount |
| Budget Activity 04: Defense-Wide FY 2019 Appropriated Base 1 / Program Increase | b | 8,926 8,926 | | e | ī | 9 10,076 (10,076) | | 19,002 |
| Subtotal Budget Activity 04: Defense-Wide | | 8,926 | | | | 10,076 | | 19,002 |
| Grand Total Environmental Restoration Accounts, Defense, 2019/XXXX | | 8,926 | | | | 10,076 | | 19,002 |
| Financing | | | | | | | | |
| APPROPRIATION, P.L. 115-245 (Base) | | 8,926 | | | | 10,076 | | 19,002 |
| TOTAL FINANCING - FY 2019 PROGRAM | | 8,926 | | | | 10,076 | | 19,002 |

^{1 /} One of the congressional reports specifically provided funds for this item using the phrases "only for" or "only to," or the item appears in one of the project level tables. Congressional prior approval is required before decreasing funds on this program.

Base for Reprogramming Actions (Dollars in Thousands) Appropriation Account Title: Environmental Restoration, Formerly Used Defense Sites , 2019/XXXX (0811DX) Fiscal Year Program: 2019

| Line Item | Congre | ase Presented to ess in Printed stification | | Changes Prior to gressional Action | _ | jes Reflecting onal Action/Intent | Congression | Base Reflecting onal/Presidential Action |
|--|----------|---|----------|---------------------------------------|----------|--------------------------------------|-------------|--|
| a | Quantity | Amount | Quantity | Amount | Quantity | Amount | Quantity | Amount |
| u | b | С | d | е | f | g | h | i |
| Budget Activity 05: Defense-Wide | | 212,346 | | | | 36,327 | | 248,673 |
| FY 2019 Appropriated Base | | 212,346 | | | | | | |
| 1 / Program Increase | | · | | | | (36,327) | | |
| Subtotal Budget Activity 05: Defense-Wide | | 212,346 | | | | 36,327 | | 248,673 |
| Grand Total Environmental Restoration, Formerly Used Defense Sites , 2019/XXXX | | 212,346 | | | | 36,327 | | 248,673 |
| Financing | | | | | | | | |
| APPROPRIATION, P.L. 115-245 (Base) | | 212,346 | | | | 36,327 | | 248,673 |
| TOTAL FINANCING - FY 2019 PROGRAM | | 212,346 | _ | | _ | 36,327 | _ | 248,673 |

^{1 /} One of the congressional reports specifically provided funds for this item using the phrases "only for" or "only to," or the item appears in one of the project level tables. Congressional prior approval is required before decreasing funds on this program.

Base for Reprogramming Actions (Dollars in Thousands) Appropriation Account Title: Overseas Humanitarian, Disaster, and Civic Aid, Defense, 2019/2020 (0819D) Program Base Presented to Program Base Reflecting

| Line Item | Congre | ase Presented to ess in Printed stification | | Changes Prior to pressional Action | _ | es Reflecting onal Action/Intent | Congressio | Base Reflecting onal/Presidential Action |
|---|----------|---|----------|---------------------------------------|----------|-------------------------------------|------------|--|
| а | Quantity | Amount | Quantity | Amount | Quantity | Amount | Quantity | Amount |
| | b | С | d | е | t | g | h | I |
| Overseas Humanitarian, Disaster, and Civic Aid, Defense | | 107,663 | | | | 10,000 | | 117,663 |
| FY 2019 Appropriated Base 1 / Program increase for the Humanitarian Mine Action Program of which \$7 million is for activities in Southeast Asia | | 107,663 | | | | (10,000) | | |
| Grand Total Overseas Humanitarian, Disaster, and Civic Aid, Defense, 2019/2020 | | 107,663 | | | | 10,000 | | 117,663 |
| Financing | | | | | | | | |
| APPROPRIATION, P.L. 115-245 (Base) | | 107,663 | | | | 10,000 | | 117,663 |
| TOTAL FINANCING - FY 2019 PROGRAM | | 107,663 | | | | 10,000 | | 117,663 |

^{1 /} One of the congressional reports specifically provided funds for this item using the phrases "only for" or "only to," or the item appears in one of the project level tables. Congressional prior approval is required before decreasing funds on this program.

Base for Reprogramming Actions (Dollars in Thousands) Appropriation Account Title: Fiscal Year Program: Cooperative Threat Reduction Account, 2019/2021 (0134D) 2019 **Program Base Presented to Program Base Reflecting** Approved Changes Prior to **Changes Reflecting** Line Item Congress in Printed Congressional/Presidential Congressional Action/Intent **Final Congressional Action** Justification Action Amount Quantity Quantity Amount Quantity Amount Quantity Amount а b **Cooperative Threat Reduction Account** 335,240 15,000 350,240 335,240 FY 2019 Appropriated Base 1 / Program increase - Global Nuclear Security (15,000)Grand Total Cooperative Threat Reduction Account, 2019/2021 335,240 15,000 350,240 Financing 335,240 15,000 350,240 APPROPRIATION, P.L. 115-245 (Base) **TOTAL FINANCING - FY 2019 PROGRAM** 335,240 15,000 350,240

^{1 /} One of the congressional reports specifically provided funds for this item using the phrases "only for" or "only to," or the item appears in one of the project level tables. Congressional prior approval is required before decreasing funds on this program.

(Dollars in Thousands)

Appropriation Account Title: Fiscal Year Program:

DoD Acquisition Workforce Development Fund, 2019/2020 (0111D)

2019

| Line Item | Congre | ase Presented to ess in Printed stification | | Changes Prior to pressional Action | _ | es Reflecting onal Action/Intent | Congression | Base Reflecting onal/Presidential Action |
|--|----------|---|----------|---------------------------------------|----------|-------------------------------------|-------------|--|
| а | Quantity | Amount | Quantity | Amount | Quantity | Amount | Quantity | Amount |
| DoD Acquisition Workforce Development Fund | D | с 400,000 | d | e | T T | g 50,000 | n | 1 450,000 |
| FY 2019 Appropriated Base | | 400,000 | | | | 50,000 | | 450,000 |
| Recruiting and Hiring: Program increase - unfunded requirement | | 400,000 | | | | (15,263) | | |
| Retention and Recognition: Program increase - unfunded requirement | | | | | | (3,125) | | |
| Training and Development: Program increase unfunded requirement | | | | | | (31,612) | | |
| Grand Total DoD Acquisition Workforce Development Fund, 2019/2020 | | 400,000 | | | | 50,000 | | 450,000 |
| Financing | | | | | | | | |
| APPROPRIATION, P.L. 115-245 (Base) | | 400,000 | | | | 50,000 | | 450,000 |
| TOTAL FINANCING - FY 2019 PROGRAM | | 400,000 | | | | 50,000 | | 450,000 |

^{1 /} One of the congressional reports specifically provided funds for this item using the phrases "only for" or "only to," or the item appears in one of the project level tables. Congressional prior approval is required before decreasing funds on this program.

UNCLASSIFIED Base for Reprogramming Actions (Dollars in Thousands) Appropriation Account Title: Fiscal Year Program: Procurement, Defense-Wide, 2019/2021 (0300D) 2019 Program Base Presented to **Program Base Reflecting** Approved Changes Prior to **Changes Reflecting** Line Item Congress in Printed Congressional/Presidential Final Congressional Action Congressional Action/Intent Justification Action Quantity Amount Quantity Amount Quantity Amount Quantity Amount b С h Chemical and Biological Defense Program **Budget Activity 03: Chemical/Biological Defense** 03 **Chemical Biological Situational Awareness** 166.418 2.500 168.918 FY 2019 Appropriated Base 166,418 Program increase (5,000)1 / Program increase - CBRN dismounted reconnaissance (5,000)system 2 / Unjustified growth (-7,500)**CB Protection & Hazard Mitigation** 03 144,519 -2,000 142,519 FY 2019 Appropriated Base 144,519 1 / Program increase - DFoS CIDAS (1,000)2 / Unjustified growth (-3,000)Subtotal Budget Activity 03: Chemical/Biological Defense 310,937 500 311.437 Subtotal Chemical and Biological Defense Program 310,937 500 311,437

631,250

543,645

46,046

41,559

631,250

631,250

2,542

2.542

2,542

2.542

-22,200

(-22,200)

-22.200

-22,200

609,050

609,050

609,050

2,542

2,542

2,542

Classified Programs

01

01

Budget Activity 01: Major Equipment

Subtotal Classified Programs

Defense Contract Audit Agency
Budget Activity 01: Major Equipment

Subtotal Budget Activity 01: Major Equipment

Subtotal Budget Activity 01: Major Equipment

Subtotal Defense Contract Audit Agency

Classified Programs

3 / Cyberspace Activities FY19
FY 2019 OCO (Title IX)

2 / Classified adjustment

FY 2019 Appropriated Base

FY 2019 Appropriated Base

Items Less Than \$5 Million

FY 2019 Appropriated Base

| Ва | se for Reprog | ramming | Action | าร | | | | |
|--|---------------|---|--|-------------|---|--------------------|---------------|--|
| | | Thousands) | | | | | | |
| Appropriation Account Title: | | | | | | Fiscal Year Progra | ım: | |
| Procurement, Defense-Wide, 2019/2021 (0300D) | | | | | | | 2019 | |
| Line Item | Congre | ase Presented to ess in Printed stification | Approved Changes Prior to Final Congressional Action | | Changes Reflecting Congressional Action/Intent | | Congression | Base Reflecting onal/Presidential Action |
| a | Quantity b | Amount c | Quantity d | Amount e | Quantity f | Amount a | Quantity h | Amount i |
| Defense Contract Management Agency Budget Activity 01: Major Equipment | | | | | | | | |
| 01 Major Equipment FY 2019 Appropriated Base | | 3,873 3,873 | | | | | | 3,873 |
| Subtotal Budget Activity 01: Major Equipment | | 3,873 | | | | | | 3,873 |
| Subtotal Defense Contract Management Agency | | 3,873 | | | | | | 3,873 |
| Defense Human Resource Activities Budget Activity 01: Major Equipment | | | | | | | | |
| 01 Personnel Administration FY 2019 Appropriated Base | | 10,630 10,630 | | | | | | 10,630 |
| Subtotal Budget Activity 01: Major Equipment | | 10,630 | | | | | | 10,630 |
| Subtotal Defense Human Resource Activities | | 10,630 | | | | | | 10,630 |

(Dollars in Thousands)

Appropriation Account Title: Fiscal Year Program:

| | Line Item | Congres | se Presented to s in Printed ification | Approved Changes Prior to Final Congressional Action | | Changes Reflecting Congressional Action/Intent | | Congression | Base Reflecting onal/Presidential Action |
|------------------------|--|---------------|--|--|-------------|---|-------------|---------------|--|
| | а | Quantity b | Amount c | Quantity d | Amount e | Quantity f | Amount q | Quantity h | Amount i |
| Defense Inform | nation Systems Agency | | - | | | | <u> </u> | | |
| Budget Activity | y 01: Major Equipment | | | | | | | | |
| 01 | Information Systems Security | | 21,590 | | | | 10,000 | | 31,590 |
| | FY 2019 Appropriated Base | | 21,590 | | | | | | |
| | 1 / Program increase - Sharkseer | | | | | | (10,000) | | |
| | 3 / Cyberspace Activities FY19 | | | | | | | | |
| 01 | Teleport Program | | 37,705 | | | | | | 37,705 |
| | FY 2019 Appropriated Base | | 33,905 | | | | | | |
| | FY 2019 OCO (Title IX) | | 3,800 | | | | | | |
| 01 | Items Less Than \$5 Million | | 27,886 | | | | -3,815 | | 24,071 |
| | FY 2019 Appropriated Base | | 27,886 | | | | | | |
| | 2 / Unjustified growth | | | | | | (-3,815) | | |
| 01 | Net Centric Enterprise Services (NCES) | | 1,017 | | | | | | 1,017 |
| | FY 2019 Appropriated Base | | 1,017 | | | | | | |
| 01 | Defense Information System Network | | 150,674 | | | | | | 150,674 |
| | FY 2019 Appropriated Base | | 150,674 | | | | | | |
| 01 | White House Communication Agency | | 94,610 | | | | | | 94,610 |
| | FY 2019 Appropriated Base | | 94,610 | | | | | | |
| 01 | Senior Leadership Enterprise | | 197,246 | | | | | | 197,246 |
| | FY 2019 Appropriated Base | | 197,246 | | | | | | |
| 01 | Joint Regional Security Stacks (JRSS) | | 140,338 | | | | | | 140,338 |
| | FY 2019 Appropriated Base | | 140,338 | | | | | | |
| 01 | Joint Service Provider | | 107,182 | | | | -6,740 | | 100,442 |
| | FY 2019 Appropriated Base | | 107,182 | | | | | | |
| | 2 / Unjustified growth | | | | | | (-6,740) | | |
| 01 | Defense Information Systems Network | | 12,000 | | | | | | 12,000 |
| | FY 2019 OCO (Title IX) | | 12,000 | | | | | | |
| Subtotal Budge | et Activity 01: Major Equipment | | 790,248 | | | | -555 | | 789,693 |
| Subtotal Defen | se Information Systems Agency | | 790,248 | | | | -555 | | 789,693 |
| Defense Logis | tics Agency | | | | | | | | |
| Budget Activity | y 01: Major Equipment | | | | | | | | |
| 01 | Major Equipment | | 5,225 | | | | | | 5,225 |
| | FY 2019 Appropriated Base | | 5,225 | | | | | | |
| Subtotal Budge | et Activity 01: Major Equipment | | 5,225 | | | | | | 5,225 |
| Subtotal Defen | se Logistics Agency | | 5,225 | | | | | | 5,225 |

| Base | for Reprog | ramming | Action | ns | | | | |
|--|---------------|---|--|-------------|---------------|--------------------------------------|---------------|--|
| | (Dollars in | _ | | | | | | |
| Appropriation Account Title: | | | | | | Fiscal Year Progra | m: | |
| Procurement, Defense-Wide, 2019/2021 (0300D) | | | | | | | 2019 | |
| Line Item | Congre | ase Presented to ss in Printed tification | Approved Changes Prior to Final Congressional Action | | | ges Reflecting onal Action/Intent | Congression | Base Reflecting onal/Presidential Action |
| a | Quantity b | Amount c | Quantity d | Amount e | Quantity f | Amount | Quantity h | Amount i |
| Defense Media Activity Budget Activity 01: Major Equipment 01 Major Equipment FY 2019 Appropriated Base | | 13,106 13,106 | | | | , i | | 13,106 |
| Subtotal Budget Activity 01: Major Equipment | | 13,106 | | | | | | 13,106 |
| Subtotal Defense Media Activity | | 13,106 | | | | | | 13,106 |
| Defense Security Service Budget Activity 01: Major Equipment 01 Major Equipment FY 2019 Appropriated Base 2 / Prior year carryover | | 1,196 1,196 | | | | - 598 (-598) | | 598 |
| Subtotal Budget Activity 01: Major Equipment | | 1,196 | | | | -598 | _ | 598 |
| Subtotal Defense Security Service | | 1,196 | | | | -598 | | 598 |

Base for Reprogramming Actions (Dollars in Thousands) Appropriation Account Title: Fiscal Year Program: Procurement, Defense-Wide, 2019/2021 (0300D) 2019 Program Base Presented to Program Base Reflecting Approved Changes Prior to **Changes Reflecting** Line Item Congress in Printed Congressional/Presidential **Final Congressional Action** Congressional Action/Intent Justification Action Quantity Amount Quantity Amount Quantity Amount Quantity Amount а d b h **Defense Threat Reduction Agency** Budget Activity 01: Major Equipment 01 Vehicles 207 207 FY 2019 Appropriated Base 207 5.592 01 Other Major Equipment 5,592 5,592 FY 2019 Appropriated Base 01 **Counter IED and Improvised Threat Technologies** 5,534 5,534 FY 2019 OCO (Title IX) 5,534 Subtotal Budget Activity 01: Major Equipment 11,333 11,333 Subtotal Defense Threat Reduction Agency 11,333 11,333 Department of Defense Education Activity **Budget Activity 01: Major Equipment** 01 **Automation/Educational Support & Logistics** 1,723 -861 862 FY 2019 Appropriated Base 1,723 2 / Prior year carryover (-861) Subtotal Budget Activity 01: Major Equipment -861 862 1,723 Subtotal Department of Defense Education Activity 1,723 -861

(Dollars in Thousands)

Appropriation Account Title: Fiscal Year Program:

| | Line Item | | | ogram Base Presented to Congress in Printed Justification Approved Changes Prior to Final Congressional Action | | • | | Changes Reflecting Congressional Action/Intent | | Base Reflecting onal/Presidential Action |
|----------------|-----------------|---|---------------|---|---------------|-------------|---------------|---|---------------|--|
| | | a | Quantity b | Amount c | Quantity d | Amount e | Quantity f | Amount g | Quantity h | Amount i |
| Missile Defens | se Agency | | | | | | | <u> </u> | | |
| Budget Activit | ty 01: Major E | quipment | | | | | | | | |
| 01 | | THAAD | 82 | 874,068 | | | 14 | 140,000 | 96 | 1,014,068 |
| | | FY 2019 Appropriated Base | 82 | 874,068 | | | | | | |
| | 1 / | Program increase - THAAD interceptors | | | | | (14) | (140,000) | | |
| 01 | | Ground Based Midcourse | 14 | 409,000 | | | | 8,600 | 14 | 417,600 |
| | | FY 2019 Appropriated Base | 14 | 409,000 | | | | | | |
| | 2 / | Silo unit cost growth | | | | | | (-13,000) | | |
| | | Missile field components - Missile Defense Agency requested | | | | | | (21,600) | | |
| | | transfer from RDTE,DW line 73 (BA04, PE 0603882C: | | | | | | | | |
| | | Ballistic Missile Defense Midcourse Defense Segment) | | | | | | | | |
| 01 | | Ground Based Midcourse Advance Procurement (CY) | | 115,000 | | | | | | 115,000 |
| | | FY 2019 Appropriated Base | | 115,000 | | | | | | |
| 01 | | Aegis BMD | 43 | 593,488 | | | 4 | 107,002 | 47 | 700,490 |
| | | FY 2019 Appropriated Base | 43 | 593,488 | | | | | | |
| | 2 / | SM-3 IIA unit cost growth | | | | | | (-5,946) | | |
| | 2 / | SM-3 IIA obsolescence early to need | | | | | | (-2,258) | | |
| | | SM-3 IIA additional interceptors - transfer from BA01, line 30 (Aegis BMD Advance Procurement (CY)) | | | | | (4) | (115,206) | | |
| 01 | | Aegis BMD Advance Procurement (CY) | | 115,206 | | | | -115,206 | | |
| | | FY 2019 Appropriated Base | | 115,206 | | | | | | |
| | | Lack of justification - transfer to BA01, line 29 (Aegis BMD) for SM-3 IIA additional interceptors | | | | | | (-115,206) | | |
| 01 | | BMDS AN/TPY-2 Radars | | 13,185 | | | | | | 13,185 |
| | | FY 2019 Appropriated Base | | 13,185 | | | | | | |
| 01 | | Israeli Programs | | 80,000 | | | | | | 80,000 |
| | | FY 2019 Appropriated Base | | 80,000 | | | | | | |
| 01 | | Short Range Ballistic Missile Defense (SRBMD) | | 50,000 | | | | | | 50,000 |
| | | FY 2019 Appropriated Base | | 50,000 | | | | | | |
| 01 | | Aegis Ashore Phase III | | 15,000 | | | | | | 15,000 |
| | | FY 2019 Appropriated Base | | 15,000 | | | | | | |
| 01 | | Iron Dome | | 70,000 | | | | | | 70,000 |
| | | FY 2019 Appropriated Base | | 70,000 | | | | | | |
| 01 | | Aegis BMD Hardware and Software | 28 | 97,057 | | | | | 28 | 97,057 |
| | | FY 2019 Appropriated Base | 28 | 97,057 | | | | | | |
| Subtotal Budg | get Activity 01 | : Major Equipment | | 2,432,004 | | | | 140,396 | | 2,572,400 |
| Subtotal Missi | ile Defense A | gency | | 2,432,004 | | | | 140,396 | | 2,572,400 |

| Base for | Base for Reprogramming Actions | | | | | | | | | | | |
|--|--------------------------------|---|---------------|------------------------------------|---------------|--------------------------------------|---------------|--|--|--|--|--|
| | (Dollars in 1 | _ | | | | | | | | | | |
| Appropriation Account Title: | | | | | | Fiscal Year Progra | ım: | | | | | |
| Procurement, Defense-Wide, 2019/2021 (0300D) | | | | | | | 2019 | | | | | |
| Line Item | Congre | ase Presented to ss in Printed tification | | Changes Prior to gressional Action | - | ges Reflecting onal Action/Intent | Congression | Base Reflecting onal/Presidential Action | | | | |
| а | Quantity b | Amount c | Quantity d | Amount e | Quantity f | Amount q | Quantity h | Amount i | | | | |
| National Security Agency Budget Activity 01: Major Equipment 01 Information Systems Security Program (ISSP) FY 2019 Appropriated Base 3 / Cyberspace Activities FY19 | | 5,403 5,403 | | | | | | 5,403 | | | | |
| Subtotal Budget Activity 01: Major Equipment | | 5,403 | | | | | | 5,403 | | | | |
| Subtotal National Security Agency | | 5,403 | | | | | | 5,403 | | | | |
| Office of the Secretary of Defense Budget Activity 01: Major Equipment 01 Major Equipment, OSD FY 2019 Appropriated Base | | 35,295 35,295 | | | | | | 35,295 | | | | |
| Subtotal Budget Activity 01: Major Equipment | | 35,295 | | | | | | 35,295 | | | | |
| Subtotal Office of the Secretary of Defense | | 35,295 | | | | | | 35,295 | | | | |

(Dollars in Thousands)

Appropriation Account Title: Fiscal Year Program:

| | | Line Item | Congre | se Presented to ss in Printed tification | • • | hanges Prior to essional Action | _ | es Reflecting nal Action/Intent | Congression | Base Reflecting onal/Presidential Action |
|-----------------|--------------|--------------------------------------|---------------|--|---------------|---------------------------------|---------------|------------------------------------|---------------|--|
| | | a | Quantity b | Amount c | Quantity d | Amount e | Quantity f | Amount g | Quantity h | Amount i |
| Special Operat | tions Comm | and | | - | | - | | <u> </u> | | |
| Budget Activity | y 02: Specia | ll Operations Command | | | | | | | | |
| 02 | | Manned ISR | | 5,000 | | | | | | 5,000 |
| | | FY 2019 OCO (Title IX) | | 5,000 | | | | | | |
| 02 | | MC-12 | | 5,000 | | | | | | 5,000 |
| | | FY 2019 OCO (Title IX) | | 5,000 | | | | | | |
| 02 | | MH-60 Blackhawk | | 27,600 | | | | | | 27,600 |
| | | FY 2019 OCO (Title IX) | | 27,600 | | | | | | |
| 02 | | Rotary Wing Upgrades and Sustainment | | 148,351 | | | | -1,825 | | 146,526 |
| | | FY 2019 Appropriated Base | | 148,351 | | | | | | |
| | 2 / | NGEN FLIR delays | | | | | | (-1,825) | | |
| 02 | | Unmanned ISR | | 74,708 | | | | | | 74,708 |
| | | FY 2019 Appropriated Base | | 57,708 | | | | | | |
| | | FY 2019 OCO (Title IX) | | 17,000 | | | | | | |
| 02 | | Non-Standard Aviation | | 31,731 | | | | | | 31,731 |
| | | FY 2019 Appropriated Base | | 18,731 | | | | | | |
| | | FY 2019 OCO (Title IX) | | 13,000 | | | | | | |
| 02 | | U-28 | | 84,023 | | | | | | 84,023 |
| | | FY 2019 Appropriated Base | | 32,301 | | | | | | |
| | | FY 2019 OCO (Title IX) | | 51,722 | | | | | | |
| 02 | | MH-47 Chinook | | 167,533 | | | | | | 167,533 |
| | | FY 2019 Appropriated Base | | 131,033 | | | | | | |
| | | FY 2019 OCO (Title IX) | | 36,500 | | | | | | |
| 02 | | CV-22 Modification | | 32,529 | | | | | | 32,529 |
| | | FY 2019 Appropriated Base | | 32,529 | | | | | | |
| 02 | | MQ-9 Unmanned Aerial Vehicle | | 24,621 | | | | | | 24,621 |
| | | FY 2019 Appropriated Base | | 24,621 | | | | | | |
| 02 | | Precision Strike Package | | 226,965 | | | | | | 226,96 |
| | | FY 2019 Appropriated Base | | 226,965 | | | | | | |
| 02 | | AC/MC-130J | | 165,813 | | | | -5,132 | | 160,681 |
| | | FY 2019 Appropriated Base | | 165,813 | | | | | | |
| | 2 / | • | | | | | | (-2,132) | | |
| | 2 / | MC-130J SMS unjustified growth | | | | | | (-3,000) | | |
| 02 | | C-130 Modifications | | 80,274 | | | | | | 80,274 |
| | | FY 2019 Appropriated Base | | 80,274 | | | | | | |
| 02 | | Underwater Systems | | 136,723 | | | | -4,700 | | 132,023 |
| | | FY 2019 Appropriated Base | | 136,723 | | | | | | |
| | 2 / | DCS components early to need | | | | | | (-4,700) | | |

(Dollars in Thousands)

Appropriation Account Title: Fiscal Year Program:

| | | Line Item | Congre | ase Presented to ss in Printed tification | | changes Prior to ressional Action | | es Reflecting onal Action/Intent | Congressio | ase Reflecting nal/Presidential ction |
|----|-----|--|---------------|---|---------------|-----------------------------------|---------------|-------------------------------------|---------------|---|
| | | a | Quantity b | Amount c | Quantity d | Amount e | Quantity f | Amount q | Quantity h | Amount i |
| 02 | | Ordnance Items <\$5M | ~ | 458,592 | | | | -32,700 | | 425,892 |
| | | FY 2019 Appropriated Base | | 357,742 | | | | | | |
| | 2 / | SOPGM unit cost adjustments | | | | | | (-25,000) | | |
| | 2 / | 30MM and 105MM unit cost adjustments | | | | | | (-7,700) | | |
| | | FY 2019 OCO (Title IX) | | 100,850 | | | | | | |
| 02 | | Intelligence Systems | | 102,199 | | | | | | 102,199 |
| | | FY 2019 Appropriated Base | | 85,699 | | | | | | |
| | | FY 2019 OCO (Title IX) | | 16,500 | | | | | | |
| 02 | | Distributed Common Ground/Surface Systems | | 17,863 | | | | | | 17,863 |
| | | FY 2019 Appropriated Base | | 17,863 | | | | | | |
| 02 | | Other Items <\$5M | | 119,817 | | | | -390 | | 119,427 |
| | | FY 2019 Appropriated Base | | 112,117 | | | | | | |
| | 2 / | MMP-M early to need | | | | | | (-5,867) | | |
| | | SOCOM requested transfer from OM,DW BA04, SAG: | | | | | | (5,477) | | |
| | | Special Operations Command Operating Forces (1PL2), Title: Communciations | | | | | | | | |
| | | FY 2019 OCO (Title IX) | | 7,700 | | | | | | |
| 02 | | Combatant Craft Systems | | 7,313 | | | | 8,600 | | 15,913 |
| | | FY 2019 Appropriated Base | | 7,313 | | | | • | | , |
| | 1 / | Program increase - combatant craft | | • | | | | (8,600) | | |
| 02 | | Special Programs | | 14,026 | | | | | | 14,026 |
| | | FY 2019 Appropriated Base | | 14,026 | | | | | | |
| 02 | | Tactical Vehicles | | 148,499 | | | | -3,000 | | 145,499 |
| | | FY 2019 Appropriated Base | | 88,608 | | | | | | |
| | 2 / | Non-standard vehicles requirements funded in fiscal year 2018 | | | | | | (-3,000) | | |
| | | FY 2019 OCO (Title IX) | | 59,891 | | | | | | |
| 02 | | Warrior Systems <\$5M | | 459,725 | | | | -1,226 | | 458,499 |
| | | FY 2019 Appropriated Base | | 438,590 | | | | • | | , |
| | 1 / | ••• | | • | | | | (12,800) | | |
| | 2 / | SAT deployable node requirements funded in fiscal year 2018 | | | | | | (-23,000) | | |
| | | SOCOM requested transfer from OM,DW BA04, SAG: Special Operations Command Operating Forces (1PL2), Title: | | | | | | (8,974) | | |
| | | Communciations | | | | | | | | |
| | | FY 2019 OCO (Title IX) | | 21,135 | | | | | | |
| 02 | | Combat Mission Requirements | | 29,408 | | | | | | 29,408 |
| | | FY 2019 Appropriated Base | | 19,408 | | | | | | |
| | | FY 2019 OCO (Title IX) | | 10,000 | | | | | | |
| 02 | | Global Video Surveillance Activities | | 6,281 | | | [] | | | 6,281 |
| | | FY 2019 Appropriated Base | | 6,281 | | | | | | |

UNCLASSIFIED **Base for Reprogramming Actions** (Dollars in Thousands) **Appropriation Account Title:** Fiscal Year Program: Procurement, Defense-Wide, 2019/2021 (0300D) 2019 Program Base Presented to **Program Base Reflecting Changes Reflecting** Approved Changes Prior to Line Item Congress in Printed Congressional/Presidential Final Congressional Action Congressional Action/Intent Justification Action Quantity Amount Quantity Amount Quantity Amount Quantity Amount b h 02 **Operational Enhancements Intelligence** 29,314 29,314 18,509 FY 2019 Appropriated Base FY 2019 OCO (Title IX) 10.805 02 **Operational Enhancements** 493,972 -40,400 453,572 FY 2019 Appropriated Base 367,433 2 / Classified adjustment (-5,300)2 / Requirements funded in fiscal year 2018 (-35,100)FY 2019 OCO (Title IX) 126,539 Subtotal Budget Activity 02: Special Operations Command 3,017,107 3,097,880 -80,773 Subtotal Special Operations Command 3.017.107 3.097.880 -80.773 The Joint Staff **Budget Activity 01: Major Equipment** 01 Major Equipment, TJS 4,360 4,360 FY 2019 Appropriated Base 4,360 3 / Cyberspace Activities FY19 01 Major Equipment, TJS - CE2T2 904 904 FY 2019 Appropriated Base 904 Subtotal Budget Activity 01: Major Equipment 5.264 5.264 Subtotal The Joint Staff 5,264 5,264 Washington Headquarters Services **Budget Activity 01: Major Equipment** 01 Major Equipment, WHS 497 497 497 FY 2019 Appropriated Base Subtotal Budget Activity 01: Major Equipment 497 497 497 Subtotal Washington Headquarters Services 497 Grand Total Procurement, Defense-Wide, 2019/2021 7,358,406 35,909 7,394,315 Financing APPROPRIATION, P.L. 115-245 (Base) 6,786,271 35,909 6,822,180 APPROPRIATION, P.L. 115-245 (OCO) 572,135 572,135

7,358,406

35,909

7,394,315

TOTAL FINANCING - FY 2019 PROGRAM

Base for Reprogramming Actions (Dollars in Thousands) Appropriation Account Title: Fiscal Year Program: Procurement, Defense-Wide, 2019/2021 (0300D) 2019 Program Base Presented to **Program Base Reflecting** Approved Changes Prior to **Changes Reflecting** Line Item **Congress in Printed** Congressional/Presidential **Final Congressional Action** Congressional Action/Intent Justification Action Quantity Amount Quantity Amount Quantity Amount Quantity Amount а С h Footnotes: 1 / One of the congressional reports specifically provided funds for this item using the phrases "only for" or "only to," or the item appears in one of the project level tables.

- 1 / One of the congressional reports specifically provided funds for this item using the phrases "only for" or "only to," or the item appears in one of the project level tables Congressional prior approval is required before decreasing funds on this program.
- 2 / This effort was specifically reduced by one or more of the congressional committees. Below Threshold Reprogramming (BTR) authority cannot be used to restore specific congressional reductions.
- 3 / Funding was specifically appropriated "only for" the cyberspace activities program as defined by the PPAs that comprise the classified cyberspace activities information technology investment budget request for FY 2019. Prior approval reprogramming is required for all transfers or realignments of appropriated funds out of a PPA supporting the cyberspace activities program into any other PPA. Below Threshold Reprogramming (BTR) authority may be used only when funding is realigned among PPAs within the "cyberspace activities" program that are funded in the same appropriation. The BTR limitations applicable to the appropriation apply.

For Procurement, the Below Threshold Reprogramming limitation is \$20 million or 20%, whichever is less, for each budget line item.

| Base for | Reprog | ramming | Action | ıs | | | | |
|--|--|-------------|--|-------------|---------------|--|---------------|--|
| | | Thousands) | | | | | | |
| Appropriation Account Title: | | | | | | Fiscal Year Progra | | |
| National Guard and Reserve Equipment, 2019/2021 (0350D) | | | | | | | 2019 | |
| Line Item | Program Base Presented Congress in Printed Justification | | Approved Changes Prior to Final Congressional Action | | | es Reflecting onal Action/Intent | Congression | Base Reflecting onal/Presidential Action |
| а | Quantity b | Amount c | Quantity d | Amount e | Quantity f | Amount q | Quantity h | Amount i |
| Army Budget Activity 01: Reserve Equipment 01 Miscellaneous Equipment, Army Reserve FY 2019 Appropriated Base 1 / Reserve Equipment, Army Reserve | 2 | - | - | - | | 180,000 (180,000) | | 180,000 |
| Subtotal Budget Activity 01: Reserve Equipment | | | | | | 180,000 | | 180,000 |
| Budget Activity 02: National Guard Equipment 02 Miscellaneous Equipment, Army National Guard FY 2019 Appropriated Base 1 / Reserve Equipment, Army National Guard | | | | | | 421,000 (421,000) | | 421,000 |
| Subtotal Budget Activity 02: National Guard Equipment | | | | | | 421,000 | | 421,000 |
| Subtotal Army | | | | | | 601,000 | | 601,000 |
| Navy Budget Activity 01: Reserve Equipment 01 Miscellaneous Equipment, Navy Reserve FY 2019 Appropriated Base 1 / Reserve Equipment, Navy Reserve 01 Miscellaneous Equipment, Marine Corps Reserve FY 2019 Appropriated Base 1 / Reserve Equipment, Marine Corps Reserve | | | | | | 65,000 (65,000) 13,000 (13,000) | | 65,000 13,000 |
| Subtotal Budget Activity 01: Reserve Equipment | | | | | | 78,000 | | 78,000 |
| Subtotal Navy | | | | | | 78,000 | | 78,000 |
| Air Force Budget Activity 01: Reserve Equipment 01 Miscellaneous Equipment, Air Force Reserve FY 2019 Appropriated Base 1 / Reserve Equipment, Air Force Reserve | | | | | | 200,000 (200,000) | | 200,000 |
| Subtotal Budget Activity 01: Reserve Equipment | | | | | | 200,000 | | 200,000 |

Base for Reprogramming Actions (Dollars in Thousands) Appropriation Account Title: Fiscal Year Program: National Guard and Reserve Equipment, 2019/2021 (0350D) 2019 Program Base Presented to **Program Base Reflecting** Approved Changes Prior to **Changes Reflecting** Line Item Congress in Printed Congressional/Presidential Final Congressional Action Congressional Action/Intent Justification Action Quantity Quantity Amount Quantity Amount Quantity Amount Amount b d h **Budget Activity 02: National Guard Equipment** Miscellaneous Equipment, Air National Guard 421,000 421,000 FY 2019 Appropriated Base 1 / Reserve Equipment, Air National Guard (421,000)Subtotal Budget Activity 02: Reserve Equipment 421,000 421,000 Subtotal Air Force 621,000 621,000 Grand Total National Guard and Reserve Equipment, 2019/2021 1,300,000 1,300,000 Financing APPROPRIATION, P.L. 115-245 (Base) 1,300,000 1,300,000 **TOTAL FINANCING - FY 2019 PROGRAM** 1,300,000 1,300,000

Footnotes:

1 / One of the congressional reports specifically provided funds for this item using the phrases "only for" or "only to," or the item appears in one of the project level tables. Congressional prior approval is required before decreasing funds on this program.

DW-43

For Procurement, the Below Threshold Reprogramming limitation is \$20 million or 20%, whichever is less, for each budget line item.

Base for Reprogramming Actions (Dollars in Thousands) Appropriation Account Title: Fiscal Year Program: Chemical Agents and Munitions Destruction, 2019/2019 (0390D) 2019 **Program Base Presented to Program Base Reflecting** Approved Changes Prior to **Changes Reflecting** Line Item Congress in Printed Congressional/Presidential Congressional Action/Intent Final Congressional Action Justification Action Quantity Amount Quantity Amount Quantity Amount Quantity Amount а b h Budget Activity 01: Chem Agents - O&M 74,862 74,862 Chem Demilitarization - O&M 74,862 FY 2019 Appropriated Base Subtotal Budget Activity 01: Chem Agents - O&M 74,862 74,862 Grand Total Chemical Agents and Munitions Destruction, 2019/2019 74,862 74,862 Financing APPROPRIATION, P.L. 115-245 (Base) 74,862 74,862 **TOTAL FINANCING - FY 2019 PROGRAM** 74,862 74,862 Footnotes:

For Operation and Maintenance, the Below Threshold Reprogramming limitation is \$20 million.

Base for Reprogramming Actions (Dollars in Thousands) Appropriation Account Title: Fiscal Year Program: 2019 Chemical Agents and Munitions Destruction, 2019/2020 (0390D) Program Base Presented to **Program Base Reflecting** Approved Changes Prior to **Changes Reflecting** Line Item Congress in Printed Congressional/Presidential **Final Congressional Action** Congressional Action/Intent Justification Action Quantity Quantity Amount Quantity Amount Amount Quantity Amount а b С h Budget Activity 01: Chem Agents - O&M Chem Demilitarization - O&M 31,135 31,135 FY 2019 Appropriated Base 31,135 Subtotal Budget Activity 01: Chem Agents - O&M 31,135 31,135 Budget Activity 02: Chem Agents - RDT&E Chem Demilitarization - RDT&E 02 886,728 886,728 886,728 FY 2019 Appropriated Base Subtotal Budget Activity 02: Chem Agents - RDT&E 886,728 886,728 Grand Total Chemical Agents and Munitions Destruction, 2019/2020 917,863 917,863 Financing APPROPRIATION, P.L. 115-245 (Base) 917,863 917,863 **TOTAL FINANCING - FY 2019 PROGRAM** 917,863 917,863

Footnotes:

For Research, Development, Test, and Evaluation, the Below Threshold Reprogramming limitation is \$10 million or 20%, whichever is less, for each budget line item.

Base for Reprogramming Actions (Dollars in Thousands) Appropriation Account Title: Fiscal Year Program: Chemical Agents and Munitions Destruction, 2019/2021 (0390D) 2019 **Program Base Presented to Program Base Reflecting** Approved Changes Prior to **Changes Reflecting** Line Item Congress in Printed Congressional/Presidential Congressional Action/Intent **Final Congressional Action** Justification Action Quantity Amount Quantity Amount Quantity Amount Quantity Amount b С h Budget Activity 03: Chem Agents - Procurement 1,091 1,091 **Chem Demilitarization - Proc** 1,091 FY 2019 Appropriated Base Subtotal Budget Activity 03: Chem Agents - Procurement 1,091 1,091 Grand Total Chemical Agents and Munitions Destruction, 2019/2021 1,091 1,091 Financing APPROPRIATION, P.L. 115-245 (Base) 1,091 1,091 **TOTAL FINANCING - FY 2019 PROGRAM** 1,091 1,091

Footnotes:

For Procurement, the Below Threshold Reprogramming limitation is \$20 million or 20%, whichever is less, for each budget line item.

(Dollars in Thousands)

Appropriation Account Title: Fiscal Year Program:

Research, Development, Test, and Evaluation, Defense-Wide, 2019/2020 (0400D)

| | | | 1 | | 1 | | | |
|--|---------------|---|---------------|---------------------------------------|---------------|--|---------------|--|
| Line Item | Congre | ase Presented to ess in Printed stification | | Changes Prior to pressional Action | _ | es Reflecting onal Action/Intent | Congressi | Base Reflecting onal/Presidential Action |
| а | Quantity b | Amount c | Quantity d | Amount e | Quantity f | Amount q | Quantity h | Amount i |
| Chemical and Biological Defense Program Budget Activity 01: Basic Research 01 0601384BP Chemical and Biological Defense Program FY 2019 Appropriated Base | | 42,103 42,103 | | | | - | | 42,103 |
| Subtotal Budget Activity 01: Basic Research | | 42,103 | | | | | | 42,103 |
| Budget Activity 02: Applied Research 02 0602384BP Chemical and Biological Defense Program FY 2019 Appropriated Base | | 192,674 192,674 | | | | | | 192,674 |
| Subtotal Budget Activity 02: Applied Research | | 192,674 | | | | | | 192,674 |
| Budget Activity 03: Advanced Technology Development 03 0603384BP Chemical and Biological Defense Program - Advanced Development FY 2019 Appropriated Base | | 142,826 142,826 | | | | | | 142,826 |
| Subtotal Budget Activity 03: Advanced Technology Development | | 142,826 | | | | | | 142,826 |
| Budget Activity 04: Advanced Component Development and Prototypes 04 0603884BP | | 129,886 129,886 | | | | -14,000 (-14,000) | | 115,886 |
| Subtotal Budget Activity 04: Advanced Component Development and Prototypes | | 129,886 | | | | -14,000 | | 115,886 |
| Budget Activity 05: System Development and Demonstration 05 0604384BP Chemical and Biological Defense Program - EMD FY 2019 Appropriated Base 1 / Program increase - filtration systems 1 / Program increase - antiviral prophylaxis studies 2 / Program delays FFRDC Reductions (Section 8024) | | 388,701 388,701 | | | | -30,093 (2,000) (12,000) (-44,000) (-93) | | 358,608 |
| Subtotal Budget Activity 05: System Development and Demonstration | | 388,701 | | | | -30,093 | | 358,608 |
| Budget Activity 06: Management Support 06 0605384BP Chemical and Biological Defense Program FY 2019 Appropriated Base | | 102,883 102,883 | | | | | | 102,883 |
| Subtotal Budget Activity 06: Management Support | | 102,883 | | | | | | 102,883 |

(Dollars in Thousands)

Appropriation Account Title: Fiscal Year Program:

Research, Development, Test, and Evaluation, Defense-Wide, 2019/2020 (0400D)

| Line Item | Congre | ase Presented to ss in Printed tification | | Changes Prior to ressional Action | | es Reflecting onal Action/Intent | Congressio | ase Reflecting nal/Presidential action |
|--|---------------|---|---------------|-----------------------------------|---------------|--|---------------|--|
| a | Quantity b | Amount c | Quantity d | Amount e | Quantity f | Amount a | Quantity h | Amount i |
| Budget Activity 07: Operational System Development 07 0607384BP Chemical and Biological Defense (Operational Systems Development) FY 2019 Appropriated Base 2 / Program delays | | 48,741 48,741 | , | • | | - 5,000 (-5,000) | · | 43,741 |
| Subtotal Budget Activity 07: Operational System Development | | 48,741 | | | | -5,000 | | 43,741 |
| Subtotal Chemical and Biological Defense Program | | 1,047,814 | | | | -49,093 | | 998,721 |
| Classified Programs Budget Activity 07: Operational System Development 07 XXXXXXXXX Classified Programs FY 2019 Appropriated Base 1 / Classified adjustment 1 / Classified adjustment 4 / Cyberspace Activities FY19 FY 2019 OCO (Title IX) | | 4,115,633 3,923,502 192,131 | | | | 6,426 (1,500) (4,926) | | 4,122,059 |
| Subtotal Budget Activity 07: Operational System Development | | 4,115,633 | | | | 6,426 | | 4,122,059 |
| Subtotal Classified Programs | | 4,115,633 | | | | 6,426 | | 4,122,059 |
| Defense Advanced Research Projects Agency Budget Activity 01: Basic Research 01 0601101E Defense Research Sciences FY 2019 Appropriated Base 1 / DARPA foundational and applied artificial intelligence 2 / Program delays 4 / Cyberspace Activities FY19 01 0601117E Basic Operational Medical Research Science FY 2019 Appropriated Base 1 / Program increase - TBI treatment for blast injuries 2 / Program delays | | 422,130 422,130 47,825 47,825 | | | | (15,000) (-14,450) -1,250 (5,000) (-6,250) | | 422,680 46,575 |
| Subtotal Budget Activity 01: Basic Research | | 469,955 | | | | -700 | | 469,255 |

(Dollars in Thousands)

Appropriation Account Title: Fiscal Year Program:

Research, Development, Test, and Evaluation, Defense-Wide, 2019/2020 (0400D)

| | | | Line Item | Congre | ase Presented to ss in Printed tification | | Changes Prior to ressional Action | | es Reflecting onal Action/Intent | Congression | Base Reflecting onal/Presidential Action |
|-------|------------------|----------|--|---------------|---|---------------|-----------------------------------|----------|-------------------------------------|---------------|--|
| | | | а | Quantity b | Amount c | Quantity d | Amount e | Quantity | Amount a | Quantity h | Amount : |
| Budge | t Activity 02: A | pplied | Research | D | · | u | е | ' | g | " | · · · · · · · · · · · · · · · · · · · |
| 02 | 0602115E | | Biomedical Technology | | 101,300 | | | | | | 101,300 |
| | | | FY 2019 Appropriated Base | | 101,300 | | | | | | , |
| 02 | 0602303E | | Information & Communications Technology | | 395,317 | | | | 9,650 | | 404,967 |
| _ | | | FY 2019 Appropriated Base | | 395,317 | | | | ,,,,, | | , , , , , |
| | | 1 / | Program increase - DARPA foundational and applied artificial | | 222,211 | | | | (25,000) | | |
| | | | intelligence | | | | | | , , | | |
| | | 2 / | Program delays | | | | | | (-15,350) | | |
| | | 4 / | Cyberspace Activities FY19 | | | | | | | | |
| 02 | 0602383E | | Biological Warfare Defense | | 38,640 | | | | -5,000 | | 33,640 |
| | | | FY 2019 Appropriated Base | | 38,640 | | | | | | |
| | | | DARPA Undistributed Reduction | | | | | | (-5,000) | | |
| 02 | 0602702E | | Tactical Technology | | 335,466 | | | | -26,000 | | 309,460 |
| | | | FY 2019 Appropriated Base | | 335,466 | | | | | | |
| | | 2 / | Program delays | | | | | | (-16,000) | | |
| | | | DARPA Undistributed Reduction | | | | | | (-10,000) | | |
| 02 | 0602715E | | Materials and Biological Technology | | 226,898 | | | | -18,000 | | 208,898 |
| | | | FY 2019 Appropriated Base | | 226,898 | | | | | | |
| | | 2 / | Program delays | | | | | | (-8,000) | | |
| | | | DARPA Undistributed Reduction | | | | | | (-10,000) | | |
| 02 | 0602716E | | Electronics Technology | | 333,847 | | | | 15,000 | | 348,847 |
| | | | FY 2019 Appropriated Base | | 333,847 | | | | | | |
| | | 1 / | Program increase - DARPA electronics resurgence initiative | | | | | | (30,000) | | |
| | | | DARPA Undistributed Reduction | | | | | | (-15,000) | | |
| Subto | tal Budget Acti | vity 02: | Applied Research | | 1,431,468 | | | | -24,350 | | 1,407,118 |

(Dollars in Thousands)

Appropriation Account Title: Fiscal Year Program:

Research, Development, Test, and Evaluation, Defense-Wide, 2019/2020 (0400D)

| | | | | | . | | | | | |
|---------|----------------|---|---------------|---|---------------|-----------------------------------|---------------|-------------------------------------|---------------|--|
| | | Line Item | Congre | ase Presented to ess in Printed stification | | Changes Prior to ressional Action | _ | es Reflecting onal Action/Intent | Congression | Base Reflecting onal/Presidential Action |
| | | a | Quantity b | Amount c | Quantity d | Amount e | Quantity f | Amount g | Quantity h | Amount i |
| Budget | Activity 03: | Advanced Technology Development | | | | | | • | | |
| 03 | 0603286E | Advanced Aerospace Systems | | 277,603 | | | | 24,860 | | 302,463 |
| | | FY 2019 Appropriated Base | | 277,603 | | | | | | |
| | | 1 / Program increase - hypersonic weapons programs development and transition | | | | | | (30,000) | | |
| | | FFRDC Reductions (Section 8024) | | | | | | (-5,140) | | |
| 03 | 0603287E | Space Programs and Technology | | 254,671 | | | | | | 254,671 |
| | | FY 2019 Appropriated Base | | 254,671 | | | | | | |
| 03 | 0603739E | Advanced Electronics Technologies | | 111,099 | | | | | | 111,099 |
| 00 | 00007005 | FY 2019 Appropriated Base | | 111,099 | | | | | | 405.004 |
| 03 | 0603760E | Command, Control and Communications Systems | | 185,984 | | | | | | 185,984 |
| 03 | 0603766E | FY 2019 Appropriated Base Network-Centric Warfare Technology | | 185,984 438,569 | | | | -4,500 | | 434,069 |
| 03 | 0003700E | FY 2019 Appropriated Base | | 438,569 | | | | -4,300 | | 434,009 |
| | | 2 / Program delays | | 430,303 | | | | (-4,500) | | |
| 03 | 0603767E | Sensor Technology | | 190,128 | | | | -7,027 | | 183,101 |
| | | FY 2019 Appropriated Base | | 190,128 | | | | .,0 | | , |
| | | 2 / Program delays | | | | | | (-7,027) | | |
| Subtota | al Budget Act | iivity 03: Advanced Technology Development | | 1,458,054 | | | | 13,333 | | 1,471,387 |
| Budget | Activity 06: I | Management Support | | | | | | | | |
| 06 | 0605001E | Mission Support | | 65,646 | | | | | | 65,646 |
| | | FY 2019 Appropriated Base | | 65,646 | | | | | | • |
| 06 | 0605898E | Management HQ - R&D | | 13,643 | | | | | | 13,643 |
| | | FY 2019 Appropriated Base | | 13,643 | | | | | | |
| Subtota | al Budget Act | civity 06: Management Support | | 79,289 | | | | | | 79,289 |
| Subtota | al Defense Ac | Ivanced Research Projects Agency | | 3,438,766 | | | | -11,717 | | 3,427,049 |
| Defens | e Contract Au | udit Agency | | | | | | | | |
| | | Advanced Component Development and Prototypes | | | | | | | | |
| 04 | 0300206R | Enterprise Information Technology Systems | | 2,600 | | | | | | 2,600 |
| | | FY 2019 Appropriated Base | | 2,600 | | | | | | <u> </u> |
| Subtota | al Budget Act | civity 04: Advanced Component Development and Prototypes | | 2,600 | | | | | | 2,600 |
| Subtota | al Defense Co | ontract Audit Agency | | 2,600 | | | | | | 2,600 |

(Dollars in Thousands)

Appropriation Account Title: Fiscal Year Program:

Research, Development, Test, and Evaluation, Defense-Wide, 2019/2020 (0400D)

| Line Item | Congre | ase Presented to ess in Printed stification | | Changes Prior to ressional Action | | es Reflecting onal Action/Intent | Congression | Base Reflecting onal/Presidential Action |
|--|---------------|---|---------------|-----------------------------------|---------------|-------------------------------------|---------------|--|
| а | Quantity b | Amount c | Quantity d | Amount e | Quantity f | Amount g | Quantity h | Amount i |
| Defense Contract Management Agency Budget Activity 05: System Development and Demonstration 05 0605013BL Information Technology Development FY 2019 Appropriated Base | | 11,988 11,988 | | | | • | | 11,988 |
| Subtotal Budget Activity 05: System Development and Demonstration | | 11,988 | | | | | | 11,988 |
| Subtotal Defense Contract Management Agency | | 11,988 | | | | | | 11,988 |
| Defense Human Resource Activities Budget Activity 05: System Development and Demonstration 05 0605021SE Homeland Personnel Security Initiative FY 2019 Appropriated Base | | 296 296 | | | | | | 296 |
| Subtotal Budget Activity 05: System Development and Demonstration | | 296 | | | | | | 296 |
| Budget Activity 06: Management Support 06 0605803SE R&D in Support of DoD Enlistment, Testing and Evaluation FY 2019 Appropriated Base | | 24,914 24,914 | | | | | | 24,914 |
| Subtotal Budget Activity 06: Management Support | | 24,914 | | | | | | 24,914 |
| Subtotal Defense Human Resource Activities | | 25,210 | | | | | | 25,210 |
| Defense Information Systems Agency Budget Activity 05: System Development and Demonstration 05 0303141K Global Combat Support System FY 2019 Appropriated Base | | 2,512 2,512 | | | | | | 2,512 |
| Subtotal Budget Activity 05: System Development and Demonstration | | 2,512 | | | | | | 2,512 |
| Budget Activity 06: Management Support 06 0305172K Combined Advanced Applications FY 2019 Appropriated Base 06 0903235K Joint Service Provider (JSP) FY 2019 Appropriated Base | | 21,363 21,363 5,104 5,104 | | | | | | 21,363 5,104 |
| Subtotal Budget Activity 06: Management Support | | 26,467 | | | | | | 26,467 |

(Dollars in Thousands)

Appropriation Account Title: Fiscal Year Program:

Research, Development, Test, and Evaluation, Defense-Wide, 2019/2020 (0400D)

| | | | Line Item | Congre | ase Presented to ess in Printed stification | | Changes Prior to ressional Action | | es Reflecting onal Action/Intent | Congression | Base Reflecting onal/Presidential Action |
|-------|----------------|------------|---|---------------|---|---------------|-----------------------------------|---------------|-------------------------------------|---------------|--|
| | | | a | Quantity b | Amount c | Quantity d | Amount e | Quantity f | Amount q | Quantity h | Amount i |
| Budge | t Activity 07: | Operation | onal System Development | | | | | | | | |
| 07 | 0208045K | | C4I Interoperability | | 62,814 | | | | | | 62,814 |
| | | | FY 2019 Appropriated Base | | 62,814 | | | | | | |
| 07 | 0302019K | | Defense Info Infrastructure Engineering and Integration | | 16,561 | | | | -440 | | 16,121 |
| | | | FY 2019 Appropriated Base FFRDC Reductions (Section 8024) | | 16,561 | | | | (-440) | | |
| 07 | 0303126K | | Long-Haul Communications - DCS | | 14,769 | | | | -416 | | 14,353 |
| | | | FY 2019 Appropriated Base | | 14,769 | | | | | | |
| | | | FFRDC Reductions (Section 8024) | | | | | | (-416) | | |
| 07 | 0303131K | | Minimum Essential Emergency Communications Network (MEECN) | | 17,579 | | | | | | 17,579 |
| | | | FY 2019 Appropriated Base | | 17,579 | | | | | | |
| 07 | 0303140K | | Information Systems Security Program | | 19,611 | | | | | | 19,611 |
| | | 4 / | FY 2019 Appropriated Base Cyberspace Activities FY19 | | 19,611 | | | | | | |
| 07 | 0303150K | | Global Command and Control System | | 46,900 | | | | | | 46,900 |
| | | | FY 2019 Appropriated Base | | 46,900 | | | | | | |
| 07 | 0303153K | | Defense Spectrum Organization | | 7,570 | | | | -113 | | 7,457 |
| | | | FY 2019 Appropriated Base | | 7,570 | | | | | | |
| | | | FFRDC Reductions (Section 8024) | | | | | | (-113) | | |
| 07 | 0303228K | | Joint Information Environment (JIE) | | 7,947 | | | | | | 7,947 |
| | | | FY 2019 Appropriated Base | | 7,947 | | | | | | |
| 07 | 0303430K | | Federal Investigative Services Information Technology | | 39,400 | | | | 16,000 | | 55,400 |
| | | | FY 2019 Appropriated Base | | 39,400 | | | | | | |
| | | | NBIS - DISA requested transfer from OM,DW BA01, SAG: Defense Information System Agency (4GT9) | | | | | | (16,000) | | |
| 07 | 0305208K | | Distributed Common Ground/Surface Systems | | 2,970 | | | | | | 2,970 |
| | | | FY 2019 Appropriated Base | | 2,970 | | | | | | |
| 07 | 0708012K | | Logistics Support Activities | | 1,317 | | | | | | 1,317 |
| | | | FY 2019 Appropriated Base | | 1,317 | | | | | | |
| 07 | 1203610K | | Teleport Program | | 2,323 | | | | -1,600 | | 723 |
| | | | FY 2019 Appropriated Base | | 2,323 | | | | | | |
| | | 2 / | Unjustified growth | | | | | | (-1,600) | | |
| Subto | tal Budget Ac | tivity 07: | Operational System Development | | 239,761 | | | | 13,431 | | 253,192 |
| Subto | tal Defense In | nformatio | on Systems Agency | | 268,740 | | | | 13,431 | | 282,171 |

(Dollars in Thousands)

Appropriation Account Title: Fiscal Year Program:

Research, Development, Test, and Evaluation, Defense-Wide, 2019/2020 (0400D)

| | | | Program Ba | ase Presented to | | | | 5.0.0 | Program I | Base Reflecting |
|---------|------------------|---|---------------|-----------------------------|---------------|--------------------------------------|---------------|--|---------------|-----------------------------|
| | | Line Item | Congre | ss in Printed tification | | Changes Prior to ressional Action | _ | es Reflecting onal Action/Intent | Congression | onal/Presidential Action |
| | | a | Quantity b | Amount c | Quantity d | Amount e | Quantity f | Amount g | Quantity h | Amount i |
| | e Logistics A | - | | | | | | • | | |
| Budget | • | Advanced Technology Development | | | | | | | | |
| 03 | 0603680S | Manufacturing Technology Program | | 49,667 | | | | 14,970 | | 64,637 |
| | | FY 2019 Appropriated Base | | 49,667 | | | | ,,,,,,,,,,,,,,,,,,,,,,,,,,,,,,,,,,,,,, | | |
| | | 1 / Program increase - all solid-state battery development | | | | | | (10,000) | | |
| | | 1 / Program increase - digital innovative design for reliable | | | | | | (5,000) | | |
| | | casting performance FFRDC Reductions (Section 8024) | | | | | | (-30) | | |
| 03 | 0603712S | Generic Logistics R&D Technology Demonstrations | | 11,778 | | | | 7,000 | | 18,778 |
| 03 | 00037123 | FY 2019 Appropriated Base | | 11,778 | | | | 7,000 | | 10,770 |
| | | 1 / Program increase - liquid hydrocarbon fuels | | 11,110 | | | | (7,000) | | |
| 03 | 0603720S | Microelectronics Technology Development and Support | | 168,931 | | | | 30,000 | | 198,931 |
| | | FY 2019 Appropriated Base | | 168,931 | | | | ,,,,,,, | | , |
| | | 1 / Program increase - trusted foundry | | · | | | | (30,000) | | |
| Subtota | al Budget Act | ivity 03: Advanced Technology Development | | 230,376 | | | | 51,970 | | 282,346 |
| Budget | t Activity 05: S | System Development and Demonstration | | | | | | | | |
| 05 | 0605070S | DOD Enterprise Systems Development and Demonstration | 1 | 3,173 | | | | | | 3,173 |
| | | FY 2019 Appropriated Base | | 3,173 | | | | | | |
| 05 | 0605080S | Defense Agency Initiatives (DAI) - Financial System | | 21,156 | | | | | | 21,156 |
| | | FY 2019 Appropriated Base | | 21,156 | | | | | | |
| 05 | 0605090S | Defense Retired and Annuitant Pay System (DRAS) | | 10,731 | | | | | | 10,731 |
| | | FY 2019 Appropriated Base | | 10,731 | | | | | | |
| | - | ivity 05: System Development and Demonstration | | 35,060 | | | | | | 35,060 |
| _ | - | Management Support | | | | | | | | |
| 06 | 0606942S | Assessments and Evaluations Cyber Vulnerabilities | | 4,000 | | | | | | 4,000 |
| | | FY 2019 Appropriated Base 4 / Cyberspace Activities FY19 | | 4,000 | | | | | | |
| Subtot | al Rudget Act | ivity 06: Management Support | | 4,000 | | | | | | 4,000 |
| | | | | 4,000 | | | | | | 4,000 |
| • | • | Operational System Development | | | | | | | | |
| 07 | 0708012S | Pacific Disaster Centers | | 1,770 | | | | | | 1,770 |
| 07 | 07000475 | FY 2019 Appropriated Base | | 1,770 | | | | | | 4 005 |
| 07 | 0708047S | Defense Property Accountability System | | 1,805 | | | | | | 1,805 |
| | | FY 2019 Appropriated Base | | 1,805 | | | | | | |
| Subtot | al Budget Act | ivity 07: Operational System Development | | 3,575 | | | | | | 3,575 |
| | al Dafanaa I a | gistics Agency | | 273,011 | | | | 51,970 | | 324,981 |

(Dollars in Thousands)

Appropriation Account Title: Fiscal Year Program:

Research, Development, Test, and Evaluation, Defense-Wide, 2019/2020 (0400D)

| | | Line Item | Congre | ase Presented to ess in Printed stification | | Changes Prior to ressional Action | | es Reflecting onal Action/Intent | Congression | Base Reflecting onal/Presidential Action |
|---------|---------------------|---|---------------|---|---------------|-----------------------------------|---------------|-------------------------------------|---------------|--|
| | | a | Quantity b | Amount c | Quantity d | Amount e | Quantity f | Amount a | Quantity h | Amount i |
| Defens | e Security Coope | ration Agency | | | | | | | | |
| Budget | t Activity 07: Oper | ational System Development | | | | | | | | |
| 07 | 0605127T | Regional International Outreach (RIO) and Partnership for Peace Information Mana | | 1,855 | | | | | | 1,855 |
| | | FY 2019 Appropriated Base | | 1,855 | | | | | | |
| 07 | 0605147T | Overseas Humanitarian Assistance Shared Information System (OHASIS) | | 304 | | | | | | 304 |
| | | FY 2019 Appropriated Base | | 304 | | | | | | |
| 07 | 0607327T | Global Theater Security Cooperation Management | | 5,869 | | | | | | 5,869 |
| | | Information Systems (G-TSCMIS) FY 2019 Appropriated Base | | 5,869 | | | | | | |
| Subtota | al Budget Activity | 07: Operational System Development | | 8,028 | | | | | | 8,028 |
| Subtota | al Defense Securi | ty Cooperation Agency | | 8,028 | | | | | | 8,028 |
| Defens | e Security Servic | e | | | | | | | | |
| Budget | Activity 07: Oper | rational System Development | | | | | | | | |
| 07 | 0604130V | Enterprise Security System (ESS) | | 9,750 | | | | | | 9,750 |
| | | FY 2019 Appropriated Base | | 9,750 | | | | | | |
| | | 4 / Cyberspace Activities FY19 | | | | | | | | |
| 07 | 0305327V | Insider Threat | | 5,954 | | | | | | 5,954 |
| | | FY 2019 Appropriated Base | | 5,954 | | | | | | |
| | | 4 / Cyberspace Activities FY19 | | | | | | | | |
| Subtota | al Budget Activity | 07: Operational System Development | | 15,704 | | | | | | 15,704 |
| | al Defense Securi | • | | 15,704 | | | | | | 15,704 |
| | e Technical Infor | | | | | | | | | |
| _ | • | agement Support | | | | | | | | |
| 06 | 0605801KA | Defense Technical Information Center (DTIC) | | 56,853 | | | | | | 56,853 |
| | | FY 2019 Appropriated Base | | 56,853 | | | | | | |
| 06 | 0605998KA | Management HQ - Defense Technical Information Center (DTIC) | | 4,124 | | | | | | 4,124 |
| | | FY 2019 Appropriated Base | | 4,124 | | | | | | |
| Subtota | al Budget Activity | 06: Management Support | | 60,977 | | | | | | 60,977 |
| Subtota | al Defense Techn | ical Information Center | | 60,977 | | | | | | 60,977 |

(Dollars in Thousands)

Appropriation Account Title: Fiscal Year Program:

Research, Development, Test, and Evaluation, Defense-Wide, 2019/2020 (0400D)

| research, bevelopment, rest, and Evaluation, belense wide, 2013 | | | | | | | | |
|---|---------------|---|---------------|-----------------------------------|---------------|--|---------------|--|
| Line Item | Congres | ise Presented to ss in Printed tification | | Changes Prior to ressional Action | | es Reflecting onal Action/Intent | Congression | Base Reflecting onal/Presidential Action |
| а | Quantity b | Amount c | Quantity d | Amount e | Quantity f | Amount g | Quantity h | Amount i |
| Defense Threat Reduction Agency | | | | | | <u> </u> | | |
| Budget Activity 01: Basic Research 01 0601000BR DTRA Basic Research FY 2019 Appropriated Base | | 37,023 37,023 | | | | | | 37,023 |
| Subtotal Budget Activity 01: Basic Research | | 37,023 | | | | | | 37,023 |
| Budget Activity 02: Applied Research 02 0602718BR | | 161,151 161,151 | | | | -5,227 (-4,000) (-1,227) | | 155,924 |
| Subtotal Budget Activity 02: Applied Research | | 161,151 | | | | -5,227 | | 155,924 |
| Budget Activity 03: Advanced Technology Development 03 | | 13,648 13,648 | | | | | | 13,648 |
| 03 0603160BR Counter Weapons of Mass Destruction Advanced Technology Development FY 2019 Appropriated Base 1 / Program increase - target sensing technologies 2 / JIDO program decrease | | 299,858 299,858 | | | | -19,000 (10,000) (-29,000) | | 280,858 |
| Subtotal Budget Activity 03: Advanced Technology Development | | 313,506 | | | | -19,000 | | 294,506 |
| Budget Activity 04: Advanced Component Development and Prototypes O4 0604134BR Counter Improvised-Threat Demonstration, Prototype Development, and Testing FY 2019 Appropriated Base 2 / JIDO program decrease FY 2019 OCO (Title IX) 1 / Program increase - hyperspectral IED detection 2 / JIDO program adjustment FFRDC Reductions (Section 8024) | | 255,661 12,993 242,668 | | | | -86,023 (-12,993) (3,500) (-76,000) (-530) | | 169,638 |
| Subtotal Budget Activity 04: Advanced Component Development and Prototypes | | 255,661 | | | | -86,023 | | 169,638 |
| Budget Activity 05: System Development and Demonstration 05 0605000BR Counter Weapons of Mass Destruction Systems Development FY 2019 Appropriated Base | | 6,163 6,163 | | | | | | 6,163 |
| Subtotal Budget Activity 05: System Development and Demonstration | | 6,163 | | | | | | 6,163 |
| Subtotal Defense Threat Reduction Agency | | 773,504 | | | | -110,250 | | 663,254 |

(Dollars in Thousands)

Appropriation Account Title: Fiscal Year Program:

Research, Development, Test, and Evaluation, Defense-Wide, 2019/2020 (0400D)

| | | | Line Item | Congre | ase Presented to ess in Printed stification | | Changes Prior to ressional Action | | es Reflecting onal Action/Intent | Congressi | Base Reflecting onal/Presidential Action |
|--------|-------------------|----------|--|----------|---|----------|--------------------------------------|----------|-------------------------------------|-----------|--|
| | | | а | Quantity | Amount c | Quantity | Amount e | Quantity | Amount | Quantity | Amount |
| Missil | e Defense Ager | ncy | | 5 | C | u | | ' | y | | |
| Budge | et Activity 03: A | dvance | ed Technology Development | | | | | | | | |
| 03 | 0603176C | | Advanced Concepts and Performance Assessment | | 13,017 | | | | | | 13,017 |
| | | | FY 2019 Appropriated Base | | 13,017 | | | | | | |
| | | 4 / | Cyberspace Activities FY19 | | | | | | | | |
| 03 | 0603178C | | Weapons Technology | | | | | | 13,400 | | 13,400 |
| | | | FY 2019 Appropriated Base | | | | | | | | |
| | | 1 / | Program increase - hypersonic defense | | | | | | (13,400) | | |
| 03 | 0603180C | | Advanced Research | | 20,365 | | | | 22,200 | | 42,565 |
| | | | FY 2019 Appropriated Base | | 20,365 | | | | | | |
| | | 1 / | Program increase - hypersonic defense | | | | | | (22,200) | | |
| 03 | 0603294C | | Common Kill Vehicle Technology | | 189,753 | | | | -133,000 | | 56,753 |
| | | | FY 2019 Appropriated Base | | 189,753 | | | | · | | · |
| | | 2 / | Unjustified growth | | | | | | (-55,000) | | |
| | | | Low power laser demonstrator prototypes post-PDR risk | | | | | | (-78,000) | | |
| | | | reduction through CDR only - transfer to line 92 | | | | | | , , , | | |
| | | | (BA04, PE 0604115C: Technology Maturation Initiatives) | | | | | | | | |
| Subto | tal Budget Acti | vity 03: | Advanced Technology Development | | 223,135 | | | | -97,400 | | 125,735 |

(Dollars in Thousands)

Appropriation Account Title: Fiscal Year Program:

Research, Development, Test, and Evaluation, Defense-Wide, 2019/2020 (0400D)

| | | | Line Item | Congre | ase Presented to ss in Printed tification | | Changes Prior to ressional Action | | es Reflecting onal Action/Intent | Congression | Base Reflecting onal/Presidential Action |
|-------------|-----------------------------|--------------------------|--|---------------|---|---------------|-----------------------------------|---------------|--|---------------|--|
| | | | a | Quantity b | Amount c | Quantity d | Amount e | Quantity f | Amount g | Quantity h | Amount i |
| Budge 04 | et Activity 04: 0603881C | Advance | ed Component Development and Prototypes Ballistic Missile Defense Terminal Defense Segment | | 214,173 | | | | 174,100 | | 388,273 |
| | | 1 / 2 / 4 / | FY 2019 Appropriated Base Program increase - USFK JEON unfunded requirement THAAD software delays Cyberspace Activities FY19 | | 214,173 | | | | (184,100) (-10,000) | | |
| 04 | 0603882C | | Ballistic Missile Defense Midcourse Defense Segment FY 2019 Appropriated Base | | 926,359 926,359 | | | | -123,000 | | 803,359 |
| | | 1 / 1 / 2 / 2 / | Program increase - cybersecurity enhancements Additional boosters - requirement funded in fiscal year 2018 Acceleration of Fort Greely silos - requirement funded in fiscal | | | | | | (25,000) (10,000) (-52,000) (-65,000) | | |
| | | 2 / | year 2018 Missile field components - Missile Defense Agency identified excess to need Missile field components - transfer to P,DW (BA01, | | | | | | (-19,400) (-21,600) | | |
| 04 | 0603884C | 4 / | line 27, Ground Based Midcourse) Cyberspace Activities FY19 Ballistic Missile Defense Sensors | | 220,876 | | | | 164,499 | | 385,375 |
| | | 1 / | FY 2019 Appropriated Base Program increase - USFK JEON unfunded requirement Program increase - improved discrimination capabilities | | 220,876 | | | | (24,000) (93,000) | | |
| | | 1 / 1 / 1 / 2 / | Program increase - cybersecurity enhancements Program increase - system engineering enhancements Program increase - AN/TPY-2 radar improvements Program operations unjustified request | | | | | | (5,000) (16,300) (40,000) (-8,801) | | |
| | | 4 / | Homeland defense radar - Pacific study - transfer to line 100 (BA04, PE 0604673C: Pacific Discriminating Radar) | | | | | | (-5,000) | | |
| 04 | 0603890C | 1 / | BMD Enabling Programs FY 2019 Appropriated Base | | 540,926 540,926 | | | | 79,905 (4,000) | | 620,831 |
| | | 1 / 1 / 1 / | Program increase - improved discrimination capabilities Program increase - cybersecurity enhancements Program increase - systems engineering enhancements Program increase - cyber assessments | | | | | | (40,000) (34,100) (16,200) | | |
| | | 2 / 2 / 4 / | MC30 efforts previously funded MD31 excess growth FFRDC Reductions (Section 8024) Cyberspace Activities FY19 | | | | | | (-4,200) (-6,600) (-3,595) | | |
| 04 | 0603891C | | Special Programs - MDA FY 2019 Appropriated Base | | 422,348 422,348 | | | | | | 422,348 |

(Dollars in Thousands)

Appropriation Account Title: Fiscal Year Program:

Research, Development, Test, and Evaluation, Defense-Wide, 2019/2020 (0400D)

| | | | Line Item | Congre | se Presented to ss in Printed tification | | changes Prior to ressional Action | _ | es Reflecting onal Action/Intent | Congressio | ase Reflecting nal/Presidential ction |
|-----|----------|-----|---|---------------|--|---------------|--------------------------------------|---------------|-------------------------------------|---------------|---|
| | | | а | Quantity b | Amount c | Quantity d | Amount e | Quantity f | Amount a | Quantity h | Amount i |
| 04 | 0603892C | | AEGIS BMD | | 767,539 | | - | | -26,463 | | 741,076 |
| | | | FY 2019 Appropriated Base | | 767,539 | | | | | | |
| | | 1 / | Program increase - improved discrimination capabilities | | | | | | (4,000) | | |
| | | 2 / | Weapon system capability insertion early to need | | | | | | (-30,463) | | |
| | | 4 / | Cyberspace Activities FY19 | | | | | | | | |
| 04 | 0603896C | | Ballistic Missile Defense Command and Control, Battle | | 475,168 | | | | 32,649 | | 507,817 |
| ٠. | 0000000 | | Management and Communication | | · | | | | 02,010 | | 001,011 |
| | | | FY 2019 Appropriated Base | | 475,168 | | | | (00.500) | | |
| | | 1 / | Program increase - mobile sensor integration | | | | | | (33,500) | | |
| | | 1 / | Program increase - cybersecurity enhancements | | | | | | (10,000) | | |
| | | 2 / | Spiral 8.2-3 scope adjustment | | | | | | (-3,751) | | |
| | | 2 / | BMDS increment 8 early to need | | | | | | (-7,100) | | |
| 0.4 | 0603898C | 4 / | Cyberspace Activities FY19 | | 40.767 | | | | | | 40.767 |
| 04 | 00038980 | | Ballistic Missile Defense Joint Warfighter Support | | 48,767 | | | | | | 48,767 |
| | | 4 / | FY 2019 Appropriated Base Cyberspace Activities FY19 | | 48,767 | | | | | | |
| 04 | 0603904C | 4 / | Missile Defense Integration & Operations Center (MDIOC) | | 54,925 | | | | 3,200 | | 58,125 |
| 04 | 00039040 | | FY 2019 Appropriated Base | | 54,925 | | | | 3,200 | | 30,123 |
| | | | Program increase - facilities, sustainment, restoration and | | 34,323 | | | | (3,200) | | |
| | | | modernization - transfer from line 78 (BA04, PE 0603892C: AEGIS BMD) | | | | | | (0,200) | | |
| | | 4 / | • | | | | | | | | |
| 04 | 0603906C | . , | Regarding Trench | | 16,916 | | | | | | 16,916 |
| ٠. | 0000000 | | FY 2019 Appropriated Base | | 16,916 | | | | | | .0,0.0 |
| 04 | 0603907C | | Sea Based X-Band Radar (SBX) | | 149,715 | | | | -13,000 | | 136,715 |
| • . | | | FY 2019 Appropriated Base | | 149,715 | | | | 10,000 | | , |
| | | 2 / | •• • | | , | | | | (-13,000) | | |
| 04 | 0603913C | | Israeli Cooperative Programs | | 300,000 | | | | , , | | 300,000 |
| | | | FY 2019 Appropriated Base | | 300,000 | | | | | | • |
| 04 | 0603914C | | Ballistic Missile Defense Test | | 365,681 | | | | 150,216 | | 515,897 |
| | | | FY 2019 Appropriated Base | | 365,681 | | | | | | |
| | | 1 / | Program increase - USFK JEON unfunded requirement | | | | | | (71,900) | | |
| | | 1 / | Program increase - cybersecurity enhancements | | | | | | (20,000) | | |
| | | 1 / | Program increase - HALO replacement | | | | | | (32,267) | | |
| | | 1 / | Program increase - facilities, sustainment, restoration and modernization | | | | | | (26,049) | | |
| | | 4 / | | | | | | | | ! | |

(Dollars in Thousands)

Appropriation Account Title: Fiscal Year Program:

Research, Development, Test, and Evaluation, Defense-Wide, 2019/2020 (0400D)

2019

DW-59

| | | | Line Item | Congre | ase Presented to ss in Printed tification | | Changes Prior to ressional Action | | es Reflecting onal Action/Intent | Congression | Base Reflecting onal/Presidential Action |
|----|-----------|-----|--|---------------|---|---------------|-----------------------------------|---------------|-------------------------------------|---------------|--|
| | | | a | Quantity b | Amount c | Quantity d | Amount e | Quantity f | Amount | Quantity h | Amount |
| 04 | 0603915C | | Ballistic Missile Defense Targets | | 517,852 | u | - | ' | 43,500 | | 561,352 |
| | | | FY 2019 Appropriated Base | | 517,852 | | | | , | | , |
| | | 1 / | Program increase - USFK JEON unfunded requirement | | | | | | (4,500) | | |
| | | 1 / | Program increase - cybersecurity enhancements | | | | | | (5,000) | | |
| | | 1 / | Program increase - special programs target | | | | | | (70,000) | | |
| | | 2 / | Acceleration of boosters - requirement funded in fiscal year 2018 | | | | | | (-36,000) | | |
| | | 4 / | Cyberspace Activities FY19 | | | | | | | | |
| 04 | 0604115C | | Technology Maturation Initiatives | | 148,822 | | | | 168,000 | | 316,822 |
| | | | FY 2019 Appropriated Base | | 148,822 | | | | | | |
| | | 1 / | Program increase - cybersecurity enhancements | | | | | | (5,000) | | |
| | | 1 / | Program increase - laser scaling for boost phase intercept | | | | | | (85,000) | | |
| | | | Low power laser demonstrator prototypes post-PDR risk reduction through CDR only - transfer from line 39 (BA03, PE 0603294C: Common Kill Vehicle Technology) | | | | | | (78,000) | | |
| | | 4 / | Cyberspace Activities FY19 | | | | | | | | |
| 04 | 0604181C | | Hypersonic Defense | | 120,444 | | | | 10,500 | | 130,944 |
| | | | FY 2019 Appropriated Base | | 120,444 | | | | | | |
| | | 1 / | Program increase - hypersonic defense | | | | | | (10,500) | | |
| 04 | 0604672C | | Homeland Defense Radar-Hawaii | | | | | | 62,221 | | 62,221 |
| | | | FY 2019 Appropriated Base | | | | | | | | |
| | | | Homeland defense radar - Hawaii - transfer from line 100 (BA04, PE 0604673C: Pacific Discriminating Radar) | | | | | | (62,221) | | |
| 04 | 0604673C | | Pacific Discriminating Radar | | 95,765 | | | | -79,839 | | 15,926 |
| | | | FY 2019 Appropriated Base | | 95,765 | | | | | | |
| | | 2 / | , | | | | | | (-22,618) | | |
| | | | Homeland defense radar - Pacific study - transfer from line 75 (BA04, PE 0603884C: Ballistic Missile Defense Sensors) | | | | | | (5,000) | | |
| | | | Homeland defense radar - Hawaii - transfer to line 100A (BA04, PE 0604672C: Homeland Defense Radar - Hawaii) | | | | | | (-62,221) | | |
| 04 | 0604873C | | Long Range Discrimination Radar (LRDR) | | 164,562 | | | | 1,981 | | 166,543 |
| | | | FY 2019 Appropriated Base Program increase - facilities, sustainment, restoration and modernization - transfer from line 78 (BA04, PE 0603892C: AEGIS BMD) | | 164,562 | | | | (1,981) | | |
| 04 | 0604874C | | Improved Homeland Defense Interceptors | | 561,220 | | | | -139,400 | | 421,820 |
| | 200.31.40 | | FY 2019 Appropriated Base | | 561,220 | | | | | | 121,020 |
| | | 2 / | Acceleration of boosters - requirement funded in fiscal year 2018 | | | | | | (-139,400) | | |
| 04 | 0604876C | | Ballistic Missile Defense Terminal Defense Segment Test | | 61,017 | | | | | | 61,017 |
| | _ | | FY 2019 Appropriated Base | | 61,017 | | | | | | ,- |

(Dollars in Thousands)

Appropriation Account Title: Fiscal Year Program:

Research, Development, Test, and Evaluation, Defense-Wide, 2019/2020 (0400D)

| | Line Item | | Program Base Presented to Congress in Printed Justification | | Approved Changes Prior to Final Congressional Action | | Changes Reflecting Congressional Action/Intent | | Program Base Reflecting Congressional/Presidential Action | | |
|--------|--|---------|---|----------|--|----------|---|---------------|---|----------|-----------|
| | | | а | Quantity | Amount | Quantity | Amount | Quantity f | Amount | Quantity | Amount |
| 04 | 0604878C | | Aegis BMD Test | b | c 95,756 | d | е | Т | g -3,596 | h | 92,160 |
| UŦ | 00040700 | | FY 2019 Appropriated Base | | 95,756 | | | | -3,330 | | 32,100 |
| | | | FFRDC Reductions (Section 8024) | | 33,133 | | | | (-3,596) | | |
| 04 | 0604879C | | Ballistic Missile Defense Sensor Test | | 81,001 | | | | -3,596 | | 77,405 |
| _ | | | FY 2019 Appropriated Base | | 81,001 | | | | ,,,,,, | | , |
| | | | FFRDC Reductions (Section 8024) | | ,,,,, | | | | (-3,596) | | |
| 04 | 0604880C | | Land-Based SM-3 (LBSM3) | | 27,692 | | | | | | 27,692 |
| | | | FY 2019 Appropriated Base | | 27,692 | | | | | | |
| | | 4 / | Cyberspace Activities FY19 | | | | | | | | |
| 04 | 0604887C | | Ballistic Missile Defense Midcourse Segment Test | | 81,934 | | | | -9,300 | | 72,634 |
| | | | FY 2019 Appropriated Base | | 81,934 | | | | | | |
| | | 2 / | , | | | | | | (-9,300) | | |
| | | | 2018 | | | | | | | | |
| 04 | 0604894C | | Multi-Object Kill Vehicle | | 8,256 | | | | -1,756 | | 6,500 |
| | | 2 / | FY 2019 Appropriated Base Unjustified growth | | 8,256 | | | | (-1,756) | | |
| 04 | 0305103C | 2 / | Cyber Security Initiative | | 985 | | | | (-1,750) | | 985 |
| 04 | 03051030 | | FY 2019 Appropriated Base | | 985 | | | | | | 900 |
| | | 4 / | •• • | | 903 | | | | | | |
| 04 | 1206893C | 7 / | Space Tracking & Surveillance System | | 36,955 | | | | | | 36,955 |
| ٠. | 1200000 | | FY 2019 Appropriated Base | | 36,955 | | | | | | 00,000 |
| | | 4 / | •• • | | 33,533 | | | | | | |
| 04 | 1206895C | | Ballistic Missile Defense System Space Programs | | 16,484 | | | | 78,000 | | 94,484 |
| | | | FY 2019 Appropriated Base | | 16,484 | | | | , | | • |
| | | 1 / | Program increase - cybersecurity enhancements | | , | | | | (5,000) | | |
| | | 1 / | Program increase - missile defense tracking system | | | | | | (73,000) | | |
| | | 4 / | Cyberspace Activities FY19 | | | | | | | | |
| Subtot | Subtotal Budget Activity 04: Advanced Component Development and Prototypes | | | | 6,522,138 | | | | 568,821 | | 7,090,959 |
| Budge | t Activity 06: N | lanage | ment Support | | | | | | | | |
| 06 | 0606942C | - 5- | Assessments and Evaluations Cyber Vulnerabilities | | 3,400 | | | | | | 3,400 |
| | | | FY 2019 Appropriated Base | | 3,400 | | | | | | , |
| | | 4 / | Cyberspace Activities FY19 | | | | | | | | |
| 06 | 0901598C | | Management HQ - MDA | | 28,626 | | | | | | 28,626 |
| | | | FY 2019 Appropriated Base | | 28,626 | | | | | | |
| Subtot | al Budget Acti | vity 06 | : Management Support | | 32,026 | | | | | | 32,026 |
| Subtot | al Missile Defe | ense A | gency | | 6,777,299 | | | | 471,421 | | 7,248,720 |

(Dollars in Thousands)

Appropriation Account Title: Fiscal Year Program:

Research, Development, Test, and Evaluation, Defense-Wide, 2019/2020 (0400D)

| | Line Item | | Program Base Presented to Congress in Printed Justification | | Approved Changes Prior to Final Congressional Action | | Changes Reflecting Congressional Action/Intent | | Program Base Reflecting Congressional/Presidential Action | |
|---|---|---------------|---|---------------|--|---------------|---|---------------|---|--|
| | а | Quantity b | Amount c | Quantity d | Amount e | Quantity f | Amount g | Quantity h | Amount i | |
| National Securit | | | | | | | • | | | |
| Budget Activity 07: Operational System Development | | | | | | | | | | |
| 07 0303136 | , , , | | 31,737 | | | | | | 31,737 | |
| | FY 2019 Appropriated Base | | 31,737 | | | | | | | |
| | 4 / Cyberspace Activities FY19 | | | | | | | | | |
| 07 0303140 | | | 229,252 | | | | -870 | | 228,382 | |
| | FY 2019 Appropriated Base | | 229,252 | | | | | | | |
| | FFRDC Reductions (Section 8024) | | | | | | (-870) | | | |
| | 4 / Cyberspace Activities FY19 | | | | | | | | | |
| Subtotal Budget Activity 07: Operational System Development | | | 260,989 | | | | -870 | | 260,119 | |
| Subtotal Nationa | Subtotal National Security Agency | | | | | | -870 | | 260,119 | |
| Office of the Sec | cretary of Defense | | | | | | | | | |
| Budget Activity | 01: Basic Research | | | | | | | | | |
| 01 0601110 | D8Z Basic Research Initiatives | | 42,702 | | | | 13,871 | | 56,573 | |
| | FY 2019 Appropriated Base | | 42,702 | | | | | | | |
| | 1 / Program increase - Minerva research initiative | | | | | | (2,000) | | | |
| | 1 / Program increase - DEPSCOR | | | | | | (12,000) | | | |
| | FFRDC Reductions (Section 8024) | | | | | | (-129) | | | |
| 01 0601120 | D8Z National Defense Education Program | | 85,919 | | | | 49,691 | | 135,610 | |
| | FY 2019 Appropriated Base | | 85,919 | | | | | | | |
| | 1 / Basic research program increase | | | | | | (35,000) | | | |
| | 1 / Manufacturing engineering education program | | | | | | (15,000) | | | |
| | FFRDC Reductions (Section 8024) | | | | | | (-309) | | | |
| 01 0601228 | D8Z Historically Black Colleges and Universities/Minority | | 30,412 | | | | 9,908 | | 40,320 | |
| | Institutions | | • | | | | - 70 0 0 | | -, | |
| | FY 2019 Appropriated Base | | 30,412 | | | | (40,000) | | | |
| | 1 / Program increase FFRDC Reductions (Section 8024) | | | | | | (10,000) (-92) | | | |
| | | + + | | | | | (-92) | | | |
| Subtotal Budget Activity 01: Basic Research | | | 159,033 | | | | 73,470 | | 232,503 | |

(Dollars in Thousands)

Appropriation Account Title: Fiscal Year Program:

Research, Development, Test, and Evaluation, Defense-Wide, 2019/2020 (0400D)

| | Line Item | | | _ | Program Base Presented to Approved Chan | | Changes Prior to | Chang | es Reflecting | Program Base Reflecting | |
|-------|------------------|---------|---|---------------|---|----------------------------|------------------|-----------------------------|---------------|-----------------------------------|-------------|
| | | | | _ | ss in Printed tification | Final Congressional Action | | Congressional Action/Intent | | Congressional/Presidential Action | |
| | | | а | Quantity b | Amount c | Quantity d | Amount e | Quantity f | Amount g | Quantity h | Amount i |
| Budge | t Activity 02: A | pplied | Research | | | | | | • | | |
| 02 | 0602000D8Z | | Joint Munitions Technology | | 19,170 | | | | -44 | | 19,12 |
| | | | FY 2019 Appropriated Base | | 19,170 | | | | | | |
| | | | FFRDC Reductions (Section 8024) | | | | | | (-44) | | |
| 02 | 0602234D8Z | | Lincoln Laboratory Research Program | | 51,596 | | | | -117 | | 51,47 |
| | | | FY 2019 Appropriated Base | | 51,596 | | | | | | |
| | | | FFRDC Reductions (Section 8024) | | | | | | (-117) | | |
| | | 4 / | Cyberspace Activities FY19 | | | | | | | | |
| 02 | 0602251D8Z | | Applied Research for the Advancement of S&T Priorities | | 60,688 | | | | -138 | | 60,55 |
| | | | FY 2019 Appropriated Base | | 60,688 | | | | | | |
| | | | FFRDC Reductions (Section 8024) | | | | | | (-138) | | |
| 02 | 0602668D8Z | | Cyber Security Research | | 14,969 | | | | -34 | | 14,93 |
| | | | FY 2019 Appropriated Base | | 14,969 | | | | | | |
| | | | FFRDC Reductions (Section 8024) | | | | | | (-34) | | |
| | | 4 / | | | | | | | | | |
| 02 | 0602751D8Z | | Software Engineering Institute (SEI) Applied Research | | 9,300 | | | | -21 | | 9,27 |
| | | | FY 2019 Appropriated Base | | 9,300 | | | | | | |
| | | | FFRDC Reductions (Section 8024) | | | | | | (-21) | | |
| | | 4 / | Cyberspace Activities FY19 | | | | | | | | |
| Subto | tal Budget Activ | vity 02 | : Applied Research | | 155,723 | | | | -354 | | 155,36 |
| Budge | • | dvanc | ed Technology Development | | | | | | | | |
| 03 | 0603000D8Z | | Joint Munitions Advanced Technology | | 25,598 | | | | -58 | | 25,54 |
| | | | FY 2019 Appropriated Base | | 25,598 | | | | | | |
| | | | FFRDC Reductions (Section 8024) | | | | | | (-58) | | |
| 03 | 0603122D8Z | | Combating Terrorism Technology Support | | 150,271 | | | | 21,050 | | 171,32 |
| | | | FY 2019 Appropriated Base | | 125,271 | | | | () | | |
| | | 1 / | ě – | | | | | | (47,500) | | |
| | | 1 / | 3 | | | | | | (3,000) | | |
| | | 1 / | EOD equipment upgrades and technology enhancements | | | | | | (1,000) | | |
| | | 2 / | , , | | | | | | (-30,000) | | |
| | | | Transfer funding from line 24 OCO (BA03, PE 0603122D8Z: Combating Terrorism Technology Support) | | | | | | (25,000) | | |
| | | | (OCO to Base Transfer) Anti-Tunneling | | | | | | | | |
| | | | FFRDC Reductions (Section 8024) | | | | | | (-450) | | |
| | | | FY 2019 OCO (Title IX) | | 25,000 | | | | (-430) | | |
| | | | Transfer funding to title IV RD,DW line 24 (BA03, PE | | 25,000 | | | | (-25,000) | | |
| | | | 0603122D8Z: Combating Terrorism Technology Support) | | | | | | (-25,000) | | |
| | | | (OCO to Base) for anti-tunneling | | | | | | | | |

(Dollars in Thousands)

Appropriation Account Title: Fiscal Year Program:

Research, Development, Test, and Evaluation, Defense-Wide, 2019/2020 (0400D)

| | | | Line Item | Congre | ase Presented to ss in Printed tification | | Changes Prior to ressional Action | _ | es Reflecting onal Action/Intent | Congression | Base Reflecting onal/Presidential Action |
|----|------------|-----|---|---------------|---|---------------|--------------------------------------|---------------|-------------------------------------|---------------|--|
| | | | a | Quantity b | Amount c | Quantity d | Amount e | Quantity f | Amount g | Quantity h | Amount i |
| 03 | 0603133D8Z | | Foreign Comparative Testing | | 24,532 | | | | -255 | | 24,277 |
| | | | FY 2019 Appropriated Base | | 24,532 | | | | | | |
| | | 1 / | 3 | | | | | | (2,000) | | |
| | | 2 / | - , , | | | | | | (-2,200) | | |
| | | | FFRDC Reductions (Section 8024) | | | | | | (-55) | | |
| 03 | 0603225D8Z | | Joint DoD-DoE Munitions Technology Development | | 18,644 | | | | -42 | | 18,602 |
| | | | FY 2019 Appropriated Base | | 18,644 | | | | | | |
| | | | FFRDC Reductions (Section 8024) | | | | | | (-42) | | |
| 03 | 0603288D8Z | | Analytic Assessments | | 19,472 | | | | -1,042 | | 18,430 |
| | | | FY 2019 Appropriated Base | | 19,472 | | | | | | |
| | | 2 / | · • • • • • • • • • • • • • • • • • • • | | | | | | (-1,000) | | |
| | | | FFRDC Reductions (Section 8024) | | | | | | (-42) | | |
| 03 | 0603289D8Z | | Advanced Innovative Analysis and Concepts | | 37,263 | | | | -85 | | 37,178 |
| | | | FY 2019 Appropriated Base | | 37,263 | | | | | | |
| | | | FFRDC Reductions (Section 8024) | | | | | | (-85) | | |
| 03 | 0603291D8Z | | Advanced Innovative Analysis and Concepts - MHA | | 13,621 | | | | -31 | | 13,590 |
| | | | FY 2019 Appropriated Base | | 13,621 | | | | | | |
| | | | FFRDC Reductions (Section 8024) | | | | | | (-31) | | |
| 03 | 0603375D8Z | | Technology Innovation | | 83,143 | | | | -50,075 | | 33,068 |
| | | | FY 2019 Appropriated Base | | 83,143 | | | | , | | |
| | | 2 / | • | | | | | | (-50,000) | | |
| | | | FFRDC Reductions (Section 8024) | | | | | | (-75) | | |
| 03 | 0603527D8Z | | RETRACT LARCH | | 161,128 | | | | -366 | | 160,762 |
| | | | FY 2019 Appropriated Base | | 161,128 | | | | (000) | | |
| | | | FFRDC Reductions (Section 8024) | | | | | | (-366) | | |
| 03 | 0603618D8Z | | Joint Electronic Advanced Technology | | 12,918 | | | | -29 | | 12,889 |
| | | | FY 2019 Appropriated Base | | 12,918 | | | | (00) | | |
| | | | FFRDC Reductions (Section 8024) | | | | | | (-29) | | |
| 03 | 0603648D8Z | | Joint Capability Technology Demonstrations | | 106,049 | | | | -241 | | 105,808 |
| | | | FY 2019 Appropriated Base | | 106,049 | | | | (044) | | |
| | | | FFRDC Reductions (Section 8024) | | | | | | (-241) | | |
| 03 | 0603662D8Z | | Networked Communications Capabilities | | 12,696 | | | | -29 | | 12,667 |
| | | | FY 2019 Appropriated Base | | 12,696 | | | | (00) | | |
| | | | FFRDC Reductions (Section 8024) | | | | Ī | | (-29) | | |

(Dollars in Thousands)

Appropriation Account Title: Fiscal Year Program:

Research, Development, Test, and Evaluation, Defense-Wide, 2019/2020 (0400D)

| | | | | | | | | 1 | | ı | |
|----|------------|-----|---|---------------|--|---------------|---------------------------------|---------------|-------------------------------------|---------------|--|
| | | | Line Item | Congre | ase Presented to ss in Printed diffication | | hanges Prior to essional Action | _ | es Reflecting onal Action/Intent | Congression | Base Reflecting onal/Presidential Action |
| | | | а | Quantity b | Amount c | Quantity d | Amount e | Quantity f | Amount g | Quantity h | Amount i |
| 03 | 0603680D8Z | | Defense-Wide Manufacturing Science and Technology | | 114,637 | | | | 59,852 | | 174,489 |
| | | | Program FY 2019 Appropriated Base | | • | | | | | | , |
| | | 1 / | Program increase - National security technology accelerator | | 114,637 | | | | (15,000) | | |
| | | 1/ | , ,, | | | | | | (5,000) | | |
| | | 1/ | Program increase - manufacturing innovation institutes | | | | | | (10,250) | | |
| | | 1 / | 5 | | | | | | (30,000) | | |
| | | | FFRDC Reductions (Section 8024) | | | | | | (-398) | | |
| 03 | 0603699D8Z | | Emerging Capabilities Technology Development | | 48,338 | | | | 12,362 | | 60,700 |
| | | | FY 2019 Appropriated Base | | 48,338 | | | | | | |
| | | 1 / | •• • | | , | | | | (7,500) | | |
| | | | concept for air and missile defense | | | | | | , , | | |
| | | 1 / | 3 1 | | | | | | (10,000) | | |
| | | | and sensors | | | | | | | | |
| | | 2 / | , , | | | | | | (-5,000) | | |
| | | | FFRDC Reductions (Section 8024) | | | | | | (-138) | | |
| 03 | 0603716D8Z | | Strategic Environmental Research Program | | 76,514 | | | | -174 | | 76,340 |
| | | | FY 2019 Appropriated Base | | 76,514 | | | | () | | |
| | | | FFRDC Reductions (Section 8024) | | | | | | (-174) | | |
| 03 | 0603727D8Z | | Joint Warfighting Program | | 5,992 | | | | -14 | | 5,978 |
| | | | FY 2019 Appropriated Base | | 5,992 | | | | (44) | | |
| | 0000700007 | | FFRDC Reductions (Section 8024) | | 40.504 | | | | (-14) | | 40.504 |
| 03 | 0603769D8Z | | Distributed Learning Advanced Technology Development | | 13,564 | | | | | | 13,564 |
| 03 | 0604775D8Z | | FY 2019 Appropriated Base Defense Rapid Innovation Program | | 13,564 | | | | | | |
| US | 0004773D02 | | FY 2019 Appropriated Base | | | | | | | | |
| | | 1 / | Program increase | | | | | | (250,000) | | |
| | | 3 / | <u> </u> | | | | | | (-250,000) | | |
| | | 0 / | 0604775D8Z: Defense Rapid Innovation Program) | | | | | | (200,000) | | |
| 03 | 0603781D8Z | | Software Engineering Institute | | 15,050 | | | | -34 | | 15,016 |
| | | | FY 2019 Appropriated Base | | 15,050 | | | | | | • |
| | | | FFRDC Reductions (Section 8024) | | , | | | | (-34) | | |
| | | 4 / | Cyberspace Activities FY19 | | | | | | | | |
| 03 | 0603826D8Z | | Quick Reaction Special Projects | | 69,626 | | | | -10,136 | | 59,490 |
| | | | FY 2019 Appropriated Base | | 69,626 | | | | | | |
| | | 2 / | Prior year carryover | | | | | | (-10,000) | | |
| | | | FFRDC Reductions (Section 8024) | | | | | | (-136) | | |
| 03 | 0603833D8Z | | Engineering Science & Technology | | 19,415 | | | | -44 | | 19,371 |
| | | | FY 2019 Appropriated Base | | 19,415 | | | | | | |
| | | | FFRDC Reductions (Section 8024) | | | | | | (-44) | | |

(Dollars in Thousands)

Appropriation Account Title: Fiscal Year Program:

Research, Development, Test, and Evaluation, Defense-Wide, 2019/2020 (0400D)

| | | | Line Item | Congre | ase Presented to ss in Printed tification | | Changes Prior to ressional Action | | es Reflecting onal Action/Intent | Congression | Base Reflecting onal/Presidential Action |
|------|--------------------|---------|--|----------|---|----------|-----------------------------------|---------------|-------------------------------------|-------------|--|
| | | | а | Quantity | Amount | Quantity | Amount | Quantity f | Amount | Quantity | Amount |
| 03 | 0603924D8Z | | High Energy Laser Advanced Technology Program | b | c 69,533 | d | е | ī | g 4,831 | h | 74,364 |
| 03 | 0003924002 | | FY 2019 Appropriated Base | | 69,533 | | | | 4,031 | | 74,304 |
| | | 1 / | •• • | | 09,555 | | | | (5,000) | | |
| | | . , | FFRDC Reductions (Section 8024) | | | | | | (-169) | | |
| 03 | 0603941D8Z | | Test & Evaluation Science & Technology | | 96,389 | | | | 21,000 | | 117,389 |
| 00 | 0000041202 | | FY 2019 Appropriated Base | | 96,389 | | | | 21,000 | | 117,000 |
| | | 1 / | * * * | | 33,555 | | | | (5,000) | | |
| | | | affordability | | | | | | (0,000) | | |
| | | 1 / | Program increase - advanced technology development | | | | | | (16,000) | | |
| 03 | 0604055D8Z | | Operational Energy Capability Improvement | | 40,582 | | | | 4,896 | | 45,478 |
| | | | FY 2019 Appropriated Base | | 40,582 | | | | | | |
| | | 1 / | Program increase | | | | | | (5,000) | | |
| | | | FFRDC Reductions (Section 8024) | | | | | | (-104) | | |
| 03 | 0303310D8Z | | CWMD Systems | | 26,644 | | | | -61 | | 26,583 |
| | | | FY 2019 Appropriated Base | | 26,644 | | | | | | |
| | | | FFRDC Reductions (Section 8024) | | | | | | (-61) | | |
| Subt | otal Budget Activ | vity 03 | : Advanced Technology Development | | 1,261,619 | | | | 61,275 | | 1,322,894 |
| Budç | jet Activity 04: A | dvanc | ed Component Development and Prototypes | | | | | | | | |
| 04 | 0604775D8Z | | Defense Rapid Innovation Program | | | | | | 249,432 | | 249,432 |
| | | | FY 2019 Appropriated Base | | | | | | | | |
| | | 3 / | 3 | | | | | | (250,000) | | |
| | | | PE 0604775D8Z: Defense Rapid Innovation fund to BA04, | | | | | | | | |
| | | | PE 0604775D8Z: Defense Rapid Innovation Program) | | | | | | (500) | | |
| | | | FFRDC Reductions (Section 8024) | | | | | | (-568) | | |
| 04 | 0603161D8Z | | Nuclear and Conventional Physical Security Equipment RDT&E ADC&P | | 28,140 | | | | -64 | | 28,076 |
| | | | FY 2019 Appropriated Base | | 28,140 | | | | | | |
| | | | FFRDC Reductions (Section 8024) | | 20,140 | | | | (-64) | | |
| 04 | 0603600D8Z | | WALKOFF | | 92,222 | | | | -210 | | 92,012 |
| 04 | 0003000000 | | FY 2019 Appropriated Base | | 92,222 | | | | -210 | | 32,012 |
| | | | FFRDC Reductions (Section 8024) | | 32,222 | | | | (-210) | | |
| 04 | 0603821D8Z | | Acquisition Enterprise Data & Information Services | | 2,506 | | | | -6 | | 2,500 |
| ٠. | , | | FY 2019 Appropriated Base | | 2,506 | | | | | | _,500 |
| | | | FFRDC Reductions (Section 8024) | | _, | | | | (-6) | | |
| 04 | 0603851D8Z | | Environmental Security Technical Certification Program | | 40,016 | | | | 1,909 | | 41,925 |
| | | | FY 2019 Appropriated Base | | 40,016 | | | | ,555 | | , |
| | | | •• • | 1 | -, | | | 1 | | | |
| | | 1 / | Program increase - technology demonstration program | | | | | l | (2,000) | | |

(Dollars in Thousands)

Appropriation Account Title: Fiscal Year Program:

Research, Development, Test, and Evaluation, Defense-Wide, 2019/2020 (0400D)

| | | | Line Item | Congre | ase Presented to ess in Printed etification | | Changes Prior to ressional Action | _ | es Reflecting onal Action/Intent | Congression | Base Reflecting onal/Presidential Action |
|-----|------------|-----|--|----------|---|----------|-----------------------------------|----------|-------------------------------------|-------------|--|
| | | | a | Quantity | Amount | Quantity | Amount | Quantity | Amount | Quantity | Amount |
| 04 | 0603920D8Z | | Humanitarian Demining | b | c 11,347 | d | е | f | g -85 | h | 11,262 |
| 04 | 0603920082 | | 5 | | , | | | | -63 | | 11,202 |
| | | | FY 2019 Appropriated Base FFRDC Reductions (Section 8024) | | 11,347 | | | | (-85) | | |
| 04 | 0603923D8Z | | Coalition Warfare | | 8,528 | | | | (-65) -19 | | 8,509 |
| 04 | 0003923D62 | | | | | | | | -19 | | 6,509 |
| | | | FY 2019 Appropriated Base FFRDC Reductions (Section 8024) | | 8,528 | | | | (-19) | | |
| 04 | 0604016D8Z | | Department of Defense Corrosion Program | | 3,477 | | | | 4,981 | | 8,458 |
| 04 | 0004010002 | | FY 2019 Appropriated Base | | 3,477 3,477 | | | | 4,901 | | 0,430 |
| | | 1 / | ••• | | 3,411 | | | | (5,000) | | |
| | | 1 / | FFRDC Reductions (Section 8024) | | | | | | (-19) | | |
| 04 | 0604132D8Z | | Missile Defeat Project | | 58,607 | | | | -15,099 | | 43,508 |
| 04 | 0004132002 | | FY 2019 Appropriated Base | | 58,607 58,607 | | | | -13,033 | | 43,300 |
| | | 2 / | •• • | | 30,007 | | | | (-15,000) | | |
| | | 2 / | FFRDC Reductions (Section 8024) | | | | | | (-13,000) | | |
| 04 | 0604250D8Z | | Advanced Innovative Technologies | | 1,431,702 | | | | -44,1 63 | | 1,387,539 |
| 04 | 0004230202 | | FY 2019 Appropriated Base | | 1,431,702 | | | | -44,103 | | 1,507,555 |
| | | 1 / | ••• | | 1,431,702 | | | | (25,000) | | |
| | | . , | manufacturing | | | | | | (20,000) | | |
| | | 1 / | • | | | | | | (40,000) | | |
| | | 2 / | | | | | | | (-106,000) | | |
| | | | FFRDC Reductions (Section 8024) | | | | | | (-3,163) | | |
| 04 | 0604532D8Z | | Joint Artificial Intelligence | | | | | | 12,970 | | 12,970 |
| • | | | FY 2019 Appropriated Base | | | | | | , | | , |
| | | 1 / | ••• | | | | | | (13,000) | | |
| | | | FFRDC Reductions (Section 8024) | | | | | | (-30) | | |
| 04 | 0604294D8Z | | Trusted & Assured Microelectronics | | 233,142 | | | | 289,808 | | 522,950 |
| • . | | | FY 2019 Appropriated Base | | 233,142 | | | | | | 0,000 |
| | | 1 / | ••• | | | | | | (281,000) | | |
| | | 1 / | 3 | | | | | | (10,000) | | |
| | | | FFRDC Reductions (Section 8024) | | | | | | (-1,192) | | |
| 04 | 0604331D8Z | | Rapid Prototyping Program | | 99,333 | | | | -226 | | 99,107 |
| | | | FY 2019 Appropriated Base | | 99,333 | | | | | | |
| | | | FFRDC Reductions (Section 8024) | | ,,,,,,, | | | | (-226) | | |
| | | | Department of Defense (DoD) Unmanned System | | | | | | , , | | |
| 04 | 0604400D8Z | | Common Development | | 3,781 | | | | 3,982 | | 7,763 |
| | | | FY 2019 Appropriated Base | | 3,781 | | | | | | |
| | | 1 / | Program increase - unmanned traffic management | | | | | | (4,000) | | |
| | | | FFRDC Reductions (Section 8024) | | | | | | (-18) | | |
| 04 | 0604682D8Z | | Wargaming and Support for Strategic Analysis (SSA) | | 3,768 | | | | -9 | | 3,759 |
| | | | FY 2019 Appropriated Base | | 3,768 | | | | | | , |
| | | | FFRDC Reductions (Section 8024) | | • | | | [| (-9) | | |

(Dollars in Thousands)

Appropriation Account Title: Fiscal Year Program:

Research, Development, Test, and Evaluation, Defense-Wide, 2019/2020 (0400D)

| | | | Line Item | Congre | ase Presented to ess in Printed stification | | Changes Prior to ressional Action | _ | es Reflecting onal Action/Intent | Congression | Base Reflecting onal/Presidential Action |
|-------|--------------------|---------|--|---------------|---|---------------|--------------------------------------|---------------|-------------------------------------|---------------|--|
| | | | а | Quantity b | Amount c | Quantity d | Amount e | Quantity f | Amount q | Quantity h | Amount i |
| 04 | 0303191D8Z | | Joint Electromagnetic Technology (JET) Program FY 2019 Appropriated Base FFRDC Reductions (Section 8024) | | 3,104 3,104 | | | | - 7 (-7) | | 3,097 |
| Subto | otal Budget Activ | ity 04: | Advanced Component Development and Prototypes | | 2,019,673 | | | | 503,194 | | 2,522,867 |
| Budg | et Activity 05: Sy | stem | Development and Demonstration | | | | | | | | |
| 05 | 0604161D8Z | | Nuclear and Conventional Physical Security Equipment RDT&E SDD | | 8,333 | | | | -19 | | 8,314 |
| | | | FY 2019 Appropriated Base | | 8,333 | | | | , , | | |
| | | | FFRDC Reductions (Section 8024) | | | | | | (-19) | | |
| 05 | 0604165D8Z | | Prompt Global Strike Capability Development | | 263,414 | | | | 202,438 | | 465,852 |
| | | 1 / | FY 2019 Appropriated Base Program increase - quiet hypersonics research | | 263,414 | | | | (10,000) | | |
| | | 1/ | Program increase - program acceleration | | | | | | (186,000) | | |
| | | 1/ | | | | | | | (7,500) | | |
| | | . , | FFRDC Reductions (Section 8024) | | | | | | (-1,062) | | |
| 05 | 0604771D8Z | | Joint Tactical Information Distribution System (JTIDS) | | 19,503 | | | | 14,922 | | 34,425 |
| | | | FY 2019 Appropriated Base | | 19,503 | | | | ,•== | | 0.,0 |
| | | 1 / | •• • | | 10,000 | | | | (5,000) | | |
| | | 1 / | Program increase - integrated kinetic and non-kinetic nodal analysis | | | | | | (10,000) | | |
| | | | FFRDC Reductions (Section 8024) | | | | | | (-78) | | |
| 05 | 0605022D8Z | | Defense Exportability Program | | 1,489 | | | | -3 | | 1,486 |
| | | | FY 2019 Appropriated Base | | 1,489 | | | | | | |
| | | | FFRDC Reductions (Section 8024) | | | | | | (-3) | | |
| 05 | 0605027D8Z | | OUSD(C) IT Development Initiatives | | 9,590 | | | | -22 | | 9,568 |
| | | | FY 2019 Appropriated Base | | 9,590 | | | | (-22) | | |
| ΩE | 0005075007 | | FFRDC Reductions (Section 8024) | | 2 405 | | | | , , | | 2.400 |
| 05 | 0605075D8Z | | DCMO Policy and Integration FY 2019 Appropriated Base | | 2,105 2,105 | | | | -5 | | 2,100 |
| | | | FFRDC Reductions (Section 8024) | | 2,103 | | | | (-5) | | |
| 05 | 0605210D8Z | | Defense-Wide Electronic Procurement Capabilities | | 6,374 | | | | -15 | | 6,359 |
| 00 | 000210D0L | | FY 2019 Appropriated Base | | 6,374 | | | | | | 0,000 |
| | | | FFRDC Reductions (Section 8024) | |] | | | | (-15) | | |
| 05 | 0605294D8Z | | Trusted & Assured Microelectronics | | 56,178 | | | | 39,781 | | 95,959 |
| | | | FY 2019 Appropriated Base | | 56,178 | | | |] | | 22,000 |
| | | 1 / | Program increase - next generation microelectronics | | | | | | (40,000) | | |
| | | | FFRDC Reductions (Section 8024) | 1 | | | | | (-219) | | |

(Dollars in Thousands)

Appropriation Account Title: Fiscal Year Program:

2019

DW-68

| Research, | Development, | , lest, and Evaluation | <u>, Defense-Wide,</u> | , 2019/2020 | (<u>0400D</u> | |
|-----------|--------------|------------------------|------------------------|-------------|----------------|--|
| | | | | | | |

| | | | Line Item | Congre | ase Presented to ess in Printed stification | | Changes Prior to ressional Action | | es Reflecting onal Action/Intent | Congression | Base Reflecting onal/Presidential Action |
|---------|-------------------|---------|---|---------------|---|---------------|-----------------------------------|----------|-------------------------------------|---------------|--|
| | | | а | Quantity b | Amount c | Quantity d | Amount e | Quantity | Amount q | Quantity h | Amount |
| 05 | 0305304D8Z | | DoD Enterprise Energy Information Management (EEIM) | | 2,435 | u | | | -6 | | 2,429 |
| | | | FY 2019 Appropriated Base | | 2,435 | | | | | | |
| | | | FFRDC Reductions (Section 8024) | | | | | | (-6) | | |
| 05 | 0305310D8Z | | CWMD Systems: System Development and Demonstration | | 17,048 | | | | -39 | | 17,009 |
| | | | FY 2019 Appropriated Base FFRDC Reductions (Section 8024) | | 17,048 | | | | (-39) | | |
| Subt | otal Budget Activ | vitv 05 | : System Development and Demonstration | | 386,469 | | | | 257,032 | | 643,501 |
| | et Activity 06: M | - | | | | | | | | | |
| о 06 | 0604774D8Z | anaye | Defense Readiness Reporting System (DRRS) | | 6,661 | | | | -54 | | 6,607 |
| | | | FY 2019 Appropriated Base | | 6,661 | | | | | | 5,551 |
| | | | FFRDC Reductions (Section 8024) | | | | | | (-54) | | |
| 06 | 0604875D8Z | | Joint Systems Architecture Development | | 4,088 | | | | -9 | | 4,079 |
| | | | FY 2019 Appropriated Base | | 4,088 | | | | (0) | | |
| | | | FFRDC Reductions (Section 8024) Central Test and Evaluation Investment Development | | | | | | (-9) | | |
| 06 | 0604940D8Z | | (CTEIP) | | 258,796 | | | | 11,217 | | 270,013 |
| | | | FY 2019 Appropriated Base | | 258,796 | | | | | | |
| | | 1 / | Program increase | | | | | | (3,000) | | |
| | | 1 / | 9 | | | | | | (9,300) | | |
| 00 | 0604942D8Z | | FFRDC Reductions (Section 8024) | | 24 250 | | | | (-1,083) | | 24 205 |
| 06 | 0604942D8Z | | Assessments and Evaluations FY 2019 Appropriated Base | | 31,356 31,356 | | | | -71 | | 31,285 |
| | | | FFRDC Reductions (Section 8024) | | 31,330 | | | | (-71) | | |
| 06 | 0605100D8Z | | Joint Mission Environment Test Capability (JMETC) | | 84,184 | | | | 4,000 | | 88,184 |
| | | | FY 2019 Appropriated Base | | 84,184 | | | | | | |
| | | 1 / | 3 | | | | | | (4,000) | | |
| 06 | 0605104D8Z | | Technical Studies, Support and Analysis | | 22,576 | | | | -51 | | 22,525 |
| | | | FY 2019 Appropriated Base FFRDC Reductions (Section 8024) | | 22,576 | | | | (-51) | | |
| 06 | 0605128D8Z | | CLASSIFIED PROGRAM USD(P) | | | | | | 103,000 | | 103,000 |
| • | 0000120202 | | FY 2019 Appropriated Base | | | | | | 100,000 | | 100,000 |
| | | 1 / | Classified adjustment | | | | | | (103,000) | | |
| 06 | 0605142D8Z | | Systems Engineering | | 38,872 | | | | -88 | | 38,784 |
| | | | FY 2019 Appropriated Base | | 38,872 | | | | (00) | | |
| 00 | 0605454507 | | FFRDC Reductions (Section 8024) | | 3 534 | | | | (-88) | | 2 524 |
| 06 | 0605151D8Z | | Studies and Analysis Support - OSD FY 2019 Appropriated Base | | 3,534 3,534 | | | | | | 3,534 |
| 06 | 0605161D8Z | | Nuclear Matters-Physical Security | | 5,050 | | | | -11 | | 5,039 |
| | 2300.0.232 | | FY 2019 Appropriated Base | | 5,050 | | | | | | 2,000 |
| | | | FFRDC Reductions (Section 8024) | | | | | | (-11) | | |

(Dollars in Thousands)

Appropriation Account Title: Fiscal Year Program:

Research, Development, Test, and Evaluation, Defense-Wide, 2019/2020 (0400D)

| | | | Line Item | Congre | ase Presented to ess in Printed stification | | Changes Prior to ressional Action | | es Reflecting onal Action/Intent | Congression | Base Reflecting onal/Presidential Action |
|-------|------------------|---------|--|---------------|---|---------------|-----------------------------------|---------------|-------------------------------------|---------------|--|
| | | | a | Quantity b | Amount c | Quantity d | Amount e | Quantity f | Amount g | Quantity h | Amount i |
| 06 | 0605170D8Z | | Support to Networks and Information Integration FY 2019 Appropriated Base FFRDC Reductions (Section 8024) | | 11,450 11,450 | | | | -26 (-26) | | 11,424 |
| 06 | 0605200D8Z | 1 / | General Support to USD (Intelligence) FY 2019 Appropriated Base | | 1,693 1,693 | | | | 4,000 (4,000) | | 5,693 |
| 06 | 0605790D8Z | | Small Business Innovation Research (SBIR)/ Small Business Technology Transfer FY 2019 Appropriated Base FFRDC Reductions (Section 8024) | | 2,545 2,545 | | | | -6 (-6) | | 2,539 |
| 06 | 0605798D8Z | 1 / | Defense Technology Analysis FY 2019 Appropriated Base | | 24,487 24,487 | | | | 2,938 (3,000) | | 27,425 |
| 06 | 0605804D8Z | | FFRDC Reductions (Section 8024) Development Test and Evaluation FY 2019 Appropriated Base FFRDC Reductions (Section 8024) | | 20,179 20,179 | | | | (-62) -46 (-46) | | 20,133 |
| 06 | 0606100D8Z | | Budget and Program Assessments FY 2019 Appropriated Base FFRDC Reductions (Section 8024) | | 5,768 5,768 | | | | -13 (-13) | | 5,755 |
| 06 | 0606225D8Z | | ODNA Technology and Resource Analysis FY 2019 Appropriated Base FFRDC Reductions (Section 8024) | | 1,030 1,030 | | | | - 2 (-2) | | 1,028 |
| 06 | 0203345D8Z | 1 / | Defense Operations Security Initiative (DOSI) FY 2019 Appropriated Base Program increase - defense operations security initiative | | 3,008 3,008 | | | | 6,977 (7,000) | | 9,985 |
| 06 | 0303260D8Z | | FFRDC Reductions (Section 8024) Defense Military Deception Program Office (DMDPO) FY 2019 Appropriated Base FFRDC Reductions (Section 8024) | | 1,005 1,005 | | | | (-23) -2 (-2) | | 1,003 |
| 06 | 0305245D8Z | 1 / | Intelligence Capabilities and Innovation Investments FY 2019 Appropriated Base | | 109,529 109,529 | | | | 80,000 (80,000) | | 189,529 |
| 06 | 0306310D8Z | 1 / | CWMD Systems: RDT&E Management Support FY 2019 Appropriated Base FFRDC Reductions (Section 8024) | | 1,244 1,244 | | | | (-3) | | 1,241 |
| Subte | otal Budget Acti | vity 06 | : Management Support | | 637,055 | | | | 211,750 | | 848,805 |

(Dollars in Thousands)

Appropriation Account Title: Fiscal Year Program:

Research, Development, Test, and Evaluation, Defense-Wide, 2019/2020 (0400D)

| | | | Line Item | Congre | ase Presented to ss in Printed tification | • • | Changes Prior to ressional Action | _ | es Reflecting onal Action/Intent | Congression | Base Reflecting onal/Presidential Action |
|-------|-------------------|----------|---|---------------|---|---------------|--------------------------------------|---------------|-------------------------------------|---------------|--|
| | | | а | Quantity b | Amount c | Quantity d | Amount e | Quantity f | Amount g | Quantity h | Amount i |
| Budge | et Activity 07: O | peratio | onal System Development | | | | | | | | |
| 07 | 0607210D8Z | | Industrial Base Analysis and Sustainment Support | | 10,376 | | | | 38,389 | | 48,765 |
| | | | FY 2019 Appropriated Base | | 10,376 | | | | | | |
| | | 1 / | 8 | | | | | | (3,500) | | |
| | | 1 / | Program increase - expand manufacturing capability for cold rolled aluminum | | | | | | (10,000) | | |
| | | 1 / | Program increase - large scale classified electron beam welding | | | | | | (15,000) | | |
| | | 1 / | Program increase - risk reduction for tungsten defense products | | | | | | (10,000) | | |
| | | | FFRDC Reductions (Section 8024) | | | | | | (-111) | | |
| 07 | 0607310D8Z | | CWMD Systems: Operational Systems Development | | 5,915 | | | | -13 | | 5,902 |
| | | | FY 2019 Appropriated Base | | 5,915 | | | | | | |
| | | | FFRDC Reductions (Section 8024) | | | | | | (-13) | | |
| 07 | 0303140D8Z | | Information Systems Security Program | | 7,940 | | | | 9,959 | | 17,899 |
| | | | FY 2019 Appropriated Base | | 7,940 | | | | | | |
| | | 1 / | | | | | | | (10,000) | | |
| | | | FFRDC Reductions (Section 8024) | | | | | | (-41) | | |
| | | 4 / | Cyberspace Activities FY19 | | | | | | | | |
| 07 | 0305186D8Z | | Policy R&D Programs | | 6,262 | | | | -72 | | 6,190 |
| | | | FY 2019 Appropriated Base | | 6,262 | | | | | | |
| | | | FFRDC Reductions (Section 8024) | | · | | | | (-72) | | |
| 07 | 0305199D8Z | | Net Centricity | | 16,780 | | | | -38 | | 16,742 |
| | | | FY 2019 Appropriated Base | | 16,780 | | | | | | |
| | | | FFRDC Reductions (Section 8024) | | | | | | (-38) | | |
| 07 | 0305387D8Z | | Homeland Defense Technology Transfer Program | | 2,198 | | | | -1,061 | | 1,137 |
| | | | FY 2019 Appropriated Base | | 2,198 | | | | | | |
| | | 2 / | Prior year carryover | | · | | | | (-1,000) | | |
| | | | FFRDC Reductions (Section 8024) | | | | | | (-61) | | |
| 07 | 0307577D8Z | | Intelligence Mission Data (IMD) | | 6,889 | | | | | | 6,889 |
| | | | FY 2019 Appropriated Base | | 6,889 | | | | | | , |
| Subto | tal Budget Activ | /ity 07: | Operational System Development | | 56,360 | | | | 47,164 | | 103,524 |
| Cukt- | tal Office of the | Ca | town of Defence | † † | 4.075.000 | | | | 4 450 501 | | F 000 /00 |
| Subto | tal Office of the | Secre | lary or Deletise | | 4,675,932 | | | | 1,153,531 | | 5,829,463 |

(Dollars in Thousands)

Appropriation Account Title: Fiscal Year Program:

Research, Development, Test, and Evaluation, Defense-Wide, 2019/2020 (0400D)

| | | | Line Item | Congre | ase Presented to ess in Printed stification | | Changes Prior to ressional Action | | es Reflecting onal Action/Intent | Congression | Base Reflecting onal/Presidential Action |
|--------|--------------------|------------|--|----------|---|---------------|--------------------------------------|---------------|-------------------------------------|---------------|--|
| | | | a | Quantity | Amount c | Quantity d | Amount e | Quantity f | Amount q | Quantity h | Amount i |
| Specia | al Operations Co | omma | nd | | | - | | - | <u>_</u> | | |
| Budge | et Activity 02: Ap | plied | Research | | | | | | | | |
| 02 | 1160401BB | | SOF Technology Development | | 35,921 | | | | | | 35,921 |
| | | | FY 2019 Appropriated Base | | 35,921 | | | | | | |
| Subto | tal Budget Activ | ity 02 | : Applied Research | | 35,921 | | | | | | 35,921 |
| Budge | et Activity 03: Ac | dvanc | ed Technology Development | | | | | | | | |
| 03 | 1160402BB | | SOF Advanced Technology Development | | 79,380 | | | | | | 79,380 |
| | | | FY 2019 Appropriated Base | | 79,380 | | | | | | |
| Subto | tal Budget Activ | ity 03 | : Advanced Technology Development | | 79,380 | | | | | | 79,380 |
| Budge | et Activity 07: Op | peratio | onal System Development | | | | | | | | |
| 07 | 0305208BB | | Distributed Common Ground/Surface Systems | | 6,286 | | | | | | 6,286 |
| | | | FY 2019 Appropriated Base | | 6,286 | | | | | | |
| 07 | 1105219BB | | MQ-9 UAV | | 18,403 | | | | | | 18,403 |
| | | | FY 2019 Appropriated Base | | 18,403 | | | | | | |
| 07 | 1160403BB | | Aviation Systems | | 184,993 | | | | -9,131 | | 175,862 |
| | | | FY 2019 Appropriated Base | | 184,993 | | | | (0.000) | | |
| | | 1 / | 3 | | | | | | (3,000) | | |
| | | 2 / | 3 | | | | | | (-7,000) | | |
| | | 2 / 2 / | 3 -, | | | | | | (-3,879) | | |
| 07 | 1160405BB | 2 / | Insufficient budget justification - EC-130J risk reduction Intelligence Systems Development | | 10,625 | | | | (-1,252) | | 10,625 |
| 01 | 110040300 | | FY 2019 Appropriated Base | | 10,625 | | | | | | 10,023 |
| 07 | 1160408BB | | Operational Enhancements | | 105,939 | | | | -3,000 | | 102,939 |
| 01 | 110040000 | | FY 2019 Appropriated Base | | 102,307 | | | | -3,000 | | 102,333 |
| | | 2 / | •• • | | .02,001 | | | | (-3,000) | | |
| | | | FY 2019 OCO (Title IX) | | 3,632 | | | | (=,===) | | |
| 07 | 1160431BB | | Warrior Systems | | 57,982 | | | | 16,600 | | 74,582 |
| | | | FY 2019 Appropriated Base | | 46,942 | | | | , | | , |
| | | 1 / | •• • | | | | | | (6,000) | | |
| | | | generation loudspeaker | | | | | | | | |
| | | 1 / | , , | | | | | | (1,500) | | |
| | | 1 / | The second secon | | | | | | (15,000) | | |
| | | 2 / | | | | | | | (-4,000) | | |
| | | 2 / | 3 | | | | | | (-1,900) | | |
| | 1160432BB | | FY 2019 OCO (Title IX) | | 11,040 | | | | | | |
| 07 | | | Special Programs | | 2,479 | | | | | | 2,479 |

(Dollars in Thousands)

Appropriation Account Title: Fiscal Year Program:

Research, Development, Test, and Evaluation, Defense-Wide, 2019/2020 (0400D)

| | | Line Item | Congre | ase Presented to ss in Printed tification | | changes Prior to ressional Action | | es Reflecting onal Action/Intent | Congressio | Base Reflecting onal/Presidential Action |
|-------------|------------------------------------|---|---------------|---|---------------|-----------------------------------|---------------|-------------------------------------|---------------|--|
| | | a | Quantity b | Amount c | Quantity d | Amount e | Quantity f | Amount g | Quantity h | Amount i |
| 07 | 1160434BB | Unmanned ISR FY 2019 Appropriated Base 1 / Program increase - UAS anti-icing FY 2019 OCO (Title IX) | | 38,970 27,270 11,700 | | - | | 6,000 (6,000) | | 44,970 |
| 07 | 1160480BB | SOF Tactical Vehicles FY 2019 Appropriated Base FY 2019 OCO (Title IX) | | 1,846 1,121 725 | | | | | | 1,846 |
| 07 | 1160483BB | Maritime Systems FY 2019 Appropriated Base | | 42,471 42,471 | | | | | | 42,471 |
| 07 | 1160489BB | Global Video Surveillance Activities FY 2019 Appropriated Base | | 4,780 4,780 | | | | | | 4,780 |
| 07 | 1160490BB | Operational Enhancements Intelligence FY 2019 Appropriated Base | | 12,176 12,176 | | | | | | 12,176 |
| Subto | tal Budget Activity | 07: Operational System Development | | 486,950 | | | | 10,469 | | 497,419 |
| Subto | tal Special Operati | ions Command | | 602,251 | | | | 10,469 | | 612,720 |
| | oint Staff et Activity 04: Adva | anced Component Development and Prototypes | | | | | | | | |
| 04 | 0604826J | Joint C5 Capability Development, Integration and interoperability Assessments FY 2019 Appropriated Base | | 22,435 22,435 | | | | | | 22,435 |
| Subto | tal Budget Activity | 04: Advanced Component Development and Prototypes | | 22,435 | | | | | | 22,435 |
| Budge 06 | et Activity 06: Mana 0605126J | Joint Integrated Air and Missile Defense Organization (JIAMDO) | | 52,565 | | | | | | 52,565 |
| 06 | 0204571J | FY 2019 Appropriated Base Joint Staff Analytical Support FY 2019 Appropriated Base 1 / Program increase - enhanced wargaming capability | | 52,565 6,658 6,658 | | | | 10,000 (10,000) | | 16,658 |
| 06 | 0303166J | Support to Information Operations (IO) Capabilities FY 2019 Appropriated Base 4 / Cyberspace Activities FY19 | | 652 652 | | | | (10,000) | | 652 |
| 06 | 0804768J | COCOM Exercise Engagement and Training Transformation (CE2T2) - non-MHA FY 2019 Appropriated Base FFRDC Reductions (Section 8024) | | 42,940 42,940 | | | | -287 (-287) | | 42,653 |
| 0 | tal Budget Activity | 06: Management Support | | 102,815 | | | | 9,713 | | 112,528 |

(Dollars in Thousands)

Appropriation Account Title: Fiscal Year Program:

Research, Development, Test, and Evaluation, Defense-Wide, 2019/2020 (0400D)

| | Line Item | Congre | ase Presented to ss in Printed tification | | Changes Prior to ressional Action | | es Reflecting onal Action/Intent | Congression | Base Reflecting onal/Presidential Action |
|---|--|---------------|---|---------------|-----------------------------------|---------------|-------------------------------------|---------------|--|
| | a | Quantity b | Amount c | Quantity d | Amount e | Quantity f | Amount a | Quantity h | Amount i |
| Budget Activity 07: Operati 07 0208043J | ional System Development Planning and Decision Aid System (PDAS) | | 3,037 | | | · | 3 | | 3,037 |
| | FY 2019 Appropriated Base | | 3,037 | | | | | | |
| Subtotal Budget Activity 07 | 7: Operational System Development | | 3,037 | | | | | | 3,037 |
| Subtotal The Joint Staff | | | 128,287 | | | | 9,713 | | 138,000 |
| Washington Headquarters | | | | | | | | | |
| 03 0603342D8W | ced Technology Development Defense Innovation Unit Experimental (DIUx) FY 2019 Appropriated Base | | 29,364 29,364 | | | | -166 | | 29,198 |
| | FFRDC Reductions (Section 8024) | | -, | | | | (-166) | | |
| Subtotal Budget Activity 03 | 3: Advanced Technology Development | | 29,364 | | | | -166 | | 29,198 |
| Budget Activity 06: Manage 06 0606589D8W | ement Support Defense Digital Service (DDS) Development Support FY 2019 Appropriated Base | | 1,000 1,000 | | | | | | 1,000 |
| Subtotal Budget Activity 06 | 6: Management Support | | 1,000 | | | | | | 1,000 |
| Subtotal Washington Head | quarters Services | | 30,364 | | | | -166 | | 30,198 |
| Grand Total Research, Dev | relopment, Test, and Evaluation, Defense-Wide, 2019/2020 | | 22,517,097 | | | | 1,544,865 | | 24,061,962 |
| | Financing | | | | | | | | |
| | ROPRIATION, P.L. 115-245 (Base) ROPRIATION, P.L. 115-245 (OCO) | | 22,016,553 500,544 | | | | 1,675,283 -97,500 | | 23,691,836 403,044 |
| | DC Reductions (Section 8024) (Base) DC Reductions, (Section 8024) (OCO) | | | | | | -32,388 -530 | | |
| | total General Provision Reductions | | | | | | | | -32,918 |
| | TOTAL FINANCING - FY 2019 PROGRAM | | 22,517,097 | | | | 1,544,865 | | 24,061,962 |

Base for Reprogramming Actions (Dollars in Thousands) Appropriation Account Title: Fiscal Year Program: Research, Development, Test, and Evaluation, Defense-Wide, 2019/2020 (0400D) 2019 Program Base Presented to Program Base Reflecting Approved Changes Prior to Changes Reflecting Line Item **Congress in Printed** Congressional/Presidential **Final Congressional Action Congressional Action/Intent** Justification Action Quantity Quantity Amount Amount Quantity Amount Quantity Amount а b d Footnotes: 1 / One of the congressional reports specifically provided funds for this item using the phrases "only for" or "only to," or the item appears in one of the project level tables. Congressional prior approval is required before decreasing funds on this program. 2 / This effort was specifically reduced by one or more of the congressional committees. Below Threshold Reprogramming (BTR) authority cannot be used to restore specific congressional reductions. 3 / This item reflects an adjustment to realign a congressionally modified item, Realignment for proper execution from Budget Activity (BA) 03 (PE 0604775D8Z: Defense Rapid Innovation Fund) to BA 04 (PE 0604775D8Z: Defense Rapid Innovation Program). The adjustment does not change the purpose for which the funds were appropriated. Funding was specifically appropriated "only for" the cyberspace activities program as defined by the PPAs that comprise the classified cyberspace activities information technology investment budget request for FY 2019. Prior approval reprogramming is required for all transfers or realignments of appropriated funds out of a PPA supporting the cyberspace

activities" program that are funded in the same appropriation. The BTR limitations applicable to the appropriation apply.

activities program into any other PPA. Below Threshold Reprogramming (BTR) authority may be used only when funding is realigned among PPAs within the "cyberspace

(Dollars in Thousands)

Appropriation Account Title: Fiscal Year Program:

Operational Test and Evaluation, Defense, 2019/2020 (0460D)

2019

| Line Item | Program Base Presented to Congress in Printed Justification | | Approved Changes Prior to Final Congressional Action | | Changes Reflecting Congressional Action/Intent | | Program Base Reflecting Congressional/Presidential Action | |
|--|---|------------------|--|-------------|---|-----------------------------------|---|---------|
| a | Quantity b | Amount c | Quantity d | Amount e | Quantity | Amount a | Quantity | Amount |
| Budget Activity 06: Management Support | | ŭ | <u> </u> | Č | | 9 | | • |
| 06 0605118OTE Operational Test and Evaluation FY 2019 Appropriated Base | | 85,685 85,685 | | | | | | 85,685 |
| 06 0605131OTE Live Fire Test and Evaluation FY 2019 Appropriated Base | | 64,332 64,332 | | | | | | 64,332 |
| 06 0605814OTE Operational Test Activities and Analyses FY 2019 Appropriated Base | | 70,992 70,992 | | | | 155,992 | | 226,984 |
| 1 / Program increase for T&E infrastructure 1 / Advanced satellite navigation receiver FFRDC Reductions (Section 8024) | | | | | | (150,000) (10,000) (-4,008) | | |
| Subtotal Budget Activity 06: Management Support | | 221,009 | | | | 155,992 | | 377,001 |
| Grand Total Operational Test and Evaluation, Defense, 2019/2020 | | 221,009 | | | | 155,992 | | 377,001 |
| Financing | | | | | | | | |
| APPROPRIATION, P.L. 115-245 (Base) | | 221,009 | | | | 160,000 | | 381,009 |
| FFRDC Reductions (Section 8024) | | | | | | -4,008 | | |
| Subtotal General Provision Reductions | | | | | | | | -4,008 |
| TOTAL FINANCING - FY 2019 PROGRAM | | 221,009 | | | | 155,992 | | 377,001 |

Footnotes:

1 / One of the congressional reports specifically provided funds for this item using the phrases "only for" or "only to," or the item appears in one of the project level tables. Congressional prior approval is required before decreasing funds on this program.

For Research, Development, Test, and Evaluation, the Below Threshold Reprogramming limitation is \$10 million or 20%, whichever is less, for each budget line item.

