## **Department of Defense**

### Fiscal Year (FY) 2019 Budget Estimates

**Military Construction** 

**Family Housing** 

**Defense-Wide** 



**Justification Data Submitted to Congress** 

February 2018

#### FY 2019 Budget Estimates Military Construction, Defense-Wide Table of Contents

	Page No.
State List	ii
Budget Appendix	vii
Special Program Considerations	viii
Agency/Activity Summary	X
Agencies – Inside And Outside U.S.	
Defense Health Agency	1
<b>Defense Logistics Agency</b>	19
<b>DoD Dependents Education Activity</b>	73
Missile Defense Agency	99
National Geospatial-Intelligence Agency	109
National Security Agency	121
U.S. Special Operations Command	134
Washington Headquarters Services	203
<b>Energy Resilience and Conservation Investment Program</b>	214
Secretary of Defense Contingency Construction	215
<b>Unspecified Minor Construction</b>	217
Planning and Design	219
FYDP	221
Overseas Contingency Operations (OCO)/European	229

Preparation of the Defense-Wide budget, excluding revolving funds, cost the Department of Defense a total of approximately \$1,150,000 in FY 2018.

State/Installation/Project	Authorization <u>Request</u>	Approp. <u>Request</u>	New/ Current <u>Mission</u>	Page <u>No.</u>
Alaska Defense Logistics Agency Joint Base Elmendorf-Richardson Operations Facility Replacement	14,000	14,000	C	22
Missile Defense Agency Clear Air Force Station Long Range Discrimination Radar System Complex Phase 2	174,000	174,000	N	101
Fort Greely Missile Field #1 Expansion	8,000	8,000	С	106
Arkansas Defense Logistics Agency Little Rock Air Force Base Hydrant Fuel System Alterations	14,000	14,000	C	26
California Defense Logistics Agency Defense Distribution Depot-Tracy Main Access Control Point Upgrades	18,800	18,800	C	31
U.S. Special Operations Command Camp Pendleton SOF EOD Facility – West SOF Human Performance Training Center	3,547 9,049	3,547 9,049	C C	137 141
Coronado SOF ATC Applied Instruction Facility SOF ATC Training Facility SOF Close Quarters Combat Facility SOF NSWG-1 Operations Support Facility	14,819 18,329 12,768 25,172	14,819 18,329 12,768 25,172	C C C	145 148 151 154
Colorado U.S. Special Operations Command Fort Carson				
SOF Human Performance Training Center SOF Mountaineering Facility	15,297 9,000	15,297 9,000	C C	158 161

State/Installation/Project	Authorization <u>Request</u>	Approp. <u>Request</u>	New/ Current <u>Mission</u>	Page <u>No.</u>
Kentucky DoD Education Activity Fort Campbell				
Fort Campbell Middle School	62,634	62,634	C	75
U.S. Special Operations Command Fort Campbell SOF Air/Ground Integration Urban Live				
Fire Range	9,091	9,091	C	165
SOF Logistics Support Operations Facility	5,435	5,435	C	167
SOF Multi-Use Helicopter Training Facility	5,138	5,138	C	170
Maine Defense Logistics Agency Kittery				
Consolidated Warehouse Replacement	11,600	11,600	С	35
Maryland National Security Agency Fort Meade				
Mission Support Operations Warehouse	30,000	30,000	C	132
NSAW Recapitalize Building #2 Increment 4	-	218,000	C	123
NSAW Recapitalize Building #3 Increment 1	775,000	99,000	C	129
Missouri National Geospatial-Intelligence Agency St. Louis Next NGA West (N2W) Complex Phase 1				
Increment 2 Next NGA West (N2W) Complex Phase 2	-	213,600	C	111
Increment 1	447,800	110,000	C	116
New Jersey Defense Logistics Agency Joint Base McGuire-Dix-Lakehurst Hot Cargo Hydrant System Replacement	10,200	10,200	C	39
	10,200	10,200	C	39
North Carolina Defense Health Agency New River				
Ambulatory Care Center/Dental Clinic Replacement	32,580	32,580	C	3

State/Installation/Project	Authorization <u>Request</u>	Approp. <u>Request</u>	New/ Current <u>Mission</u>	Page <u>No.</u>
U.S. Special Operations Command				
Fort Bragg SOF Replace Training Maze and Tower	12,109	12,109	C	174
SOF SERE Resistance Training Laboratory Complex	20,257	20,257	C	177
Oklahoma Defense Logistics Agency McAlester				
Bulk Diesel System Replacement	7,000	7,000	C	42
Texas Defense Logistics Agency Joint Base San Antonio Energy Aerospace Operations Facility	10,200	10,200	C	50
Energy rerospace Operations racinty	10,200	10,200	C	30
Red River Army Depot General Purpose Warehouse	71,500	71,500	C	46
Virginia Defense Logistics Agency Joint Base Langley-Eustis Fuel Facilities Replacement Ground Vehicle Fueling Facility Replacement	6,900 5,800	6,900 5,800	C C	54 57
U.S. Special Operations Command	3,000	3,000	C	37
Dam Neck SOF Magazines	8,959	8,959	C	181
Fort A.P. Hill Training Campus	11,734	11,734	С	185
Fort Belvoir Human Performance Training Center	6,127	6,127	C	189
Humphreys Engineer Center Maintenance and Supply Facility	20,257	20,257	C	193
Washington Headquarters Services Pentagon				
Exterior Infrastructure and Security Improvements	s 23,650	23,650	C	211
North Village Vehicle Access Control Point And Fencing	12,200	12,200	C	206

State/Installation/Project	Authorization Request	Approp. <u>Request</u>	New/ Current <u>Mission</u>	Page <u>No.</u>
Washington Defense Logistics Agency				
Joint Base Lewis-McChord Refueling Facility	26,200	26,200	C	61
CONUS Classified U.S, Special Operations Command				
Classified Location Battalion Complex Phase 2	49,222	49,222	С	196
Belgium				
DoD Education Activity Chievres Air Base Europe West District Superintendent's Office	14,305	14,305	С	87
Germany	11,505	11,505	C	07
Defense Health Agency Rhine Ordnance Barracks		210.500	C	11
Medical Center Replacement Increment 8  DoD Education Activity	-	319,589	С	11
Kaiserslautern Air Base Kaiserslautern Middle School	99,955	99,955	С	83
Weisbaden Clay Kaserne Elementary School	56,048	56,048	С	79
U.S. Special Operations Command	30,046	30,046	C	19
Baumholder SOF Joint Parachute Rigging Facility	11,504	11,504	N	200
Cuba Defense Health Agency				
Guantanamo Bay Working Dog Treatment Facility Replacement	9,080	9,080	С	7
Japan Defense Logistics Agency				
Iwakuni Fuel Pier	33,200	33,200	С	70
Kadena Air Base	21 400	21 400	C	66
Truck Unload Facilities	21,400	21,400	С	66

State/Installation/Project	Authorization <u>Request</u>	Approp. <u>Request</u>	New/ Current <u>Mission</u>	Page <u>No.</u>
DoD Education Activity				
Camp McTureous Bechtel Elementary School	94,851	94,851	С	91
Beenter Elementary School	94,031	74,031	C	71
Yokosuka				
Kinnick High School	170,386	170,386	C	95
•				
United Kingdom				
Defense Health Agency				
RAF Croughton Ambulatory Care Center Addition/Alteration	10,000	10,000	С	17
Amountory Care Center Addition/Anteration	10,000	10,000	C	17
Defense Level Activities/Worldwide Unspecifie	d			
Energy Resilience and Conservation				
Investment Program	150,000	150,000	C	214
Contingency Construction	-	10,000	С	215
<b>Unspecified Minor Construction</b>			C	217
Defense Health Agency	-	5,000		
Defense Logistics Agency	-	17,366		
Missile Defense Agency	-	10,000		
U.S. Special Operations Command Joint Chiefs of Staff	-	13,642		
Defense Level Activities	-	12,479 3,000		
Total Minor Construction	-	<b>61,487</b>		
Total Willor Constituction	_	01,407		
Planning and Design			C	219
Defense Health Agency	-	55,699		
Defense Information Systems Agency	-	496		
Defense Logistics Agency	-	42,705		
Missile Defense Agency	-	14,184		
U.S. Special Operations Command	-	55,925		
Washington Headquarters Services	-	2,036		
Defense Level Activities	-	14,300		
ERCIP Design	-	10,000		
Total Planning and Design	-	195,345		
<b>Total Military Construction, Defense-Wide</b>	2,689,103	2,693,324		

### FY 2019 BUDGET ESTIMATES Military Construction, Defense-Wide

(Including Transfer of Funds)

For acquisition, construction, installation, and equipment of temporary or permanent public works, installations, facilities, and real property for activities and agencies of the Department of Defense (other than the military departments), as currently authorized by law, \$2,693,324,000 to remain available until September 30, 2023: *Provided*, That such amounts of this appropriation as may be determined by the Secretary of Defense available for military construction or family housing as he may designate, to be merged with and to be available for the same purposes, and for the same time period, as the appropriation or fund to which transferred: *Provided further*, That of the amount appropriated, not to exceed \$195,345,000 shall be available for study, planning, design, architect and engineer services, as authorized by law, unless the Secretary of Defense determines that additional obligations are necessary for such purposes and notifies the Committees on Appropriations of both Houses of Congress of his determination and the reason therefore.

#### FY 2019 Budget Estimates Military Construction, Defense-Wide Special Program Considerations

#### **POLLUTION ABATEMENT**

The military construction projects proposed in this program will be designed to meet environmental standards. Military construction projects proposed primarily for abatement of existing pollution problems at installation have been reviewed to ensure that corrective design is accomplished in accordance with specific standards and criteria.

#### **ENERGY CONSERVATION**

DOD represents three-fourths of federal energy use. Energy Resilience and Conservation Investment Program (ERCIP) projects improve the energy resilience and energy and water efficiency at DOD installations, and consistently produce average savings of more than two dollars for every dollar invested. The ERCIP is a well-managed program with clear, realistic and attainable goals.

The Administration continues to fund this program at \$150 million in FY 2019. The Administration will ensure that the program produces high returns on this investment and develops new performance metrics.

In general, the ERCIP program funds projects that would not necessarily be candidates for other types of funding, like O&M or third-party financing. In addition, in order to support the Department's strategic energy goals, the ERCIP uses several project selection criteria, including:

- Impact to energy resilience improvement and its contribution to mission assurance at an installation;
- Service priority;
- Integration of distributed generation or storage to improve energy resilience;
- Inclusion in installation, region, department or component energy plan;
- Savings-to-Investment Ratio (SIR) and Simple Payback;
- Impact to the energy consumption at an individual installation;
- Implementation of technologies validated in a test bed demonstration program;

The ERCIP funds projects that save energy, reduce DOD's energy costs, improve energy resilience and contribute to mission assurance. The program supports construction of new, high-efficiency energy systems and the improvement and modernization of existing systems. Projects are designed to provide maximum energy benefit to the installation through minimizing energy consumption and improving energy resilience. An exhibit is included in this justification material which details energy consumption and the Department's progress towards meeting energy consumption goals set forth by the President.

#### FLOODPLAIN MANAGEMENT AND WETLANDS PROTECTION

Proposed land acquisitions, disposals, and installation construction projects have been planned to allow the proper management of flood plains and the protection of wetlands by avoiding long-and short-term adverse impacts, reducing the risk of flood losses, and minimizing the loss or degradation of wetlands. Project planning is in accordance with the requirements of Executive Order Nos. 11988, Floodplain Management, and 11990, Protection of Wetlands, and the Floodplain Management Guidelines of the U.S. Water Resources Council. Projects have been sited to avoid or reduce the risk of flood loss, minimize the impact of floods on human safety, health and welfare, preserve and enhance the natural and beneficial values of wetlands and minimize the destruction, loss or degradation of wetlands.

### DESIGN FOR ACCESSIBILITY OF PHYSICALLY HANDICAPPED PERSONNEL

In accordance with Public Law 90480 and the Americans with Disabilities Act Accessibility Guidelines, provisions for physically handicapped personnel will be provided for, where appropriate, in the design of facilities included in this program.

#### PLANNING IN THE NATIONAL CAPITAL REGION

Projects located in the National Capital Region are submitted to the National Capital Planning Commission for budgetary review and comment as part of the Commission's annual review of the Future Years Defense Plan (FYDP). Construction projects within the District of Columbia with the exception of the Bolling/Anacostia area are submitted to the commission for approval prior to the start of construction.

#### **ENVIRONMENTAL PROTECTION**

In accordance with Section 102(2)(c) of the National Environmental Policy Act of 1969 (P.L. 91-190), the environmental impact analysis process has been completed or is actively underway for all projects in the Military Construction Program.

#### FY 2019 Base Budget Estimates Military Construction, Defense-Wide Agency Summary (\$000)

	<b>Authorization</b>	<b>Appropriations</b>
Defense Health Agency	51,660	371,249
Defense Logistics Agency	250,800	250,800
<b>DoD Dependents Education Activity</b>	498,179	498,179
Missile Defense Agency	182,000	182,000
National Geospatial-Intelligence Agency	447,800	323,600
National Security Agency	805,000	347,000
U.S. Special Operations Command	267,814	267,814
Washington Headquarters Services	35,850	35,850
<b>Energy Resilience and Conservation Invest Prog</b>	150,000	150,000
<b>Contingency Construction</b>	, -	10,000
Minor Construction	_	61,487
Planning and Design		<u>195,345</u>
TOTAL	2,689,103	2,693,324

# Defense Health Agency FY 2019 Military Construction, Defense-Wide (\$ in Thousands)

State/Installation/Project	Authorization <u>Request</u>	Approp. <u>Request</u>	New/ Current <u>Mission</u>	Page <u>No.</u>
North Carolina MCAS New River Ambulatory Care Center/ Dental Clinic Replacement	32,580	32,580	C	3
Cuba NS Guantanamo Bay Working Dog Treatment Facility Replacement	9,080	9,080	C	7
Germany Rhine Ordnance Barracks Medical Center Replacement, Increment 8	-	319,589	С	11
United Kingdom RAF Croughton Ambulatory Care Center Addition/Alteration	10,000	10,000	C	17
Total	51,660	371,249		

1. COMPONENT	FY 20	19 MILITARY	CONSTR	UCTION	PROGR	AM	2. DATE	FEB 2018	
DEF (DHA)									
3. INSTALLATION AND LOCATION MCAS New River.  4. COMMAND							5. AREA C		ΓΙΟΝ
North Carolina Commandant of the Marine Corps								0.97	
	1								
6. PERSONNEL STRENGTH:		IANENT	OFFICER	STUDENTS			SUPPORTE		TOTAL
		LIST CIVIL 7,258 3,634	OFFICER 1,133	ENLIST 45,240	CIVIL 45	OFFICER 0	ENLIST 0	CIVIL 61,454	TOTAL 125,585
		3,631	1,138	44,451	40	0	0	61,454	153,620
			IVENTORY I	DATA (\$000)					
A. TOTAL AREA	*	22 Acres							
B. INVENTORY TOTAL AS C					12,738,15				
C. AUTHORIZATION NOT Y						0			
D. AUTHORIZATION REQUE	ESTED IN THIS	PROGRAM			32,58	30			
E. AUTHORIZATION INCLUI	DED IN FOLLO	OWING PROGRAM	1			0			
F. PLANNED IN NEXT THRE	E YEARS					0			
G. REMAINING DEFICIENCY	Y					0			
H. GRAND TOTAL					12,770,73	37			
8. PROJECTS REQUESTED II	N THIS PROGE	RAM:							
CATEGORY PROJECT CODE NUMBER		PROJECT TITLE		SCOPE		OST 6000)	DESIGN START		ESIGN MPLETE
550 89838		ory Care Center/ Der	ntal Clinic	43,986 SF	32	2,580	06 / 2017	10	/ 2018
	Replacem	ient							
9. FUTURE PROJECTS:									
CATEGORY CODE		PROJECT	TITLE				SCOPE		COST \$000)
A. INCLUDED I	N THE FOLLO	WING PROGRAM	(FY 2020): N	one					0
B. PLANNED NE	EXT THREE PR	ROGRAM YEARS	(FY 2021– 202	23): None					0
C. R&M UNFUN	IDED REQUIRI	EMENT:						2	03,478
10. MISSION OR MAJOR FUN	CTION:								
MCB Camp Lejeune (New garrison support, mobilization)									
and security, medical and							es meruam,	g nousing	, saicty
11. OUTSTANDING POLLUT	TON AND SAF	ETY DEFICIENCIE	ES:						
A. AIR POLLUTION									0
B. WATER POLLUTION									0
C. OCCUPATIONAL SAFE	ETV AND UE A	I TH							0
C. OCCUPATIONAL SAFE	LII AND DEA	гіп							U

1. Component DEF (DHA)	FY 2019 MILITARY CO	NST	RUCTION PI	ROJECT DA		1. Date FEB 2018
3. Installation and Locat	tion/UIC:		4. Project Title	e:		
Marine Corps Air Station (MCAS) New River, North Carolina  Ambulatory Care Center / Denta Replacement					r / Dental C	linic
5. Program Element	6. Category Code	7. P	roject Number	8. Proj	ect Cost (\$0	000)
87717DHA	55010		89838		32,5	80
	9. COST	EST	IMATES			
	Item		U/M	Quantity	Unit Cost	Cost (\$000)
SDD, EPAct, Renewabl SUPPORTING FACILI Electrical Service Water, Sewer, Gas Parking/Paving, Walks, Storm Drainage Site Imp (970) Demo ( Information Systems Antiterrorism/Force Pro Special Foundations EISA 2007 Section 438	CODE 55010 CODE 54010 In/Force Protection Measures In Energy ITIES  Curbs And Gutters  (840)		SF SF LS	34,900 9,086         	364 637        	19,539 (12,704) (5,788) (550) (497) 9,816 (847) (224) (1,487) (1,190) (1,810) (169) (474) (1,820) (698) (1,097)
ESTIMATED CONTRACONTINGENCY PERCONTINGENCY PERCONTRACO	CENT (5.00%) ECTION & OVERHEAD (5.70° OT ROUNDED) HER APPROPRIATIONS	%)				29,355 1,468 30,823 1,757 32,580 32,580 (6,840)

Construct an Ambulatory Care Clinic to incorporate the Marine Centered Medical Home concept for Marine Active Duty personnel at MCAS New River. Supporting facilities include utilities, site improvements, facility special foundations, parking, antiterrorism force protection measures, demolition, and environmental protection measures. Existing building AS100 will be demolished. The project will be designed in accordance with Unified Facilities Criteria (UFC) 4-510-01 Design: Military Medical Facilities, UFC 1-200-01 General Building Requirements, UFC 1-200-02 High Performance and Sustainable Building Requirements, UFC 4-010-01 DoD Minimum Antiterrorism Standards for Buildings, barrier free design in accordance with Architectural Barriers Act (ABA) Accessibility Standard and DEPSECDEF Memorandum "Access for People with Disabilities" dated 10/31/2008, and MHS World Class principles per World Class Checklist Requirements. Operations and Maintenance Manuals, Enhanced Commissioning, and Comprehensive Interior Design will be provided.

11.	REQ:	ADQT:	SUBSTD:
	CATCODE: $55010 = 34,900 \text{ SF}$	0	19,125 SF
	CATCODE: 54010 = 9,086 SF	0	7,730 SF

1. Component DEF (DHA)	FY 2019 MILITARY CONSTRUCTION PROJECT DATA				1. Date FEB 2018	
3. Installation and Location/UIC: 4. Project Title:						
Marine Corps Air Station (MCAS) New River, North Carolina  Ambulatory Care Center / Dent Replacement				re Center / Dental	Clinic	
5. Program Element		6. Category Code	7. F	Project Number	\$000)	
87717DHA		55010		89838		580

#### PROJECT:

Construct a consolidated Ambulatory Care Center in compliance with the Marine Centered Medical Home (MCMH) concept. (CURRENT MISSION)

#### REQUIREMENT:

The relocation of 2 additional MV-22 squadrons results in an increase of approximately 1,500 personnel. The existing clinic is undersized to meet this increased demand. This project corrects a sub-standard environment of care for garrisoned USMC forces healthcare delivery in decentralized, substandard Battalion Aid Stations (BAS) and Regimental Aid Stations (RAS) currently scattered across the installation as well as the functionally inefficient existing clinic. This project will enable the implementation of the MCMH concept to improve health outcomes, increase the readiness posture of the force, and enhance patient satisfaction.

#### **CURRENT SITUATION:**

A majority of Active Duty personnel at MCAS New River currently receive primary health care from battalion and regimental providers in makeshift spaces located within non-healthcare facilities. These battalion and regimental aid stations often lack basic healthcare facility requirements such as sinks, proper ventilation, and exam rooms with doors. The lack of these features can result in increased infection risk and patient privacy concerns. These Active Duty forces do not have access to an appropriate environment of care. These aid stations do not meet Joint Commission accreditation standards.

#### IMPACT IF NOT PROVIDED:

Required garrison medical and dental services for Marine Corps personnel will continue to be provided in substandard, inefficient and decentralized facilities such as the small BAS and RAS spaces which do not meet The Joint Commission accreditation standards. Failure to adequately implement MCMH will result in compromised readiness, uncoordinated care delivery, and inefficient use of healthcare resources.

#### JOINT USE CERTIFICATION:

The Director, Defense Health Agency, Facilities Division has reviewed this project for joint use potential. Joint use construction is recommended.

#### 12. Supplemental Data

#### A. Estimated Execution Data

(1) Acquisition Strategy: Design Bid Build (2) Design Data: (a) Design Started: JUN/2017 (b) Percent of Design Completed as of Jan 2018 (BY-1): 20% (c) Design Complete: OCT/2018 (d) Total Design Cost (\$000): 4,500 (e) Energy Study and/or Life Cycle Analysis performed: Yes (f) Standard or definitive design used? No (3) Construction Data: (a) Contract Award: JUN/2019 (b) Construction Start: SEP/2019 (c) Construction Complete: MAY/2021

1. Component DEF (DHA)	]	FY 2019 MILITARY (	CONST	TRUCTION PRO	JECT DATA	1. Date FEB 2018		
3. Installation and Loc	ation/	UIC:		4. Project Title:				
Marine Corps Air Station (MCAS) New River, North Carolina				Ambulatory Care Center / Dental Clinic Replacement				
5. Program Element		6. Category Code	7. Project Number		8. Project Cost (S	8. Project Cost (\$000)		
87717DHA		55010		89838	32,	580		
Supplemental Data (C	ontinu	ed)						
B. Equipment associa	ted wi	th this project which will	-	ovided from other a	ppropriations:			

Equipment Nomenclature	Procuring Appropriation	Appropriated Or Requested	Cost (\$000)
Expense	OM	2019	1,419
Expense	OM	2020	4,799
Investment	OP	2020	622

Chief, Design, Construction & Activation Office Phone Number: 703-275-6077

1. COMPONENT DEF (DHA)		FY 2019 N	MILITAR	Y CONST	TRUCTION	N PROG	RAM	2. DATE FEB 2018		
3. INSTALLATION AND I NAVSTA Guantan Cuba			OMMAND ander Navy I	nstallation Co	ommand				5. AREA CONSTRUCTION COST INDEX	
Cubu									1	1.91
6. PERSONNEL STRENGTH:		PERMANEN	T		STUDENTS	S	:	SUPPORTED	)	
	OFFICER	ENLIST	CIVIL	OFFICER		CIVIL	OFFICER	ENLIST	CIVIL	TOTAL
A. AS OF 31OCT 2017 B. END FY 2022	313 324	2,263 2,330	2,986 2,986	0	0	0	98 98	56 56	0	5,716 5,794
				IVENTORY :	DATA (\$000)					
A. TOTAL AREA		28,817 Acres	S				_			
B. INVENTORY TOTAL						4,634,608				
C. AUTHORIZATION NO							0			
D. AUTHORIZATION RE						9,08				
	E. AUTHORIZATION INCLUDED IN FOLLOWING PROGRAM 0  F. PLANNED IN NEXT THREE YEARS 268,600									
		S								
G. REMAINING DEFICIE	ENCY						0			
H. GRAND TOTAL						4,912,28	88			
8. PROJECTS REQUESTI	ED IN THIS I	PROGRAM:								
CATEGORY PROJ CODE NUM		PROJ	ECT TITLE		SCOPE		COST \$000)	DESIGN START		DESIGN DMPLETE
53040 898		Working Dog Treatment Facility 5,277 SF 9,080 Replacement					10 / 2017	1	/ 2019	
9. FUTURE PROJECTS:										
CATEGORY CODE			PROJECT '	TITLE				SCOPE		COST (\$000)
A. INCLUDE	ED IN THE F	OLLOWING 1	PROGRAM	(FY 2020): 1	None					0
	D NEXT THE Replacement	REE PROGRA	M YEARS (	(FY 2021 – 20	023):			LS	26	58,600
C. R&M UN	FUNDED RE	QUIREMENT	Γ:							0
10. MISSION OR MAJOR I	FUNCTION:									
Naval Base Guantanamo Ba who attempt to make their w Caribbean area with supplies War on Terrorism following outside the continental U.S. treaty obligations, a naval ba Additional missions include areas on the base in support	vay through rest and support in the September and the only case for refueling the maintenant	gional seas in for their opera er 11, 2001 ten one in a countr ng ships, the fonce of a forwan	unseaworthy tional comm rorist attacks y that does n ence line surr rd presence n	craft. The ba itments. Nava . The base ha ot enjoy an o ounding the b lear the Wind	se protects the al Base Guanta s a unique pos pen political re pase and the in	e ability of anamo Bay ture in the elationship aternational	US Navy and has become to Western Hem with the Unite shipping char	Coast Guard he host to the isphere in tha ed States. Bas nnel through	ships to ope Detainee M t it is the ol se also mair Guantanam	erate in the Mission of the dest US base ntains: U.S. o Bay.
11. OUTSTANDING POL	LUTION ANI	D SAFETY D	EFICIENCIE	ES:						(\$000)
A. AIR POLLUTION										0
B. WATER POLLUTION	ON									0
C. OCCUPATIONAL S		O HEALTH								0
		***								•

1. Component DEF (DHA)	FY 2019 MILITARY CONSTRUCTION PROJECT DATA					TA	2. Date FEB 2018	
3. Installation and	Location/U	IIC:		4. Project Title:				
Naval Station Guantanamo Bay, Cuba					Working Dog Treatment Facility Replacement			
5. Program Elemen	ement 6. Category Code 7. Pro			ject Nur	nber	8. Pr	oject Cost (\$0	000)
87717DH	A	53045	89839 9,			9,08	0	
		9. COST ES	STIMA	TES				
Item					Quan	tity	Unit Cost	Cost (\$000)
Standby Generator SDD, EPAct, Rene SUPPORTING FA Electric Service Water, Sewer, Gas Parking/Paving, W Storm Drainage Site Imp (364) De Information System Antiterrorism/Force	wable Ene CILITIES alks, Curbs emo (140) ns e Protectio	s And Gutters		LS	5,27	77 - - - - - - -	937	5,979 (4,944) (659) (376)  2,164 (254) (185) (244) (115) (504) (85) (85)
Special Foundation EISA 2007 Section		Impact Development)		LS LS		-		(35) (438)
		PCAS, and Enhanced		LS		-		(219)

#### 10. Description of Proposed Construction:

INSTALLED EQT-OTHER APPROPRIATIONS

TOTAL REQUEST (NOT ROUNDED)

SUPERVISION, INSPECTION & OVERHEAD (6.20%)

ESTIMATED CONTRACT COST

**SUBTOTAL** 

TOTAL REQUEST

CONTINGENCY PERCENT (5.00%)

Construct a Working Dog Treatment Facility Replacement to provide complete veterinary care for all military working dogs on Naval Station Guantanamo Bay. The project will include a surgical suite, laboratory, pharmacy, food inspection and examination rooms. Proper seismic protection will be included in the design. The project will demolish the existing Buildings GC87, 283 and N403A. Supporting facilities include utilities, site improvements, parking, signage, antiterrorism force protection measures, demolition, and environmental protection measures. The project will be designed in accordance with Unified Facilities Criteria (UFC) 4-510-01 Design: Military Medical Facilities, UFC 1-200-01 General Building Requirements, UFC 1-200-02 High Performance and Sustainable Building Requirements, UFC 4-010-01 DoD Minimum Antiterrorism Standards for Buildings, barrier free design in accordance with Architectural Barriers Act (ABA) Accessibility Standard and DEPSECDEF Memorandum "Access for People with Disabilities" dated 10/31/2008. Operations and Maintenance Manuals, and Enhanced Commissioning will be provided.

11. REQ: 5,277 SF ADQT: 0 SF SUBSTD: 3,958 SF

#### PROJECT:

Construct a replacement Working Dog Treatment Facility for the prevention of zoonotic disease to provide complete, preventive, diagnostic, dental and surgical care for all Government-owned animals and Military Working Dogs (MWD) on Naval Station Guantanamo Bay. (CURRENT MISSION)

8.143

8,550

9,080

9,080

(1,220)

407

530

1. Component DEF (DHA)	FY	FY 2019 MILITARY CONSTRUCTION PROJECT DATA					
3. Installation and	Location/U	IC:	4. Project Title:				
Naval Station Guantanamo Bay, Cuba			Working Dog Treatment Facility Replacement				
5. Program Elemen	nt	6. Category Code	7. Pro	ject Number	8. Project Cost (S	\$000)	
87717DH	A	53045		89839	9,0	80	

#### REQUIREMENT:

The project corrects deficiencies in ventilation, electrical, fire suppression, and structural systems of the existing Working Dog Treatment Facility in order to provide a safe environment of care for patients and staff. Additionally, this project will provide the correct clinical flow in a purpose-built facility to accommodate modern veterinary practices.

#### **CURRENT SITUATION:**

Guantanamo Bay is isolated and remote, requiring dedicated veterinary medicine and surgical capability for the immediate stabilization of critically ill or injured MWDs. The 1954 repurposed family housing building does not meet fire protection requirements, and the existing HVAC system does not provide appropriate anesthesia waste gas disposal in the surgical suite. These conditions place staff and patients at risk for harmful substance exposure. Furthermore, multiple failing building systems such as an undersized electrical system, a leaking roof, and cracked structural masonry walls add to patient and staff risk. The building cannot accommodate a proper surgical suite and equipment due to the low ceiling heights, has exceeded its life expectancy, is functionally inappropriate for veterinary care, and contains insufficient building systems for a safe and functional MWD treatment facility. Extensive system and structural upgrades and/or renovations to the existing facility will not be life cycle cost effective and are not economically feasible. The facility cannot accommodate modification to correct the safety issues that exist, and there is no access to a civilian veterinary network.

#### IMPACT IF NOT PROVIDED:

Veterinary staff and patients will continue to work in an unsafe environment with inadequate HVAC and medical gas evacuation system, jeopardizing patient outcomes and staff safety

#### JOINT USE CERTIFICATION:

The Director, Defense Health Agency, Facilities Division has reviewed this project for joint use potential. Joint use construction is recommended.

12. Supplemental Data

#### A. Estimated Execution Data

(1) Acquisition Strategy:

(2) Design Data:

(a) Design Started:
(b) Percent of Design Completed as of Jan 2018 (BY-1):
(c) Design Complete:
(d) Total Design Cost (\$000):
(e) Energy Studies and/or Life Cycle Analysis Performed:
(f) Standard or definitive design used?

OCT/2017

5%

JAN/2019

1,301

Yes

(f) Standard or definitive design used?

No

(3) Construction Data:

(a) Contract Award:MAY/2019(b) Construction Start:AUG/2019(c) Construction Complete:MAR/2022

DD FORM 1391C, JUL 1999

Design Bid Build

1. Component DEF (DHA)	FY	Y 2019 MILITARY CONS	STRUC	TION PROJEC	CT DATA	2. Date FEB 2018		
3. Installation and Lo	ocation/U	JIC:		4. Project Title:				
Naval Station Gua Cuba	antanamo	Bay,		Working Dog Treatment Facility Replacement				
5. Program Element		6. Category Code	7. Pro	ject Number	8. Project Cost (S	\$000)		
87717DHA		53045		89839	9,0			
Supplemental Data (	Continue	ed)						
B. Equipment associa	ated with	n this project which will be p		l from other app l Year	ropriations:			
Equipment Nomenclature Expense Investment Expense		Procuring Appropriation OM OP OM	Appro	opriated equested	Cost (\$000) 599 126 495			
Chief, Design, Const Phone Number: 703								

1. COMPONENT DEF (DHA)	FY	2019 M	ILITAR	Y CONST	RUCTION	N PROG	RAM	2. DATE FEE	3 2018	
3. INSTALLATION AND LO	OCATION	4. COM	MAND					5. AREA CO		TION
Germany Various, Germany		Inst	allation Ma	nagement Co	mmand			COST IND	1.07	
6. PERSONNEL STRENGTH:	]	PERMANI	ENT		STUDEN	TTS		SUPPORTED		
		ENLIST	CIVIL	OFFICER	ENLIST	CIVIL	OFFICE		CIVIL	TOTAL
A. AS OF OCT 31 2017 B. END FY 2023	0	0	0	0	0	0	0	0	0	0
A. TOTAL AREA	114,	035 AC	7. INVEN	NTORY DAT	A (\$000)					
B. INVENTORY TOTAL AS	OF JUL 5, 2	2017				25,	332,700			
C. AUTHORIZATION NOT	YET IN INV	ENTORY				3,	165,119			
D. AUTHORIZATION REQU	JESTED IN	THIS PRO	GRAM				0			
E. AUTHORIZATION INCL	UDED IN FO	LLOWIN	G PROGRA	AM			27,620			
F. PLANNED IN NEXT THR	EE YEARS						0			
G. REMAINING DEFICIENC	CY						0			
H. GRAND TOTAL						28,5	525,439			
8. PROJECTS REQUESTED	D IN THIS P	ROGRAM	[:							
CATEGORY PROJECT CODE NUMBER		PROJE	CT TITLE		SCOPE	COS (\$00		DESIGN START	DES COMP	IGN LETE
51010 90921	Medical (	Center Rep	olacement, I	ncrement 8	LS	319,5	89	11 / 2010	10 /	2019
	O IN THE FO	DLLOWIN		LE AM (FY 2020	)):		SCOPE	COST (\$000)	20	
				RS (2021-202	23): None		Lo	27,0	0	
	nded Require		2.24.1		,				0	
10. MISSION OR MAJOR FU Installations support US Army in support of US EUCOM the providing facilities for training support, and combat service so a trained and ready force over	y, Europe and ater strategy. g, maintaining upport tactica	Installations, housing,	ons serve as , and suppor	bases for pro	jecting power late and supp	r in and out orting units	of EUCON organization	A areas of respondence. These units	nsibility by s consist o	y of combat
11. OUTSTANDING POLLU	TION AND	SAFETY I	DEFICIENC	CIES:				(\$000)		
A. AIR POLLUTION								0		
B. WATER POLLUTION								0		
C. OCCUPATIONAL SAI	FETY AND I	HEALTH						0		

1. Component DEF (DHA)	FY 2019 MILITAR	RY CONS	TRUCT	ION PI	ROJECT DA	ATA	2. Date FEB 2018	
3. Installation and Location	on:		4. Proje	ect Title:				
Rhine Ordnance Barra Germany	cks,		Med	dical Center Replacement, Increment 8				
5. Program Element	6. Category Code	7 Projec	et Numbe	-r	8 Projec	t Cost (\$000)		
_		7.110je		<b></b>	0.110jec	, , ,		
87717HP	51010		90921			319,58	39 	
	9.	COST ES	TIMATI	ES			1	
	Item			U/M	Quantity	Unit Cost	Cost (\$000)	
PRIMARY FACILITIES							668,473	
Medical Center/Hospital	(33,082 SM)			SF	356,091	473	(168,297)	
Medical Clinic (36,659 S	M)			SF	394,594	469	(185,289)	
Administrative Facility (1				SF	134,061	384	(51,434)	
Medical Warehouse (9,07				SF	97,631	332	(32,398)	
Ambulance Garage (283)				SF	3,045	312	(949)	
Canopies (733 SM)	O1.1,			SF	7,890	312	(2,463)	
Special Foundations (37,9	050 SM)			SF	408,587	18	(7,291)	
		SF	222,146	199				
Service Basement (20,638	SF SP	·		(44,152)				
Parking Structures		1,642	20,561	(33,762)				
Central Utility Plant		LS			(32,946)			
Helicopter Pad	LS			(679)				
Communication Center A	LS LS			(1,728)				
Bridge and Road Improvements							(10,491)	
Access Control Point Fac	ility			LS			(24,475)	
World Class Design				LS			(9,861)	
	007, and Renewable Energy	y		LS			(20,579)	
<b>Building Information Sys</b>	tems			LS			(22,724)	
Antiterrorism Measures				LS			(18,955)	
<b>SUPPORTING FACILIT</b>	<u>TES</u>						211,262	
Electric Service				LS			(66,305)	
Water, Sewer, Gas				LS			(19,700)	
Steam and/or Chilled Wa	ter Distribution			LS			(3,504)	
Paving, Walks, Curbs an	d Gutters			LS			(15,580)	
Storm Drainage				LS			(27,608)	
Site Improvement (28,25	(9) Demo (1.686)			LS			(29,945)	
Information Systems	,, = ===== ( =,=== )			LS			(5,439)	
Antiterrorism Measures				LS			(10,435)	
Environmental Compensa	ntion			LS			(17,256)	
	ID, DDC and Enhanced Co	mmission	ing)	LS			(15,490)	
ESTIMATED CONTRAC			5/	ப			879,735	
CONTINGENCY PERCI							43,987	
SUBTOTAL	2111 (3.00/0)						923,722	
	CTION & OVERHEAD (6	50%)					60,042	
	•	JU%)						
CATEGORY E EQUIPM	ILIN I						29,262	
TOTAL REQUEST (BO)	(INDED)						1,013,026	
TOTAL REQUEST (RO							1,013,000	
PREVIOUS APPROPRIA		In In En					693,411	
	ATION REQUEST (UNRO	UNDED)					319,589	
INSTALLED EQT-OTH							(177,753)	
10. Description of Propos								
Fund the eighth incremen	t of a multi-story Medical (	enter to r	enlace th	e Lands	stuhl Region	al Medical Ce	nter and the 86th	

1. Component DEF (DHA)	FY 2019 MILITAR	FY 2019 MILITARY CONSTRUCTION PROJECT DATA				
3. Installation and Loc	cation:		4. Project Title:			
Rhine Ordnance Barracks, Germany			Medical Cente	r Replacement, Incremen	nt 8	
5. Program Element	6. Category Code	7. Proje	ect Number	8. Project Cost (\$000)		
87717HP	51010		90921	319,58	39	

Description of Proposed Construction (Continued):

Medical Group (MDG) Clinic. The Hospital will provide inpatient services with contingency expansion, outpatient and specialty care clinics, Aero Medical Staging Facility (ASF), support functions, medical administration, and sub-basement zones. Ancillary facilities include ambulance garage, parking garage, central energy plant, helicopter pad, and road improvements. Supporting facilities include: contingency utilities and laydown area, site improvements, surface parking, access roads, Communications Building alteration, bridge and road improvements, access control point facilities, demolition and site clearance of former ordnance storage area and environmental protection and mitigation. The existing Landstuhl Regional Medical Center and the existing 86th MDG facilities will be returned to respective installations for other uses except for Blood Donor Center, contingency and bulk storage logistics will remain on Landstuhl. The project will be designed in accordance with the criteria prescribed in Unified Facilities Criteria UFC 4-510-01, DoD Minimum Antiterrorism Standards for Buildings UFC 4-010-01, barrier-free design in accordance with DoD, "ABA (Architectural Barriers Act) Accessibility Standard" and DEPSECDEF Memorandum "Access for People with Disabilities" dated 10/31/2008, Evidence Based Design principles, MHS World Class Checklist Requirements, Executive Order 13514, DoD Strategic Sustainability Performance Plan (SSPP), the Energy Policy Act of 2005 (EAPct05), and in accordance with the host nation Status of Forces Agreement (SOFA). The project will be LEED Healthcare Silver certifiable. Operation and Maintenance Manuals, Design During Construction, Enhanced Commissioning, and Comprehensive Interior Design will be provided.

11. REO: 1,119,799 SF ADOT: 69,180 SF SUBSTD: 819,908 SF

#### PROJECT:

Construct a replacement Medical Center incorporating an 86th MDG Clinic replacement at Rhine Ordnance Barracks, Germany. (CURRENT MISSION)

#### **REQUIREMENT:**

A replacement Medical Center is required to provide direct medical services to 53,000 enrolled beneficiaries and tertiary referral support for more than 245,000 beneficiaries throughout EUCOM as well as contingency casualty evacuation support for up to an additional 250,000 soldiers, airmen & sailors deployed throughout the regions comprising the Areas of Responsibility (AOR) of EUCOM, CENTCOM and AFRICOM.

The mission requires the provision of medical, surgical, and intensive care services, as well as primary and specialty care, emergency/trauma care, dental services and medical proficiency training simulation capability. The current Medical Center provides the only DoD inpatient psychiatric, pediatric specialty care, and substance abuse rehabilitation unit in Europe.

Of equal - and in contingencies - greater importance, the mission requires that it serve as the primary medical facility for the evacuation hub for U.S. service members stationed throughout the EUCOM, CENTCOM and AFRICOM AORs. The medical facility must be strategically located in the immediate vicinity of Ramstein Air Base, to minimize travel times from the flight line to the facility and, therefore, the risks to air evacuated wounded and ill warriors. In support of the contingency mission, the existing Medical Center treats an average of 8,000 aero medical evacuation patients per year including 15% battle-related casualties.

#### **CURRENT SITUATION:**

The existing Medical Center is located approximately 13 km (8 miles) from Ramstein Air Base. Most of the route is on an unsecured civilian autobahn and public roads. The total time required to transport critically wounded troops from the airfield to treatment currently varies from 20 to 45 minutes depending on traffic and weather conditions. The existing Medical Center care areas are located in 22 cantonment "finger" buildings built between 1951 and 1953 and a critical care

1. Component DEF (DHA)	FY 2019 MILITAR	FY 2019 MILITARY CONSTRUCTION PROJECT DATA				
3. Installation and Loc	cation:		4. Project Title:			
Rhine Ordnance Barracks, Germany			Medical Cente	r Replacement, Incremen	nt 8	
5. Program Element	6. Category Code	7. Proje	ect Number	8. Project Cost (\$000)		
87717HP	51010		90921	319,58	39	

#### CURRENT SITUATION (Continued):

tower built in 1983. Additional activities, such as preventive medicine, logistics, the blood donor center, education and training, and the dental clinic are located in buildings external to the medical center. The multiple "finger" buildings and central circulation corridor are more than 50 years old. The current layout is inefficient, covers almost 3.5 miles of corridors and hallways, and is not capable of supporting modern medical practices. The current conditions pose concerns for patient and staff safety related to lack of single patient rooms, undersized operating rooms, infection control, patient privacy, and excessive travel distances between clinical activities. The buildings have significant deficiencies related to building systems, building integrity and code compliance.

Building infrastructure (electrical, mechanical, and communication) has exceeded ranges of useful life and is costly to sustain, restore, and modernize given the spans of distribution systems along the central spine. The floors in many of the cantonment buildings are failing.

The 86th Medical Group is in multiple aging facilities, some of which are modular structures. Serious life safety criteria and code deficiencies exist in these 50+ year old structures. Combustible construction, to include bamboo plaster substrate is located throughout the main clinic structure and the clinic does not have sprinklers. The permanent facilities have numerous load bearing walls, making renovation of the space unfeasible. The limited floor to floor height prohibits normal heating, ventilating and conditioning systems (HVAC) required to meet DoD criteria. The MDG campus is located in a congested area of Ramstein AB and does not come close to meeting the force protection requirements for setbacks from parking and roadways. There is inadequate space to add to and renovate the existing structures to provide a consolidated location for medical care.

#### IMPACT IF NOT PROVIDED:

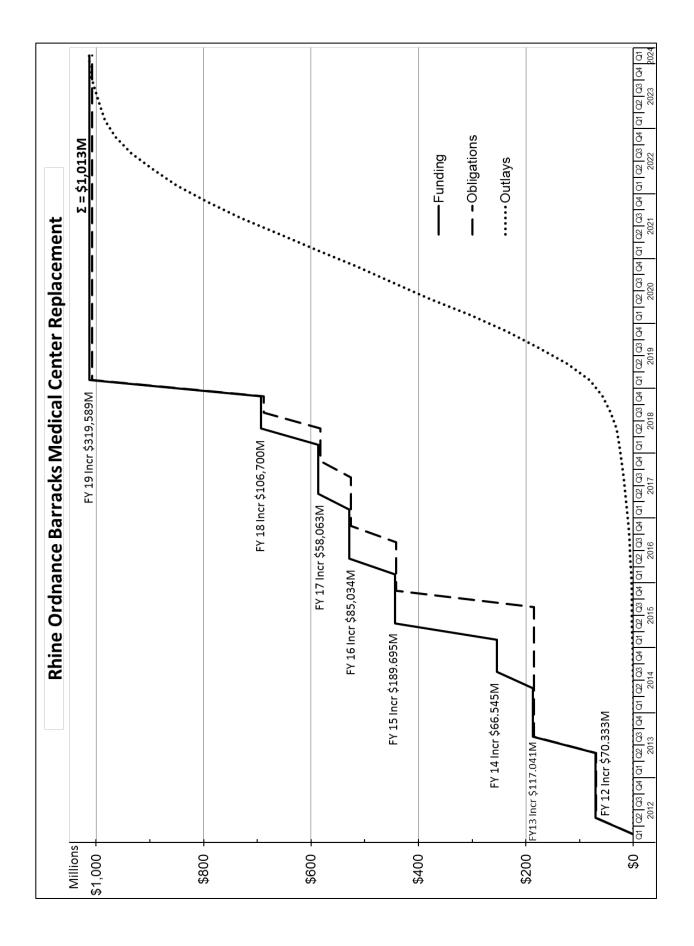
Healthcare for warriors and their family members will be provided in inefficient, dysfunctional cantonment facilities that have exceeded their useful life and are currently in very poor condition. Accordingly, health care for the enrolled beneficiaries, the other beneficiaries in Europe and the deployed warriors in the EUCOM, CENTCOM and AFRICOM Areas of Responsibility will continue in an inadequate environment. Life support systems will be compromised; fire and life safety standards will only be met on the margins; and patient flow will continue to be dysfunctional. Failure to invest in this project will perpetuate a host of problems that put at risk the safety of both patients and staff, including: the shored-up cantonment buildings, presenting a real and increasing possibility of a catastrophic facility-related failure.

#### JOINT USE CERTIFICATION:

The Director, Defense Health Agency, Facilities Division has reviewed this project for joint use potential. Joint use construction is recommended.

12. Supplemental Data:	
A. Estimated Execution Data:	
(1) Acquisition Strategy:	Design Bid Build (Host Nation)
(2) Design Data:	
(a) Design Start Date:	NOV/2010
(b) Percent of Design Completed as of JAN 2018 (BY-1):	30%
(c) Design Complete:	OCT/2019
(d) Total Design Cost:	114,000
(e) Energy Study and/or Life Cycle Analysis performed:	Yes
(f) Standard or definitive design used:	No

1. Component DEF (DHA)	FY 2019 MILITA	ARY CONSTRUCTION F	PROJECT DATA	2. Date FEB 2018			
3. Installation and Loca	ation:	4. Project Title	e:	TED 2016			
Rhine Ordnance Bar Germany	rracks,	Medical Co	Medical Center Replacement, Increment 8				
5. Program Element	6. Category Code	7. Project Number	8. Project Cost (\$000)	)			
87717HP	51010	90921	319,5	589			
Supplemental Data (Co	ontinued):		-				
(3) Construction E (a) Construction (b) Construction (c) Construction	on Award: on Start:		MAR/2 DEC/2 MAY/2	013			
B. Equipment associate	ed with this project which v	vill be provided from other	appropriations:				
Equipment Nomenclature Expense Expense Expense Expense Expense Investment Expense Investment Expense Investment Expense Investment C. FUNDING PROF Authorizations 2013		Fiscal Year Appropriated Or Requested 2018 2019 2020 2021 2022 2022 2022 2023 2023 2023	Cost (\$000) 2,500 2,500 42,500 27,500 10,000 42,500 22,229 20,524 5,000				
Cost Variation Februa	•	\$\frac{\$23,000,000}{\$1,013,000,000}\$					
Appropriations 2012 2013 2014 2015 2016 2017 2018 2019		\$ 70,333,000 \$117,041,000 \$ 66,545,000 \$189,695,000 \$ 85,034,000 \$ 58,063,000 \$106,700,000 \$319,589,000 \$1,013,000,000					



1. COMPONENT DEF (DHA)	FY 2	019 МП	LITAR	Y CONST	RUCTION	N PROC	GRAM	2. DATE	E FEB 201	18
3. INSTALLATION AND LOCATION RAF Croughton, United Kingdom			MMAND ted States	Air Force Eu	ırope				CONSTR INDEX	RUCTION
6. PERSONNEL STRENGTH:	PERM	MANENT			STUDENTS	\$	S	UPPORTED		
	OFFICER E	NLIST	CIVIL	OFFICER	ENLIST	CIVIL	OFFICER	ENLIST	CIVIL	TOTAL
A. AS OF 31 OCT 2017 B. END FY 2022	8 45	322 610	84 139	0	0	0	0	0	4000 6,200	4,414 6,874
		7. INV	'ENTOR'	Y DATA (\$0	00)					
A. TOTAL AREA	694 Acres					01 422				
B. INVENTORY TOTAL AS OF JULY C. AUTHORIZATION NOT YET IN IN						91,432				
D. AUTHORIZATION NOT TET IN IN		М				10,000				
E. AUTHORIZATION INCLUDED IN						0				
F. PLANNED IN NEXT THREE YEAR						0				
G. REMAINING DEFICIENCY						0				
H. GRAND TOTAL					1	101,432				
8. PROJECTS REQUESTED IN THIS	PROGRAM:									
CATEGORY Project CODE Number	PRO	OJECT TIT	ΓLE		SCOPE		COST (\$000)	DESIGN START		DESIGN COMPLETE
55010 91034	Ambulatory (	Care Cente	er ADD/A	LT 1	8,146 SF		10,000	10 / 2017		11 / 2018
9. PROJECTS REQUESTED IN THIS	PROGRAM:									
CATEGORY CODE		PROJEC	T TITLE				SCOP	Е	CO: (\$00	
A. INCLUDED IN T	THE FOLLOWING	PROGRA	M (2020)	): None						0
B. PLANNED NEX	T THREE PROGR.	AM YEAR	RS (2021-	2023): Non	e					0
C. R&M UNFUNDE	ED REQUIREMEN	IT:								0
10. MISSION OR MAJOR FUNCTION	·.									
Provide outstanding installation support,	services, force pro	tection and	d worldwi	ide communi	cations to the	warfighter	across the enti	re spectrum o	f operation	s. Supports
NATO, EUCOM, ČENTCOM, AFŠPC,	DoS & MoD opera	ations. Sus	tain 420 p	olus C2 circui	ts supporting 2	25% of all	European The	atre to CONU	S commun	nications.
11. OUTSTANDING POLLUTION AN	D CAEETV DEEK	CIENCIES								
11. OUTSTANDING FOLLO HON AIN	D SALLII DEFIC	LINCIES	•						(\$0	00)
A. AIR POLLUTION										0
B. WATER POLLUTION										0
b. WATER FOLLOTION										O

1. Component DEF (DHA) FY 2019 MILITARY CONSTRUCTION PROJECT DATA							2. Date FEB 2018
3. Installation and Location	4. Project T	itle:			•		
RAF Croughton, United Kingdom		Ambulat	tory Care	Cent	er Addition /	Alteration	
5. Program Element	6. Category Code	7. Pro	ject Number	r	8. Pro	oject Cost (\$0	000)
87717DHA	55010		91034			10,00	0
	9. COST	ESTIM	ATES	<b>I</b>			
	Item		U/M	Quanti	ity	Unit Cost	Cost (\$000)
PRIMARY FACILITIES Medical Clinic Addition Medical Clinic Alteration Dental Clinic Alteration Re-Commission Existing	SF SF SF LS	14,96 2,94 23	3	438 170 370	7,175 (6,556) (500) (87) (32)		
SUPPORTING FACILIT Electric Service Water, Sewer, Gas Parking/Paving, Walks, C Storm Drainage Site Imp (274) Demo (C Antiterrorism/Force Prote EISA 2007 Section 438 ( Other (O&M Manuals, C Commissioning)	LS LS LS LS LS LS LS	     		     	1,626 (305) (42) (247) (137) (289) (12) (89) (505)		

#### 10. Description of Proposed Construction:

TOTAL REQUEST (NOT ROUNDED)

DESIGN/BUILD – DESIGN COST (6.00%)

INSTALLED EQT-OTHER APPROPRIATIONS

ESTIMATED CONTRACT COST

**SUBTOTAL** 

TOTAL REQUEST

CONTINGENCY PERCENT (5.00%)

SUPERVISION, INSPECTION & OVERHEAD (2.50%)

Construct a two story addition to the existing ambulatory care center and alter the existing medical facility. The project will provide outpatient medical services, mental health services, physical therapy, dental services, ancillary services, and space for support/administrative functions. Supporting facilities include utilities, site improvements, parking, signage, antiterrorism force protection measures, and environmental protection measures. The project will be designed in accordance with Unified Facilities Criteria (UFC) 4-510-01 Design: Military Medical Facilities, UFC 1-200-01 General Building Requirements, UFC 1-200-02 High Performance and Sustainable Building Requirements, UFC 4-010-01 DoD Minimum Antiterrorism Standards for Buildings, barrier free design in accordance with Architectural Barriers Act (ABA) Accessibility Standard and DEPSECDEF Memorandum "Access for People with Disabilities" dated 10/31/2008, and MHS World Class principles per World Class Checklist Requirements. Operation and Maintenance Manuals, Enhanced Commissioning and Comprehensive Interior Design will be provided.

11. REQ:	ADQT:	SUBSTD:
CATCODE $55010 = 32,316 \text{ SF}$	14,404 SF	2,943 SF
CATCODE 54024 = 6,099 SF	5,865 SF	234 SF

#### PROJECT:

Construct an addition and alter the 422<sup>nd</sup> Medical Group healthcare facility to accommodate the doubling of population at RAF Croughton due to the planned closure of RAF Alconbury and RAF Molesworth. (CURRENT MISSION)

8,801

9,241

231

528

10,000

10,000

(2,800)

440

1. Component DEF (DHA)	FY 2019 MILITARY CONSTRUCTION PROJECT DATA					2. Date FEB 2018
3. Installation and Loc	ation/UI	C:		4. Project Title:		
RAF Croughton, United Kingdom				Ambulatory Car	Alteration	
5. Program Element		6. Category Code	7. Pr	oject Number	8. Project Cost (\$00	00)
87717DHA		55010		91034	10,000	)

#### REQUIREMENT:

This project is required to support the European Infrastructure Consolidation plans for the UK and provide adequate medical and dental treatment facilities for impacted beneficiaries.

#### **CURRENT SITUATION:**

The existing RAF Croughton clinic was constructed to serve a population of 1,200. The European Infrastructure Consolidation plans will close the RAF Alconbury and RAF Molesworth installations, to include their medical/dental facilities. The closures will result in an end-state population at RAF Croughton of 2,300 personnel (994 Active Duty, approximately 1,153 AD Family Member, and 116 eligible foreign NATO military personnel). The current RAF Croughton facility requires an addition to meet the increased healthcare and dental needs of the increased population.

#### IMPACT IF NOT PROVIDED:

The existing clinic cannot accommodate the full range of required services or patient volume following relocation of additional beneficiaries from RAF Alconbury and RAF Molesworth to RAF Croughton by FY 2020-2021.

#### JOINT USE CERTIFICATION:

The Director, Defense Health Agency, Facilities Division has reviewed this project for joint use potential. Joint use construction is recommended.

12. Supplemental Data:

#### A. Estimated Execution Data:

(1) Acquisition Strategy: Design Build(2) Design Data:

(a) Request for Proposal (RFP) Started:(b) Percent of Design Completed as of Jan 2018 (BY-1):

(c) RFP Complete: NOV/2018 (d) Total Design Cost (\$000): 471

(e) Energy Studies and/or Life Cycle Analysis Performed:

Yes

(f) Standard or definitive design used?

No

(3) Construction Data:

(a) Contract Award:FEB/2019(b) Construction Start:FEB/2020(c) Construction Complete:SEP/2021

B. Equipment associated with this project which will be provided from other appropriations:

		Fiscal Year	
Equipment	Procuring	Appropriated	Cost
Nomenclature	<u>Appropriation</u>	Or Requested	<u>(\$000)</u>
Investment	OP	2019	150
Expense	OM	2019	150
Investment	OP	2020	150
Expense	OM	2020	2,050
Expense	OM	2021	300

Chief, Design, Construction & Activation Office:

Phone Number: 703-275-6077

OCT/2017

20%

# Defense Logistics Agency FY 2019 Military Construction, Defense-Wide (\$ in Thousands)

State/Installation/Project	Authorization <u>Request</u>	Approp. Request	New/ Current <u>Mission</u>	Page <u>No.</u>
Alaska Joint Base Elmendorf-Richardson Air Force Base Operations Facility Replacement	14,000	14,000	С	22
Arkansas Little Rock Air Force Base Hydrant Fueling System Alterations	14,000	14,000	С	26
California DLA Distribution, San Joaquin/Tracy Main Access Control Point Upgrades	18,800	18,800	С	31
Maine Portsmouth Naval Shipyard, Kittery Consolidated Warehouse Replacement	11,600	11,600	С	35
New Jersey Joint Base McGuire-Dix Lakehurst Hot Cargo Hydrant System Replacement	10,200	10,200	С	39
Oklahoma McAlester Army Ammunition Plant Bulk Diesel System Replacement	7,000	7,000	С	42
<b>Texas</b> DLA Distribution, Red River Army Depot General Purpose Warehouse	71,500	71,500	С	46
Joint Base San Antonio Energy Aerospace Operations Facility	10,200	10,200	C	50
Virginia Joint Base Langley Eustis Fuel Facilities Replacement Ground Vehicle Fueling Facility Replacement	6,900 5,800	6,900 5,800	C C	54 57
Washington Joint Base Lewis-McChord Refueling Facilities	26,200	26,200	С	61

# Defense Logistics Agency FY 2019 Military Construction, Defense-Wide (\$ in Thousands)

State/Installation/Project	Authorization <u>Request</u>	Approp. <u>Request</u>	New/ Current <u>Mission</u>	Page <u>No.</u>
<b>Japan</b> Marine Corps Air Base Iwakuni Fuel Pier	33,200	33,200	C	70
Kadena Air Base Truck Unload Facilities	21,400	21,400	С	66
Total	250,800	250,800		

1. Compone			FY 2	019 MII	LITARY (	CONSTRU	CTION PR	OGRAM		2. Date	
	E (DLA)	cation		4. Com	mand						UARY 2018 onstruction
	BASE ELMENI			4. COM		NSE LOG	ISTICS A	AGENCY		Cost Index	
	DSON AIR FO		ASE,		2212		101100 1	1021.01			2.10
ALASKA											
6. PERSONN	_		)PERMANE	ı		2)STUDEN			(3)SUPPORT	1	(4)TOTAL
of U.S. Ai	r Force	OFF	ENL	CIV	OFF	ENL	CIV	OFF	ENL	CIV	
										1	
b. END FY											
7. INVENTO A. TOTAL A	RY DATA (\$000	)								1	
	RY TOTAL AS O	n 30 an	D 001F							-	
	ZED NOT YET I										
	ZATION REQUES			~D 7 M							14 000
	ZATION REQUES										14,000
	IN NEXT THRE			PROGRAM							
		E PROGR.	AM YEARS							-	
	NG DEFICIENCY									_	14 000
H. GRAND T	S REQUESTED I	N TITE	DDOCDAMA								14,000
6. PROJECI	S REQUESTED I	N INIS		TEGORY					b. COST	C. DE	SIGN STATUS
(1)Code		(2) PR	OJECT TI			(:	3) SCOPE		(\$000)	(1)START	(2)COMPLETE
121	OPERATIO	NS FA	CILITY	REPLACI	EMENT	4,	990 SF		14,000	05/17	07/18
9. FUTURE	PROJECTS: D IN FOLLOWIN	G PROGR	ΔM								
CATEGORY	PROJECT	I	-111		DDO	THOM MIMI	т				COST
CODE	NUMBER				PRO	JECT TITI	1E				(\$000)
1 DT 110707						NONE					
CATEGORY	D IN NEXT FOUR	YEARS								1	COST
CODE	NUMBER				PRO	JECT TITI	Æ				(\$000)
						NONE					
10. MISSIO	N OR MAJOR FU	NCTION									
	se Elmendo									_	
	e to Alaska							_		_	
	and Vetera										
	Combat Tear Group; and										
_	group, and g expedition					_				_	
_		_				_	_	_			rcules, C12F
	H60 Black H			_		0_020	2001 111	, _ 0	20110277	0 100 110.	2001027 0111
		nt, re	storati	on, and	d moder	nizatio	n for fu	uel fac	ilities	at this	location is
\$0.3 mil		OM 33	G3 EFFET		TEG - /*^-	0.1					
	NDING POLLUTI	ON AND	SAFETY D	FRICIENC:	L <b>ES:</b> (\$00)	<i>U )</i>					0
A. AIR P	OLLUTION										0
B. WATER	POLLUTION										0
C. OCCUP	ATTONAL SAF	FTY A	ND HEAT	тн							0

1.	Component	FY 2019 MILITA	RY CONSTRUCTION		2. Date
	DEFENSE (DLA)	PROJEC	FEBRUARY 2018		
3.	Installation and Locat	ion	4. Project Title		
	JOINT BASE ELMENDORF-RICHARDSON AIR FORCE OPERATIONS FACILITY REPLACEMENT				
	BASE, ALASKA				
5.	Program Element	6. Category Code	7. Project Number 8	3. Projec	t Cost (\$000)
	0702976S	121111	DESC1910		14,000

#### 9. COST ESTIMATES

Item	U/M	Quantity	Unit Cost	Cost (\$000)
PRIMARY FACILITIES	-	_	_	6,844
OPERATION FACILITY (CC 121111)	SF	4,990	791	(3,947)
REFUELER PARKING CANOPIES (CC 145921)	SF	37,140	78	(2,897)
SUPPORTING FACILITIES	_	_	_	5,606
SITE IMPROVEMENTS	LS	_	_	(2,534)
STORMWATER AND UTILITIES	LS	_	-	(1,662)
DEMOLITION AND SITE PREPARATION	LS	_	-	(755)
ELECTRICAL AND COMMUNICATIONS	LS	_	-	(656)
SUBTOTAL	_	_	_	12,450
CONTINGENCY (5%)	-	_	-	<u>623</u>
ESTIMATED CONTRACT COST	_	_	-	13,073
SUPERVISION, INSPECTION & OVERHEAD (SIOH) (6.5%)	-	_	-	850
TOTAL	_		_	13,923
TOTAL (ROUNDED)	_			14,000
TOTAL (NOUNDED)				14,000
REQUIREMENTS FROM OTHER APPROPRIATIONS (NON-ADD)	_	-	_	(400)

#### 10. Description of Proposed Construction:

Construct a fuels operations facility complete with fuels laboratory with recessed flooring, vent hood, hazmat lockers with separate exhaust system, emergency eyewash and related built-in lab equipment, safety features, administrative and support areas. The new facility shall be equipped with high efficiency HVAC systems, mechanical, electrical, and telecom rooms, lighting, direct digital control (DDC) system, fire sprinklers and alarm system, mass notification system, energy management control systems. Refueler parking canopies include head bolt heaters, grounding, and infrastructure for security cameras. The facilities shall be equipped with lightning protection.

Site improvements include refueler truck parking for approximately 28 vehicles, site paving, access drives, and GOV/POV parking for approximately 62 vehicles, and security fencing. Utilities include storm water management, water, sanitary and fire protection.

Demolition includes building #11673 (approximately 1,785 SF), clearing, grubbing, utility relocations and site preparation. Electrical work includes underground duct banks for power & communications and related supporting facility work.

Anti-terrorism Force Protection (ATFP), cyber-security and sustainable design principles will be incorporated into the design and construction. Cost effective energy conserving features will be incorporated into the design including energy management control systems, high efficiency Heating Ventilation & Air Conditioning (HVAC) systems, and LED lighting.

1.	Component	FY 2019 MILITA	RY CONSTRUCTION			2. Date	
	DEFENSE (DLA)	PROJECT DATA				FEBRUARY 2018	
з.	Installation and Locat	ion	4.	Project Title	.e		
	JOINT BASE ELMENDO	RF-RICHARDSON AIR FORCE	RDSON AIR FORCE OPERATIONS FACILITY REPLACEMENT				ITY REPLACEMENT
	BASE, ALASKA						
5.	Program Element	6. Category Code	7.	Project Numbe	er 8	3. Projec	t Cost (\$000)
	0702976S	121111		DESC1910	0		14,000

11. REQUIREMENT: 4,990 SQUARE FOOT (SF) ADEQUATE: 0 SF SUBSTANDARD: 6,137 SF

PROJECT: Replace petroleum, oil and lubricants (POL) operations facility that supports truck refueling operations at JBER. (C)

REQUIREMENT: Provide a consolidated POL facility to increase efficiency of operations, reduce response times and operations and maintenance costs.

CURRENT SITUATION: The 673rd LRS Fuels Management Flight Operations facilities are no longer located in proximity to aircraft operations due to the departure of F-15s and the arrival of F-22, C-17, and Air National Guard assets in 2007. The new bed down locations of these assets increased the truck service distance to 24 miles per round trip. There are approximately 75 of these missions conducted via refueler truck every day at JBER.

The overall time to aircraft from the existing operations facility does not meet North American Aerospace Defense Command (NORAD), Combat Alert Cell (CAC) and standard training sortie turn-times. Currently routine truck maintenance on R-11, R-12, and C-300 refuelers take place without cover in an area of the country that experiences excessive annual snowfalls and 24-hours of darkness during the winter months.

The current fuel operations and fuel lab does not meet current fueling facility standards and the lab is not compliant with mandatory safety and current design criteria. There is no recessed flooring in the lab, air recirculates throughout the facility due to inadequate ventilation, and fire partitions are not adequate to separate the lab from the remainder of the building.

IMPACT IF NOT PROVIDED: Refueler trucks will continue travelling long-distance routes across JBER roads to fuel aircraft over 75 times a day, violating NORAD and CAC standard training sortie turn-times. Extended travel distances also increase the risk of fuel vehicle accidents.

Because of the long travel routes, maintenance on refueler trucks has increased to over \$46k per year. Refuel trucks are also parked in the elements without any shelter from the artic conditions. The refueling fleet experiences an average of 37 cold related mechanical issues per month in the winter, which adds to late response times or insufficient equipment available to accomplish the mission.

ADDITIONAL: This project meets all applicable DoD criteria. The Defense Logistics Agency certifies that this facility was considered for joint use, as applicable, by other components. Mission requirements, operational considerations, and location are incompatible with use by other components. The project design, development, and construction will integrate sustainable principles, to include Life Cycle cost effective practices, in accordance with Executive Orders, and other applicable laws. This project is outside of the 100-year flood plain.

JOINT USE CERTIFICATION: This facility can be used by other components on an "as available" basis; however, the scope of the project is based on Air Force requirements.

12. Supplemental Data:	
A. Estimated Design Data:	
1. Acquisition Strategy	Design Bid Build

1. Component	FY 2019 MILITARY CONSTRUCTION 2. Da							
DEFENSE (DLA)							2018	
3. Installation and Locat	ion		4. Project Title					
JOINT BASE ELMENDO: BASE, ALASKA	RF-RICHAF	RDSON AIR FORCE	OPERATIONS FACILITY REPLACEMENT					
5. Program Element	6. Categor	. Category Code 7. Project Number 8. Project Cost (\$000)						
0702976S		121111	DESC1910		14,000			
2. Design Data  (a) Design or Requ (b) Percent of Des (c) Design or RFP (d) Total Design (e) Energy Study a (f) Standard or de	MAY/2017 35% JUL/2018 976 Yes No							
3. Construction Data:   (a) Contract Award:   (b) Construction Start:   (c) Construction Complete:						MAR/2019 MAY/2019 OCT/2021		
B. Equipment associated w	ith this pr	oject that will be r	provided from other app	ropriation	ns:			
PURPOSE		APPROPRIATION	FISCAL YEAR REQUIRED			00)		
FURNITURE, FIXTUR	RES &	O&M AF	FY20		200			

FY20

O&M AF

Point of Contact is DLA Civil Engineer at 703-767-2326

200

EQUIPMENT & CCTV

EQUIPMENT

1. Component							2. Date	2. Date					
DEFENSE (DLA)  FY 2019 MILITARY CONSTRUCTION PROGRAM						FEBRUARY 2018							
3. Installation And Location			4. Command						5. Area Construction				
LITTLE ROCK AIR FORCE BASE,									Cost Inde	Cost Index			
ARKANSA	DEFENSE LOGISTICS AGENCY						0.82						
6. PERSONNEL tenant (1)PERMANE				NT	VT (2)STUDENTS					'ED		(4)TOTAL	
of U.S. Air	r Force	OFF	ENL	CIV	OFF	ENL	CIV	OFF	ENL	CIV			
a. AS OF													
b. END FY													
7. INVENTORY DATA (\$000)													
A. TOTAL ACREAGE													
B. INVENTORY TOTAL AS OF 30 SEP 2015													
C. AUTHORIZED NOT YET IN INVENTORY													
									14,000				
D. AUTHORIZATION REQUESTED IN THIS PROGRAM													
E. AUTHORIZATION INCLUDED IN FOLLOWING PROGRAM								0					
	IN NEXT THR		AM YEARS							0			
	NG DEFICIENC	!Y										0	
H. GRAND TO	TAL											14,000	
8. PROJECTS	S REQUESTED	IN THIS							b. COST				
	<b>r</b>			TEGORY		1			c. DESIGN STATUS				
(1)Code	1177007310	. ,	ROJECT TI	, , , , , , , , , , , , , , , , , , , ,			-		(\$000)	(1)START		(2)COMPLETE	
121	HYDRAN'I'	FUELING	SYSTE	M ALTERATIONS			800 SF		14,000	03/17		06/18	
9. FUTURE 1	DDO TECTO												
	D IN FOLLOWI	NG PROGR	AM										
CATEGORY PROJECT									COST				
CODE	NUMBER	PROJECT TITLE							(\$000)				
						NONE							
b. PLANNED	PROJECT											OST	
CODE	NUMBER	PROJECT TITLE						(\$000)					
	NONE												
	N OR MAJOR F								_				
	ock AFB is											_	
(19th and 314th) with six C-130 squadrons conducting operations and training. The installation													
is the sole Department of Defense C-130 training base, Air National Guard C-130 airlift wing,													
Air Combat Command weapons squadron, and Air Force Reserve aerial port squadron. Air													
Education and Training Command's 714th Training Squadron is the focal point for all C-130													
formal training functions and manages 1,700 C-130H/J students annually.													
Deferred sustainment, restoration, and modernization for fuel facilities at this location is													
	sustainme	ent, re	storati	on, and	d moder	nizatio	n for fu	uel fac	cilities	at this	10	cation is	
\$0.													
11. OUTSTANDING POLLUTION AND SAFETY DEFICIENCIES: (\$000)													
A. AIR PO	OLLUTION							T			0		
B WATER DOLLITION								0					
B. WATER POLLUTION													
C. OCCUPA	ATIONAL SA	AFETY A	ND HEAI	ΔTH							0		

1. Component	FY 2019 MILITA	2. Date			
DEFENSE (DLA)	PROJE	FEBRUARY 2018			
3. Installation and Locat	ion	4. Project Title			
LITTLE ROCK AIR FO	HYDRANT FUELING SYSTEM ALTERATIONS				
5. Program Element	6. Category Code	7. Project Number	8. Projec	t Cost (\$000)	
0702976S	121124	DESC1902		14,000	

9. COST ESTIMATES				
Item	U/M	Quantity	Unit Cost	Cost (\$000)
PRIMARY FACILITIES	_	-		7,013
PUMPHOUSE (CC 121124)	SF	3,800	1,594	(6,057)
FILLSTAND (CC 126925)	OL	2	326,594	(653)
TRUCK UNLOAD (CC 126926)	OL	2	151,288	(303)
SUPPORTING FACILITIES	_	-	_	5,591
SITE WORK	LS	_	_	(1,555)
MECHANICAL WORK	LS	_	_	(1,489)
DEMOLITION AND SITE PREPARATION	LS	_	_	(1,358)
SITE IMPROVEMENTS	LS	_	_	(1,027)
SITE CIVIL AND UTILITIES	LS	-	_	(161)
SUBTOTAL	-	_	_	12,604
CONTINGENCY (5%)	-	-	-	<u>630</u>
ESTIMATED CONTRACT COST	_	-	_	13,234
SUPERVISION, INSPECTION & OVERHEAD (SIOH) (5.7%)				<u>754</u>
TOTAL	_	_	_	13,988
TOTAL (ROUNDED)	-	_	_	14,000
REQUIREMENTS FROM OTHER APPROPRIATIONS (NON-ADD)			_	(2,290)

# 10. Description of Proposed Construction:

This project will provide a new pump house near the bulk fuel farm, with three 600-GPM pumps, filter separators, a jockey pump and all related piping, piping supports, valves, and appurtenances. The pump house shall contain pump room, control room, fire sprinkler room, restroom and mechanical room, along with emergency shut-off, emergency shower and eyewash, HVAC, fire sprinklers, alarms, bridge crane, pump controls, grounding and lightning protection, power line communications (PLC) for pump control, emergency fuel shut-offs for the new truck unload, all communications and data infrastructure, leak detection panels and environmental management control systems (EMCS) equipment. The HVAC system will connect to the base-wide EMCS system. Anti-terrorism (AT/FP), cyber-security, and sustainable design principles will be incorporated into the design and construction. The pump house will support new fill stands at the flight line, the existing bulk fill stands, and the truck unload and gravity fed drop tanks, located at the bulk fuel farm.

The new fill stands will replace the two existing fill stands on the flight line and shall tie into the existing transfer lines and each will be equipped with two pantographs.

The two new truck unload stations will utilize a gravity fed drop tank off-loading system that will tie into the pump house. Each tank will have two 600-GPM offload pumps. Each station will have spill containment and will tie into a containment basin.

1. Component	FY 2019 MILITA	RY CONSTRUCTION	2. Date			
DEFENSE (DLA)	PROJEC	FEBRUARY 2018				
3. Installation and Locat	ion	4. Project Title				
LITTLE ROCK AIR FO	RCE BASE, ARKANSAS	HYDRANT FUELING SYSTEM ALTERATIONS				
5. Program Element	6. Category Code	7. Project Number 8. Proj	ject Cost (\$000)			
0702976S	121124	DESC1902	14,000			

Site work will include trench excavation and backfill, as well as, excavation for embankments and structures. Grading and compaction work will be included as deemed necessary.

Supporting electrical work includes primary and secondary service & connections, transformers, standby generator, site lighting at both the bulk area and airfield, grounding at truck fill stands, tank level alarms, tank gauging and alarms, product recovery tank and unload drop tank alarms and gauging; underground duct bank with fiber optic connection to the pump house, leak detection and cathodic protection.

Supporting mechanical piping and utilities includes product recovery tank, issue & receipt piping and supports to the bulk tanks, piping and supports from truck unload to drop tanks, piping and supports from the existing fill stands at bulk storage, pipe cleaning (PIG) launcher and receiver and other piping to connect existing facilities to the fuel system.

Demolition and site preparation includes pump houses 1 and 6 (facilities 10 & 70E, approximately 4,171 SF), pump houses 1346E and 1350E (approx. 510 SF), two fill stands at the flight line (facilities 68E and 2E), existing hydrant pits and piping, fourteen underground storage tanks, pavement demolition, modification to existing bulk tank containment dikes, excavation, erosion and sediment control.

Site Improvements include asphalt and concrete paving, spill containment curbing and basins, site walks, site grading and seeding. Civil utilities include storm water piping and improvements, potable water, firewater, sanitary pump station and connections, gates and fencing.

11. REQUIREMENT: 3,800 SQUARE FEET (SF) ADEQUATE: 0 SF SUBSTANDARD: 4,171 SF

PROJECT: Provide a new POL pump house, truck unload, truck fill stands and alter the existing hydrant fuel system. (C)

REQUIREMENT: This project is required to improve fuel throughput at the base. Due to the existing pipeline configuration, it is not possible to simultaneously receive fuel into the Bulk Fuel Facility and issue fuel into the fill stands or perform a tank-to-tank transfer. Additionally, there is no receipt filtration as required by current DoD standards. The new fuel system will replace the existing system and provide an efficient system able to meet the current mission requirements of the base.

CURRENT SITUATION: Refueler trucks are currently the only method of receipt at this installation since decommissioning of the existing receipt pipeline in 2013. The existing 1,200 GPM system does not allow fast enough fueling during peak periods of the base training operations. In addition, the current pumping and piping configuration at the bulk fuel facility allows for either receipt operations or dispensing operations at any point in time, but not for simultaneous receipt and dispensing. Little Rock AFB supports numerous aircraft as a weather evacuation location.

There is no means for receipt filtration, which requires the installation to allow the fuel

1. Component	FY 2019 MILITA	2.	Date			
DEFENSE (DLA)	PROJEC		FEBRUARY 2018			
3. Installation and Locat	ion	4. Project Title				
LITTLE ROCK AIR FO	RCE BASE, ARKANSAS	HYDRANT FUELING SYSTEM ALTERATIONS				
5. Program Element	6. Category Code	7. Project Number 8	. Project C	ost (\$000)		
0702976S	121124	DESC1902		14,000		

to settle in bulk storage tanks for 24-hours. After the 24-hour settlement period, it is tested and accepted for compliance with fuel quality standards before use.

Further, the existing hydrant system is operating under a waiver because of the proximity of two pump houses near the airfield. In addition the existing hydrant system is no longer in use because aircraft parking plans do not match the hydrant pit locations and the small fuel loads for the C-130s are better suited to truck refueling. The existing hydrant system must undergo monthly flushing maintenance to continue deferment from federal underground storage tank regulations.

IMPACT IF NOT PROVIDED: The current configuration impacts the facility's ability to meet mission requirements during peak periods of training and operations. The Base mission is continually affected since the bulk fuel facilities cannot simultaneously receive and dispense fuel. The systems do not have full functional capability, as there is only one means of fuel receipt, which does not meet DoD standards. In addition, there is no receipt filtration at the facility as required which could detrimentally affect the base mission if off-specification fuel is used. The apron fill stands cannot receive adequate fuel with the existing 300 GPM arrangement and therefore cannot dispense enough fuel to the trucks causing them to have to travel to the bulk fuel site. This causes unnecessary delays, and the need for additional trucks and workers.

The existing hydrant and underground storage tank systems are an environmental liability and require extensive revision to meet mandated EPA standards for overfill prevention, release detection, monitoring, and operating procedures. A failure to comply may incur fines and a shutdown of the system and underground storage tanks. The airfield will continue to operate under a waiver if pump houses remain on the airfield.

ADDITIONAL: This project meets all applicable DoD criteria. The Defense Logistics Agency certifies that this facility was considered for joint use, as applicable, by other components. Mission requirements, operational considerations, and location are incompatible with use by other components. The project design, development, and construction will integrate sustainable principles, to include Life Cycle cost effective practices, in accordance with Executive Orders, and other applicable laws. This project will meet all applicable DOD criteria to include cyber-security.

12. Supplemental Data:	
A. Estimated Design Data:	
1. Acquisition Strategy:	Design Bid Build
2. Design Data	
(a) Design or Request for Proposal (RFP) Started:	MAR/2017
(b) Percent of Design Completed as of Jan 2018 (BY-1):	35%
(c) Design or RFP Complete:	JUN/2018
(d) Total Design Cost (\$000):	1,100
(e) Energy Study and/or Life Cycle Analysis performed:	No
(f) Standard or definitive design used?	No
3. Construction Data:	
(a) Contract Award:	JAN/2019

1.	Component		FY 2019 MILITA	RY CONSTRUCTION		2. Da	te	
	DEFENSE (DLA)		PROJEC	CT DATA			FEBRUARY 2018	
з.	Installation and Locat	ion		4. Project Title				
LITTLE ROCK AIR FORCE BASE, ARKANSAS				HYDRANT FUELING SYSTEM ALTERATIONS				
5.	Program Element	6. Categor	y Code	7. Project Number	8. Projec	. Project Cost (\$000)		
	0702976S		121124	DESC1902		14,000		
	(b) Construction	Start:					FEB/2019	
	(c) Construction	Complete	:				SEP/2020	
в.	3. Equipment associated with this project that will be provided from other appropriations:							
PURPOSE APPROPRIATION				FISCAL YEAR		<u>AMOUNT (\$000)</u>		

2020

2019

DWCF

DWCF

Point of Contact is DLA Civil Engineer at 703-767-2326

50

2,240

AUTOMATIC TANK GAUGING

ENVIRONMENTAL REMEDIATION

1. Compone		FY 2019 MILITARY CONSTRUCTION PROGRAM									
	E (DLA)									_	JARY 2018
	lation And I	Cost In							5. Area Con	nstruction	
		TION, SAN DEFENSE LOGISTICS AGENCY								1.24	
JOAQUII	N/TRACY, (			D.T.		. O ) CITILIDED	ша		( 2 ) GIIDDODI		
of U.S. Ar		OFF	L)PERMANE ENL	CIV	OFF	2)STUDEN ENL	CIV	OFF	(3)SUPPORT	CIV	(4)TOTAL
a. AS OF	m.y	OFF	DND	CIV	OFF	DIVID	CIV	011	2002		
b. END FY											
	RY DATA (\$00	00)	I.			II.			I.	1	
A. TOTAL A	CREAGE RY TOTAL AS	OE 20 CE	'D 201E								
	ZED NOT YET										
	ZATION REQUE			GRAM							18,800
	ZATION INCLU										0
F. PLANNED	IN NEXT THE	REE PROGR	AM YEARS								
G. REMAINI	NG DEFICIENC	CY									
H. GRAND T	OTAL										18,800
8. PROJECT	S REQUESTED	IN THIS								1	
(1)Codo		(2) 10		TEGORY			2) CCODE		b. COST		GIGN STATUS (2)COMPLETE
(1)Code 141	MAIN ACC		ROJECT TI		CDYDEC		3) <b>SCOPE</b> ,468 SF		<i>(\$000)</i> 18,800	(1)START 05/17	11/18
111	MAIN ACC	EDD COI	VIKOL F	JINI OF	GRADES		, 100 51		10,000	03/17	11/10
9. FUTURE	PROJECTS:	NG DDOGD	DAM:								
CATEGORY	PROJECT		.An								COST
CODE	NUMBER				PRO	JECT TIT	-R			(	\$000)
1 DT 11070						NONE					
CATEGORY	D IN NEXT FO									1	COST
CODE	NUMBER				PRO	JECT TIT	LE				\$000)
						NONE					
10. MISSIO	N OR MAJOR F	UNCTION									
Defense	Distribut	ion Den	ot San	Toamii	n ia th	a DoD's	Wagtarr	n Strat	eaia Di	stribution	Dlatform
										r, and Ind	
										tion and o	
											ssigned DLA
										n order to	
	whatever										,
		ent, re	storati	on, and	d moder	nizatio	n for fu	uel fac	ilities	at this l	ocation is
\$41 mill	ion.										
11. OUTSTA	NDING POLLUT	TION AND	SAFETY D	EFICIENC	ES: (\$000	0)					
A. AIR P	OLLUTION									C	
B. WATER	POLLUTIO	N								C	
		NAL SAFETY AND HEALTH 0					1				

1. Component  DEFENSE (DLA)	FY 2019 MILITA PROJE	2. Date FEBRUARY 2018			
3. Installation and Locat	ion	4. Project Title			
DLA DISTRIBUTION S.	AN JOAQUIN/TRACY,	MAIN ACCESS CONTROL POINT UPGRADES			
CALIFORNIA					
5. Program Element	6. Category Code	7. Project Number	8. Project	Cost (\$000)	
0702976S	14113	DDCX1902		18,800	

		1	Т	
Item	U/M	Quantity	Unit Cost	Cost (\$000)
PRIMARY FACILITIES	-	_	_	4,280
GATE HOUSE (CC 14113)	SF	933	1,256	(1,172)
VISITOR CONTROL CENTER (CC14113)	SF	2,730	361	(986)
ACTIVE BARRIERS (CC 14915)	EA	4	242,226	(969)
INSPECTION BUILDING (CC 14113)	SF	649	911	(591)
SPECIAL COSTS	LS	_	_	(271)
CANOPIES (CC 14179)	SF	7,152	19	(136)
GUARD BOOTHS (CC 14113)	SF	120	931	(112)
OVER WATCH BUILDING (CC14113)	SF	36	1,203	(43)
SUPPORTING FACILITIES	_	_	_	12,634
SITE IMPROVEMENTS	LS	_	_	(6,067)
ELECTRICAL, COMMUNICATIONS/CYBER-SECURITY	LS	_	_	(4,118)
DEMOLITION AND SITE PREPARATION	LS	_	_	(2,449)
SUBTOTAL	_	_	_	16,914
CONTINGENCY (5%)	_	_	_	846
ESTIMATED CONTRACT COST	_	_	_	17,760
SUPERVISION, INSPECTION & OVERHEAD (SIOH)(5.7%)	-	_	_	1,012
TOTAL	_	_	_	18,772
TOTAL (ROUNDED)	-	-	_	18,800
REQUIREMENTS FROM OTHER APPROPRIATIONS (NON-ADD)	-	_	_	(570)

### 10. Description of Proposed Construction:

Upgrade the main gate access control point (ACP) at Defense Depot San Joaquin, California. ACP facilities are comprised of a gatehouse, a visitor control center (VCC), active barriers, vehicle inspection facility with under vehicle inspection system, guard booths and over-watch buildings. The facilities will have fire suppression and alarm systems, mass notification systems, heating, ventilation and air condition (HVAC) systems, electrical power and communications, building automation systems, energy monitoring and control systems and utilities.

Special costs include temporary trailers to maintain access control during construction. Provide canopies over the vehicle inspection facility and at guard booths/ID checkpoint.

Site Improvements include all paving, walks, curbing, visitor center parking for approximately 40 vehicles, six spaces for security vehicle parking near the guard booths, one parking space near the over-watch building, security fencing, sliding gates, passive barriers, landscaping and related site work and intersection improvements, utilities including water, fire water and hydrants, sanitary sewer, natural gas, storm drainage, low impact development features, connections and related work.

1. Component DEFENSE (DLA)	FY 2019 MILITA PROJEC	2. Date FEBRUARY 2018				
3. Installation and Locat	ion	4. Project Title				
DLA DISTRIBUTION S CALIFORNIA	MAIN ACCESS CONTROL POINT UPGRADES					
5. Program Element	6. Category Code	7. Project Number	8. Projec	t Cost (\$000)		
0702976S	14113	DDCX1902		18,800		

Electrical and communications work includes power and controls for active vehicle barriers, connectivity for CCTV between the ACP and Base Dispatch, primary and secondary power and connections, emergency generator, power for motorized gate, transformers, under vehicle lighting and camera system at the vehicle inspection area, street lighting, communication, CCTV and California Law Enforcement Telecom system interface, site & security lighting, traffic signalization and related work.

Demolition and site preparation includes the demolition of existing guard booth 109, inspection canopy 119, and warehouse 3 (175,602 SF); removal of pavements, fencing, power poles, site clearing and related activities.

Anti-Terrorism Force Protection (ATFP), cyber-security and sustainable design principles will be incorporated into the design and construction. The VCC will be accessible for individuals with disabilities and will have additional design features to achieve LEED Silver standards. The facilities will meet Army standard ACP criteria.

11. REQUIREMENT: 4,468 SQUARE FEET (SF) ADEQUATE: 0 SF SUBSTANDARD: 175,602 SF

PROJECT: Construct a permanent ACP at the Main Gate (C)

REQUIREMENT: To provide a Unified Facilities Criteria compliant ACP with VCC at the main gate of Defense Distribution Depot San Joaquin, that eliminates and/or mitigates potential security threats to the depot and its employees. This includes corrective action for items identified during the installation's site assessment by the Joint Staff Integrated Vulnerability Assessment team from the United States Army Corps of Engineers Protective Design Center and the United States Army Transportation Engineering Agency. This project will consolidate two gates used by employees and visitors to the installation, and will mitigate traffic issues on the public roadway used to access the installation.

CURRENT SITUATION: The 58-year old existing ACP does not meet current DoD requirements for ACPs. The existing installation entrance lacks essential vehicle inspection and barrier systems to detect and stop threat vehicles from entering the compound. The ACP lacks adequate traffic queuing lanes, insufficient approach areas, access control and response zones, inadequate inspection areas, inadequate security fencing and barriers, and an area to securely process visitors. These deficiencies leave the installation facilities and occupants vulnerable to vehicle-borne threats.

IMPACT IF NOT PROVIDED: Critical DoD logistic and security operations will be vulnerable to disruption and potentially long-term denial of service, which could have an immediate impact on the command and control of these worldwide operations. Traffic along the city roadway will continue to experience congestion while vehicles wait to enter the base, experience delays by inadequate visitor processing and delays while vehicles denied entry turn around. Installation security forces will continue utilizing inadequate facilities to inspect incoming trucks and automobiles, fencing will continue to be susceptible to vehicle-borne threats.

ADDITIONAL: This project meets Army access control requirements criteria and all applicable DoD criteria to include cyber-security requirements. This site is outside of the 100-year floodplain.

1. Component		EV 2019 MITI.TTA	RY CONSTRUCTION		2. Date	
DEFENSE (DLA)		PROJEC	FEBRUARY 2018			
3. Installation and Locat						
DLA DISTRIBUTION S	AN JOAQUIN	/TRACY,	MAIN ACCES	S CONTRO	OL POINT UPGRADES	
CALIFORNIA						
5. Program Element	6. Category	Code	7. Project Number	8. Projec	t Cost (\$000)	
0702976S		14113	DDCX1902		18,800	
12. Supplemental Data:	1		I			
A. Estimated Design Data:	:					
1. Acquisition Strat	egy:				Design Bid Build	
2. Design Data						
(a) Design or Rec	quest for P	roposal (RFP) S	Started:		MAY/2017	
(b) Percent of De	sign Compl	eted as of Jan	2018 (BY-1):		35%	
(c) Design or RFF	Complete:				NOV/2018	
(d) Total Design					1,504	
(e) Energy Study	and/or Lif	e Cycle Analys	is performed:		Yes	
(f) Standard or d	lefinitive	design used?			Yes	
2. Construction Data	:					
(a) Contract Awar	rd:				JAN/2019	
(b) Construction	MAR/2019					
(c) Construction	Complete:				JUN/2021	
B. Equipment associated with this project that will be provided from other appropriations:						

PURPOSE	APPROPRIATION	FISCAL YEAR REQUIRED	<u>AMOUNT (\$000)</u>
FURNITURE	DWCF	2021	80
SECURITY/ACCESS CONTROL SYSTEM	DWCF	2019	440
INFORMATION SYSTEMS	DWCF	2020	50

1. Componer		I								0 5-1		
		FY 2019 MILITARY CONSTRUCTION PROGRAM										
	E (DLA)	FEBRUARY 2018 ocation 4. Command 5. Area Construction										
	Cost Index							struction				
	OUTH NAVAI	_ SHIPY	ARD,		DEFE.	NSE LOG	ISTICS A	AGENCY			1	. 05
6. PERSONNI	7, MAINE ₹1. tenant	(1	)PERMANE	NT	1 (	2)STUDENT	rs		3)SUPPORT	ED	_	(4)TOTAL
of U.S. Nav		OFF	ENL	CIV	OFF	ENL	CIV	OFF	ENL	CIV		(1)101111
a. AS OF												
b. END FY												
	RY DATA (\$00	00)	l	l	I	1		I.	I	1		
A. TOTAL AC	CREAGE											
B. INVENTOR	RY TOTAL AS	OF 30 SE	P 2015									
	ZED NOT YET			ND 316								
	ZATION REQUE											11,600
E. AUTHORIZ	ZATION INCLU	JDED IN F	OLLOWING	PROGRAM								
F. PLANNED	IN NEXT THE	REE PROGR	AM YEARS									
G. REMAININ	NG DEFICIENC	CY										
H. GRAND TO	OTAL											11,600
8. PROJECTS	REQUESTED	IN THIS	PROGRAM:							1		
			a. CA	TEGORY					b. COST	c. I	ESI	GN STATUS
(1)Code			ROJECT TI			ł	) SCOPE		(\$000)	(1)STAR		(2)COMPLETE
441	CONSOLID	ATED WA	REHOUS	E REPLA	CEMENT	29	,200 SF		11,600	10/16	)	12/18
9. FUTURE I	9. FUTURE PROJECTS:											
	O IN FOLLOWI	NG PROGR	AM									
CATEGORY	PROJECT	!			PRO	JECT TITL	E					COST
CODE	NUMBER		(\$000)						:000)			
b. PLANNED	IN NEXT FO	UR YEARS				NONE						
CATEGORY	PROJECT				₽₽∩	JECT TITL	.F				C	COST
CODE	NUMBER				FRO						(\$	3000)
						NONE						
10. MTSSTO	N OR MAJOR F	TINCTION										
		01.01										
Portsmou	th Naval S	Shipyar	d's pri	mary m	ission i	is the d	verhaul	, repai	r, and	moderniz	zat	ion of Los
												avy, and in
_	ion with t		_		_	_	control,	storag	ge and d	istribut	io	n of the
Fleet in	ventory of	f Level	I/Subs	afe cor	mponents	5.						
Deferred	sustainme	ant re	etorati	on and	d modern	nization	n for fu	al fac	lities	at thic	10	cation is
\$0.	Suscaiiiii	enc, re	SCOLACI	OII, aiic	a illoderi	IIZacioi	i ioi iu	er rac.	TITCIES	at tills	10	Jacion is
, · ·												
11. OUTSTAI	NDING POLLUT	ION AND	SAFETY DE	EFICIENCI	ES: (\$000	)						
A. AIR PO	OLLUTION										0	
B. WATER	POLLUTION	N									0	
C. OCCUPA	ATIONAL SA	AFETY A	ND HEAL	TH							0	

1.	Component DEFENSE (DLA)	FY 2019 MILITA	2. Date FEBRUARY 2018				
2	Installation and Locat						
		HIPYARD, KITTERY, MAINE	4. Project Title				
	PORISMOUTH NAVAL S	HIPIARD, KIIIERI, MAINE	CONSOLIDATED WAREHOUSE REPLACEMENT				
5.	Program Element	6. Category Code	7. Project Number	8. Projec	t Cost (\$000)		
	0702976S	44110	DDCC1901		11,600		

J. CODI EDITEMBE				
Item	U/M	Quantity	Unit Cost	Cost (\$000)
PRIMARY FACILITIES	_	_	_	8,709
STORAGE WAREHOUSE (CC 44110)	SF	29,200	285.39	(8,333)
SPECIAL COSTS (SDD, CYBER, PCAS & OMSI)	LS		-	(376)
SUPPORTING FACILITIES	_	_	_	1,664
SITE IMPROVEMENTS & PAVING	LS	_	_	(627)
SITE PREP AND DEMOLITION	LS	_	-	(536)
SPECIAL FOUNDATIONS	LS	-	_	(433)
UTILITIES	LS	_	_	(68)
SUBTOTAL	_	_	_	10,374
CONTINGENCY (5%)	_	-	-	<u>519</u>
ESTIMATED CONTRACT COST	_	_	_	10,892
SUPERVISION, INSPECTION & OVERHEAD (SIOH) (5.7%)	-	_	-	<u>621</u>
mom 2 -				11 512
TOTAL	_	_	_	11,513
TOTAL (ROUNDED)	_	_	_	11,600
REQUIREMENTS FROM OTHER APPROPRIATIONS (NON-ADD)	_	_	_	(8,559)

# 10. Description of Proposed Construction:

Construct a one-story, high-bay steel framed storage warehouse addition with an insulated pitched metal standing seam roof set on a reinforced concrete floor slab and foundation to match the existing warehouse. This project constructs a new warehouse addition to building 170 and includes staging areas, scale, mechanized overhead doors, utility services, fire suppression, fire pumps, alarm and security systems, grounding and lightning protection, anti-terrorism force protection and related work. Special costs include cybersecurity, building commissioning, Post Construction Award Services (PCAS) and Operations, Maintenance and Support Information (OMSI).

Site improvements include all paving, walks, POV parking and restriping, fencing, and gates, topsoil, seed and landscaping, and storm water management. Demolition and site preparation includes tree removal, clearing & grubbing, removal of paving and walks, removal of unsuitable soil, erosion and sediment control. Special foundations include bedrock excavation, grade beams, footings, and piers. Utilities include electrical, fire, water, sanitary services, connections, and utility relocations.

Anti-terrorism force protection (AT/FP), cyber-security, and sustainable design principles will be incorporated into the design and construction.

11. REQUIREMENT: 191,261 SQUARE FEET (SF) ADEQUATE: 6,336 SF SUBSTANDARD: 191,261 SF

1. Component  DEFENSE (DLA)	FY 2019 MILITA PROJEC	2. Dat	FEBRUARY 2018			
3. Installation and Locat	ion	4. Project Title				
PORTSMOUTH NAVAL S	PORTSMOUTH NAVAL SHIPYARD, KITTERY, MAINE CONSOLIDATED WAREHOUSE REPLACEMENT					
5. Program Element	6. Category Code	7. Project Number	8. Projec	t Cost	(\$000)	
0702976S	44110	DDCC1901			11,600	

REQUIREMENT: DLA Maritime at Portsmouth Naval Shipyard (PNS) requires a 29,200 SF addition to the existing warehouse Building 170. This project completes the consolidation of a submarine component facility that will enhance the joint ability of the DLA and Navy to receive, inspect, and distribute submarine components for worldwide fleet support.

CURRENT SITUATION: DLA Maritime operates out of multiple, old facilities at the Portsmouth Naval Shipyard. The new facility will replace storage in buildings 132 and 149. The 1920's facilities are inadequate in size and capability. They are in failed or rapidly failing condition and are beyond economical repair. Wooden roofs and wall systems require on-going maintenance to prevent leaks during inclement weather. Damage to wood stored in Building 149 is common due to the leaky roof.

Operations are also logistically inefficient due to inadequate floor loading capacity and the lack of modern material handling systems, requiring all stored materials to be manually loaded/unloaded via forklifts, itemized and placed in aging storage racks. The existing buildings lack automatic fire suppression, alarms, and detection systems. The buildings lack sufficient lighting, do not have emergency lighting or signage, phone or data service.

The facilities lack insulation and have inadequate heating and ventilation systems. Utility systems have failed in several facilities and steam leaks have resulted in mold growth. Restrooms in some locations are not operational due to ruptured water lines. The lack of adequate heating necessitates reliance on temporary electric heaters, increasing the risk of fire. The use of temporary heaters has resulted in Occupational Safety and Health (OSH) deficiencies, and, in one case, a fire resulting from an overloaded electrical panel.

IMPACT IF NOT PROVIDED: DLA will continue operating in dilapidated and inefficient facilities as well as rely on the use of outdoor storage areas because existing facilities are undersized. The continued exposure of materials to the elements causes accelerated deterioration. Prior to their use, removal of surface rust from metal components results in higher repair shop operating costs.

Continued reliance on forklifts increases the risk of personnel injury when multiple movements of heavy material occur to accommodate additional storage in inefficient, dark, and wet locations. The cold working environment increases the risk to worker safety, sometimes forcing the use of gloves and bulky clothing to perform routine functions. The need to travel between buildings takes personnel away from their primary duty area and causes delays, resulting in an inefficient flow of components and personnel.

Energy, operating and maintenance costs will continue to rise without this project. Working conditions in poorly lit, inadequate, deteriorating facilities is a safety risk and negatively affects worker morale and productivity.

ADDITIONAL: This project will meet applicable UFC and DoD criteria to include cyber-security. This project will integrate sustainable principles into design and construction. This project is suitable for joint-use. The site is outside of the 100-year floodplain.

12. Supplemental Data:	
A. Estimated Design Data:	

1. Component DEFENSE (DLA)		FY 2019 MILITA PROJEC	Date FEBRUARY 2018				
3. Installation and Locat	ion		4. Project Title				
PORTSMOUTH NAVAL S	HIPYARD,	KITTERY, MAINE	CONSOLIDAT	ED WAREHOUS	SE REPLACEMENT		
5. Program Element	6. Categor	y Code	7. Project Number	8. Project C	ost (\$000)		
0702976S		44110	DDCC1901		11,600		
1. Acquisition Strat	egy:			1	Design Bid Build		
<ul><li>(b) Percent of De</li><li>(c) Design or RFP</li><li>(d) Total Design</li></ul>	<ul><li>(a) Design or Request for Proposal (RFP) Started:</li><li>(b) Percent of Design Completed as of Jan 2018 (BY-1):</li><li>(c) Design or RFP Complete:</li><li>(d) Total Design Cost (\$000):</li><li>(e) Energy Study and/or Life Cycle Analysis performed:</li></ul>						
3. Construction Data (a) Contract Awar (b) Construction (c) Construction	APR/2019 MAY/2019 MAY/2021						
B. Equipment associated w	ith this pr	oject that will be p	provided from other app	ropriations:			
PURPOSE APPROPRIATION FISCAL YEAR REQUIRED			A	MOUNT (\$000)			
RACKS OPN 2020 1,441				1,441			

OPN

OPN

2020

2020

Point of Contact is DLA Civil Engineer at 703-767-2326

6,916

202

AUTOMATIC STORAGE &

RETRIEVAL SYSTEM

SCALE

1. Compor	nent	FY 2019 MILITARY CONSTRUCTION PROGRAM						2. Date	2. Date		
	SE (DLA)									RUARY 2018	
3. Insta	allation And	Location 4. Command							5. Area Cost Ind	Construction	
	BASE McG	DEFENSE LOGISTICS AGENCY								1.23	
	URST, NEW					(0)		1	(2)	<u> </u>	
	NNEL tenant Air Force	OFF (1	D) PERMANE ENL	CIV	OFF	(2)STUDEN ENL	CIV	OFF	(3)SUPPORT ENL	CIV	(4)TOTAL
a. AS OF		OFF	11111	CIV	011	DIVID	CIV	011	- IND	CIV	
b. END E	FY										
7. INVENT	FORY DATA (\$	000)									
A. TOTAL											
B. INVENT	TORY TOTAL A	S OF 30 S	SEP 2015								
C. AUTHOR	RIZED NOT YE	T IN INV	ENTORY								
D. AUTHOR	RIZATION REQ	UESTED IN	N THIS PR	OGRAM							10,200
E. AUTHOR	RIZATION INC	LUDED IN	FOLLOWIN	IG PROGRA	ΔM						
F. PLANNE	ED IN NEXT T	HREE PROG	GRAM YEAR	LS							
G. REMAIN	NING DEFICIE	NCY									
H. GRAND	TOTAL										10,200
8. PROJEC	CTS REQUESTE	D IN THIS	S PROGRAM	[ <b>:</b>							
			a. C	ATEGORY					b. COST	c. I	DESIGN STATUS
(1)Code			ROJECT TI				3) SCOPE		(\$000)	(1)STAR	
125	HOT		HYDRAN'		M		3,800		10,200	03/16	04/18
		REP.	LACEMEN	T							
9. FUTURE	9. FUTURE PROJECTS:										
	DED IN FOLLO	WING PRO	GRAM								
CATEGORY	PROJECT		PROJECT TITLE							COST	
CODE	NUMBER	NONE							(\$000)		
b. PLANN	  ED IN NEXT	FOUR YEAR	RS			NOME					
CATEGORY	PROJECT				DDC	OJECT TIT	.r				COST
CODE	NUMBER										(\$000)
						NONE					
10. MISS	ION OR MAJOR	FUNCTION	N								
Joint B	Base McGui	re-Dix-	-Lakehuı	rst (JB	MDL) i	is a tri	-servic	e mili	tary ins	tallatio	n combining
McGuire	AFB, For	t Dix a	and Nava	al Air	Engine	ering St	ation L	akehur	st. The	87 <sup>th</sup> Air	Base Wing
provide	s install	ation m	nanageme	ent to	JB MDL	and mis	sion-re	ady, e	xpeditio:	nary Air	men to
support	Unified	Combata	ant Comm	nanders	in on-	-going m	nilitary	opera	tions. M	cGuire t	enant wing
include	es the 305	<sup>th</sup> Air N	Mobilit	y Wing,	, Air F	orce Rea	serve Co	mmand'	s 514 AM	W, and $1$	L08 Air
Refueli	ng Wing o	f the N	New Jers	sey Air	Natior	nal Guar	d. Fort	Dix i	s a FORS	COM Powe	r Projection
Platfor	Refueling Wing of the New Jersey Air National Guard. Fort Dix is a FORSCOM Power Projection Platform for the Northeastern US under the command and control of the US Army Reserve										
Command	Command. Primary missions include being the center of excellence for training, mobilizing										
	and deploying Army Reserve and National Guard units. Lakehurst is an activity of the Naval										
Air Sys	tems Comm	and and	l is use	ed for	various	s Naval	Aviatio	n deve	lopment p	programs	
							_				
	ed sustain	ment, r	restorat	cion, a	nd mode	ernizati	on for	facili	ties at	this loc	ation is
	nillion.										
	TANDING POLL		D SAFETY	DEFICIEN	CIES: (\$	000)		<u> </u>			
A. AIR	POLLUTION										0
B. WATE	R POLLUTI	ON									0
c. occu	C. OCCUPATIONAL SAFETY AND HEALTH 0					0					

1. Component DEFENSE (DLA)	FY 2019 MILITA PROJE	2. Date FEBRUARY 2018				
3. Installation and Locat	ion	4. Project Title				
JOINT BASE McGUIRE JERSEY	HOT CARGO HYDRANT SYSTEM REPLACEMENT					
5. Program Element	6. Category Code	7. Project Number	8. Project	t Cost (\$000)		
0702976S	125554	DESC1806		10,200		

Item	U/M	Quantity	Unit Cost	Cost (\$000)
PRIMARY FACILITIES	_	_	_	6,954
PIPELINE (CC 125554)	LF	3,800	1,653	(6,281)
HYDRANT FUELING PITS (CC 121122)	OL	1	672,740	(673)
SUPPORTING FACILITIES	_	_	_	2,225
CIVIL, MECHANICAL & UTILITIES	LS	_	_	(1,070)
SITE IMPROVEMENTS	LS	_	_	(621)
DEMOLITION & SITE PREPARATION	LS	_	-	(285)
ELECTRICAL UTILITIES	LS	-	-	(249)
SUBTOTAL	_	_	_	9,179
CONTINGENCY (5%)	-	_	-	<u>459</u>
ESTIMATED CONTRACT COST	_	_	_	9,638
SUPERVISION, INSPECTION & OVERHEAD (SIOH) (5.7%)	-	_	-	549
TOTAL				10,187
TOTAL (ROUNDED)	-	_	_	10,107
				10,200
REQUIREMENTS FROM OTHER APPROPRIATIONS (NON-ADD)	-	_	_	

### 10. Description of Proposed Construction:

This project will replace the existing fuel piping and one hydrant pit located on the Hot Cargo Loading Area (HCLA) at JB McGuire-Dix. Provide a 14" piping hydrant loop, one 900-Gallon Per Minute (GPM) hydrant outlet pit and all piping, valves, valve vaults, high/low vent and drain pits to supply fuel from the existing hydrant fuel system. Install piping under the taxiway using micro-tunneling techniques.

Civil, mechanical and utilities include replacing pump impellers at the existing pump house to maintain flow rates and pressures as needed, the installation of fire water lines for fire protection, duct banks, cathodic protection, and grounding.

Site Improvements include new pavements, and pavement markings. Demolition includes saw cutting and removal of pavements & piping as needed and related site work. Provide new emergency fuel shutoff (EFSO) stations near the new hydrant fueling position to allow shutoff of the hydrant systems in the event of an emergency.

11. REQUIREMENT: 3,800 LINEAR FEET (LF) ADEQUATE: 83,500 LF SUBSTANDARD: 3,800 LF

PROJECT: Replace Hot Cargo Loading Area jet fueling hydrant and connect piping to the existing fueling system. (C)

REQUIREMENT: Aircraft carrying hot cargo must maintain a quantity-distance (QD) separation from other aircraft, permanent structures, and normal operating areas for flight line

1. Component DEFENSE (DLA)	FY 2019 MILITA PROJE	2. Date FEBRUARY 2018				
3. Installation and Locat	ion	4. Project Title				
JOINT BASE McGUIRE JERSEY	-DIX-LAKEHURST, NEW	HOT CARGO HYDRANT SYSTEM REPLACEMENT				
5. Program Element	6. Category Code	7. Project Number	8. Project Cost (\$000)			
0702976S	125554	DESC1806	10,200			

personnel. Refueling while hot cargo is onboard must occur away from other permanent structures at a HCLA sited to meet safety arc criteria.

CURRENT SITUATION: Due to failure of pipe welds, the existing hydrant loop piping to HCLA pits 1 and 2 are no longer connected and aircraft on the HCLA must be refueled using tanker trucks.

IMPACT IF NOT PROVIDED: Inability to provide safe and efficient fueling for aircraft carrying hazardous cargo. This location supports large aircraft that are best suited to fueling via hydrant system. Refueling operations will continue using tanker trucks resulting in increased man-hours spent on refueling, and longer aircraft turn-around times. Use of tanker trucks at this location increases the possibility of fuel spills, accidents, and vapor emissions. Increased operational risk will continue due to refueling vehicle proximity and maneuvering around aircraft wingtips. Use of tanker trucks for refueling will continue incurring high operation and maintenance costs.

ADDITIONAL: This project will meet all applicable Air Force, UFC, NFPA, cyber-security and similar codes & requirements. The project has been fully coordinated with the user and appropriate agencies and approved by the Installation Commander.

12. Supplemental Data:	
A. Estimated Design Data:	
1. Acquisition Strategy:	Design Bid Build
2. Design Data	
(a) Design or Request for Proposal (RFP) Started:	MAR/2016
(b) Percent of Design Completed as of Jan 2018 (BY-1):	35%
(c) Design or RFP Complete:	APR/2018
(d) Total Design Cost (\$000):	922
(e) Energy Study and/or Life Cycle Analysis performed:	N/A
(f) Standard or definitive design used?	Yes
3. Construction Data:	
(a) Contract Award:	JAN/2019
(b) Construction Start:	FEB/2019
(c) Construction Complete:	MAR/2021
B. Equipment associated with this project that will be provided from other appro-	opriations:

## . Equipment associated with this project that will be provided from other appropriations:

<u>PURPOSE</u>	APPROPRIATION	FISCAL YEAR REQUIRED	AMOUNT (\$000)
Soil Remediation	DWCF	20	100

1. Compor	nent		EV O	010 MTT	TENDY (	ONICHDIIC	IMTON DD	OCDAM		2. Date		
DEFENS	SE (DLA)		FY 2019 MILITARY CONSTRUCTION PROGRAM FEBRUAL						RUARY 2018			
3. Insta	allation And	Location 4. Command							5. Area Construction			
McALE	STER ARMY	AMMUNI	TION		DEFE	NSE LOG	ISTICS A	AGENCY		Cost Ind	ex	
PLANT	, OKLAHOMA	A									0.88	
6. PERSON	NEL tenant	(1	) PERMANEI	NT	(	2)STUDENT	'S	(	3)SUPPORT	ED	(4)TOTAL	
of U.S. A		OFF	ENL	CIV	OFF	ENL	CIV	OFF	ENL	CIV		
a. AS OF	7											
b. END F	rΥ											
7. INVENT	ORY DATA (\$	000)										
A. TOTAL	ACREAGE	·										
B. INVENT	TORY TOTAL AS	S OF 30 S	SEP 2015									
C. AUTHOR	RIZED NOT YET	r in invi	ENTORY									
D. AUTHOR	RIZATION REQU	JESTED IN	N THIS PR	OGRAM							7,000	
	RIZATION INC				M						7,000	
	ED IN NEXT T											
	ING DEFICIE		JICHI I LICHE									
		NCI										
H. GRAND											7,000	
8. PROJEC	TS REQUESTE	O IN THIS							- 605-	_	NEGLON CENTER	
(1)Code	Γ	(2) DE		ATEGORY			) ddobe		(\$000)	(1)STAR	DESIGN STATUS	
411	ח אווום.		OJECT TI		MENTT		) SCOPE 3,571		7,000	03/17		
411	Вошк D.	теоеп с	OISIEM F	CEPLACE.	MENI		),J/1		7,000	03/1/	12/10	
व प्राप्ताच	PROJECTS:											
	DED IN FOLLOW	WING PROC	FRAM									
CATEGORY	PROJECT				PRO	JECT TITL	R			COST		
CODE	NUMBER						_			(\$000)		
						NONE						
CATEGORY	ED IN NEXT F PROJECT	OUR YEAR	.S								COST	
CODE	NUMBER				PRO	JECT TITL	E			(\$000)		
						NONE						
	ON OR MAJOR											
	_				_			_	-		r, Oklahoma.	
	sion is to	_										
_	nts. The	-					_			_		
	turing, i										ant also	
receive	s, demili	tarizes	, and c	uspose	s oi co	nventio	naı ammı	unition	compone	ents.		
Doforro	d quatain	nont r	oatorat	ion o	nd modo	rnigoti	on for	faaili+	ioa at t	-hia loa	ation is \$1M.	
Defette	d Sustain	Helic, I	estorat	.1011, a.	na mode	IIIIZati	OII LOL .	Lacille	ies at i	LIIIS IOC	acton is pim.	
11. OTTTST	ANDING POLL	TTTON ANT	SAFETY	DEFTCTEM	CTES: (\$0	000)						
	POLLUTION	J-10M AMI	- 5111 1111			,					0	
		ONT.										
	R POLLUTIO										0	
C. OCCU	PATIONAL S	SAFETY	AND HEA	ALTH							0	

1.	Component	FY 2019 MILITA	RY CONSTRUCTION		2. Date		
	DEFENSE (DLA)	PROJEC	CT DATA	FEBRUARY 2018			
з.	Installation and Locat	ion	4. Project Title				
	McALESTER ARMY AMM	UNITION PLANT, OKLAHOMA	BULK DIE	SEL SYST	CEM REPLACEMENT		
5.	Program Element	6. Category Code	7. Project Number	8. Projec	t Cost (\$000)		
	0702976S	44130	DESC18S2		7,000		

		•		
Item	U/M	Quantity	Unit Cost	Cost (\$000)
PRIMARY FACILITIES	-	_	_	3,666
ABOVE GROUND BULK STORAGE (CC 44130)	BL	3,571	480	(1,714)
TRUCK LOAD/UNLOAD (CC 12630)	OL	1	1,736,00	(1,736)
POL OPS BUILDING (CC 14164)	SF	220	798	(176)
SPECIAL COSTS	LS	-	-	(40)
SUPPORTING FACILITIES	_	_	_	2,611
DEMOLITION AND SITE PREPARATION	LS	_	-	(937)
ELECTRICAL AND COMMUNICATIONS	LS	-	-	(647)
SITE IMPROVEMENTS	LS	_	-	(509)
CIVIL STORMWATER AND UTILITIES	LS	_	-	(280)
ENVIRONMENTAL MITIGATION	LS	-	-	(238)
SUBTOTAL	_	-	_	6,277
CONTINGENCY (5%)	-	-	-	<u>314</u>
ESTIMATED CONTRACT COST	-		_	6,591
SUPERVISION, INSPECTION & OVERHEAD (SIOH) (5.7%)	-	-	_	<u>376</u>
TOTAL	_	_	_	6,966
TOTAL (ROUNDED)	-	_	_	7,000
REQUIREMENTS FROM OTHER APPROPRIATIONS (NON-ADD)	_	_	_	2,209

## 10. Description of Proposed Construction:

Construct a Diesel Bulk Storage Facility for McAlester Army Ammunition Plant (MCAAP) consisting of multiple fuel storage tanks (totaling 150,000 gallons), tank truck load and unload, and POL operations building.

The above ground storage tanks will be double-walled horizontal tanks with manways, pumps, internal ladders stairs, catwalks, platforms, and handrails with curbed concrete containment basins below.

The joint tank truck off-loading/refueler truck fill stand will be complete with canopy, loading platform and stairs, piping to/from bulk tanks, metering, valves and pipe supports, pumps, filters, concrete containment and related appurtenances.

The (POL) operations building will consist of one workspace, storage and mechanical room with fire alarm detection system, grounding and communications, lightning protection, .

Special costs include a temporary fuel storage system to allow for existing tank demolition. Project will provide required spill containment and storm water management systems. Supporting facilities include demolition of the existing bulk storage tank, four above ground fuel tanks, one truck offload facility, one truck fill stand, two pump houses, the existing POL operations building, foundations, aboveground piping, supports & appurtenances,

1. Component	FY 2019 MILITA	RY CONSTRUCTION		2. Date	
DEFENSE (DLA)	PROJEC	FEBRUARY 2018			
3. Installation and Locat	ion	4. Project Title			
McALESTER ARMY AMM	UNITION PLANT, OKLAHOMA	BULK DIE	SEL SYST	TEM REPLACEMENT	
5. Program Element	6. Category Code	7. Project Number	8. Projec	t Cost (\$000)	
0702976S	44130	DESC18S2		7,000	

underground issue piping, gravel surfacing, site clearing & grading.

Electrical and communications work include underground primary and secondary service, communications, pad mounted transformers, emergency generator, site lighting, automatic tank gauging system, lightning protection, offload and fill stand grounding & lighting protection, emergency power down switches, and pump connections.

Site improvements include all paving, roadways, walks, containment basin, emergency eyewash & shower, fencing, automated gates, bollards, soil preparation and seeding.

Civil storm water and utilities include water piping and connections, fire hydrants, storm drainage system.

Environmental mitigation includes soil excavation and removal/remediation.

Anti-Terrorism Force Protection (ATFP), cyber-security and sustainable design principles will be incorporated into the design and construction.

11. REQUIREMENT: 3,571 Barrels (BL) ADEQUATE: 0 SF SUBSTANDARD: 13,929 BL

PROJECT: Replace Bulk Diesel Storage and Loading Facility (C).

REQUIREMENT: MCAAP requires bulk diesel capability to complete their mission and everyday manufacturing activities. On average, MCAAP issues 40,000 gallons of diesel fuel a month. New diesel bulk tanks will allow MCAAP to meet their mission in the event of an emergency and will result in a 79% decrease from the current storage infrastructure.

The new system will also meet all current State and Federal environmental regulations and allow MCAAP to be in environmental compliance for the first time since 2006.

CURRENT SITUATION: The existing bulk diesel system, built in 1972, utilizes a single 585,000-gallon bulk diesel tank. The tank is oversized and exceeds the needs of the installation. As a result, condensation accumulates in the tank and diminishes fuel quality. According to a recent inspection the diesel system is in a state of disrepair and is in need of repairs that will cost in excess of \$900,000.

In addition, MCAAP self-reported a compliance deficiency to the Environmental Protection Agency for the tank containment system. Damage to the existing clay-lined berm prevents proper containment and no longer provides protection as required.

The unloading rack and associated piping lacks secondary containment and does not comply with current state and federal environmental regulations. In addition, there are no thermal reliefs in the system to relieve pressure as fuel expands due to temperature.

IMPACT IF NOT PROVIDED: Condensation in the storage tank will continue to affect fuel quality. The risk of system failure will continue to rise with use of the fuel system in its present condition. Thermal expansion, if not relieved could increase pressure to the point of system failure. The lack of containment within the berm will result in a direct release to the environment with any tank discharge. The proximity of MCAAP to the local community's

1.	Component	FY 2019 MILTTA	RY CONSTRUCTION		2. Date			
	DEFENSE (DLA)		CT DATA		FEBRUARY 2018			
з.	Installation and Locat	ion	4. Project Title					
	MCALESTER ARMY AMM	UNITION PLANT, OKLAHOMA	A BULK DIESEL SYSTEM REPLACEMENT					
5.	Program Element	6. Category Code	7. Project Number	8. Projec	t Cost (\$000)			
	0702976S	44130	DESC18S2		7,000			

potable water supply will exacerbate any environmental release, making DLA and the Army susceptible to costly remediation. MCAAP will be at increasing risk to enforcement actions by the EPA. The EPA can move the self-reported containment deficiency to a Notice of Violation (NOV). Additionally, the loss of this system would negatively affect MCAAP's day-to-day operations.

This project will meet all applicable DoD criteria to include cyber-security. The site is outside of the 100-year floodplain.

12	. Supplemental Data:	
A.	Estimated Design Data:	
1.	Acquisition Strategy:	Design Bid Build
2.	Design Data	
	(a) Design or Request for Proposal (RFP) Started:	MAR/2017
	(b) Percent of Design Completed as of Jan 2018 (BY-1):	35%
	(c) Design or RFP Complete:	DEC/2018
	(d) Total Design Cost (\$000):	780
	(e) Energy Study and/or Life Cycle Analysis performed:	Yes
	(f) Standard or definitive design used?	No
3.	Construction Data:	
	(a) Contract Award:	MAR/2019
	(b) Construction Start:	APR/2019
	(c) Construction Complete:	MAY/2021

B. Equipment associated with this project that will be provided from other appropriations:

PURPOSE	APPROPRIATION	FISCAL YEAR REQUIRED	<u>AMOUNT (\$000)</u>						
CONTAMINATED SOIL REMOVAL & REMEDIATION	DWCF	2019	496						
AUTOMATIC TANK GAUGING	DWCF	2020	43						
FURNITURE, FIXTURES & EQUIPMENT	DWCF	2020	65						
SECURITY/ACCESS CONTROL SYSTEM	DWCF	2020	100						
RACK SYSTEM & MHE	DWCF	2020	1,500						
INFO SYS	DWCF	2020	5						

1. Componer	nt								2. Date				
DEFENSI	E (DLA)	FY 2019 MILITARY CONSTRUCTION PROGRAM							FEBRUARY 2018				
3. Instal	stallation And Location 4. Command									5. Area Construction			
DLA DISTRIBUTION, RED RIVER DEFENSE LOGISTICS AGENCY									Cost Index				
ARMY DI	EPOT, TEXA	AS										0	.82
6. PERSONNI		•	) PERMANE		(	2)STUDEN			( 3	)SUPPORT	ED		(4)TOTAL
of U.S. Arr	my	OFF	ENL	CIV	OFF	ENL	CIV	OFF	<u>'</u>	ENL	CIV		
a. AS OF													
b. END FY													
	<b>RY DATA</b> (\$00	00)											
A. TOTAL A													
B. INVENTOR	RY TOTAL AS	OF 30 SE	P 2015										
C. AUTHORI	ZED NOT YET	IN INVEN	TORY										
D. AUTHORI	ZATION REQUE	ESTED IN	THIS PRO	GRAM									71,500
E. AUTHORI	ZATION INCLU	JDED IN F	OLLOWING	PROGRAM									
F. PLANNED	IN NEXT THE	REE PROGR	AM YEARS										
G. REMAINII	NG DEFICIENC	CY											
H. GRAND TO	OTAL												71,500
8. PROJECTS	S REQUESTED	IN THIS	PROGRAM:								1		•
			a. CA	TEGORY					b	. COST	c. 1	DESI	GN STATUS
(1)Code		(2) PF	ROJECT TI	TLE			) SCOPE		_	\$000)	(1)STA	_	(2)COMPLETE
441	GENI	ERAL PU	RPOSE W	AREHOUS	SE	448	,820 SF	'	7.	1,500	12/16	5	08/18
9. FUTURE 1	DDO TEGER												
	D IN FOLLOWI	ING PROGR	AM										
CATEGORY	PROJECT	'			₽₽∩	JECT TITL	æ					C	OST
CODE	NUMBER				FRO		15				(\$000)		
1 Dr 110700						NONE							
CATEGORY	PROJECT											C	OST
CODE	NUMBER				PRO	JECT TITI	E				(\$000)		
						NONE							
10. MISSION	N OR MAJOR E	TUNCTION											
Dafanaa	D	ian Dan	- D-d	D: [	Taa / 1			000					
	Distribut: ve, store												
	DRT is lo												
	nt of Defe		-										_
_	systems to include Tactical Wheeled Vehicles, the Bradley Fighting Vehicle, and Multiple Launch Rocket System. RRAD supports deployments to Southwest Asia to maintain vehicle and												
system s	upport.												
	sustainme			on, and	d moder	nizatio:	n for di	istril	out	ion fac	ilities	at	this
location	is \$89.9	millio	n.										
11. OUTSTA	NDING POLLUT	TION AND	SAFETY DI	FICIENC:	<b>ES:</b> (\$00	0)							
A. AIR PO	OLLUTION											0	
B. WATER	ויין זיין טל	N										n	
~. ************************************	B. WATER POLLUTION 0												
a a = ===	ATIONAL S											0	

	mponent EFENSE (DLA)		RY CONSTRUCTION CT DATA	2. Date FEBRUARY 2018			
3. Ins	stallation and Locat	ion	4. Project Title				
DL <i>A</i> TEX	DISTRIBUTION, MAS	GENERAL PURPOSE WAREHOUSE					
5. Pro	gram Element	6. Category Code	7. Project Number	8. Projec	ct Cost (\$000)		
	0701111S	441110	DDRT1901		71,500		

Item	U/M	Quantity	Unit Cost	Cost (\$000)
PRIMARY FACILITIES	_	_	_	50,716
GENERAL PURPOSE WAREHOUSE (CC 44110)	SF	448,820	113	(50,716)
SUPPORTING FACILITIES	_	_	_	13,641
DEMOLITION AND SITE PREPARATION	LS	_	_	(8,588)
SITE IMPROVEMENTS	LS	_	_	(2,579)
CIVIL AND MECHANICAL UTILITIES	LS	_	-	(1,469)
ELECTRICAL, COMMUNICATION AND UTILITIES	LS	_	_	(1,005)
SUBTOTAL	_	_	_	64,357
CONTINGENCY (5%)	-	_	_	3,218
ESTIMATED CONTRACT COST	-	_	_	67,575
SUPERVISION, INSPECTION & OVERHEAD (SIOH) (5.7%)	_	_	_	3,852
TOTAL	_	_	_	71,427
TOTAL (ROUNDED)	_	_	_	71,500
REQUIREMENTS FROM OTHER APPROPRIATIONS (NON-ADD)	_	_	_	(5,767)

## 10. Description of Proposed Construction:

Construct a General Purpose Warehouse (GPW) with concrete floors and 26-foot clear stacking height, weather-sealed truck doors, and loading/unloading docks with dock levelers. The facility will include space for forklift battery charging, administrative offices, restrooms, locker rooms, employee lunch/break room, and mechanical, electrical and telecom utility areas to support all utility functions. Provide access per Americans with Disability Act. Also included will be special reinforced foundation features, lightning protection, anti-terrorism features, provisions for CCTV, access control and intrusion detection, fire protection system and mass notification and alarms.

Demolition and site preparation includes clearing and grubbing, removal of pavements, storm culverts, fencing and other utilities to ready the site for construction. Site improvements include access roads, paving, concrete walks, curbing, signage, landscaping and fencing. Civil and Mechanical utilities include water and sanitary lines and connections, sanitary pump station, natural gas connections and service, provisions for storm water system including low-impact development bioswales and retention pond. Electrical and communications work includes primary and secondary power, exterior communications and alarm systems, site lighting, and related work.

Anti-terrorism force protection (AT/FP), cyber-security, and sustainable design principles will be incorporated into the design and construction.

**11. REQUIREMENT:** 3,670,353 SQUARE FEET (SF) **ADEQUATE:** 898,908 SF **SUBSTANDARD:** 985,357 SF

PROJECT: Construct a general purpose warehouse facility. (C)

REQUIREMENT: The Defense Logistics Agency (DLA) Distribution Red River, Texas (DDRT) plays a

1. Component DEFENSE (DLA)		FY 2019 MILITARY CONSTRUCTION PROJECT DATA  2. Date FEBRUA				
3. Installation and Locat	ion	4. Project Title				
DLA DISTRIBUTION, TEXAS	DLA DISTRIBUTION, RED RIVER ARMY DEPOT, TEXAS			SE WAREHOUSE		
5. Program Element	6. Category Code	7. Project Number	8. Projec	t Cost (\$000)		
0701111S	441110	DDRT1901		71,500		

critical role in supplying Army units with repair parts and assemblies needed to rebuild, retrofit, and maintain their tactical vehicle fleet. There is an immediate and long-term requirement for additional warehousing space to store large and bulk-quantity vehicle parts that are new or in various stages of refurbishment.

CURRENT SITUATION: The Red River Army Depot's rebuild operation currently has a 30,000 vehicle backlog awaiting refurbishment with another 30,000 scheduled for rebuild as part of a program supporting deployed forces, unit resets, Foreign Military Sales, normal equipment rebuild/upgrade cycles, and disposal.

The demand for protected storage of new repair parts and components, and the storage of components in various stages of refurbishment exceeds the current available warehousing capacity. DDRT has a total shortfall of 1,612,220 SF of general warehouse storage for bulk materiel. Because of this shortfall, materiel is currently stored in unprotected outdoor storage areas. This includes critical tactical vehicle parts such as vehicle armor, engines, and drive-train assemblies. In many cases, the packaging of stored items has badly deteriorated due to exposure to the weather. New and potentially useable parts are continuously being disposed of as unserviceable because of the outside storage conditions. The deterioration of track and track shoes in particular has caused recent involvement from both the U.S. Army Tank and Automotive Command (TACOM) and Logistics Support Activity (LOGSA). Reclassification of 161,522 items to condition code F (unserviceable and requiring repair) has occurred because of the storage conditions.

IMPACT IF NOT PROVIDED: DDRT will continue to have a massive shortfall of storage and operational space that is needed for bulk storage of tactical vehicle parts. Large quantities of materiel that should be in covered storage will continue to be stored in unprotected outdoor areas. Continued outside storage of these items will incur additional costs in repackaging and preservation, packaging, packing, and marking (PPP&M). DLA will also incur costs to refurbish items deemed unserviceable due to weather.

In addition, the issuance of degraded items such as wheel assemblies to the Army adds to the safety risk. The lack of appropriate storage hinders DLA's ability to maintain major end items required for our Armed Services.

ADDITIONAL: This project has been coordinated with the Red River Directorate of Public Works for integration of utilities and the installation's long-range master plan. Coordination of installation physical security plans and all required physical security measures are included. All required antiterrorism (AT) measures are included. The project design, development, and construction will integrate sustainable principles, to include Life Cycle cost effective practices, in accordance with Executive Orders, and other applicable laws. This project will meet all applicable DoD criteria to include cyber-security. This project is outside the 100-year floodplain.

12. Supplemental Data:	
A. Estimated Design Data:	
1. Acquisition Strategy:	Design Bid Build

1. Component DEFENSE (DLA)		ARY CONSTRUCTION CT DATA		2. Da	rebruary	2018
3. Installation and Locat:	ion	4. Project Title				
DLA DISTRIBUTION, F	RED RIVER ARMY DEPOT,	GENE	RAL PURPO	SE WA	AREHOUSE	
TEXAS						
5. Program Element	6. Category Code	7. Project Number	8. Projec	t Cost	t (\$000)	
0701111s	441110	DDRT1901			71,500	
(b) Percent of Des (c) Design or RFP (d) Total Design (e) Energy Study a	<del>-</del>	2018 (BY-1):				DEC/2016 35% AUG/2018 1,035 Yes Yes
3. Construction Data (a) Contract Award (b) Construction (c) Construction (d)	d: Start:					DEC/2018 JAN/2019 DEC/2021

. Equipment associated with this project that will be provided from other appropriations:									
PURPOSE	APPROPRIATION	FISCAL YEAR REQUIRED	AMOUNT (\$000)						
ACCESS CONTROL/INTRUSION DETECTION	DWCF	2020	100						
RACK SYSTEM & MATERIAL HANDLING EQUIPMENT	DWCF	2020	5,267						
FIXTURES, FURNITURE & EQUIPMENT	DWCF	2020	100						
INFORMATION SYSTEMS	DWCF	2020	300						

1. Compone	ent		EV 2	∩10 MTI	T.TTADV (	CONGTDII	CTION PR	ОСРАМ		2. Date	
DEFENS	SE (DLA)		FI Z	OI9 MI	UIIAKI (	CONSTRU	CIION PR	OGRAM		FEBRU	ARY 2018
<ol><li>Instal</li></ol>	llation And	Location		4. Com	mand					5. Area Con	struction
JOINT	BASE SAN .	ANTONIO	,		DEFE	NSE LOG	SISTICS A	AGENCY		Cost Index	2 01
TEXAS					_					1	0.91
6. PERSONN			L)PERMANE			(2)STUDEN			3)SUPPORT		(4)TOTAL
of U.S. Ai	ir Force	OFF	ENL	CIV	OFF	ENL	CIV	OFF	ENL	CIV	
	7										
7. INVENTO	ORY DATA (\$0	00)									
		00 20 00	ID 001F								
	DRY TOTAL AS										
	ZED NOT YET										
	ZATION REQU										10,200
	IZATION INCL			PROGRAM							
F. PLANNEI	O IN NEXT TH	REE PROGR	AM YEARS								
G. REMAINI	ING DEFICIEN	CY									
H. GRAND T	TOTAL										10,200
8. PROJECT	S REQUESTED	IN THIS								Т	
(1) 0 - 1 -	T	(0) 77		TEGORY		1 ,	2) 44055	1	COST		IGN STATUS
(1)Code 610	FNFD		ROJECT TI SPACE O		ONIC		3) <b>SCOPE</b> ,135 SF	-	<i>(\$000)</i> LO,200	(1)START 05/17	(2)COMPLETE 10/18
010	ENER	-	ACILITY		OND		,133 51	-	10,200	03/1/	10/10
	1		1011111								
9. FUTURE	PROJECTS:					1		\ 		1	•
	D IN FOLLOW		AM								COGE
CATEGORY CODE	PROJECT NUMBER				PRO	JECT TIT	LE				COST \$000)
						NONE					
	D IN NEXT FO	UR YEARS									
CATEGORY CODE	PROJECT NUMBER				PRO	JECT TIT	LE				<b>COST</b>
CODE	NOFIBER					NONE				(	<del>\$000</del> /
						1.01.2					
10. MISSIC	ON OR MAJOR	FUNCTION									
DI.A Fner	rav Aerosn	ace Fne	rav mar	naged t	he worl	dwide a	cmiditi	on of r	miaaila	fuels, lie	auid
										and other 1	
										radle-to-g	
										gy provide	
											afts sales
										l companie	
	l sustainm	ent, re	storati	on, an	d moder	nizatio	n for fu	el fac	ilities	at this l	ocation is
\$0.											
11. OUTSTA	ANDING POLLU	TION AND	SAFETY DI	EFICIENC:	IES: (\$00	0)					
A. AIR F	OLLUTION									0	
В. МАТЕР	R POLLUTIO	N						<del>-  </del>		0	
-			יייוו כווע	TOTA							-
C. OCCUP	PATIONAL S	агштү А	ир нечг	JTH				I		0	1

1. Component DEFENSE (DLA)		RY CONSTRUCTION CT DATA		2. Date FEBRUARY 2018
3. Installation and Locat	ion	4. Project Title		
JOINT BASE SAN ANTO	ONIO, TEXAS	ENERGY AEROS	SPACE OF	PERATIONS FACILITY
5. Program Element	6. Category Code	7. Project Number	8. Projec	t Cost (\$000)
0701111S	610811	DESC19I1		10,200

9. COSI ESIIMATES		•		
Item	U/M	Quantity	Unit Cost	Cost (\$000)
PRIMARY FACILITIES	-	_	_	7,504
OPERATIONS CENTER (CC 610811)	SF	22,135	332	(7,349)
SPECIAL COSTS	LS	_	-	(155)
SUPPORTING FACILITIES	_	_	_	1,623
SITE IMPROVEMENTS	LS	-	_	(537)
ELECTRICAL AND COMMUNICATIONS	LS	_	_	(452)
DEMOLITION AND SITE PREPARATION	LS	-	_	(266)
STORM DRAINAGE	LS	_	-	(193)
UTILITIES	LS	-	-	(174)
SUBTOTAL	_	_	_	9,127
CONTINGENCY (5%)	-	-	-	<u>456</u>
ESTIMATED CONTRACT COST	_	_	_	9,584
SUPERVISION, INSPECTION & OVERHEAD (SIOH) (5.7%)	_	_	_	546
SUPERVISION, INSPECTION & OVERHEAD (STOIL) (5.7%)				340
TOTAL	_	_	-	10,130
TOTAL (ROUNDED)	_	_	-	10,200
REQUIREMENTS FROM OTHER APPROPRIATIONS (NON-ADD)	_	_	=	(2,075)

### 10. Description of Proposed Construction:

Provide an operations facility of Type II construction, concrete/steel framing, exterior masonry, standing seam metal roofing and special foundations. Functional areas include training and conference areas, IT, communications, mechanical and electrical rooms, admin areas, break room and related spaces. The building shall provide a secure area for SIPRnet communication, an intrusion detection system, fire protection sprinkler system, infrastructure for CCTV and access control system; electrical transformers, telecommunications, mass notification system combined with fire detection, notification and reporting system, building automation system compatible with Base standards and direct communication with base-wide EMCS network.

Site improvements include all paving and walks, POV parking for approximately 63 vehicles, access drives, landscaping, fencing, dumpster pad and enclosure. Electrical and communications include primary and secondary power and connections, pad mounted transformers, outdoor communications work, site lighting and lightning protection.

Demolition and site preparation include clearing & grubbing, removal of existing foundations, removal of pavements.

Storm drainage includes storm water piping, culverts and the use of low-impact development features, storm water management, and related items. Utilities include all water, sanitary, fire lines, and natural gas, connections and service.

Comprehensive building and furnishings related interior design services are required. Anti-

1.	Component DEFENSE (DLA)		RY CONSTRUCTION CT DATA		2. Date FEBRUARY 2018
з.	Installation and Locat	ion	4. Project Title		
	JOINT BASE SAN ANTO	ONIO, TEXAS	ENERGY AEROS	SPACE OP	ERATIONS FACILITY
5.	Program Element	6. Category Code	7. Project Number	8. Projec	t Cost (\$000)
	0701111S	610811	DESC19I1		10,200

terrorism force protection (AT/FP), cyber-security, and sustainable design principles will be incorporated into the design and construction.

11. REQUIREMENT: 22,135 square feet (SF) ADEQUATE: 0 SF SUBSTANDARD: 0 SF

PROJECT: Construct a DLA Energy Aerospace and J8 Operations and Management Center. (C)

REQUIREMENT: A new facility is required to relocate DLA Energy Aerospace and J8 Operations out of substandard, leased space in San Antonio. Provide a functional facility with administrative, storage and additional functional areas for 104 employees along with adequate parking to meet the operational requirements of the DLA Energy Aerospace and J8 Operations and Management mission.

CURRENT SITUATION: The current facility is located on the old Kelly AFB, which was slated for closure under BRAC 1995. Since BRAC closure, the property was turned over to the Port Authority of San Antonio who now leases the building to DLA. The existing 40,000 plus SF facility is dilapidated and has significant quality of life and health related concerns including mold. The facility is outside of the enclosure of a secure military installation. The facility requires significant renovation that would exceed 50% of the PRV to bring it into compliance.

IMPACT IF NOT PROVIDED: The current facility does not meet current codes and standards and lacks required security features. There are no other facilities on Joint Base San Antonio available for use that are not cost prohibitive. Other leased space options are cost prohibitive and fail to meet AT/FP guidance. Without this project, DLA Energy Aerospace management functions will continue to operate in a dilapidated facility, affecting the health and safety of its employees.

ADDITIONAL: The scope of the project is based on Defense Logistics Agency requirements. All known alternative options were considered during the development of this project. An economic analysis of reasonable options for status quo, renovation, lease, and new construction was completed, and validated that new construction was the most economical option that will meet operational requirements. The project design, development, and construction will integrate sustainable principles, to include Life Cycle cost effective practices, in accordance with Executive Orders, and other applicable laws. This project has been coordinated with the installation physical security plan, and all physical security measures are included. All required antiterrorism protection measures are included. This project will meet all applicable DoD criteria to include cyber-security.

JOINT USE CERTIFICATION: This facility can be used by other components on an "as available" basis; however, the scope of the project is based on DLA requirements.

12.	Supplemental Data:	
A.	Estimated Design Data:	
1.	Acquisition Strategy:	Design Bid Build
2.	Design Data	
	(a) Design or Request for Proposal (RFP) Started:	MAY/2017
	(b) Percent of Design Completed as of Jan 2018 (BY-1):	35%

1. Component	FY 2019 MILITARY CONSTRUCTION 2. Date				2. Date			
DEFENSE (DLA)			CT DATA	FEBRUARY 201	FEBRUARY 2018			
3. Installation and Locat	3. Installation and Location 4. Project Title							
JOINT BASE SAN ANTO	ONIO, TEX	KAS	ENERGY AERO	PERATIONS FACILITY				
5. Program Element	6. Categor	ry Code	7. Project Number	8. Projec	t Cost (\$000)	Cost (\$000)		
0701111S		610811	DESC19I1		10,200			
(d) Total Design (e) Energy Study	) Design or RFP Complete: ) Total Design Cost (\$000): ) Energy Study and/or Life Cycle Analysis performed: ) Standard or definitive design used?				OC	T/2018 1,035 Yes No		
3. Construction Data (a) Contract Awar (b) Construction (c) Construction	d: Start:	:			MA	B/2019 R/2019 R/2021		
B. Equipment associated w	ith this pr	roject that will be p	provided from other app	ropriation	ns:			
PURPOSE		APPROPRIATION	FISCAL YEAR REQUIRED	===== (+===/				
FURNITURE, FIXTUR EQUIPMENT	RES &	DWCF	2020		1,961			
SECURITY SYSTE	MS	DWCF	2020		114			

1. Compone	nt									2. Date		
DEFENS	E (DLA)		FY 2	019 MII	LITARY (	CONSTRU	CTION PR	OGRAM		FEB	RUA	RY 2018
	lation And I	Location		4. Com	mand					5. Area		
JOINT 1	BASE LANG	LEY-EUS'	TIS,		DEFE	NSE LOG	SISTICS A	AGENCY		Cost Inde	эx	
VIRGIN:	IA										0 .	.91
6. PERSONN		<u> </u>	) PERMANE			(2)STUDEN			(3)SUPPORT			(4)TOTAL
of U.S. Ai	r Force	OFF	ENL	CIV	OFF	ENL	CIV	OFF	ENL	CIV		
b. END FY											1	
A. TOTAL A	<b>RY DATA</b> (\$00 CREAGE	00)										
B. INVENTO	RY TOTAL AS	OF 30 SE	P 2015									
C. AUTHORI	ZED NOT YET	IN INVEN	TORY									
D. AUTHORI	ZATION REQUE	ESTED IN	THIS PROC	GRAM								12,700
E. AUTHORI	ZATION INCLU	JDED IN F	OLLOWING	PROGRAM								0
F. PLANNED	IN NEXT THE	REE PROGR	AM YEARS									
G. REMAINI	NG DEFICIENC	CY										
H. GRAND T	OTAL											12,700
8. PROJECT	S REQUESTED	IN THIS	PROGRAM:									,
			a. CA	TEGORY					b. COST	c. I	ESIC	GN STATUS
(1)Code		. , ,	ROJECT TI				3) SCOPE		(\$000)	(1)STAR		(2)COMPLETE
124		FACILI'					,000 GA		6,900	03/17		11/18
123	GROUND	VEHICL:	_	_	ILITY		12 OL		5,800	03/17		11/18
		REP.	LACEMEN	T								
											-+	
9. FUTURE	PROJECTS:					1						
a. INCLUDE	D IN FOLLOW	ING PROGR	AM									
CATEGORY CODE	PROJECT	'			PRO	JECT TITI	LE					<b>OST</b> 000)
CODE	NUMBER					NONE					(\$0	500)
b. PLANNEI	I IN NEXT FO	UR YEARS				NONE						
CATEGORY	PROJECT	•			PRC	JECT TITI	E					OST
CODE	NUMBER										(\$0	000)
						NONE						
10. MISSIO	N OR MAJOR I	TUNCTION										
m1. 600	1 2' -	'			C 13		1.1.					
	d Air Bas											
_	l includi: is the pr											
	ered air											
	, with He											
	ments for											
	sustainm	ent, re	storati	on, and	d moder	nizatio	n for fu	uel fac	cilities	at this	100	cation is
\$0.												
11. OUTSTA	NDING POLLU	TION AND	SAFETY DI	EFICIENC:	IES: (\$00	0)						
A. AIR P	OLLUTION										0	
B. WATER	POLLUTIO	N					_			_	0	_
C. OCCUP.	ATIONAL S	AFETY A	ND HEAL	TH							0	

1.	Component	FY 2019 MILITA	RY CONSTRUCTION	2. Date
	DEFENSE (DLA)		CT DATA	FEBRUARY 2018
3.	Installation and Locat	ion	4. Project Title	
	JOINT BASE LANGLEY	EUSTIS, VIRGINIA	FUEL FACILI	TIES REPLACEMENT
5.	Program Element	6. Category Code	7. Project Number 8. Pr	oject Cost (\$000)
	0702976S	124135	DESC1909	6,900

× 332 = 22=====		T.	1	
Item	U/M	Quantity	Unit Cost	Cost (\$000)
PRIMARY FACILITIES	_	_	_	2,097
FUEL STORAGE (CC 124135)	GA	40,000	22	(880)
OFFLOAD SKID (CC 126926)	OL	1	590,480	(590)
FILLSTAND (CC 126925)	OL	2	272,250	(545)
STORAGE BUILDING (CC 141454)	SF	400	206	(82)
SUPPORTING FACILITIES	_	_	_	4,122
SITE CIVIL & MECHANICAL	LS	-	_	(1,580)
SITE IMPROVEMENTS	LS	_	_	(1,411)
SITE ELECTRICAL	LS	-	_	(611)
DEMOLITION & SITE PREPARATION	LS	_	_	(520)
SUBTOTAL	_	-	_	6,219
CONTINGENCY (5%)	-	_	_	<u>311</u>
ESTIMATED CONTRACT COST	_	_	_	6,530
SUPERVISION, INSPECTION & OVERHEAD (SIOH) (5.7%)	-	_	_	<u>372</u>
TOTAL	_	_		6,902
TOTAL (ROUNDED)	_	_	_	6,900
TOTAL (ROUNDED)	_	_		0,900
REQUIREMENTS FROM OTHER APPROPRIATIONS (NON-ADD)	-	_	_	(92)

### 10. Description of Proposed Construction:

The new Fuel Facility will include two 20,000 gallon aboveground storage tanks with tank pad, electrical, access platforms and stairs; one packaged truck off-loading station with electrical, piping and canopy; two 300-gpm truck fill stands with electrical, piping and canopy; and a pre-engineered metal storage building.

Site improvements include paved roads, truck parking for five vehicles, POV parking for two vehicles at the storage building, two secondary spill containment areas, equipment pad and canopy, collection tank, emergency shower/eyewash system, seeding, fencing and gates.

Site electrical work includes power distribution, emergency fuel shutoff system, generator, site lighting, motor controllers and electrical racks, grounding and cathodic protection.

Civil and mechanical utilities include mechanical piping, valves, filter separators, and associated equipment; excavation and fill for piping, piping supports, water piping, grading and storm drainage.

Demolition and site preparation includes removal of the existing POL facilities which consists of two 30,000 gallon aboveground storage tanks (AST), a 250-gallon AST, truck parking area, two truck fill stands, a 300-gpm truck off-loading station, concrete containment areas, paving, fuel piping, supports and related valves and equipment, fencing, electrical panels and feeds, poles, and a storage building (facility 2451, approximately 348 SF). Site preparation includes clearing, erosion and sediment control.

1. Component DEFENSE (DLA)		RY CONSTRUCTION	2. Date FEBRUARY 2018			
3. Installation and Locat	ion	4. Project Title				
JOINT BASE LANGLEY	EUSTIS, VIRGINIA	FUEL FACILITIES REPLACEMENT				
5. Program Element	6. Category Code	7. Project Number	8. Projec	ct Cost (\$000)		
0702976S	124135	DESC1909		6,900		

Anti-Terrorism Force Protection (ATFP), cyber-security and sustainable design principles will be incorporated into the design and construction.

11. REQUIREMENT: 40,000 GALLONS (GA) ADEQUATE: 0 GA SUBSTANDARD: 60,000 GA

PROJECT: This project will replace the failing POL facilities and supporting infrastructure at Felker Army Air Field at Joint Base Langley Eustis (JBLE) with a modern, complete, and usable airfield fuel point. (C)

REQUIREMENT: This project is required to provide a functional, efficient, cost effective, and safe means of fueling refueler trucks for DoD/Army aircraft assigned to JBLE. The new facilities will replace existing facilities that are environmentally non-compliant and pose a health, safety, and environmental risk to the installation and users.

CURRENT SITUATION: The Fuel Systems Infrastructure Program Review dated 6-10 May 2013, Fuel Systems Engineering Condition Assessment, rated the fuel point as "unsatisfactory".

Corrosion is occurring along a welded seam near the tank saddle at one tank. Both tanks use a common pipeline for receipt and issue, which violates DoD standards for receipt facilities. The receipt fuel system also lacks filtration.

The fuel system does not comply with National Fire Protection Association and Unified Facility Criteria grounding/bonding requirements. The explosion-proof boxes and electrical system are located on inadequate, wooden supports.

The integrity of the underground piping is not guaranteed. The existing system shows signs of corrosion due to use of dissimilar metals and isolation gaskets do not conform to current standards. Fuel piping supports do not meet DoD standards. The existing high point vents and low point drains are not approved for fuel system use and are not API or fire rated.

Truck receiving and fill stand area is inadequate for emergency egress of fuel tank trucks and/or response vehicles. Truck refuelers cannot enter into the load/offload without reversing into position.

Existing spill containment is grossly inadequate, and no canopy exists to protect the equipment. Containment and fill stand pavement is cracked and expansion joint sealant has failed. Spill containment areas do not drain into an approved collection source or oil water separator.

IMPACT IF NOT PROVIDED: The current fueling system will continue to deteriorate, causing leaks and resulting in the release of fuels to the environment. The lack of receipt filtration could result in the delivery and storage of off-specification fuel. Continued exposure of pumps motors and equipment to the weather will lead to accelerated corrosion and premature component failure. The system will continue to violate NFPA and UFC criteria. In addition, recent inspections have called for removal of all non-compliant fuel systems without explosion proof fittings. The fuel point could be shut down if these issues are not corrected which will affect the fuels mission at JBLE.

ADDITIONAL: This project has been coordinated with the installation physical security plan,

1.	Component	FY 2019 MILITA	RY CONSTRUCTION		2. Date		
	DEFENSE (DLA)		CT DATA		FEBRUARY 2018		
3.	Installation and Locat	ion	4. Project Title				
	JOINT BASE LANGLEY	EUSTIS, VIRGINIA	FUEL FAC	CILITIE	S REPLACEMENT		
5.	Program Element	6. Category Code	7. Project Number	8. Projec	t Cost (\$000)		
	0702976S	124135	DESC1909		6,900		

and all physical security measures are included. All required antiterrorism protection measures are included. An economic analysis has been prepared and utilized in evaluating this project. This project is the most cost-effective method to satisfy the requirement. This project will meet all applicable DoD criteria to include cyber-security. Mission requirements, operational considerations, and location are incompatible with use by other components. This project appears to lie within the 100-year flood plain. Flood mitigation measures will be incorporated into the design.

12. Supplemental Data:	
A. Estimated Design Data:	
1. Acquisition Strategy:	Design Bid Build
2. Design Data	
(a) Design or Request for Proposal (RFP) Started:	MAR/2017
(b) Percent of Design Completed as of Jan 2018 (BY-1):	35%
(c) Design or RFP Complete:	NOV/2018
(d) Total Design Cost (\$000):	690
(e) Energy Study and/or Life Cycle Analysis performed:	No
(f) Standard or definitive design used?	Yes
3. Construction Data:	
(a) Contract Award:	JAN/2019
(b) Construction Start:	MAR/2019
(c) Construction Complete:	JUN/2021

B. Equipment associated with this pr	. Equipment associated with this project that will be provided from other appropriations:										
PURPOSE	APPROPRIATION	FISCAL YEAR REQUIRED	<u>AMOUNT (\$000)</u>								
CONTAMINATED SOIL & WATER CLEANUP/DISPOSAL	DWCF	2019	0.5								
AUTOMATED TANK GAUGING	DWCF	2021	45								
JET FUEL FOR COMMISSIONING	DWCF	2021	46								

1.	Component	FY 2019 MILITA	RY	CONSTRUCTION		2. Date		
	DEFENSE (DLA)		PROJECT DATA			FEBRUARY 2018		
3. Installation and Location 4. Project Title								
	JOINT BASE LANGLEY	EUSTIS, VIRGINIA		GROUND VEHICLE	FUELING	FACILITY REPLACEMENT		
5.	Program Element	6. Category Code	7.	Project Number	8. Projec	t Cost (\$000)		
	0702976S	123335		DESC1914		5,800		

5. COSI ESTIMATES								
Item	U/M	Quantity	Unit Cost	Cost (\$000)				
PRIMARY FACILITIES		_	_	3,485				
VEHICLE FUEL STATION(CC 123335)	OL	12	104,310	(1,252)				
OFF-LOADING STATION (CC 126926)	OL	3	330,213	(991)				
FUEL STORAGE: JET-A (CC 124135)	GA	12,000	36	(432)				
FUEL STORAGE: DIESEL (CC 124134)	GA	12,000	36	(432)				
FUEL STORAGE: MOGAS (CC 123335)	GA	6,000	51	(306)				
CONTROL BUILDING (CC 121111)	SF	400	180	(72)				
SUPPORTING FACILITIES	_	_	_	1,699				
SITE IMPROVMENTS	LS	_	_	(539)				
SITE CIVIL/MECHANICAL UTILITIES	LS	_	_	(520)				
DEMOLITION & SITE PREPARATION	LS	_	_	(381)				
SITE ELECTRICAL UTILITIES	LS	_	_	(259)				
SUBTOTAL	-	_	_	5,184				
CONTINGENCY (5%)	-	_	-	<u>259</u>				
ESTIMATED CONTRACT COST	_	_	_	5,443				
SUPERVISION, INSPECTION & OVERHEAD (SIOH) (5.7%)	-		-	310				
TOTAL	_	_	_	5,753				
TOTAL (ROUNDED)	_	_	_	5,800				
REQUIREMENTS FROM OTHER APPROPRIATIONS (NON-ADD)	-	_	_	(160)				

# 10. Description of Proposed Construction:

The new Ground Vehicle Fueling Facility (GVFF) includes a new vehicle fueling station consisting of two concrete islands with six fuel dispensers (12 outlets), concrete pavement with trench drains, and overhead canopy; three 300-gpm truck off-load stations with concrete pavement, trench drain and canopy, pumps, valves and related appurtenances. Above-ground fuel storage tanks, consisting of two 12,000-gallon tanks for Jet A and diesel fuel and one 6,000-gallon tank for MOGAS, with concrete saddles and access stairs with platforms; and a control building for two occupants, fire and fuel alarm systems, and all equipment necessary for the GVFF including all service connections.

Site improvements include all paving, spill containment, walks, fencing and gates, signage, tank concrete pad, enclosed emergency shower and eyewash, bollards, grading and seeding.

Site civil and mechanical utilities include storm drainage, water and fire hydrants, above ground and underground piping, high and low point vents and drains, pipe supports, pipe coatings, eyewash water heater and storage tank and associated work.

Demolition and site preparation includes demolition of three underground storage tanks (one 15,000-gallon and two 6,000-gallon), piping, fuel management units, pumps and related items, demolition of the existing building 2734 (193 SF) and foundation, concrete islands, shed and generator, paving, fencing; site preparation includes erosion and sediment control features.

1. Component	FY 2019 MILITA	RY CONSTRUCTION	2. Date			
DEFENSE (DLA)	PROJEC	CT DATA	FEBRUARY 2018			
3. Installation and Locat	ion	4. Project Title				
JOINT BASE LANGLEY	EUSTIS, VIRGINIA	GROUND VEHICLE FUELING FACILITY REPLACEMENT				
5. Program Element	6. Category Code	7. Project Number 8.	Project Cost (\$000)			
0702976S	123335	DESC1914	5,800			

Site electrical work includes generator and pad, power distribution, transfer switch, emergency fuel shut-off, site lighting, automatic tank gauging system, communications and related work.

Anti-Terrorism Force Protection (ATFP), cyber-security and sustainable design principles will be incorporated into the design and construction.

11. REQUIREMENT: 12 OUTLET (OL) ADEQUATE: 0 BL SUBSTANDARD: 16 OL

PROJECT: Replace ground vehicle fueling station. (C)

REQUIREMENT: Provide a new ground vehicle fueling facility that is safe, reliable and eliminates environmental vulnerability associated with the existing, degraded, and failing facility.

CURRENT SITUATION: The existing fueling facility is rated as unsatisfactory per the 2013 fuel system engineering condition assessment (ECA).

The current system lacks a permanent emergency eyewash/shower station within 10 seconds or 100 feet as required by air force instructions. The drop tanks lack secondary containment and cracked pavement provides a direct pathway for fuel spills to reach the soils.

The fuel system uses a mixture of galvanized metal connected directly to carbon steel and the dissimilar metals accelerate corrosion. The current system is showing signs of heavy corrosion in all piping, pumps, and valve systems. The wiring, venting, and spill detection are all in deteriorated condition. The dispensers are all in need of replacement. The overall system does not conform to the current gas station construction codes. Water is seeping into the pump and tank areas leading to further corrosion of the pipes and valves. Sand filled interstitials prevent the tanks from being checked for leaks.

IMPACT IF NOT PROVIDED: The fueling system will continue to deteriorate, potentially causing leaks and eventual soil contamination. This will place greater risk on DLA and the Army and result in added costs to clean up spills.

ADDITIONAL: This project was coordinated with the installation physical security plan, and all physical security measures are included. All required antiterrorism protection measures are included. An economic analysis was prepared and used in developing this project. This project is the most cost-effective method to satisfy the requirement. This project will meet all applicable DoD criteria to include cyber-security. Mission requirements, operational considerations, and location are incompatible with use by other components. This project is outside the 100-year floodplain.

12	2. Supplemental Data:						
A.	. Estimated Design Data:						
1.	Acquisition Strategy:	Design Bid Build					
2.	Design Data (a) Design or Request for Proposal (RFP) Started: (b) Percent of Design Completed as of Jan 2018 (BY-1):	MAR/2017 35%					

1.	Component DEFENSE (DLA)	FY 20	FY 2019 MILITARY CONSTRUCTION PROJECT DATA  2. Date				. Date FEBRUARY 2018		
3.	Installation and Locat	ion	4	4. Project Title					
	JOINT BASE LANGLEY	EUSTIS, VIRGIN	IA	GROUND VEHICLE	FACIL	ITY REPLACEMENT			
5.	Program Element	6. Category Code		7. Project Number 8. Project Cos			(\$000)		
	0702976S	123335	i	DESC1914			5,800		
	(c) Design or RFP		NOV/2018						
	(d) Total Design	Cost (\$000):					580		
	(e) Energy Study	and/or Life Cyc	le Analysi	s performed:			No		
	(f) Standard or d	efinitive desig	n used?				Yes		
3.	Construction Data	:							
	(a) Contract Awar	d:					JAN/2019		
	(b) Construction	Start:					MAR/2019		
	(c) Construction		JUN/2021						
в.	Equipment associated w	ith this project th	nat will be pr	rovided from other app	propriatio	ns:			
	PURPOSE	APPRO	PRIATION	FISCAL YEAR		JOMA	UNT (\$000)		
				REQUIRED					

2020

2020

2021

DWCF

DWCF

DWCF

Point of Contact is DLA Civil Engineer at 703-767-2326

70

4

90

AUTOMATIC TANK GAUGING

CONTAMINATED SOIL &

GROUNDWATER CLEANUP/REMOVAL
FUEL FOR COMMISSIONING

1. Compone	nt									2. Date		
DEFENS	E (DLA)		FY 2	019 MII	LITARY (	CONSTRU	CTION PR	ROGRAM		FEB	RUARY	2018
	lation And I	Location		4. Com	mand					5. Area		
JOINT 1	BASE LEWIS	S-McCHO	RD,		DEFE	NSE LOG	ISTICS	AGENCY		Cost Ind	ex	
WASHING			•								1.1	2
6. PERSONN	EL tenant	(1	L)PERMANE	NT	(	2)STUDEN	TS		(3)SUPPORT	ED	(	4)TOTAL
of U.S. Ar	my	OFF	ENL	CIV	OFF	ENL	CIV	OFF	ENL	CIV	<u> </u>	
a. AS OF												
b. END FY												
	<b>RY DATA</b> (\$00	00)	•		•	•	•					
A. TOTAL A	CREAGE											
B. INVENTO	RY TOTAL AS	OF 30 SE	P 2015									
C. AUTHORI	ZED NOT YET	IN INVEN	TORY									
D. AUTHORI	ZATION REQUE	ESTED IN	THIS PRO	GRAM								26,200
E. AUTHORI	ZATION INCLU	JDED IN F	OLLOWING	PROGRAM								0
F. PLANNED	IN NEXT THE	REE PROGR	AM YEARS								-	14,700
G. REMAINI	NG DEFICIENC	CY										·
H. GRAND T	OTAL											40,900
8. PROJECT	S REQUESTED	IN THIS	PROGRAM:							1		107500
	~-			TEGORY					b. COST	c. I	DESIGN	STATUS
(1)Code		(2) PI	ROJECT TI	TLE		(	3) SCOPE		(\$000)	(1)STAR	T (	2)COMPLETE
121	R	EFUELIN	IG FACII	LITIES		1.	,200 GM		26,200	03/17		07/18
9. FUTURE	PROJECTS: D IN FOLLOW	ING DDOGD	234									
CATEGORY	PROJECT		AM								COST	
CODE	NUMBER				PRO	JECT TITI	LE				(\$000	
						NONE						
	IN NEXT FO											
CATEGORY CODE	PROJECT NUMBER				PRO	JECT TITI	Œ			(\$000)		
123	DESC210		REPLAC	E FUEL	FACILI'	TIES (L	EWIS MA	IN & NO	ORTH)		14,7	
		_				(_			, ,		,	
	N OR MAJOR I					_						
	se Lewis-1											
	Coast. J											
	d Reserve											
	to operate erior tra											
_	tion and	_								_	_	116
mobiliza	cion ana v	асртоуш	iciic opc	Lacion	B 101 C.	iic Ariiiy	, navy,	AII I	orce, and	i Marine	<i>3</i> .	
Deferred	sustainm	ent, re	storati	on, an	d moder:	nizatio	n for fu	uel fac	cilities	at this	loca	tion is
\$0.		, -		,								
	NDING POLLUT	TION AND	SAFETY DI	EFICIENC	IES: (\$00	0)						
A. AIR P	OLLUTION										0	
		NT										
	POLLUTIO										0	
C. OCCUP.	ATIONAL S	AFETY A	ND HEAL	·TΗ							0	

1. Component	FY 2019 MILITA	RY CONSTRUCTION	2. Date			
DEFENSE (DLA)	PROJE	CT DATA	FEBRUARY 2018			
3. Installation and Locat	ion	4. Project Title				
JOINT BASE LEWIS M	cCHORD, WASHINGTON	REFUELING FACILITIES				
5. Program Element	6. Category Code	7. Project Number 8. Project Cost (\$000)				
0701111S	12110	DESC1905	26,200			

Item	U/M	Quantity	Unit Cost	Cost (\$000)
PRIMARY FACILITIES	_		_	11,654
AIRCRAFT DIRECT FUEL SYSTEM (CC 12110)	GM	1,200	4,271	(5,125)
FUEL STORAGE (CC12413)	GA	200,000	12	(2,400)
TRUCK LOAD/UNLOAD (CC12630)	OL	4	565,992	(2,264)
POL BUILDING (CC 14165)	SF	2,000	525	(1,050)
RETAIL FUELING (CC 12322)	OL	2	262,584	(525)
DIESEL TANK (CC12481)	GA	5,000	47	(235)
FILTER SEPARATOR CANOPY (CC 14179)	SF	395	138	(55)
SUPPORTING FACILITIES	_	_	_	11,930
SITE IMPROVEMENTS	LS	_	_	(4,665)
MECHANICAL UTILITIES	LS	_	_	(3,027)
DEMOLITION & SITE PREPARATION	LS	_	_	(2,186)
SITE ELECTRICAL	LS	_	-	(2,052)
SUBTOTAL			_	23,584
		_	_	•
CONTINGENCY (5%)	_	_	_	1,179
ESTIMATED CONTRACT COST	_	_	_	24,763
SUPERVISION, INSPECTION & OVERHEAD (SIOH) (5.7%)	_	-	-	1,411
TOTAL	_	_	_	26,174
TOTAL (ROUNDED)	_	_	-	26,200
REQUIREMENTS FROM OTHER APPROPRIATIONS (NON-ADD)				1,073

## 10. Description of Proposed Construction:

Construct a refueling complex that includes an aircraft direct fueling (hot refuel) facility with POL operations, and a land vehicle fuel service point located nearby. The new helicopter hot refuel facility will have three hot refueling pads with six hose-type pantographs, fuel pits and includes supply and return piping.

The land vehicle fuel service area includes two each refueler truck load and unload areas with all mechanical equipment, pumps, grounding, spill containment, canopy, piping, and supports that lead to the fuel storage tanks. The fuel storage tanks are above ground and include all pumping and equipment, automatic tank gauging, independent alarm system, catwalks, platforms, railing, stairs, tank foundations and supports.

The POL operations building includes administrative and other functional areas, mechanical/electrical/telecom/computer rooms, shower facilities, and a fuels testing lab with emergency shower/eyewash, ventilation hoods and other safety features, fire protection and alarms, lighting protection, provisions for CCTV, pump control panels, lighting, information

1. Component DEFENSE (DLA)	FY 2019 MILITA PROJE	2. Date FEBRUARY 2018					
3. Installation and Locat	ion	4. Project Title					
JOINT BASE LEWIS M	JOINT BASE LEWIS McCHORD, WASHINGTON			REFUELING FACILITIES			
5. Program Element	6. Category Code	7. Project Number 8. Project		t Cost (\$000)			
0701111S	12110	DESC1905		26,200			

systems, HVAC system and controls, plumbing, and related work.

The retail fueling area includes a duel hose dispenser, retail offload point, and piping to the above ground diesel storage tank. The storage tank includes internal ladder, access platform, catwalk, and automated tank gauging, and related appurtenances.

The fuel filter shelter will provide issue filtration, controls to maintain system pressurization, and connections for a temporary pigging system. The shelter will contain horizontal receipt filter separators and include a canopy.

Site improvements include paving & concrete pavement, curbs, gutters, walks, access drives, refueler truck parking for 5 vehicles, POV parking for approximately 10 vehicles, fencing, gates, pavement markings, gravel areas, seeding, sanitary sewer pump station, water utilities, storm piping, trench drains and low impact development features and related items. Mechanical utilities include product recovery tank and piping, filter separators and shelter area equipment, grounding, valves, pipe supports, signage and related items.

Demolition and site preparation includes demolition of existing pavements, hot point pads, removal of unsuitable soils, demolition of existing utilities, demolition of building 3477 (730 SF), lift station and the existing ground vehicle fueling facility, fuel piping, demolition of the existing concrete filled pits and related taxiway pavements, and items and clearing and grading activities.

Electrical work includes cathodic protection, building and site lighting, primary and secondary service & connections, transformers, automatic tank gauging systems, lighting protection, grounding, communications, emergency power down switches, control stations, provisions for CCTV.

Anti-Terrorism Force Protection (ATFP), cyber-security and sustainable design principles will be incorporated into the design and construction.

11. REQUIREMENT: 1200 Gallons per Minute (GM)ADEQUATE: 0 GM SUBSTANDARD: 1200 GM

PROJECT: Construct a refueling facility complex. (C)

REQUIREMENT: This project is required to provide a functional, efficient, cost effective, and safe means of fueling DoD/Army equipment, including rotary and fixed wing aircraft assigned to JBLM. This refueling facility will support infield fuel tankers, hot refueling and training requirements for units stationed at JBLM. The new facilities will replace existing facilities that are undersized, non-compliant and pose a health, safety, and environmental risk to the installation and users. JBLM is a training and mobilization center for all services and is the Army power-projection base west of the Rocky Mountains. The Corps and Special Operations units on base require mobile efficient refueling operations. US NORTHCOM expects JBLM to deliver strategic support from a "Defense Support of Civil Authorities" perspective.

CURRENT SITUATION: Recommendations from the USACE Petroleum Oils & Lubricant - Mandatory Center of Excellence (MCX) to pursue a MILCON funded project is based on a long list of

1. Component DEFENSE (DLA)	FY 2019 MILITA PROJEC	2. Date FEBRUARY 2018		
3. Installation and Locat	ion	4. Project Title		
JOINT BASE LEWIS M	cCHORD, WASHINGTON	REFUELING FACILITIES		
5. Program Element	6. Category Code	7. Project Number	8. Project Cost (\$000)	
0701111s	12110	DESC1905	26,200	

compliance, mission support, and safety concerns. JBLM's current fueling mission was capitalized and contracted out to DLA Energy in the 1990s. A 2001 earthquake caused extensive damage to the hot fuel system. The fiberglass fuel pipelines and storage tanks were not repairable and a majority of fuel lines, equipment, and tanks were removed and hot pits filled with concrete. Due to the loss of hot refueling capability, a temporary tactical forward arming and refueling point (FARP) was established to serve aircraft at peak hours. Hundreds of feet of flexible fuel hose lie on bare ground and across taxiways to each of the fueling points.

The existing bulk tanks are not near the airfield. The round-trip time for mobile refueling units to travel between the bulk fuel area and the airfield is significant.

IMPACT IF NOT PROVIDED: All Army aircraft at JBLM will continue to be fueled from contractor and unit fuel trucks. This costs the Army logistically and continues existing security, environmental and safety risks. Without hot refuel capability, helicopters must be shut down and the engines cooled before fueling can begin. The ability to refuel 'hot', will allow helicopters to complete refueling much faster, increasing unit training throughput. Without this project, JBLM crews will lack critical hot refueling training needed for homeland defense, wartime, and peacekeeping missions. Since hot refueling is inherently hazardous, requiring a great deal of situational awareness, attention to detail and speed, this lack of training forces our service members to learn this dangerous skill while in a hot zone. Use of the FARP is inefficient and unsafe. Aircraft wheels cannot cross the fuel lines so helicopters must hover over the lines around the taxiways to avoid the fuel hoses. The hoses also pose an unnecessary risk of environmental contamination.

Bulk and aircraft refueling will still require long lead times due to the time it takes to load fuel from the inadequately sized bulk storage area located away from the airfield and return to the airfield to fuel aircraft. Vehicles leaving the infield to refuel are an unnecessary safety and security threat that is avoidable with this project. The need for fuel trucks to cross the base contributes to JBLM's traffic problems, increases wear-and-tear on roads, as well as the likelihood of HAZMAT spills and accidents. Since current facility deficiencies cannot be addressed via repair, service members will continue to operate in inadequate facilities that require mitigating actions that reduce mission efficiency/performance and increase safety and environmental risk.

12	Supplemental Data:	
A.	Estimated Design Data:	
1.	Acquisition Strategy:	Design Bid Build
2.	Design Data	
	(a) Design or Request for Proposal (RFP) Started:	MAR/2017
	(b) Percent of Design Completed as of Jan 2018 (BY-1):	35%
	(c) Design or RFP Complete:	JUL/2018
	(d) Total Design Cost (\$000):	1,834
	(e) Energy Study and/or Life Cycle Analysis performed:	No
	(f) Standard or definitive design used?	No

1. Component	FY 2019 MILITA	2. Date				
DEFENSE (DLA)	PROJEC	CT DATA		FEBRUARY 2018		
3. Installation and Locat	3. Installation and Location 4. Project Title					
JOINT BASE LEWIS M	REFUELING FACILITIES					
5. Program Element	6. Category Code	7. Project Number	8. Projec	ct Cost (\$000)		
0701111S	12110	DESC1905		26,200		
3. Construction Data	:	<u> </u>				
(a) Contract Awar	:d:			FEB/2019		
(b) Construction	(b) Construction Start:					
(c) Construction	(c) Construction Complete: JAN/20					
B. Equipment associated w	ons: N/A					

B. Equipment associated with this pr	roject that will be p	provided from other appro	priations: N/A
PURPOSE	APPROPRIATION	FISCAL YEAR REQUIRED	<u>AMOUNT (\$000)</u>
SOIL REMEDIATION	O&M AF	2019	100
AUTOMATIC TANK GAUGING	DWCF	2020	62
PANTOGRAPHS	DWCF	2020	901
CCTV	O&M AF	2020	2
FURNITURE, FIXTURES & EQUIPMENT	O&M AF	2020	8

Point of Contact is DLA Civil Engineer at 703-767-2326

_											
1. Componer	nt	FY 2019 MILITARY CONSTRUCTION PROGRAM							2. Date		
	E (DLA)									RUARY 2018	
3. Instal	lation And L	Location 4. Command							5. Area C	onstruction	
KADENA	AIR BASE,	, JAPAN DEFENSE LOGISTICS AGENCY							Cost Inde		
6. PERSONN	ET. tenant	(1	l)PERMANE	NT	Ι (	(2)STUDEN	rs	1	(3)SUPPORT	ראי	2.11 (4)TOTAL
of U.S. Ai:		OFF	ENL	CIV	OFF	ENL	CIV	OFF	ENL	CIV	(4)IOIAL
a. AS OF											
b. END FY											
	<b>RY DATA</b> (\$00	0)	1			•	•	•	•	'	
A. TOTAL A											
	RY TOTAL AS										
C. AUTHORI	ZED NOT YET	IN INVEN	ITORY								
	ZATION REQUE										21,400
E. AUTHORI	ZATION INCLU	DED IN F	OLLOWING	PROGRAM							
F. PLANNED	IN NEXT THR	REE PROGR	RAM YEARS								5,600
G. REMAINII	NG DEFICIENC	!Y									
H. GRAND TO	OTAL										27,000
8. PROJECT:	S REQUESTED	IN THIS									
(1) 0 - 1 -	T	(0) 7		TEGORY			) ddob=		b. COST	_	ESIGN STATUS
(1)Code 126	יסיד		ROJECT TI OAD FAC		Q	( :	8 OL		(\$000)	(1)START	(2)COMPLETE 04/19
120	1100	JCK ONL	OAD FAC	T1111111	D		0 01		21,400	02/17	04/17
9. FUTURE	PROJECTS:					I.					
	D IN FOLLOWI		AM							1	
CATEGORY CODE	PROJECT NUMBER				PRO	JECT TITI	·Ε				COST (\$000)
						NONE					
b. PLANNEI	IN NEXT FO	UR YEARS								_	
CATEGORY CODE	PROJECT NUMBER				PRO	JECT TITI	ıΕ				COST (\$000)
852	DESC20S	4		UPGRA	ADE REFU	JELER PA	RKING A	REA			5,600
	N OR MAJOR F			01 011							
As the h	ost unit a	at Kade	na Air	Base,	the mis	sion of	the 18t	ch Wing	g is to d	deliver u	nmatched
											note peace
	ility in t										
	the United										
	ing in the	e Air F	orce, c	perati:	ng out	of the	largest	Air Fo	orce ins	tallation	. in the
Pacific.											
Deferred	gugtainme	ent re	storati	on and	d moder	nizatio	n for fi	ıel fad	rilities	at this	location is
\$6.4 mil		, 20		011, 011	uouo		0 0	201	,,,,,,,,,,,,,,,,,,,,,,,,,,,,,,,,,,,,,,,	0.0 01122	100001011 12
11. OUTSTA	NDING POLLUT	ONA AND	SAFETY D	EFICIENC	IES: (\$00	0)					
A. AIR P	OLLUTION	0								0	
B. WATER	POLLUTION	J									0

1. Component  DEFENSE (DLA)	FY 2019 MILITA PROJEC	2. Date FEBRUARY 2018		
3. Installation and Locat	3. Installation and Location			
KADENA AIR BASE, J	APAN	TRUCK UNLOAD FACILITIES		FACILITIES
5. Program Element	6. Category Code	7. Project Number	8. Projec	t Cost (\$000)
0701111S	126926	DESC1911		21,400

#### 9. COST ESTIMATES

9. COST ESTIMATES				
Item	U/M	Quantity	Unit Cost	Cost (\$000)
PRIMARY FACILITIES	-	-	-	12,327
TRUCK OFFLOAD FACILITY (CC 126926)	OL	8	1,417,000	(11,336)
ELECTRICAL BUILDINGS (CC 126926)	SF	820	1,209	(991)
SUPPORTING FACILITIES	_	_	_	6,783
SITE IMPROVEMENTS	LS	-	_	(3,377)
MECHANICAL	LS	-	-	(2,401)
ELECTRICAL	LS	-	-	(407)
UTILITIES	LS	-	-	(392)
DEMOLITION & SITE PREPARATION	LS	_	_	(206)
SUBTOTAL	_	_	_	19,110
CONTINGENCY (5%)	_	_	-	<u>956</u>
ESTIMATED CONTRACT COST	_	_	_	20,066
SUPERVISION, INSPECTION & OVERHEAD (SIOH) (6.5%)				1,304
TOTAL	_	_	_	21,369
TOTAL (ROUNDED)	_	_	_	21,400
REQUIREMENTS FROM OTHER APPROPRIATIONS (NON-ADD) . Currency Exchange Rate: ¥111.3365/\$				(150)

#### 10. Description of Proposed Construction:

Construct a four-position fuel truck offload facility at both Kadena Tank Farm (KTF) and Seido Tank Farms (STF). Each truck offload skid shall have three offload connections to facilitate simultaneous offload of multi-compartment trucks. Each skid will be capable of offloading a commercial tanker truck at a flowrate of 300-gpm for a total of 1200-gpm receipt into bulk storage tanks. Provide skid mounted mechanical equipment including a bulk air eliminator, vertical in-line API 610 pump, temperature compensated flow meter, flow control valves, manual isolation valves, pressure gauges and thermal relief valves and piping. Electrical controls at each offload station shall include self- monitoring ground verification units, flow switches, pump controls, emergency fuel shutoff (EFSO) stations, and instrumentation. The truck offloads include grounding, canopies, lightning protection, containment systems, new underground piping, valves, fittings, cathodic protection, and other supporting appurtenances from the offload facility to the existing manifold and filtration system.

The electrical building includes an adjacent, covered generator with enclosure for both KTF and STF locations. The electrical/generator buildings will house the new backup generator with transfer switches, electrical control systems, communications, switchboards and other supporting electrical and cyber-security equipment at each site, as well as a backup generator. The electrical building will contain emergency eyewash/shower and be outfitted with HVAC, lighting, grounding, lightning protection, fire alarm panels, and utility

1. Component  DEFENSE (DLA)	FY 2019 MILITA PROJEC	2. Da	ate FEBRUARY 2018			
3. Installation and Locat	Installation and Location 4. Project Title					
KADENA AIR BASE, J	APAN	TRUCK	ILITIES			
5. Program Element	6. Category Code	7. Project Number	8. Project Cos	t (\$000)		
0701111S	126926	DESC1911		21,400		

connections.

Supporting site improvements include all grading, paving, walks, concrete containment, valve pit modifications, emergency eyewash stations, access roadways, crossover stairs, platforms, fencing, & gates, parking bumpers, bollards, seeding and related site improvements.

Mechanical work includes additive injection systems and storage at both KTF and STF locations and includes containment system, storage tanks, additive offload area and container storage, all piping, pumps, piping supports, valves, mixers & related appurtenances, injectors and equipment, stairs, access ways to tanks, and cathodic protection.

Electrical work includes primary and secondary power, pad mounted transformers, ductbanks, emergency fuel shutoff stations, site lighting, grounding, tank gauging communications, all connections and related work.

Utilities work includes site water, fire protection, sanitary, storm drainage, low impact development features, and all related work.

Demolition and site preparation include demolition of building 1230 (344 SF), demolition and rerouting of underground utilities and storm drainage, pavement and walk demolition, clearing and grading, erosion and sediment control features and related work.

11. REQUIREMENT: 8 Outlets (OL) ADEQUATE: 0 OL SUBSTANDARD: 8 OL

PROJECT: Construct Truck Unload Facilities. (C)

REQUIREMENT: An alternate means to resupply fuel along with the ability to convert Jet Al fuel to military specification JP-8 fuel.

CURRENT SITUATION: Kadena Air Base receives jet turbine fuel by cross-island pipeline. There is a need to be able to receive fuel, if the pipeline fails. This situation becomes important during contingency or emergency situations when the number of flights and missions drastically increase. With the DLA Energy procurement initiative to begin purchasing Jet Al, bases will no longer receive military spec JP-8 fuel and the need for additives will be mandatory to support current mission operations for Kadena Air Base.

IMPACT IF NOT PROVIDED: Kadena Air Base will continue to lack a redundant fuel supply capability and will not meet the required resiliency required by UFC and AFI standards. Without the new offload and additive system, the base's capability to provide adequate support to the flying mission in the Pacific and intra-theatre areas of responsibility will be impacted. JP-8 is more expensive and difficult to procure outside of the continental US. The availability of JP-8 in the Pacific region impacts the ability to deliver fuel to the warfighting effort quickly. Further, the bulk truck offload systems will provide interim / back-up resupply capability with sufficient capacity to replenish average daily requirement and meet contingency operation requirements.

ADDITIONAL: This project will meet all applicable DOD criteria to include cyber-security and will conform to Anti-Terrorism Force Protection (ATFP) standards, LEED, and Federal Energy Acts compliance criteria for design, development, and construction of the project.

1.	Component DEFENSE (DLA)		FY 2019 MILITA PROJEC	2. Date FEBRUARY 2018		
3.	Installation and Locat	ion		4. Project Title		
	KADENA AIR BASE, J	APAN		TRUC	K UNLOAD	FACILITIES
5.	Program Element	6. Categor	y Code	7. Project Number	8. Projec	et Cost (\$000)
	0701111S		126926	DESC1911		21,400
12	. Supplemental Data:					
Α.	Estimated Design Data:					
1.	Acquisition Strat	egy:				Design Bid Build
2.	Design Data  (a) Design or Req (b) Percent of De (c) Design or RFP (d) Total Design (e) Energy Study (f) Standard or d	sign Comp Complete Cost (\$00 and/or L:	pleted as of Jan e: 00): ife Cycle Analys:	2018 (BY-1):		FEB/201 359 MAR/2019 1,458 No
3.	Construction Data (a) Contract Awar (b) Construction (c) Construction  Equipment associated w	JUL/2019 AUG/2019 APR/2021				
	PURPOSE	AMOUNT (\$000)				

2019

Point of Contact is DLA Civil Engineer at 703-767-2326

150

SOIL REMEDIATION/REMOVAL

DWCF

1. Compone	ent		2. Date							
DEFENSE (DLA)  FY 2019 MILITARY CONSTRUCTION PROGRAM									FEBRUARY 2018	
<ol><li>Instal</li></ol>	lation And	Location	4.	Command						onstruction
MARINE	CORPS AI	R STATI	ON,	DEFE	NSE LOG	ISTICS A	AGENCY		Cost Inde	x
IWAKUNI, JAPAN										2.16
6. PERSONN	EL tenant	(:	1)PERMANENT		(2)STUDEN	rs	( )	3)SUPPORT	ED	(4)TOTAL
of U.S. Na	ivy	OFF	ENL CI	V OFF	ENL	CIV	OFF	ENL	CIV	
a. AS OF										
b. END FY	7									
7. INVENTO	ORY DATA (\$0 ACREAGE	00)		1				1		
B. INVENTO	RY TOTAL AS	OF 30 SE	P 2015							
C. AUTHORI	ZED NOT YET	IN INVEN	TORY							
			THIS PROGRAM							33,200
			FOLLOWING PROG	D 7 M						
				KAM						23,700
F. PLANNEL	O IN NEXT TH	REE PROGR	RAM YEARS							15,000
G. REMAINI	NG DEFICIEN	CY								
H. GRAND T	OTAL									72,900
8. PROJECT	S REQUESTED	IN THIS	PROGRAM:						ļ.	,
	~-		a. CATEGOR	Y			k	. COST	c. DE	SIGN STATUS
(1)Code		(2) P	ROJECT TITLE		(3	) SCOPE		(\$000)	(1)START	(2)COMPLETE
151		FU	EL PIER		6	00 SY	3	3,200	05/17	08/18
								•		·
9. FUTURE	PROJECTS:				II.		l l		ı	
a. INCLUDE	D IN FOLLOW	ING PROGE	MAS							
CATEGORY	PROJECT			PRO	JECT TITI	E			COST	
CODE	NUMBER			D	- CE - E333	.a. / D.T. 0	`		(\$000)	
411	DESC180			BULK STORA	AGE TANK	.S (PH 2	)			23,700
CATEGORY	D IN NEXT FO									COST
CODE	NUMBER			PRC	JECT TITI	E				(\$000)
411	DESC180	03		BULK STOR	AGE TANK	S (PH 3	)			15,000
10. MISSIC	ON OR MAJOR	FUNCTION							1	
Marine C	orps Air	Station	ı Iwakuni is	s primaril	y an F/.	A-18 pil	ot trai	ning ar	ıd air pa	trol
station.	Other ty	pes of	aircraft al	lso freque	nt the	oase and	l togeth	er supp	ort secu	rity
obligati	on to pro	tect Ja	pan and pro	ject powe	r throu	ghout th	e Pacif	ic. The	ese fuel	facilities
provide	essential	storag	ge and disti	ribution s	ystems	to suppo	rt the	mission	s of ass	igned units
and tran	sient air	craft a	t MCAS Iwał	kuni, Japa	n.					
These fu	el facili	ties pr	ovide esser	ntial stor	age and	distrib	ution s	ystems	to suppo	rt the
missions	of assig	ned uni	ts and tran	nsient air	craft a	t MCAS I	wakuni,	Japan.		
Deferred	l sustainm	ent, re	estoration,	and moder	nizatio	n for fu	el faci	lities	at this	location is
\$9.3 mil										
11. OUTSTA	NDING POLLU	TIONPOLLU	TION AND SAFE	TY DEFICIENC	IES: (\$00	0)				
A. AIR P	OLLUTION									0
D MANDER	DOITIMT >	NT.								0
B. WAIER	POLLUTIO	TA								0
C. OCCUP	OCCUPATIONAL SAFETY AND HEALTH 0								0	

1. Component  DEFENSE (DLA)	FY 2019 MILITA PROJEC	2. Date FEBRUARY 2018			
3. Installation and Locat	ion	4. Project Title			
MARINE CORPS AIR S'	TATION, IWAKUNI, JAPAN	FUEL PIER			
5. Program Element	6. Category Code	7. Project Number	8. Project Cost (\$000)		
0701111S	15140	DESC1903	33,200		

#### 9. COST ESTIMATES

9. COST ESTIMATES				
Item	U/M	Quantity	Unit Cost	Cost (\$000)
PRIMARY FACILITIES	-	_	_	27,747
OFFLOADING PLATFORM (CC 15140)	SY	600	27,868	16,721
BREASTING & MOORING DOLPHINS (CC 16310)	EA	6	1,435,355	8,612
CONTROL BUILDING (CC 89009)	SF	210	2,565	539
SPECIAL COSTS	LS	_	-	1,875
SUPPORTING FACILITIES	_	_	_	1,876
SITE IMPROVEMENTS	LS	_	-	948
ELECTRICAL & COMMUNICATIONS	LS	_	-	565
MECHANICAL PIPING & UTILITIES	LS	_	-	347
DEMOLITION	LS	-	_	16
SUBTOTAL	-	_	_	29,623
CONTINGENCY (5%)	-	_	_	1,481
ESTIMATED CONTRACT COST	_	_	_	31,104
SUPERVISION, INSPECTION & OVERHEAD (SIOH) (6.5%)	-	-	-	2,022
TOTAL	-	-	_	33,126
TOTAL (ROUNDED)	_	_	_	33,200
REQUIREMENTS FROM OTHER APPROPRIATIONS (NON-ADD) Currency Exchange Rate: ¥111.3365/\$	_	-	-	(377)

#### 10. Description of Proposed Construction:

Construct a pile supported concrete offload fuel platform to accommodate medium sized (235 MBBL) tankers. The offload platform will be equipped with fuel piping, four marine arms, stripping pumps, containment curbs, lighting, water and foam fire protection system with standpipes, foam hose reels, hose cabinets, manual and remote controlled foam monitors. All fuel piping, valves and equipment with supports will be included.

The project includes two berthing dolphins and four mooring dolphins. The dolphins will consist of coated steel piles supporting a concrete cap with a deepened fascia for mounting the fenders and vessel fender system. The dolphins will include an upper level cap or platform with room for access walkways, ladders, and mooring bollards.

The control building will house electrical controls for a fuel pier control system and offload monitoring, storage and mechanical/electrical spaces, hose bibs, telecomm cabinet, transformer, alarms & annunciator, lighting protection, emergency shutoffs, and related improvements.

Special costs include dredging.

Site improvements include emergency eyewash and shower, bollards, ladders, stairs, light pole foundations, stairs, walkways & gangways for access from platform to breasting dolphins, pipe

1. Component	FY 2019 MTI.TTA	RY CONSTRUCTION		2. Date		
DEFENSE (DLA)	PROJEC	FEBRUARY 2018				
3. Installation and Locat	ion	4. Project Title				
MARINE CORPS AIR STATION, IWAKUNI, JAPAN FUEL PIER						
5. Program Element	6. Category Code	7. Project Number	8. Projec	t Cost (\$000)		
0701111S	15140	DESC1903 33,200				

bridges and related items.

Mechanical work includes expansion loops for firewater and foam supply pipes, water piping, valves, drains, pipe supports and related mechanical items.

Electrical work includes all grounding, conduits, handholes, primary power, transformers, telecom, site lighting, and cameras to remotely monitor the offload platform.

Demolition includes removal of pavements, guardrails, piping, and related work.

11. REQUIREMENT: 600 Square Yard (SY) ADEQUATE: 0 SY SUBSTANDARD: 0 SY

PROJECT: Construct fuel offloading pier. (C)

REQUIREMENT: MCAS Iwakuni has a bulk fuel storage facility with JP-5 storage capacity of 310 MBBLs. The mission of MCAS Iwakuni includes support of operations, maintenance, and supply of tenant units and ships. Additional jet fuel storage capacity is needed at this location to support strategic en route refueling operations, strategic airlift, and force projection in the Pacific. Bulk tanks will store reserve jet fuel required to sustain contingency operations, pending resupply by tanker ships. This project complements the addition of 400 MBBL storing capacity by DLA FY 2018 MILCON Project DESC1803 and one 100 MBBL tank that will be built by the Government of Japan under the DPRI program. This project will permit the unloading of medium size (235 MBBL) tankers allowing more economical fuel resupply while reducing the number of resupply cycles that support the Air Station's requirements.

CURRENT SITUATION: The present fuel pier is limited to T-1 tankers and/or small intercoastal barges with capacity of around 500,000 gallons. Overall quantities of JP-5 from commercial sources are limited and impact operational requirements. With new storage currently being constructed under the companion DESC1803 project, resupply by T-1 tankers will continue to be limited by both capacity and availability of T-1 tankers in the Pacific/Worldwide markets. Contingency operations are not sustainable without this added capability.

IMPACT IF NOT PROVIDED: MCAS Iwakuni will continue to function with the current T-1 tanker/intercoastal barge limitations that fail to meet full resupply capability to maintain contingency operational requirements.

ADDITIONAL: The co-sponsored DESC/PACOM Storage and Distribution Business Case Analysis recommended reconfiguring/modifying the current fuel pier to accept medium size tankers, as well as retaining the capability for T-1 tankers and intercoastal barges for flexibility in scheduling strategic petroleum resupply. The capability for offloading medium size tankers will mitigate the Pacific/Worldwide availability shortage of T-1 tankers, as well as reducing the frequency of resupply. Since the existing pier has limited capacity, construction of a new pier is the only feasible alternative to satisfy the requirement. Because this project increases operational capabilities, and hence offensive capability, it does not qualify for funding by the Japanese Facilities Improvement Program (JFIP). This project meets all applicable DoD criteria. Host Nation funding was sought for this project but denied.

#### 12. Supplemental Data:

A. Estimated Design Data:

1.	Component	FY 2019 MILITA	ARY CONSTRUCTION	2. Da	ate
	DEFENSE (DLA)		CT DATA	FEBRUARY 2018	
3.	Installation and Locat	ion	4. Project Title	,	
N	MARINE CORPS AIR S				
5.	Program Element	6. Category Code	7. Project Number	8. Project Cos	t (\$000)
	0701111s	15140	DESC1903		33,200
1.	Acquisition Strat	egy:			Design Bid Build
2.	Design Data				
		uest for Proposal (RFP)	Started:		FEB/2017
	(b) Percent of De	sign Completed as of Jan	2018 (BY-1):		35%
	(c) Design or RFP	Complete:			AUG/2018
	(d) Total Design	Cost (\$000):			1,200
	(e) Energy Study	and/or Life Cycle Analys	is performed:		No
	(f) Standard or d	efinitive design used?			No
3.	Construction Data	ı:			
	(a) Contract Award	d:			FEB/2019
	(b) Construction S	MAR/2019			
	(c) Construction (	Complete:			JUN/2021
в.	Equipment associated w	ith this project that will be	provided from other ap	ppropriations:	

<u>PURPOSE</u>	APPROPRIATION	FISCAL YEAR REQUIRED	<u>AMOUNT (\$000)</u>
OIL SPILL BOOM & REEL	DWCF	2021	250
SPILL RESPONSE EQUIPMENT	DWCF	2021	50
CCTV	DWCF	2021	7
HOSE REELS & HOSE CABINETS	DWCF	2021	70

Point of Contact is DLA Civil Engineer at 703-767-2326

# DOD Education Activity FY 2019 Military Construction, Defense-Wide (\$ in Thousands)

Au State/Installation/Project	thorization <u>Request</u>	Approp. Request	New/ Current <u>Mission</u>	Page <u>No.</u>
Kentucky Fort Campbell Fort Campbell Middle School	62,634	62,634	С	75
Germany U.S. Army Garrison Wiesbaden Clay Kaserne Elementary School	56,048	56,048	С	79
Kaiserslautern Kaiserslautern Middle School	99,955	99,955	C	83
Belgium U.S. Army Garrison Benelux (Chievres) Europe West District Superintendent's Office	14,305	14,305	С	87
Japan Camp McTureous Bechtel Elementary School	94,851	94,851	С	91
Yokosuka Kinnick High School	170,386	170,386	С	95
Total	498,179	498,179		

1. COMPONENT									2. Dat	e			
DoDEA	FY	<b>2019</b> I	MILIT	ARY CO	ONSTR	UCTIO	N PRO	GRAM	F	EBRUAR	Y 2018		
Installation and Locat	ion				4. COM	MAND			5. AREA CONSTRUC-				
FORT CAMPBI	71 I	KENTUC	'KY		Dol	DEA		TIO	TION COST INDEX 0.97				
6. PERSONNEL STRENGT		T	PERMANE	NT				7D					
6. PERSONNEL STRENGT	н	OFFICER	ENLISTED	CIVILIAN	OFFICER	ENLISTED	CIVILIAN	OFFICER	SUPPORTI ENLISTED	CIVILIAN	TOTAL		
a. AS OF 30 SEP 2017							504				504		
b. END FY 2022							700			70			
7. INVENTORY DATA	(\$000)		•				•	•	· ·	•	II.		
TOTAL ACREAGE INVENTORY TOTAL A													
AUTHORIZATION NO													
AUTHORIZATION RE													
AUTHORIZATION RE	`								1				
PLANNED IN NEXT T													
REMAINING DEFICIE													
GRAND TOTAL													
GRAIND TOTAL		••••••	•••••			•••••			02,034				
8. PROJECTS REQUE	STED I	N THIS PR	OGRAM										
CATEGORY							COS		DESIGN		ΓATUS		
<u>CODE</u>		<u>PF</u>	ROJECT TI	<u>rle</u>	SC	COPE	<u>(\$000)</u>		START	<u>CO</u>	MPLETE		
73046		FORT C	AMPBELL SCHOOL		167,	000 SF	62,634		Jan 2017	N	ov 2018		
9. FUTURE PROJECTS	5												
- INCLUDED IN FOL	LOWI	NC DDOC	DAM										
a. INCLUDED IN FOI None	LLOWI	NG PROG	KAM										
Tione													
b. PLANNED IN NEX	T THR	EE YEARS	S										
None													
10. MISSION OR MAJO	OR FIIM	NCTIONS											
Military Depend													
- *													
11. OUTSTANDING PO	OLLUT	ION AND	SAFETY D	EFICIENCI	ES								
None													
1 10110													

1. COMPONENT						2. DATE:		
DoDEA		FY 2019 MILITARY CONSTRUCTION PROJECT DATA						
3. INSTALLATION AND LOCATION 4. PROJECT TITLE:								
FORT CAMPBELL, KENTUCKY				FORT CAMPBELL MIDDLE SCHOOL				
5. PROGRAM ELEMEN	TV	6. CATEGORY CODE	7. PRO	JECT NUMBER	8. PROJECT COST (\$000)			
		73046	2,634					
9. COST ESTIMATES								

Item	U/M	Quantity	Unit Cost	Cost (\$000)
PRIMARY FACILITIES				48,914
MIDDLE SCHOOL ADDITION (73046)	SF	126,000	321.38	40,494
MIDDLE SCHOOL RENOVATION (73046)	SF	41,000	82.68	3,390
SDD AND FEDERAL ENERGY ACTS COMPLIANCE				•
ANTITERRORISM (AT/FP) MEASURES	LS			2,160
CYBERSECURITY MEASURES	LS			2,040
				830
SUPPORTING FACILITIES				7,300
ELECTRICAL/GAS UTILITIES	LS			320
COMMUNICATION UTILITIES	LS			30
WATER/SEWER UTILITIES SITE PREPARATION	LS LS			990 860
SITE PREPARATION SITE IMPROVEMENTS	LS			1,700
AT/FP	LS			740
DEMOLITION	LS			1,830
ENVIRONMENTAL MITIGATION	LS			830
ESTIMATED CONTRACT COST				56,214
CONTINGENCY PERCENT (5%)				<u>2,811</u>
SUBTOTAL				59,025
SUPERVISION, INSPECTION & OVERHEAD (5.7%)				3,364
ENGINEERING DURING CONSTRUCTION				245
TOTAL REQUEST ROUNDED				<u>62,634</u>
EQUIPMENT FROM OTHER APPROPRIATIONS (NON ADD)				4,590

#### 10. DESCRIPTION OF PROPOSED CONSTRUCTION:

Renovate a middle school with functional areas containing neighborhood instructional spaces, special education spaces, staff collaboration spaces, commons area, performance space, information center, physical education, art room, music room, science labs, career technical education labs, administration suite, health suite, guidance counseling suite, special education suite, food service, janitorial workroom, maintenance support, school supply/storage area, technology service center, and other required areas for a fully functioning middle school. Typical construction for the new building addition is anticipated to consist of spread footing foundation, steel frame, concrete masonry units, insulation, and face brick exterior walls, concrete masonry units and metal stud and gypsum board interior wall materials, and operable/movable partition walls.

Department of Defense (DoD) and Department of Defense Education Activity (DoDEA) principles for high performance and sustainable building requirements will be included in the design and construction of the project in accordance with federal laws and Executive Orders. Low Impact Development will be included in the design and construction of this project as appropriate.

Anti-Terrorism/Force Protection (AT/FP) features will comply with regulations, and physical security mitigation in accordance with DoD Minimum Anti-Terrorism Standards for Buildings. Additional AT/FP measures will be incorporated as required by the installation commander.

1. COMPONENT						2. DATE:		
DoDEA		FY 2019 MILITARY CONSTRUCTION PROJECT DATA						
3. INSTALLATION AND LOCATION 4. PROJECT TITLE:					E:			
FORT CAMPBELL, KENTUCKY				FORT CAMPBELL MIDDLE SCHOOL				
5. PROGRAM ELEMEN	IΤ	6. CATEGORY CODE	7. PRO	JECT NUMBER	8. PROJECT COST (\$000)			
		73046		AM00029	62,634			

Facilities will be designed to provide cyber security engineering and validation as specified in DoD Unified Facilities Criteria.

The project includes related infrastructure such as water, sewer, electric, gas, and communications, such as telephone, local area network, community access television systems, and provisions for interior and campus wireless access.

Site work includes site preparation, site improvements, signage, fencing, paving, sidewalks, landscaping, covered walkways, canopies, exterior lighting, exterior play courts, storm water management, low impact development, and external AT/FP.

Demolition includes approximately 69,000 SF of existing facilities.

Hazardous material mitigation will be required for the building to be demolished and renovated. U.S. Federal Environmental Laws and Regulations shall be followed. Asbestos containing materials, mercury, polychlorinated biphenyl, and lead based paint are present in the existing facilities. The site is a known radon risk. Radon resistant construction is incorporated into the new design.

Facilities will be designed in accordance with DoDEA Education Facilities Specifications, DoD Unified Facilities Criteria and other applicable codes.

Facilities will be designed to meet or exceed the useful service life specified in DoD Unified Facilities Criteria. Facilities will incorporate features that provide the lowest practical life cycle cost solutions satisfying the facility requirements with the goal of maximizing energy efficiency.

11. REQUIREMENT: 167,000 SF ADQT: 00,000 SF SUBSTD: 69,000 SF

# PROJECT:

This project constructs a middle school by renovations and additions to the existing high school and associated support facilities.

#### REQUIREMENT:

The middle school is required to provide adequate academic facilities for 700 students in grades 6 through 8. School population is based on the projected enrollment for 2022/2023 school year.

This project is not sited in a 100-year flood plain.

#### **CURRENT SITUATION:**

The current middle school is located at Building #71 Mahaffey Middle School which was constructed in 1967. The facility is in poor condition, and the spaces are inadequate. Many building systems are outdated, failing, and in need of repair or replacement. The existing school structures do not comply with current building codes, AT/FP standards, and sustainability standards. Interior finishes are degraded. Heating, ventilation and air conditioning and electrical systems are not sufficient and do not meet federally mandated energy performance standards. The building plumbing infrastructure is original – requiring repair/replacement of plumbing components. Exterior walls and windows do not meet energy standards and need repair.

#### IMPACT IF NOT PROVIDED:

The substandard environment will continue to hamper the educational process and the middle school will not be able to

1. COMPONENT						2. DATE:		
DoDEA		FY 2019 MILITARY CONSTRUCTION PROJECT DATA						
3. INSTALLATION ANI	ΓΙΟΝ		4. PROJECT TITL	E:				
FORT CAMPBELL, KENTUCKY				FORT CAMPBELL MIDDLE SCHOOL				
5. PROGRAM ELEMEN	T	6. CATEGORY CODE	7. PROJECT NUMBER		8. PROJECT CC	OST (\$000)		
		73046	AM00029		62	2,634		

support the DoDEA curriculum and provide for a safe facility. The continued use of deficient, inadequate, and undersized facilities that do not accommodate the current student population will continue to impair the overall education program for students. The required maintenance and repair of expired and failing systems will continue to strain maintenance capabilities and budgets if the facility is not upgraded.

# 12. Supplemental Data:

#### A. Estimated Execution Data:

(1) Acquisition Strategy: Design/Bid/Build

(2) Design Data:

(3) Construction Data:

(a) Contract Award:MAY 2019(b) Construction Start:JUL 2019(c) Construction Complete:JAN 2022

B. Equipment associated with this project which will be provided from other appropriations:

		Fiscal Year	
Equipment	Procuring	Appropriated	Cost
<u>Nomenclature</u>	<u>Appropriation</u>	Or Requested	<u>(\$000)</u>
Furnishings	O&M	2022	805
Kitchen	O&M	2022	526
IT	O&M	2022	1,495
Education Supplies	O&M	2022	1,674
Safety Equipment	O&M	2022	10
Security Equipment	O&M	2022	80

# JOINT USE CERTIFICATION:

This facility can be used by other components on an "as available" basis; however, the scope of the project is based on DoDEA requirements.

1. COMPONENT										2. Da	te	
DoDEA	F	Y 2019	MILIT	ARY C	ONSTI	RUCTIO	ON PRO	)GRA	М	FEBRUARY 2018		
3. Installation and Locati					4. COM	MAND						STRUC-
LUCIUS D. CLAY			DEN CEE	ON ANISZ						TION COST INDEX		
US ARMY GARR	ISON	WIESDA	DEN, GER	CIVIAIN I	DoD	DEA					1.0	9
6. PERSONNEL STRENGT	Ή	I	PERMANEN	ЛТ		STUDENTS			SUPPO	RTED		
		OFFICER	ENLISTED	CIVILIAN	OFFICER	ENLISTED	CIVILIAN	OFFICER	ENLISTE	D (	CIVILIAN	TOTAL
a. AS OF 30 SEP 2017		227							227			
b. END FY 2022							290					290
7. INVENTORY DATA	(\$000)		•						•	•		•
TOTAL ACREAGE									0			
INVENTORY TOTAL A	AS OF .								0			
AUTHORIZATION NO	T YET	IN INVEN	TORY						0			
AUTHORIZATION RE	QUEST	ED IN TH	IS PROGRA	M					56,048			
AUTHORIZATION INC	CLUDE	D IN FOLI	LOWING PI	ROGRAM					0			
PLANNED IN NEXT T	HREE I	PROGRAM	1 YEARS						0			
REMAINING DEFICIE	NCY								0			
GRAND TOTAL									56,048			
OKAND TOTAL		•••••	• • • • • • • • • • • • • • • • • • • •	••••••		• • • • • • • • • • • • • • • • • • • •		• • • • • • • • • • • • • • • • • • • •	30,040			
8. PROJECTS REQUES	TED I	N THIC DD	OCDAM									
CATEGORY	31601	N IIIIS FN	OGKAWI				COS	Γ	DESI	GN	S	ΓATUS
<u>CODE</u>		PF	ROJECT TIT	<u>LE</u>	SC	COPE	(\$000	)	<b>START</b>			MPLETE
73046	(	CLAY KAS	SERNE ELE SCHOOL	MENTARY	76,0	000 SF	56,04	8	Feb 2017		Fe	eb 2019
9. FUTURE PROJECTS						l.						
a. INCLUDED IN FOL None	LOWI	NG PROGI	RAM									
b. PLANNED IN NEX	T THR	EE YEARS	S									
None												
10 147037017 07 17 17		.cmro.va										
10. MISSION OR MAJO Military Depende												
winnary Depende	CIII EU	iucatiOil										
11. OUTSTANDING PO	)LLUT	ION AND	SAFETY DI	EFICIENCIE	ES							
None												

1. COMPONENT DoDEA		2. Date FEBRUARY 2018					
3. INSTALLATION AT							
LUCIUS D. CLAY	KASERN	1E		CLAY KASERNE ELEMENTARY SCHOOL			
US ARMY GARRIS	SON WIF	ESBADEN, GERMANY					
5. PROGRAM ELEME	ENT	6. CATEGORY CODE	7. PRO	JECT NUMBER	8. PROJECT CO	OST (\$000)	
	73046 EU00112 5					56,048	
	9. COST ESTIMATES						

Item	U/M	Quantity	Unit Cost	Cost (\$000)
PRIMARY FACILITIES				32,052
ELEMENTARY SCHOOL (73046)	SF	76,000	394.84	30,008
SUPPORT FACILITY (89144)	LS	,		957
SDD AND FEDERAL ENERGY ACTS COMPLIANCE	LS			185
CYBERSECURITY MEASURES	LS			902
SUPPORTING FACILITIES				17,863
ELECTRICAL/GAS UTILITIES				826
COMMUNICATION UTILITIES				435
WATER/SEWER UTILITIES				1,033
SITE PREPARATION				4,338
SITE IMPROVEMENTS				6,382
AT/FP				315
DEMOLITION				3,664
ENVIRONMENTAL MITIGATION				870
ESTIMATED CONTRACT COST				49,915
CONTINGENCY PERCENT (5%)				<u>2,496</u>
SUBTOTAL				52,411

#### 10. DESCRIPTION OF PROPOSED CONSTRUCTION:

EQUIPMENT FROM OTHER APPROPRIATIONS (NON ADD)

SUPERVISION, INSPECTION & OVERHEAD (6.5%)

ENGINEERING DURING CONSTRUCTION

TOTAL REQUEST ROUNDED

Construct an elementary school with functional areas containing neighborhood instructional spaces, special education spaces, staff collaboration spaces, commons area, multipurpose room, information center, physical education, art room, music room, administration suite, health suite, guidance counseling suite, special education suite, food service, janitorial workroom, maintenance support, school supply/storage area, technology service center, and other required areas for a fully functioning elementary school. Typical construction is anticipated to consist of shallow and deep pile foundations, reinforced load bearing concrete frames and exterior wall with exterior insulation and plaster finish systems. Roof will be concrete and concrete/steel framed systems with a combination of low slope roof and sloped roof systems as accents. Interior construction will be combinations of reinforced concrete structural walls and masonry and drywall systems. The learning neighborhoods will include operable, folding partition walls to enhance the flexibility of the space use.

Construct a non-potable water supply building with functional areas that contain fire pump mechanical equipment, fire pumps, water storage tank, and the required electrical equipment and controls.

Department of Defense (DoD) and Department of Defense Education Activity (DoDEA) principles for high performance and sustainable building requirements will be included in the design and construction of the project in accordance with federal laws and Executive Orders. Low Impact Development will be included in the design and construction of this project as appropriate.

Anti-Terrorism/Force Protection (AT/FP) features will comply with regulations and physical security mitigation in accordance with DoD Minimum Anti-Terrorism Standards for Buildings.

3,407

56,048

2,072

230

1. COMPONENT DoDEA		2. Date FEBRUARY 2018					
3. INSTALLATION A							
LUCIUS D. CLAY	KASERN	NE		CLAY KASERNE ELEMENTARY SCHOOL			
US ARMY GARRI	ISON WII	ESBADEN, GERMANY					
5. PROGRAM ELEMI	ENT	6. CATEGORY CODE	OST (\$000)				
		73046	73046 EU00112 5				

Facilities will be designed to provide cyber security engineering and validation as specified in DoD Unified Facilities Criteria.

The project includes related infrastructure such as potable and non-potable water, storm and sanitary sewer system extensions and connections, electrical power secondary extension, transformer station and house connections and fire protection water storage tanks and pumps.

Site amenities will include staff and visitor parking areas, parent drop off lane, emergency access lanes, bus loading/unloading areas, and delivery/maintenance service areas. Playgrounds, open space play areas, bicycle racks, site furnishings, site paving (walks/paths), landscaping, fencing, covered walkways/canopies, signage, exterior lighting and external ATFP controls/structures will also be included for a fully functional elementary school campus.

Demolition includes approximately 42,000 SF of existing facilities.

Facilities will be designed in accordance with DoDEA Education Facilities Specifications, DoD Unified Facilities Criteria, and German Host Nation codes, regulations, environmental and energy reduction requirements.

Facilities will be designed to meet or exceed the useful service life specified in DoD Unified Facilities Criteria. Facilities will incorporate features that provide the lowest practical life cycle cost solutions satisfying the facility requirements with the goal of maximizing energy efficiency.

11. REQUIREMENT: 76,000 SF ADQT: 0 SF SUBSTD: 42,000 SF

#### PROJECT:

This project constructs a new elementary school at Clay Kaserne and removes the existing elementary school and associated support facilities at Aukamm housing area.

#### REQUIREMENT:

The elementary school is required to provide adequate academic facilities for 290 students in grades Pre-K to 5. School population based on the projected enrollment for 2022/2023 school year.

This project is not sited in a 100-year flood plain.

#### **CURRENT SITUATION:**

The existing Aukamm facility is located in an area that does not have a controlled perimeter fence which represents a security risk. This area cannot be converted into a controlled perimeter because a city of Wiesbaden municipal street bisects the installation area. Higher security requirements cannot be met on the current campus, compelling a relocation of the replacement facility.

The existing Aukamm facility was built in 1961 with a two classroom kindergarten annex building added in 2004. The facilities are in poor condition: Electrical secondary feeds and branch circuits, general and emergency lighting systems, Fire alarm main panels and fire protection systems, heating and ventilation systems, most plumbing fixtures and piping, interior doors and fire doors and hardware, interior cabinetry and millwork, roof membranes, flashings, gutters/downspouts, exterior doors and hardware, and exterior finishes and joint sealants are all in expired or failing condition.

1. COMPONENT DoDEA		2. Date FEBRUARY 2018					
3. INSTALLATION A							
LUCIUS D. CLAY	KASERN	NE		CLAY KASERNE ELEMENTARY SCHOOL			
US ARMY GARRI	ISON WII	ESBADEN, GERMANY					
5. PROGRAM ELEMI	ENT	6. CATEGORY CODE	OST (\$000)				
		73046	73046 EU00112 5				

# **IMPACT IF NOT PROVIDED:**

The substandard environment will continue to hamper the educational process, and the campus will remain a security risk from threats associate with an uncontrolled perimeter exposure. The required maintenance and repair of expired and failing systems will continue to strain maintenance capabilities and budgets.

# 12. Supplemental Data:

# A. Estimated Execution Data:

(1) Acquisition Strategy:	Design/Bid/Build
(2) Design Data:	
(a) Design or Request for Proposal (RFP) Started:	FEB 2017
(b) Percent of Design Completed as of January 2018:	15%
(c) Design or RFP Complete:	FEB 2019
(d) Total Design Cost (\$000):	5,157
(e) Energy Study and/or Life Cycle Analysis performed:	Yes
(f) Standard or definitive design used:	No
(3) Construction Data:	
(a) Contract Award:	AUG 2019
(b) Construction Start:	OCT 2019
(c) Construction Complete:	JAN 2022

# B. Equipment associated with this project which will be provided from other appropriations:

		Fiscal Year	
Equipment	Procuring	Appropriated	Cost
Nomenclature Nomenclature	<u>Appropriation</u>	Or Requested	<u>(\$000)</u>
Furnishings	O&M	2022	334
Kitchen	O&M	2022	218
IT	O&M	2022	923
Education Supplies	O&M	2022	554
Safety Equipment	O&M	2022	10
Security Equipment	O&M	2022	33

# JOINT USE CERTIFICATION:

This facility can be used by other components on an "as available" basis; however, the scope of the project is based on DoDEA requirements.

1. COMPONENT									2. Date		
DoDEA	FY 2019 MILITARY CONSTRUCTION PROGRAM								FEBRUARY 2018		
3. Installation and Loc	ation				4. COM	MAND			5. AREA CONSTRUC- TION COST INDEX		
VOGELWEH, I GERMANY	KAISE	RSLAUT	ERN,		DoI	DEA			1.10		
6. PERSONNEL STRENG	GTH	Р	ERMANEN	٧T	;	STUDENT	S	SU	PPORTE	-	
		OFFICER	ENLISTED	CIVILIAN	OFFICER	ENLISTED	CIVILIAN	OFFICER E	NLISTED	CIVILIAN	TOTAL
a. AS OF 30 SEP 20	17	739									739
b. END FY 2025							820				820
7. INVENTORY DATA	4 (\$000)	)									
TOTAL ACREAGE											
8. PROJECTS REQU	JESTE	IN THIS	PROGRAM	<u></u> Л							
CATEGORY						0.05	COS		DESIGN START		ATUS
<u>CODE</u>		PR	OJECT TI	<u>ILE</u>	SC	<u>SCOPE</u>		(\$000) <u>S</u>		COI	<u>MPLETE</u>
730787		KAISERS	SLAUTERN SCHOOL		193,7	745 SF	99,95	5 N	Mar 2017	Ma	y 2019
9. FUTURE PROJEC	TS										
a. INCLUDED IN FO None  b. PLANNED IN NEX	OLLOWI										
10. MISSION OR MA Military Depend											
11. OUTSTANDING F None	OLLUT	TON AND	SAFETY [	DEFICIENCI	IES						

1. COMPONENT DoDEA	FY 2019 MILITARY CONSTRUCTION PROJECT DATA  2. Date FEBRUARY 2018							RY 2018	
3. INSTALLATION AND LOCATION 4. PROJECT TITLE:									
VOGELWEH	KAISERSLAUTERN MIDD	LE SCHO	OOL	,					
KAISERSLAU'	TERN, GERMANY								
5. PROGRAM	6. CATEGORY	7.	. PROJECT NUMBER			8. PROJ	ECT COST (\$	(000)	
ELEMENT	CODE		EU00048				99,955		
	730787			40			77,755		
			9. COST ESTIMATES						
	Item			U/M	Ç	Quantity (	Unit Cost	Cost (\$000)	
PRIMARY FAC	CILITIES							71,809	
REPLACE M	IIDDLE SCHOOL (730	)78	37)	SF	1	71,000	384.59	65,765	
	MULTIPURPOSE BU			SF		22,745	94.88	2,158	
	EDERAL ENERGY A	CT	S COMPLIANCE	LS				1,299	
	URITY MEASURES			LS				869	
	OSTS – SWING SPACI	Ξ (	VOGELWEH ES)	LS				1,718	
SUPPORTING 1								17,326	
	ONSTRUCTION FEAT	'UF	RES – ADDED FILL	LS				1,226	
	L/GAS UTILITIES			LS				723	
	CATION UTILITIES			LS				398	
WATER/SEWER UTILITIES				LS				1,089	
SITE PREPA				LS				1,288	
SITE IMPRO	VEMENTS			LS				4,190	
AT/FP				LS				1,498	

LS

LS

# EQUIPMENT FROM OTHER APPROPRIATIONS (NON ADD) 10. DESCRIPTION OF PROPOSED CONSTRUCTION:

SUPERVISION, INSPECTION & OVERHEAD (6.5%)

**DEMOLITION – EXISTING BUILDINGS** 

**ENVIRONMENTAL MITIGATION** 

ENGINEERING DURING CONSTRUCTION

ESTIMATED CONTRACT COST

CONTINGENCY PERCENT (5%)

TOTAL REQUEST ROUNDED

SUBTOTAL

Construct a middle school including renovation of existing multipurpose building with functional areas containing neighborhood instructional spaces, special education spaces, staff collaboration spaces, commons area, performance space, information center, physical education, art room, music room, science labs, career technical education labs, administration suite, health suite, guidance counseling suite, special education suite, food service, janitorial workroom, maintenance support, school supply/storage area, technology service center, and other required areas for a fully functioning middle school. Typical construction is anticipated to consist of concrete foundations, concrete and steel frame, exterior panels, glass, concrete, and exterior cladding systems. Interior construction will consist of partition walls, operable/movable walls, and reinforced concrete walls.

Department of Defense (DoD) and Department of Defense Education Activity (DoDEA) principles for high performance and sustainable building requirements will be included in the design and construction of the project in accordance with federal laws and Executive Orders. Low Impact Development will be included in the design and construction of this project as appropriate.

This project will provide Anti-Terrorism/Force Protection (AT/FP) features and comply with regulations and physical

4,997

1,917

**89,135** 4,457

93,592

6,083

99,955

5.268

280

1. COMPONENT DoDEA	FY 2019 MIL	TARY CONSTRUCTION PROJECT DATA	2. Date FEBRUARY 2018			
3. INSTALLATION	N AND LOCATION	4. PROJECT TITLE:				
VOGELWEH		KAISERSLAUTERN MIDDLE SCHOOL				
KAISERSLAU	ΓERN, GERMANY					
5. PROGRAM	6. CATEGORY	7. PROJECT NUMBER	8. PROJECT COST (\$000)			
ELEMENT	CODE	EU00048	99,955			
	730787		,			

security mitigation in accordance with DoD Minimum Anti-Terrorism Standards for Buildings.

Facilities will be designed to provide cyber security engineering and validation.

Primary facility special costs provide for swing space during construction. Vogelweh Elementary School will be partially renovated to serve as the required swing space.

Supporting Facility special construction features include fill to the project site to create level areas for the school, parking, and associated components.

The project includes related infrastructure such as water, sewer, district heating, electrical, communications/data, and mechanical rooms.

Site work includes fencing, paving, landscaping, walkways, canopies, staff and visitor parking areas, parent drop off lane, emergency access lanes, bus loading/unloading areas, delivery areas, exterior lighting, outdoor play area, site prep, site improvements, storm water, low impact development, and external AT/FP measures.

Demolition includes approximately 271,000 SF of existing facilities.

Project Environmental Mitigation consists of costs associated with hazardous materials remediation and the removal of trees on the site. U.S. Federal regulations and applicable host nation standards will be followed.

Facilities will be designed in accordance with DoDEA Education Facilities Specifications, DoD Unified Facilities Criteria, and applicable host nation standards.

Facilities will be designed to meet or exceed the useful service life specified in DoD Unified Facilities Criteria. Facilities will incorporate features that provide the lowest practical life cycle cost solutions satisfying the facility requirements with the goal of maximizing energy efficiency.

11. REQUIREMENT: 193,745 SF ADQT: 00,000 SF SUBSTD: 270,500 SF

#### PROJECT:

This project constructs a middle school facility by replacing the existing elementary, middle and high school buildings and associated support facilities. The new middle school consolidates populations from the existing Kaiserslautern Middle School, Sembach Elementary/Middle School, and the Landstuhl Elementary/Middle Schools.

#### **REQUIREMENT:**

The middle school is required to provide adequate academic facilities for 820 students in grades six through eight. School population based on the projected enrollment for 2025/2026 school year. This project is not sited in a 100-year flood plain.

#### **CURRENT SITUATION:**

The current school facilities were originally constructed in 1952. Additions were constructed in 1953, 1974, 1984, 1988, 2003 and 2013. The facility is in poor or failing condition. The following systems are expired or are failing; mechanical, electrical, communications and water service. Existing facilities are insufficient and undersized, have poor functional layouts and fail to meet DoDEA Education Facilities Specifications. The middle school shares several

1. COMPONENT DoDEA	FY 2019 MIL	ITARY CONSTRUCTION PROJECT DATA	2. Date FEBRUARY 2018			
3. INSTALLATION	N AND LOCATION	4. PROJECT TITLE:				
VOGELWEH		KAISERSLAUTERN MIDDLE SCHOOL				
KAISERSLAU'	TERN, GERMANY					
5. PROGRAM	6. CATEGORY	7. PROJECT NUMBER	8. PROJECT COST (\$000)			
ELEMENT	CODE	EU00048	99,955			
	730787					

buildings and campus with an elementary and high school, making separation of the various age groups difficult. Lack of athletic fields negatively impacts the school athletic and physical fitness programs. Portions of the existing facilities are within 45 meters of the base perimeter and do not meet AT/FP standards.

# IMPACT IF NOT PROVIDED:

The substandard environment will continue to hamper the educational process and the middle school will not be able to support the DoDEA curriculum and provide for a safe facility. The required maintenance and repair of expired and failing systems will continue to strain maintenance capabilities and budgets. The existing general purpose classrooms, art, music, information, administrative offices, and faculty support areas have insufficient space and equipment to support current curriculum requirements. The existing science and technology labs have insufficient space, equipment and functional layout to support the educational curriculum requirements.

# 12. Supplemental Data:

#### A. Estimated Execution Data:

(1) Acquisition Strategy: Design/Bid/Build

(2) Design Data:

(a) Design or Request for Proposal (RFP) Started: MAR 2017 (b) Percent of Design Completed as of January 2018: 15% (c) Design or RFP Complete: MAY 2019 (d) Total Design Cost (\$000): 9.543 (e) Energy Study and/or Life Cycle Analysis performed: Yes (f) Standard or definitive design used: No (3) Construction Data:

(a) Contract Award: **AUG 2019** (b) Construction Start: NOV 2019 (c) Construction Complete: FEB 2024

Fiscal Vear

B. Equipment associated with this project which will be provided from other appropriations:

		i iscai i cai	
Equipment	Procuring	Appropriated	Cost
Nomenclature	<u>Appropriation</u>	Or Requested	<u>(\$000)</u>
Furnishings	O&M	2024	943
Kitchen	O&M	2024	616
IT	O&M	2024	1,645
Education Supplies	O&M	2024	1,961
Safety Equipment	O&M	2024	10
Security Equipment	O&M	2024	93

#### JOINT USE CERTIFICATION:

This facility can be used by other components on an "as available" basis; however, the scope of the project is based on DoDEA requirements.

1. COMPONENT DoDEA	FY 2019 MILITARY CONSTRUCTION PROGRAM  2. Date FEBRUARY 2018											
3. Installation and Locati	on 4. COMMAND								5 AR	EA CONST	RUC-	
US ARMY GARR CHIEVRES, BELO	ISON		X,		DoDEA				TI	TION COST INDEX 1.41		
6. PERSONNEL STRENGT			ERMANEN	NT		STUDENT	S		SUPPORTI			
		OFFICER	ENLISTED	CIVILIAN	OFFICER	ENLISTED	CIVILIAN	OFFICER	ENLISTED	CIVILIAN	TOTAL	
a. AS OF 30 SEP 2017				47							47	
b. END FY 2021	47										47	
7. INVENTORY DATA  TOTAL ACREAGE INVENTORY TOTAL A AUTHORIZATION NO AUTHORIZATION REC AUTHORIZATION INC PLANNED IN NEXT TI REMAINING DEFICIES GRAND TOTAL	AS OF TYET QUEST CLUDE HREE I	IN INVEN TED IN THE ED IN FOLI PROGRAM	TORY IS PROGRA OWING PI	AMROGRAM.					0 0 14,305 0 0 0 14,305			
8. PROJECTS REQUES	STED I	N THIS PR	OGRAM									
CATEGORY CODE	PROJECT TITLE				SCOPE COST (\$000)				DESIGN START		STATUS OMPLETE	
CODE		<u>r n</u>	OJECT III	LL		<u>SCOPE</u> (\$000			SIAKI	<u>JMIFLETE</u>		
61050 Europe West District Superintendent's Office 19,600 SF 14,305 Feb 2017 Dec 2018												
a. INCLUDED IN FOL None  b. PLANNED IN NEX None  10. MISSION OR MAJO Military Depende	T THR	EE YEARS										
11. OUTSTANDING PO	DLLUT	ION AND	SAFETY D	EFICIENCI	ES							

1. COMPONENT DoDEA	FY 2019 MILITARY CONSTRUCTION PROJECT DATA					2. Date FEBRUARY 2018
3. INSTALLATION AN	D LOCA	TION		4. PROJECT TITL	Æ:	
US ARMY GARRISON BENELUX, CHIEVRES, BELGIUM				EUROPE WEST DISTRICT SUPERINTENDENT'S OFFICE		
5. PROGRAM ELEMEN	NΤ	6. CATEGORY CODE	7. PRC	7. PROJECT NUMBER 8. PRO		OST (\$000)
		61050	EU00174		14,305	
9. COST ESTIMATES						

SF LS LS	19,600	453.32	10,016 8,885 228 903
LS LS LS LS			2,687 163 120 576 1,262 566
			12,703 635 13,338 867 100 14,305 860
	LS LS LS LS LS	LS LS LS LS LS LS	LS LS LS LS LS LS

# 10. DESCRIPTION OF PROPOSED CONSTRUCTION:

Construct a district superintendent's office (DSO) with functional areas containing open and closed office spaces, work areas, conference rooms, training rooms, storage areas, and other required areas for a fully functioning district superintendent's office. Typical construction is anticipated to consist of spread footings, slab on grade, structural steel, cast-in-place concrete, metal stud partitions, concrete masonry walls, and operable/movable partition walls.

Department of Defense (DoD) and Department of Defense Education Activity (DoDEA) principles for high performance and sustainable building requirements will be included in the design and construction of the project in accordance with federal laws and Executive Orders. Low Impact Development will be included in the design and construction of this project as appropriate.

Anti-Terrorism/Force Protection (AT/FP) features will comply with regulations and physical security mitigation in accordance with DoD Minimum Anti-Terrorism Standards for Buildings.

Facilities will be designed to provide cyber security engineering and validation as specified in DoD Unified Facilities Criteria.

The project includes related infrastructure such as electrical, gas, communications, water, sewer, and site improvements. Site work includes signage, fencing, paving, landscaping, covered walkways, canopies, exterior lighting, staff and visitor parking areas, delivery areas, site prep, site improvements, storm water, low impact development, external AT/FP features.

Facilities will be designed in accordance with DoDEA Education Facilities Specifications, DoD Unified Facilities Criteria, and German Host Nation codes, regulations, environmental and energy reduction requirements.

Facilities will be designed to meet or exceed the useful service life specified in DoD Unified Facilities Criteria.

1. COMPONENT DoDEA	FY 2019 MILITARY CONSTRUCTION PROJECT DATA					2. Date FEBRUARY 2018
3. INSTALLATION AN	ID LOCATION 4. PROJECT TITLE:					
	S ARMY GARRISON BENELUX, HIEVRES, BELGIUM			EUROPE WEST DISTRICT SUPERINTENDENT'S OFFICE		
5. PROGRAM ELEMEN	NT	6. CATEGORY CODE	7. PRC	JECT NUMBER	8. PROJECT CO	OST (\$000)
		61050		EU00174	14,305	
Facilities will incorporate features that provide the lowest practical life cycle cost solutions satisfying the facility						

requirements with the goal of maximizing energy efficiency.

REQUIREMENT: 19,600 SF ADOT: 0 SF SUBSTD: 18,066 SF

#### PROJECT:

This project constructs a district superintendent's office by replacing the existing district superintendent's office and associated support facilities.

#### REQUIREMENT:

The new District Superintendent's Office (DSO) is required to provide adequate facilities for approximately 50 staff members supporting the DoDEA-Europe West School District. The DSO provides space for staff overseeing school operations across the United Kingdom, Belgium, and the Netherlands.

This project is not sited in a 100-year flood plain.

# **CURRENT SITUATION:**

The current district superintendent's office was originally constructed in 1935. The facility is in poor condition. The following systems are expired or are failing; computer cooling, heating, interior doors, lighting, plumbing, roof coverings. The current district superintendent's office is temporarily located in a facility leased by U.S. Army Garrison Belgium/Netherlands/Luxemburg (BENELUX) which is scheduled to be divested based on the European Infrastructure Consolidation analysis.

# **IMPACT IF NOT PROVIDED:**

The substandard environment will continue to hamper the educational process since the district superintendent's office is not be able to provide appropriate support for DoDEA schools. The required maintenance and repair of expired and failing systems will continue to strain maintenance capabilities and budgets. If a new facility is not provided, DoDEA will be required to enter into a new leasing agreement, potentially as the only tenant on a new site.

# 12. Supplemental Data:

# A. Estimated Execution Data:

(c) Construction Complete:

Design/Bid/Build
-
FEB 2017
15%
DEC 2018
1,316
Yes
No
APR 2019
JUN 2019

JUN 2021

1. COMPONENT DoDEA	FY 2019 MILITARY CONSTRUCTION PROJECT DATA					2. Date FEBRUARY 2018
3. INSTALLATION AND	TION AND LOCATION 4. PROJECT TITLE:					
US ARMY GARRISON BENELUX, CHIEVRES, BELGIUM				EUROPE WEST DISTRICT SUPERINTENDENT'S OFFICE		
5. PROGRAM ELEMEN	T	6. CATEGORY CODE	7. PRO	JECT NUMBER	8. PROJECT CO	OST (\$000)
		61050	EU00174		14	1,305

B. Equipment associated with this project which will be provided from other appropriations:

		Fiscal Year	
Equipment	Procuring	Appropriated	Cost
<u>Nomenclature</u>	<u>Appropriation</u>	Or Requested	<u>(\$000)</u>
Furnishings	O&M	2021	500
Kitchen	O&M	2021	0
IT	O&M	2021	300
Education Supplies	O&M	2021	0
Safety Equipment	O&M	2021	10
Security Equipment	O&M	2021	50

# JOINT USE CERTIFICATION:

This facility can be used by other components on an "as available" basis; however, the scope of the project is based on DoDEA requirements.

1. COMPONENT								2. Date				
DoDEA	FY 2019 MILITARY CONSTRUCTION PROGRAM FEBRUARY 2018							Y 2018				
3. Installation and Loca	Location 4. COMMAND							5. AI	5. AREA CONSTRUC-			
CAMP McTUREOUS, MARINE CORPS BASE						T	TION COST INDEX					
BUTLER URUMA CITY, OKINAWA, JAPAN			Do	DEA			1	.88				
6. PERSONNEL STRENG			PERMANEI	NT	_  	STUDENT	S		SUPPORT	PPORTED		
		OFFICER	ENLISTED	CIVILIAN	OFFICER	ENLISTED	CIVILIAN	OFFICER	ENLISTED	CIVILIAN	TOTAL	
a. AS OF 30 SEP 2017	7						775				775	
b. END FY 2019							850				850	
7. INVENTORY DATA	A (\$000)	)										
TOTAL ACREAGE									0			
INVENTORY TOTAL	AS OF								0			
AUTHORIZATION NO	от үет	'IN INVEN	TORY						0			
AUTHORIZATION RE	EQUEST	TED IN TH	IS PROGRA	AM					94,851			
AUTHORIZATION IN	CLUDE	ED IN FOL	LOWING P	ROGRAM.					0			
PLANNED IN NEXT T	THREE	PROGRAN	I YEARS						0			
REMAINING DEFICIE	ENCY								0			
GRAND TOTAL									94,851			
8. PROJECTS REQUE	ESTED I	N THIS PR	ROGRAM						DESIGN			
CATEGORY CODE		PF	ROJECT TIT	ΓLE	So	SCOPE		COST (\$000)			STATUS OMPLETE	
73061			TEL ELEME			151,503 SF		94,851			Feb 2019	
73001		blein	SCHOOL		131	131,303 51 71,03		1	Mar 201	,	. 00 201)	
9. FUTURE PROJECT:	S											
a. INCLUDED IN FO	LLOWI	NG PROG	RAM									
None												
b. PLANNED IN NEX	KT THR	EE YEARS	S									
None												
10. MISSION OR MAJ												
Military Depend	lent E	ducation										
11. OUTSTANDING P	OLLUT	ION AND	SAFETY D	EFICIENCI	IES							
None												
1												

1. COMPONENT DoDEA	FY 2019 MILITARY CONSTRUCTION PROJECT DATA					2. Date FEBRUARY 2018	
3. INSTALLATION ANI	D LOCA	TION		4. PRC	JECT TITL	Æ:	1
CAMP McTUREOUS	S, MARII	NE CORPS BASE BUTLER		BECH'	TEL ELEM	ENTARY SCHO	OOL
URUMA CITY, OKI	NAWA,	JAPAN					
5. PROGRAM ELEMEN	T	6. CATEGORY CODE	7. PRO	JECT N	JMBER	8. PROJECT C	OST (\$000)
		73061		PA0010	)6	!	94,851
		9. COST E	STIMA	TES			
		Item		U/M	Quantity	y Unit Cos	t Cost (\$000)
PRIMARY FACILIT	TES						73,953
ELEMENTARY S		L (73061)		SF	81,000	663.94	53,779
BUILDING RENC	OVATIO	N (73061)		SF	31,708		8,511
CLASSROOM BU	ILDING	G RENOVATION (73061)		SF	30,451	255.56	7,782
GYM BUILDING	RENOV	ATION (73061)		SF	8,344	237.90	1,966
SDD AND FEDER	RAL EN	ERGY ACTS COMPLIANC	E	LS	,		748
ANTITERRORISM	M (AT/F	P) MEASURES		LS			10
CYBERSECURIT	Y MEAS	SURES		LS			828
TEMPORARY RE	ELOCAT	ΓΙΟΝ OF SCHOOL		LS			329
CURRORTING EACH	T TOTTE	٠					10.626
SUPPORTING FACILITIES  SPECIAL FOUNDATION OF A TURES						<b>10,626</b> 2,454	
SPECIAL FOUNDATION FEATURES ELECTRICAL (GAS LITH ITIES						2,434 968	
ELECTRICAL/GAS UTILITIES COMMUNICATION UTILITIES							50
WATER/SEWER/							748

# EQUIPMENT FROM OTHER APPROPRIATIONS (NON ADD) 10. DESCRIPTION OF PROPOSED CONSTRUCTION:

SUPERVISION, INSPECTION & OVERHEAD (6.5%)

ESTIMATED CONTRACT COST (sum of primary and supporting)

SITE PREPARATION

AT/FP

**SUBTOTAL** 

**DEMOLITION** 

SITE IMPROVEMENTS

**CONTINGENCY PERCENT (5%)** 

DESIGN DURING CONSTRUCTION

TOTAL REQUEST ROUNDED

**ENVIRONMENTAL MITIGATION** 

Construct an elementary school building addition and renovate three (3) existing school buildings with functional areas containing neighborhood instructional spaces, special education spaces, staff collaboration spaces, commons area, multipurpose room, information center, physical education, art room, music room, administration suite, health suite, guidance counseling suite, special education suite, food service, janitorial workroom, maintenance support, school supply/storage area, technology service center, and other required areas for a fully functioning elementary school. Typical construction for new building addition is anticipated to consist of special deep foundation systems, reinforced concrete and structural steel framing and reinforced concrete bearing and shear-walls. Interior construction will consist of reinforced concrete interior bearing and shear-walls, gypsum wallboard partitions, and operable / movable partition walls.

Department of Defense (DoD) and Department of Defense Education Activity (DoDEA) principles for high performance and sustainable building requirements will be included in the design and construction of the project in accordance with federal laws and Executive Orders. Low Impact Development will be included in the design and construction of this project as appropriate.

1.377

2,884

1.816

**84,579** <u>4,2</u>29

88,808

5,773

94,851

4,855

270

279

50

1. COMPONENT DoDEA	FY 2019 MILITARY CONSTRUCTION PROJECT DATA					2. Date FEBRUARY 2018
3. INSTALLATION AN	STALLATION AND LOCATION 4. PROJECT TITLE:					
CAMP McTUREOUS, MARINE CORPS BASE BUTLER				BECHTEL ELEMENTARY SCHOOL		
URUMA CITY, OK	NAWA, J	JAPAN				
5. PROGRAM ELEMEN	NT	6. CATEGORY CODE	7. PROJECT NUMBER		8. PROJECT COST (\$000)	
		73061		PA00106	9	4,851

This project will provide Anti-Terrorism/Force Protection (AT/FP) features and comply with AT/FP regulations, and physical security mitigation in accordance with DoD Minimum Anti-Terrorism Standards for Buildings.

Facilities will be designed to provide cybersecurity engineering and validation as specified in DoD Unified Facilities Criteria.

Temporary relocation of school operations allows the elementary school to continue to educate students at another DoDEA school on Okinawa so the Bechtel campus can accommodate unhampered contractor access.

Special foundation features are required due to poor near-surface subgrade soils capacity.

The project includes related infrastructure such as water, sewer, electrical, telephone, local area network, community access television systems, and provisions for interior and campus wireless access.

The project includes site preparation that includes non-building demolition and site improvements such as signage, fencing, paving, sidewalks, landscaping, exterior lighting, retaining walls, pedestrian bridges, canopies, covered walkways, play lots, play areas, outdoor learning, storm water, external AT/FP and parking. Reconfigured parking area to include: staff and visitor parking areas, parent drop off lane, emergency/service access lanes, and loading/delivery areas.

Demolition includes approximately 45,000 SF of existing facilities.

The project will require environmental mitigation for all buildings to be demolished or renovated. U.S. Federal and Japan Environmental Laws and Regulations shall be followed. Asbestos containing materials and lead based paint are present in the existing facilities. The site is a known radon risk. Radon mitigation will be required.

Facilities will be designed to meet or exceed the useful service life specified in DoD Unified Facilities Criteria. Facilities will incorporate features that provide the lowest practical life cycle cost solutions satisfying the facility requirements with the goal of maximizing energy efficiency.

11. REQUIREMENT: 151,503 SF ADQT: 0 SF SUBSTD: 115,503 SF

# PROJECT:

This project renovates an elementary school by upgrading and adding to the existing school and associated support facilities.

# **REQUIREMENT:**

The elementary school is required to provide adequate academic facilities for 850 students in grades Pre-Kindergarten through 5<sup>th</sup> grade. The school population is based on the projected enrollment for the 2022/2023 school year.

This project is not sited in a 100-year flood plain.

#### **CURRENT SITUATION:**

The current elementary school main building was originally constructed in 1987 and is in poor condition. Two additional buildings, a kindergarten and a gymnasium were added in 1989. A modular building was built in 2000 as a temporary structure and has outlived its useful life; it is in failing condition. A three story classroom building was constructed in 2001. The aged facilities are not adequate to support the current school population and do not meet 21st

1. COMPONENT DoDEA	FY 2019 MILITARY CONSTRUCTION PROJECT DATA					2. Date FEBRUARY 2018
3. INSTALLATION AN	STALLATION AND LOCATION 4. PROJECT TITLE:					
CAMP McTUREOUS, MARINE CORPS BASE BUTLER				BECHTEL ELEMENTARY SCHOOL		
URUMA CITY, OKI	NAWA, J	JAPAN				
5. PROGRAM ELEMEN	VT	6. CATEGORY CODE	7. PROJECT NUMBER		8. PROJECT COST (\$000)	
		73061		PA00106	9.	4,851

Century Education Facilities specifications and other codes. The existing school facility does not have a fire suppression system except for the newest building, which currently has a Japanese fire suppression system that does not meet US standards. Existing telecommunications rooms and infrastructure are inadequate to support 21st Century technology requirements. Many building systems are outdated, failing, and in need of repair or replacement such as electrical branch circuits, casework, ceiling finishes, emergency and exit lights, interior and exterior doors, exterior windows, fire alarm, floor finishes, lighting, plumbing fixtures and piping specialties, and heating, ventilation and air conditioning systems.

# **IMPACT IF NOT PROVIDED:**

The substandard environment will continue to hamper the educational process and the elementary school will not be able to support the curriculum and provide for a safe facility. The current facilities are undersized and do not meet the functional teaching space requirements for the current and future student population. The required maintenance and repair of expired and failing systems will continue to strain maintenance capabilities and budgets if facility is the not upgraded.

# 12. Supplemental Data:

#### A. Estimated Execution Data:

(1) Acquisition Strategy: Design/Bid/Build

(2) Design Data:

(a) Design or Request for Proposal (RFP) Started:	MAR 2017
(b) Percent of Design Completed as of January 2018:	15%
(c) Design or RFP Complete:	FEB 2019
(d) Total Design Cost (\$000):	9,544
(e) Energy Study and/or Life Cycle Analysis performed:	Yes
(f) Standard or definitive design used:	No
3) Construction Data:	
(a) Contract Award:	JUL 2019

(3)

(b) Construction Start: AUG 2019 (c) Construction Complete: APR 2022

B. Equipment associated with this project which will be provided from other appropriations:

		Fiscal Year	
Equipment	Procuring	Appropriated	Cost
<u>Nomenclature</u>	<u>Appropriation</u>	Or Requested	<u>(\$000)</u>
Furnishings	O&M	2022	978
Kitchen	O&M	2022	638
IT	O&M	2022	1,508
Education Supplies	O&M	2022	1,624
Safety Equipment	O&M	2022	10
Security Equipment	O&M	2022	97

#### JOINT USE CERTIFICATION:

This facility can be used by other components on an "as available" basis; however, the scope of the project is based on DoDEA requirements.

1. COMPONENT							2.	2. Date				
DoDEA	FY	<b>2019</b> I	MILITA	ARY CO	ONSTR	UCTIO	N PRO	GRAM		FEB	RUARY	ť 2018
3. Installation and Location				4. COM	4. COMMAND					5. AREA CONSTRUC-		
COMMANDER FLEET ACTIVITIES (CFA), YOKOSUKA, JAPAN			Do	DoDEA				TION COST INDEX 2.09				
6. PERSONNEL STRENG						SUPPORTED						
		OFFICER	ENLISTED	CIVILIAN	OFFICER	ENLISTED	CIVILIAN	OFFICER	ENLIST	ED	CIVILIAN	TOTAL
a. AS OF 30 SEP 2017	7						611					611
b. END FY 2022							673					673
7. INVENTORY DATA	A (\$000)											
TOTAL ACREAGE									0			
INVENTORY TOTAL	AS OF								0			
AUTHORIZATION NO	от үет	IN INVEN	TORY						0			
AUTHORIZATION RE	EQUEST	ED IN TH	IS PROGRA	AM					170,386	j		
AUTHORIZATION IN	CLUDE	D IN FOL	LOWING P	ROGRAM.					0			
PLANNED IN NEXT T	THREE I	PROGRAN	I YEARS						0			
REMAINING DEFICIE	ENCY								0			
GRAND TOTAL									170,386	j		
8. PROJECTS REQUE	STED I	N THIS PR	ROGRAM								1	
CATEGORY CODE		PF	ROJECT TIT	ΓLE	SO	COPE	COS (\$000		DES STA			TATUS MPLETE
73061		Kinnick High School			166,100 SF 170,33			Apr			al 2018	
73001		Kili	ilick High S	CHOOL	100	,100 51	170,5	30	Apr .	2010	30	11 2016
9. FUTURE PROJECT	S											
a. INCLUDED IN FO	LLOWI	NG PROG	RAM									
None												
			_									
b. PLANNED IN NEX None	KT THR	EE YEARS	8									
None												
10. MISSION OR MAJ												
Military Depend	ient Ec	lucation										
11. OUTSTANDING P	OLLUT	ION AND	SAFETY D	EFICIENC	IES							
None												

1. COMPONENT DoDEA	FY 2019 MILITARY CONSTRUCTION PROJECT DATA						2. Date FEBRUARY 2018	
3. INSTALLATION AND LOCATION				4. PROJECT TITLE:				
COMMANDER FLEET ACTIVITIES (CFA), YOKOSUKA, JAPAN				KINNICK HIGH SCHOOL				
5. PROGRAM ELEMEN	NT 6. CATEGORY CODE 7. PROJECT NUMBER 8. PROJECT			PROJECT COS	JECT COST (\$000)			
		73061	PA00109			170,386		
9. COST ESTIMATES								
Item				U/M	Quantity	y	Unit Cost	Cost (\$000)
PRIMARY FACILITIES								109,056

Item	U/M	Quantity	Unit Cost	Cost (\$000)
PRIMARY FACILITIES				109,056
HIGH SCHOOL (73061)	SF	163,000	627.50	102,282
FIELD HOUSE (44220)	SF	3,100	370.00	1,147
SDD AND FEDERAL ENERGY ACTS COMPLIANCE	LS			1,307
ANTITERRORISM (AT/FP) MEASURES	LS			3,502
CYBERSECURITY MEASURES	LS			818
SUPPORTING FACILITIES				43,009
SPECIAL FOUNDATION FEATURES	LS			7,293
ELECTRICAL/GAS UTILITIES	LS			7,842
COMMUNICATION UTILITIES	LS			1,596
WATER/SEWER UTILITIES	LS			5,377
SITE PREPARATION	LS			4,110
SITE IMPROVEMENTS	LS			14,586
AT/FP	LS			509
DEMOLITION	LS			738
ENVIRONMENTAL MITIGATION	LS			958
ESTIMATED CONTRACT COST (sum of primary and supporting)				152,067
CONTINGENCY PERCENT (5%)				<u>7,603</u>
SUBTOTAL				159,668
SUPERVISION, INSPECTION & OVERHEAD (6.5%)				10,378
ENGINEERING DURING CONSTRUCTION				<u>340</u>
TOTAL REQUEST ROUNDED				170,386
EQUIPMENT FROM OTHER APPROPRIATIONS (NON ADD)				4,668

#### 10. DESCRIPTION OF PROPOSED CONSTRUCTION:

Construct a four story high school with functional areas containing neighborhood instructional spaces, special education spaces, staff collaboration spaces, commons area, performance space, information center, physical education, art room, music room, science labs, career technical education labs, junior reserved officer's training corps, administration suite, health suite, guidance counseling suite, special education suite, food service, janitorial workroom, maintenance support, school supply/storage area, technology service center, and other required areas for a fully functioning high school. Typical construction is anticipated to consist of concrete beam and pile foundation, concrete and structural steel frame, and concrete exterior walls. Interior construction will consist of gypsum wallboard partitions, operable/movable partition walls, and reinforced concrete walls.

Department of Defense (DoD) and Department of Defense Education Activity (DoDEA) principles for high performance and sustainable building requirements will be included in the design and construction of the project in accordance with federal laws and Executive Orders. Low Impact Development will be included in the design and construction of this project as appropriate.

This project will provide Anti-Terrorism/Force Protection (AT/FP) features, including design for progressive collapse and blast-rated windows and doors, and comply with AT/FP regulations, and physical security mitigation in accordance with DoD Minimum Anti-Terrorism Standards for Buildings.

Facilities will be designed to provide cyber security engineering and validation as specified in DoD Unified Facilities

1. COMPONENT DoDEA		2. Date FEBRUARY 2018						
3. INSTALLATION AND LOCATION 4. PROJECT TITLE:					E:			
COMMANDER FLEET ACTIVITIES (CFA), YOKOSUKA, JAPAN				KINNICK HIGH SCHOOL				
5. PROGRAM ELEMEN'	T	6. CATEGORY CODE	7. PRO	JECT NUMBER	8. PROJECT COST (\$000)			
		73061	PA00109		17	0,386		

#### Criteria.

The project site is on reclaimed land with dredged fill and the project will require deep concrete pile foundations as a special foundation feature due to the un-compacted or non-uniform nature of the underlying soils

The project includes related infrastructure such as water, sewer, steam, electrical, telephone, local area network, community access television systems, provisions for interior and campus wireless access. The project includes site preparation that includes non-building demolition and site improvements such as signage, fencing, paving, landscaping, covered walkways, canopies, exterior lighting, storm water, external AT/FP, pedestrian crosswalks, outdoor play areas, and athletic fields.

Demolition includes approximately 45,000 SF of existing facilities.

The project will require environmental mitigation for all buildings to be demolished, including asbestos removal. U.S. Federal and Japanese Environmental Laws and Regulations will be followed. Part of the site is on reclaimed land area with Tokyo Bay dredge fill material known as Briggs Bay. Soil contamination levels were determined to be acceptable with the implementation of risk management procedures during construction. Environmental mitigation will be required during construction to monitor, contain and remediate the soils.

Facilities will be designed in accordance with DoDEA Education Facilities Specifications, Unified Facilities Criteria, Japan Environmental Governing Standards, Standards of Seismic Safety for Federally Owned Buildings, and energy and water conservation standards.

Facilities will be designed to meet or exceed the useful service life specified in DoD Unified Facilities Criteria. Facilities will incorporate features that provide the lowest practical life cycle cost solutions satisfying the facility requirements with the goal of maximizing energy efficiency.

11. REQUIREMENT: 166,100 SF ADQT: 0 SF SUBSTD: 20,000 SF

# PROJECT:

This project constructs a new high school by replacing the existing high school and associated support facilities.

# **REQUIREMENT:**

The high school is required to provide adequate academic facilities for 673 students in grades 9 through 12. School population based on the projected enrollment for 2022/2023 school year.

This project is not sited in a 100-year flood plain.

#### **CURRENT SITUATION:**

The current high school was originally constructed in 1989. A temporary building was built in 1996 to provide 12 additional classrooms. The school has a poor facility condition rating; it is more economical to replace than to repair. The following systems are expired or are failing and in need of replacement; fire alarm and suppression, electrical power and telecommunication, heating ventilation and air-conditioning, steam heating, plumbing piping, toilet fixtures, wall finishes, floor finishes, door hardware, and windows. The facility does not meet the DoDEA Education Facilities Specifications to include a bus drop off and pick up area, a parent drop off and pick up area, and adequate parking due to a tight site that does not provide room for expansion. The school lacks outdoor athletic facilities and currently utilizes the installation facilities when available, and also rents off-base sports fields. The facility does not meet current Antiterrorism measures, accessibility requirements, fire protection codes, and current federal energy and

1. COMPONENT DoDEA		2. Date FEBRUARY 2018						
3. INSTALLATION AND LOCATION				4. PROJECT TITLE:				
COMMANDER FLE JAPAN	ET ACTI	VITIES (CFA), YOKOSUKA,		KINNICK HIGH SCHOOL				
5. PROGRAM ELEMEN	T	6. CATEGORY CODE	7. PROJECT NUMBER		8. PROJECT COST (\$000)			
		73061	PA00109		170,386			

sustainability mandates. Additionally, the existing school campus is in the middle of the Yokosuka Naval Base community support area and is not in accordance with the Yokosuka Naval Base Master Plan.

# **IMPACT IF NOT PROVIDED:**

The substandard environment will continue to hamper the educational process and the high school will not be able to support the DoDEA curriculum and provide for a safe facility. The required maintenance and repair of expired and failing systems will continue to strain maintenance capabilities and budgets.

# 12. Supplemental Data:

#### A. Estimated Execution Data:

(1) Acquisition Strategy: Design/Bid/Build

(2) Design Data:

(a) Design or Request for Proposal (RFP) Started:

(b) Percent of Design Completed as of January 2018:

(c) Design or RFP Complete:

(d) Total Design Cost:

(e) Energy Study and/or Life Cycle Analysis performed:
(f) Standard or definitive design used:

(a) APR 2016

35%

(b) JUL 2018
(c) Yes
(d) Total Design Cost:

10,966

(e) Energy Study and/or Life Cycle Analysis performed:

Yes

(f) Standard or definitive design used:

No

(3) Construction Data:

(a) Contract Award:AUG 2019(b) Construction Start:OCT 2019(c) Construction Complete:OCT 2022

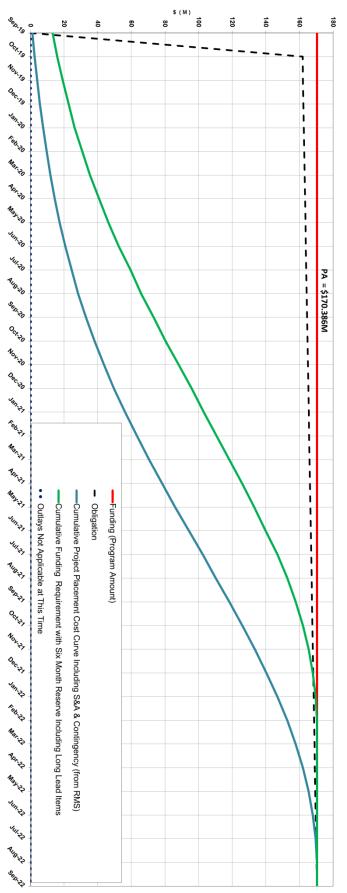
B. Equipment associated with this project which will be provided from other appropriations:

		Fiscal Year	
Equipment	Procuring	Appropriated	Cost
Nomenclature	<u>Appropriation</u>	Or Requested	<u>(\$000)</u>
Furnishings	O&M	2022	774
Kitchen	O&M	2022	505
IT	O&M	2022	1,461
Education Supplies	O&M	2022	1,841
Safety Equipment	O&M	2022	10
Security Equipment	O&M	2022	77

# **JOINT USE CERTIFICATION:**

This facility can be used by other components on an "as available" basis; however, the scope of the project is based on DoDEA requirements.

Kinnick High School, Commander Fleet Activites Yokosuka, Japan - Work In Progress (WIP) Curve



## Missile Defense Agency FY 2019 Military Construction, Defense-Wide (\$ in Thousands)

State/Installation/Project	Auth <u>Request</u>	Approp <u>Request</u>	New/ Current <u>Mission</u>	Page No.
Alaska Clear Air Force Station (AFS) Long Range Discrimination Radar System Complex, Phase 2	174,000	174,000	N	101
Fort Greely Missile Field #1 Expansion	8,000	8,000	C	106
Total	182,000	182,000		

1. COMPONENT									2. DATE	
MDA	F'	Y 2019 M	ILITARY	CONS	<b>TRUCTIO</b>	N PROJE	CT DAT	Ά		2018
3. INSTALLATION AND LOC	ATION									
3. INSTALLATION AND LOC	ATION				4. COMMAN	D			•	CONSTR.
Clear AFS, Alask	a				Missile	Defens	se Agen	су	2	.53
6. PERSONNEL	F	PERMANEN	Г		STUDENTS		SUPPORTE	)		
STRENGTH:	OFFICER	ENLISTED	CIVILIAN	OFFICE	ENLISTED	CIVILIAN	OFFICER	ENLISTED	CIVILIAN	TOTAL
N/A: Tenant of U.S. Air Force										
			7. IN	VENTORY	DATA (\$000)					
A. TOTAL ACERAGE							N/A	A		
B. INVENTORY TOTAL AS (	)F						N/A			
C. AUTHORIZATION NOT Y		ITORY						55,000		
D. AUTHORIZATION REQUI							0	22,000		
E. AUTHORIZATION REQUE								74,000		
F. PLANNED IN NEXT THRE							0	,		
G. REMAINING DEFICIENC		,					0			
H. GRAND TOTAL.								29,000		
								20,000		
8111 Lone	JECT TITLE g Range	Discrim	ination	Radar	SCOPE 28.0MW	(\$0	/	DESIGN START Jan 15	COMPLETE	
9. FUTURE PROJECTS:  CATEGORY  CODE  P	ROJECT TIT	'LE					SCOPE	•	COST (\$000)	
10. MISSION OR MAJOR FU										

10. MISSION OR MAJOR FUNCTIONS: The mission of the Missile Defense Agency (MDA) is to develop and field an integrated, layered Ballistic Missile Defense System (BMDS) to defend the United States, our deployed forces, allies, and friends against all ranges of enemy ballistic missiles in all phases of flight. The Long Range Discrimination Radar project is required for deployment of a new midcourse tracking radar that will provide persistent coverage and improve discrimination capabilities against threats to the homeland from the Pacific theater. Phase 2 provides dedicated shielded power generation to improve survivability and reliability, availability, and maintainability (RAM) requirements supporting a midcourse BMDS discrimination capability to defend the United States from ballistic missile attacks and meet the 2020 MDA Enhanced Homeland Defense Capability.

### 11. OUTSTANDING POLLUTION AND SAFETY DEFICIENCIES:

A. Air Pollution: N/A B. Water pollution: N/A C. Occupational safety and health (OSH): N/A

DD FORM 1390 100

1. COMPONENT

MDA

FY 2019 MILITARY CONSTRUCTION PROJECT DATA

2. DATE

Feb 2018

3. INSTALLATION AND LOCATION

4. PROJECT TITLE

Clear AFS, Alaska Long Range Discrimination Radar System Complex, Phase 2

 5. PROGRAM ELEMENT
 6. CATEGORY CODE
 7. PROJECT NUMBER
 8. PROJECT COST (\$000)

 0604873C
 8111
 MDA 659
 174,000

9. COST ESTIMATES							
ITEM	U/M	QUANTITY	UNIT COST	COST \$(000)			
PRIMARY FACILITIES				147,554			
Mission Power Plant (811147)	KW	28,000	4,428.71	(124,004)			
Special Construction	LS			(12,400)			
Fuel Storage (411134)	GA	200,000	32.27	(6,453)			
Maintenance Facility (219944)	SF	10,000	338.40	(3,384)			
Antiterrorism/Force Protection	LS			(969)			
Security Infrastructure/ESS (872841)	LS			(344)			
SUPPORTING FACILITIES				8,046			
Electric Service	LS			(1,739)			
Water, Sewer	LS			(1,109)			
Site Improvements	LS			(4,092)			
Information/Communication Systems	LS			(1,006)			
Temporary Infrastructure Mob/Demob	LS			(100)			
SUBTOTAL				155,600			
CONTINGENCY (5.00%)				7,780			
TOTAL CONTRACT COST				163,380			
SIOH (6.50%)				10,620			
TOTAL REQUEST				174,000			
TOTAL ROUNDED REQUEST				174,000			
INSTALLED EQUIPMENT-OTHER APPROP				(20,734)			

10. DESCRIPTION OF PROPOSED CONSTRUCTION: This project constructs a Long Range Discrimination Radar (LRDR) Mission power plant at Clear AFS, Alaska supporting the LRDR System Complex. These facilities will be within the LRDR System Security Level A (SSL-A) secure boundary.

Special Construction includes High Altitude Electromagnetic Pulse (HEMP)/Electro-Magnetic Interference (EMI) shielding in accordance with MIL-STD-188-125, integration and testing of power and all LRDR Complex shielded assets. Mission critical facilities will include features to meet site specific ground motion and seismic requirements.

Fuel storage includes distribution piping, liquid fuel offloading stand and storage tanks.

The maintenance facility will provide general work bench space for maintenance of radar system components and other mission support activities. It will also provide shipping and receiving and warehouse space for general facility material.

Anti-terrorism / force protection infrastructure will consist of fencing and gates.

Security Infrastructure / electronic security system (ESS) will include fire protection and alarm systems.

Supporting facilities include electrical medium voltage distribution from the substation to the mission power plant, lightning protection and equipment grounding, water, and sewer.

Site improvements include clearing, grubbing, grading, demolition, paving, walks and storm drainage.

Information and Communications systems will include communication transmission lines, cybersecurity, and information management systems.

Temporary infrastructure will support site improvements and preparation for construction. Improvements include temporary roads, construction free zone site fence, mobilization and demobilization.

DD FORM 1391 101

1. COMPONENT

MDA

## FY 2019 MILITARY CONSTRUCTION PROJECT DATA

2. DATE

Feb 2018

3. INSTALLATION AND LOCATION

Clear AFS, Alaska

4. PROJECT TITLE

5. PROJECT NUMBER

Long Range Discrimination Radar System Complex, Phase 2

MDA 659

NONE

**11. REQUIRED:** 28.0MW

ADEQUATE: NONE

SUBSTANDARD:

<u>PROJECT</u>: Construct a new Long Range Missile Defense Radar System Complex mission power plant and on-site maintenance facility supporting the LRDR. (New Mission)

REQUIREMENT: This project is required to construct dedicated shielded (N+1) power generation to improve survivability and reliability, availability, and maintainability (RAM) requirements supporting a midcourse Ballistic Missile Defense System (BMDS) discrimination capability to defend the United States from ballistic missile attacks and meet the requirements of the Ground-based Midcourse Defense program's Homeland Defense Capability and the LRDR program's requirement to complete initial fielding in 2020. When complete, this radar will function as part of the BMDS and be functionally capable through the MDA Command, Control, Battle Management and Communications (C2BMC) system. In addition, Air Force Space Command envisions using LRDR's inherent space situational awareness capabilities to augment the Space Surveillance Network. Due to the limited construction season in Alaska and the urgency of the requirement, the Department requires both full authorization and appropriation of these funds in FY 19.

<u>CURRENT SITUATION:</u> The LRDR will operate from the existing commercial power grid at initial operational capability. No dedicated mission power is available to meet the operational survivability requirement, mission readiness and capability of the LRDR Complex in performing missile defense sensor operations.

IMPACT IF NOT PROVIDED: Dedicated backup mission power will not be available for the enhanced midcourse sensor discrimination capability and the BMDS may be degraded against expected threats in 2020 and beyond.

ADDITIONAL INFORMATION: This project has been evaluated for compliance with Executive Orders 11988 Flood Plain Management and 11990 Protection of Wetlands and the Flood Plain Management Guidelines of U.S. Water Resources Council. The Project is not sited in the 100-year flood plain and will be sited to preserve and enhance the natural and beneficial values of wetlands; and minimize the destruction, loss or degradation of wetlands.

DD FORM 1391C 102

ı

MDA

## FY 2019 MILITARY CONSTRUCTION PROJECT DATA

2. DATE

Feb 2018

### 3. INSTALLATION AND LOCATION

Clear AFS, Alaska

4. PROJECT TITLE

Long Range Discrimination Radar System Complex, Phase 2

**5. PROJECT NUMBER** 

MDA 659

#### 12. SUPPLEMENTAL DATA:

A. Estimated Execution Data

(1) Acquisition Strategy:

Design-Bid-Build

(2) Design Data

(a)	Design or Request for Proposal (RFP) Started:	Jan 2015
(b)	Percent Complete As Of January 2018	65%
(c)	Design or RFP Complete:	Oct 2018
(d)	Total Design Cost:	15,100,000
(e)	Energy Study and/or Life Cycle Analysis performed	No
(f)	Standard or definitive design used?	No
Const	truction Data:	

(3) Co

CIID	staction baca		
(a)	Contract Award	Mar	2019
(b)	Construction Start	Jun	2019
(c)	Construction Completion	Dec	2021

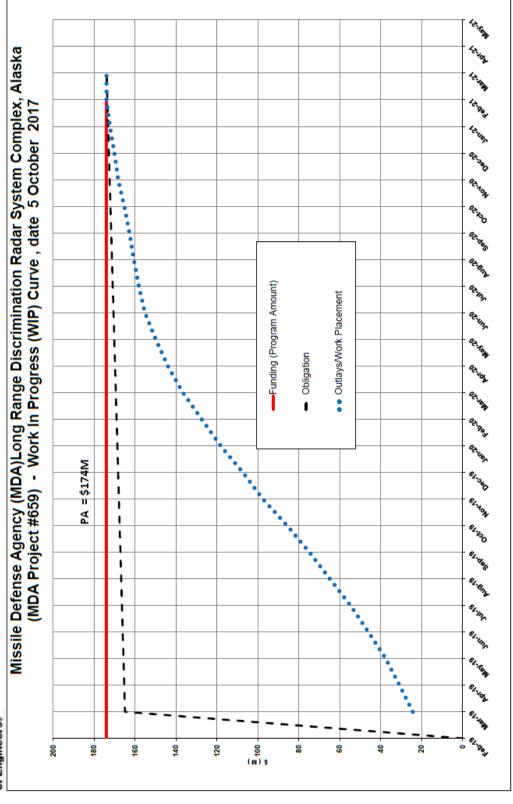
B. Equipment associated with this project which will be provided from other appropriations:

		FY		
Equipment		Appropriated	Cost	
Nomenclature	Appropriation	or Requested	\$(000)	
Site Activation	RDT&E	FY17-FY21	20,669	
Security Equipment	RDT&E	FY17-FY21	65	
		TOTAL:	20,734	

Research, Development, Test & Evaluation (RDT&E) funds are programmed for site activation to provide operations services & support throughout construction, installation and checkout. These services include lodging, dining, and security. Installed equipment includes special flooring, electronic controls to monitor electrical systems and the base infrastructure.

**DD FORM 1391C** 103





										2. DATE	
MDA		F`	FY 2019 MILITARY CONSTRUCTION PROJECT DATA					Feb	2018		
B. INSTALLATION A	AND LOC	ATION				4. COMMAN	D				CONSTR
Fort Greely	, Ala	ska				Missile	Defens	se Agen	су		.51
. PERSONNEL		F	PERMANEN'	Γ		STUDENTS			SUPPORTE	D	
STRENGTH	:	OFFICER	ENLISTED	CIVILIAN	OFFICE	RENLISTED	CIVILIAN	OFFICER	ENLISTED	CIVILIAN	TOTAL
/A: Tenant of U.	S.										
Army											
				7. IN	VENTORY	DATA (\$000)					
. TOTAL ACERAG								N/A			
3. INVENTORY TO								N/A			
C. AUTHORIZATIO	N NOT YE	ET IN INVEN	NTORY						,560		
D. AUTHORIZATIO	N REQUE	ESTED IN TH	HE FY2018					20	00,000		
. AUTHORIZATIO	N REQUE	STED IN TH	HE FY2019					8	,000		
. PLANNED IN NE	EXT THRE	E PROGRA	M YEARS					0			
. REMAINING DE	FICIENCY	<b>′</b>						0			
I. GRAND TOTAL.								23	17,560		
8. PROJECTS REG CATEGORY CODE 8222	PROJ	IN THE FYZ JECT TITLE sile Fie			n	SCOPE 2,430 LI	(\$0	,	DESIGN START Apr 18	COMPLETE	:
O. FUTURE PROJE CATEGORY CODE		ROJECT TIT	'LE					SCOPE	:	COST (\$000)	
	MAJOR FU egrate deploy all ph crease of 44 G	UNCTIONS: ed, laye yed force asses of ed groun BBIs to capabili	The mis red Bal es, all flight d-based be cont ties of	listic Mies, and The Minterce inuous of the BMM	Missile d frier Missile eptor ( during OS will	e Defense nds again e Field # (GBI) cap GBI main l ensure	System st all capan cabiliti tenance spare s	Agency ( (BMDS) ranges sion pr es, to activi ilos an	(MDA) is to defe of enemy oject wa allow op ties.	(\$000)  s to developed the y ballis ill proveration planned	United tic ide th
CATEGORY CODE  0. MISSION OR Maried an interpretates, our missiles in marked by the second of the control of th	MAJOR FU egrate deploy all ph acrease of 44 G and c	UNCTIONS: ed, laye yed force asses of ed groun GBIs to capabili eats and	The mis red Bal es, all flight d-based be cont ties of enhance	listic Nies, and The Niese interce inuous of the BMN our Na	Missiled frier Missiled Ptor (during DS will ation's	e Defense nds again e Field # (GBI) cap GBI main l ensure	System st all capan cabiliti tenance spare s	Agency ( (BMDS) ranges sion pr es, to activi ilos an	(MDA) is to defe of enemy oject wa allow op ties.	(\$000)  s to developed the y ballis ill proveration planned	United tic ide th
CATEGORY CODE  0. MISSION OR Marield an interpretates, our missiles in managements apability of enhancements meet emergin	MAJOR FU egrate deploy all ph acrease of 44 G and c	UNCTIONS: ed, laye yed force asses of ed groun BBIs to capabili eats and	The mis red Bal es, all flight d-based be cont ties of enhance	listic Nies, and The Niese interce inuous of the BMN our Na	Missiled frier Missiled Ptor (during DS will ation's	e Defense nds again e Field # (GBI) cap GBI main L ensure s homelan	System st all capan cabiliti tenance spare s	Agency ( (BMDS) ranges sion pr es, to activi ilos an	(MDA) is to defe of enemy oject wa allow op ties.	(\$000)  s to developed the y ballis ill proveration planned	United tic ide th

DD FORM 1390 105

N/A

C. Occupational safety and health (OSH):

1. COMPONENT	_				2. DATE		
MDA	F	Y 2019 MILITARY CONSTR	Feb 2018				
3. INSTALLATION AND	LOCATION		4. PROJECT TITLE				
Fort Greely,	Fort Greely, Alaska			Missile Field #1 Expansion			
5. PROGRAM ELEMEN	NT	6. CATEGORY CODE	7. PROJECT NUMBER	8. PROJECT	COST (\$000)		
0603882	С	82221	MDA 679		8,000		

9. COST ESTIMATES							
ITEM	U/M	QUANTITY	UNIT COST	COST (\$000)			
PRIMARY FACILITIES Chilled Water Line Extensions (82221) Silo Infrastructure Modifications (14951) Site Communications, Security Features	LF EA LS	2,430	1,164 122,000	5,246 (2,828) (244) (2,174)			
SUPPORTING FACILITIES Electrical Services Chilled Water System Modifications Grounding/Temporary Power Paving Site Demo Other (Mob/Demob)	LS LS LS LS LS			1,930 (1,189) (479) (85) (109) (4) (64)			
SUBTOTAL CONTINGENCY PERCENT (5.0%) TOTAL CONTRACT COST SIOH (6.5 %) TOTAL REQUEST TOTAL REQUEST ROUNDED				7,176 359 7,535 490 8,025 8,000			
INSTALLED EQPT-OTHER APPROPRIATIONS				(139,000)			

10. DESCRIPTION OF PROPOSED CONSTRUCTION: Construct Missile Field #1 (MF#1) expansion to include completing an additional 2 ground-based interceptor (GBI) launch facilities, and supporting utilities infrastructure in support of the Ballistic Missile Defense System (BMDS) at Fort Greely, AK.

Existing silo infrastructure in MF#1 includes 14 unfinished and isolated silo shafts with liners. This project will construct chilled water line extensions from the existing utilidor (trunk line) piping to two of the unfinished silos.

Additional silo infrastructure modifications will excavate, construct slabs, and backfill the openings for two new Silo Interface Vaults (SIVs) for launch equipment required to make the silos operational.

This project will install new communication and security conduits for fiber optic cabling and security monitoring from existing manholes to the SIV/Silos.

Supporting facilities will include installing electrical utilities from the duct banks to the SIVs.

This project will include modifications to the chilled water system pumping capacity and to the demineralized/chilled water piping bundles consisting of carrier pipes within containment pipes in the Mechanical Electrical Building (MEB) to accommodate the two additional SIVs. This project will extend High Altitude Electromagnetic Pulse (HEMP) protected power to the SIV and HEMP modifications to the MEB to facilitate chiller system modifications.

Site work will include repairing SIV grounding systems, providing temporary power to the SIV, new paving around the SIVs, and site demolition.

 ${\tt Mobilization/Demobilization\ will\ consist\ of\ establishing\ a\ segregated\ construction\ laydown\ area\ and\ temporary\ environmental\ controls.}$ 

DD FORM 1391 106

1. COMIT CIVELITY	FY	2. DAIL			
MDA		FY 2019 MILITARY CONSTRUCTION PROJECT DATA			
3. INSTALLATION AND LOCATION			4. PROJECT TITLE		
Fort Greely, Alaska			Missile Field #1 Expansion		
5. PROGRAM ELEMEN	NT	6. CATEGORY CODE	7. PROJECT NUMBER 8. PROJECT COST (\$000)		

MDA 679

2 DATE

Design-Bid-Build

8,000

11. REQUIREMENT: 2,430 LF ADQT: 0 LF SUBSTD: None

82221

PROJECT: Expand MF #1 to accommodate two additional GBIs, including site work, utilities, power and supporting infrastructure. (Current Mission)

REQUIREMENT: This project is required to provide the BMDS with increased GBI capabilities, to allow operational capability of 44 GBIs to be continuous during GBI maintenance activities. As adversaries continue to pursue credible and advanced capabilities, the U.S. must evolve its missile defense capabilities to outpace increasingly complex threats. Operational capability of the 6 existing GBIs at MF #1 will be maintained during upgrade activities. Due to the limited construction season in Alaska and the urgency of the requirement, the Department requests this project in FY 2019.

<u>CURRENT SITUATION</u>: The United States has 44 operational GBIs distributed between three missile fields at Fort Greely, Alaska and one missile field at Vandenberg AFB, CA. The existing situation is that no spare silos and GBIs are available to maintain the required 44 operational while GBI and Silo maintenance activities are performed. The completion of the FY 2018 MF #4 project will increase GBI availability to 64.

IMPACT IF NOT PROVIDED: Planned enhancements and capabilities of the BMDS to meet emerging threats will not be available for our Nation's homeland defense.

ADDITIONAL INFORMATION: This project has been evaluated for compliance with Executive Orders 11988 Flood Plain Management and 11990 Protection of Wetlands and the Flood Plain Management Guidelines of U.S. Water Resources Council. The Project is not sited in the 100-year flood plain and will be sited to preserve and enhance the natural and beneficial values of wetlands; and minimize the destruction, loss or degradation of wetlands.

This project is being coordinated with the installation physical security plan and required physical security and/or combating terrorism (CBT/T) measures are being included. All required NEPA analyses will be completed prior to the start of construction.

#### 12. SUPPLEMENTAL DATA:

1 COMPONENT

0603882C

Α.	Estimated	Execution	Data

(1) Acquisition Strategy:

(2) Design Data	
(a) Design or request for Proposal (RFP) Started:	Apr 2018
(b) Percent Complete As Of January 2018	0%
(c) Design or RFP Complete:	Nov 2018
(d) Total Design Cost:	800,000
(e) Energy Study and/or Life Cycle Analysis performed	No
(f) Standard or definitive design used?	Yes
(3) Construction Data:	
(a) Contract Award	Mar 2019
(b) Construction Start	Jun 2019
(c) Construction Completion	Aug 2020

DD FORM 1391c 107

1. COMPONENT	F,	Y 2019 MILITARY CONST	RUCTION PROJECT DATA	2. DATE
MDA	•	1 2013 MILITARY CONCT	ROOHON I ROOLOT DATA	Feb 2018
3. INSTALLATION AND	TALLATION AND LOCATION 4. PROJECT TITLE			
Fort Greely, Alaska Missile Field #1 Expansion				nsion
5. PROGRAM ELEME	NT	6. CATEGORY CODE	7. PROJECT NUMBER	8. PROJECT COST (\$000)
0603882	2C	82221	MDA 679	8,000

## 12. SUPPLEMENTAL DATA: (cont.)

B. Equipment associated with this project which will be provided from other appropriations:

Equipment Nomenclature	Procuring Appropriation	FY Appropriated or Requested	Cost \$(000)
GBI Launch Support Equipment GBI Launch Support Equipment GBI Launch Support Equipment GBI Launch Support Equipment	RDT&E RDT&E RDT&E RDT&E	FY18 FY19 FY20 FY21 Total RDT&E:	70,000 1,000 5,000 5,000 81,000
Procure, Install, and Test SIV/Silos	Procurement	FY19 Total Procurement:	58,000 58,000

Total: 139,000

DD FORM 1391c 108

# National Geospatial-Intelligence Agency FY 2019 Military Construction, Defense-Wide (\$ in Thousands)

State/Installation/Project	Authorization <u>Request</u>	New/ Approp. <u>Request</u>	Current <u>Mission</u>	Page <u>No.</u>
Missouri Saint Louis Next NGA West (N2W) Complex, Phase 1 Increment 2	-	213,600	С	111
Next NGA West (N2W) Complex, Phase 2 Increment 1	447,800	110,000	С	116
Total	447,800	323,600		

1. COMPONENT										2. DATE	(YYYYMMDD)
DEF (NGA)			FY 2019 MILITARY CONSTRUCTION PROGRAM				Februa	ary 2018			
3. INSTALLATION	AND LOCATION				4. COM	MAND					CONTRUCTION
St. Louis, Misso	uri				NGA					COST INDEX 1.03	
6. PERSONNEL		(1)	PERMANEI	NT	(2	) STUDENT	s	(3)	SUPPORT	ED	(4) TOTAL
///CLAS	SIFIED///	OFFICER	ENLISTED	CIVILIAN	OFFICER	ENLISTED	CIVILIAN	OFFICER	ENLISTED	CIVILIAN	(4) TOTAL
a. AS OF											0
b. END FY											0
7. INVENTORY D	ATA (\$000)										
a. TOTAL ACRE											97.20
	FOTAL AS OF 2018										801.00
	ION NOT YET IN INVE										175,000.00
d. AUTHORIZATION REQUESTED IN THIS PROGRAM							323,600.00				
e. AUTHORIZATION INCLUDED IN FOLLOWING PROGRAM  f. PLANNED IN NEXT THREE PROGRAM YEARS							337,800.00				
g. REMAINING D		WITEARS									0.00
h. GRAND TO											837,201.00
	UESTED IN THIS PI	ROGRAM							<u>l</u>		007,201.00
		CATEGOR	Y				b. C	OST		c. DESIGN	STATUS
(1) CODE	(2) PROJE	CT TITLE			(3) SCOPE			00)	(1) S	ΓART	(2) COMPLETE
141-456	Next NGA West (N2 Increment 2	W) Compl	ex, Ph 1	a. 286,300 b. 496,125	SF Occup SF Pkg. S	ied Bldgs. tructure	213,	600	Mar		Dec 2019
141-456	Next NGA West (N2 Increment 1	W) Compl	ex, Ph 2	a. 481,300 b. 496,125			110,	000	Jan	2020	Aug 2020
10. MISSION OR N	CCTS  Next NGA West (N2  MAJOR FUNCTIONS  ial-Intelligence Agen elligence products, a	S cy (NGA) i	s a defens	se combat	support a	gency that	provides ç	,800 geospatial er federal	-intelligencentities in	ce (GEOIN support of	Γ) functional national security
A. Air Pollution B. Water Pollutio	G POLLUTION AND on Safety and Health	SAFETY	DEFICIEN	(\$0	00) 0 0 0						

DD FORM 1390, JUL 1999	PREVIOUS EDITION IS OBSOLETE.		110
1. COMPONENT  NGA	FY 2019 MILITARY CONSTRUCTION PROJECT DATA	2. DATE (YYYYMMDD) February 2018	REPORTCONTROL SYMBOL DD-A&T(A)1610

3. INSTALLATION AND LOCATION	ON	4. PROJEC	T TITLE		
St. Lou	is, Missouri	Nex	at NGA West (N2W	V) Complex, Ph. 1	Increment 2
5. PROGRAM ELEMENT	6. CATEGORY CODE	7. PROJEC	TNUMBER	8. PROJECT COST	Γ (\$000)
	141-56	N	GA-016A	\$21	3,600
9. COST ESTIMATES					
	ITEM	U/M	QUANTITY	UNIT COST	COST (\$000)
PRIMARY FACILITIES					246,435
Main Operations Build		SF	248,300	569.73	(141,464)
Central Utilities Plant		SF	38,000	1,205.73	(45,818)
Access Control Point (		EA	2	997,281.54	(1,995)
Structured Parking (85	33101)	SF	496,125	61.75	(30,636)
Special Foundations		LS	1		(12,635)
Antiterrorism Measure		LS	1		(8,835)
Sustainability and Ene		LS	1		(2,137)
Building Commissioni	ing	LS	1		(2,915)
SUPPORTING FACILITI	ES				86,423
Electric Service		LS	1		(46,030)
Water, Sewer, and Gas	8	LS	1		(6,255)
Steam and Chilled Wa	ter System	LS	1		(2,198)
Paving, Walks, Curbs	and Gutters	LS	1		(6,386)
Storm Drainage		LS	1		(2,237)
Site Improvements		LS	1		(19,295)
Off-Site Improvement	S	LS	1		(663)
Information Systems		LS	1		(2,811)
Antiterrorism Measure	es	LS	1		(548)
ESTIMATED CONTRAC	T COST				332,858
Contingency (5.0%)					16,643
SUBTOTAL					349,501
SIOH (5.7%)					19,922
Design/Build – Design	n Cost (4.0%)				13,980
	onstruction (EDC) (1.5%)				5,243
TOTAL REQUEST					200 (46
TOTAL REQUEST (Roun	ided)				388,646 388,600
Equipment from other appro	·				·
Equipment from other uppro	principles				320,397
DD FORM 1391, JUL 1999	9 PREVIOUS ED	ITION IS OBSOLE		DATE	111
1. COMPONENT	FY 2019 MILITAR	Y CONSTRUC	TION 2	. DATE (YYYYMMDD)	REPORT CONTROL SYMBOL
NGA		CT DATA			DD-A&T(A)1610

4. PROJECT TITLE

Next NGA West (N2W) Complex, Ph. 1 Increment 2

3. INSTALLATION AND LOCATION

St. Louis, Missouri

5. PROGRAM ELEMENT	6. CATEGORY CODE	7. PROJECT NUMBER	8. PROJECT COST (\$000)
	141-56	NGA-016A	\$213,600

#### 10. DESCRIPTION OF PROPOSED CONSTRUCTION

Construct Phase 1 of the Next NGA West (N2W) Complex on property provided by the City of St. Louis, MO to the Department of Defense. This project will construct slightly less than half the total scope needed to completely replace NGA's compound on South Second Street in St. Louis. This project will include approximately one-third of the Main Operations Building (MOB) requirement, a Central Utility Plant (CUP), two access control points, and structured parking.

The MOB will include open office seating, a police center, analyst/planner collaboration areas, joint staff offices, executive offices, meeting rooms, machine rooms, mail room, and storage space. The MOB will be built to Sensitive Compartmented Information Facility (SCIF) standards and contain elevators, raised access flooring, TEMPEST shielding, resilient primary power and Uninterruptable Power Supply (UPS) systems to ensure continuity of operations.

The CUP will be sized to support both Phase 1 and Phase 2 requirements, but only include the mechanical equipment for the MOB sized in this project.

Each vehicle/pedestrian ACP includes necessary features such as traffic control features, gatehouse, guard booths and over-watch position.

Structured parking will include a garage with enough space to support approximately half the final population of the N2W complex.

Special foundations include drilled shafts and shear walls.

Physical security mitigation will be in accordance with DoD Minimum Anti-Terrorism Standards for Buildings. Anti-Terrorism/Force Protection (AT/FP) features will include facility access control, setbacks, blast resistant exterior, Intrusion Detection Systems (IDS), and progressive collapse requirements, and comply with AT/FP regulations.

Site preparation includes standard clearing and grubbing, cut and fill, grading, and environmental protection structures.

Utilities infrastructure will include primary electrical service, water, sewer, gas, steam and chilled water, off-site connection/services from utility providers, secure telecommunications, building information systems, standby generators, and fuel oil system and storage.

Site improvements will consist of surface parking for the VCC, storm drainage, curb and gutter, walkways, patios, roads, and landscaping, as well as an integrated program management office.

Site antiterrorism measures will establish perimeter fence line and surveillance capabilities.

Department of Defense principles for high performance and sustainable building requirements will be included in the design and construction of the project in accordance with federal laws and Executive Orders. Energy Monitoring Control Systems (EMCS) will be integrated into the infrastructure. Low Impact Development will be included in the design and construction of this project as appropriate to include storm water management features.

Facilities will be designed to meet or exceed the useful service life specified in DoD Unified Facility Criteria. Facilities will incorporate features that provide the lowest practical life cycle cost solutions satisfying the facility requirements with the goal of maximizing energy efficiency.

DD FORM 1391, JUL 1999	PREVIOUS EDITION IS OBSOLETE.			112
1. COMPONENT NGA	FY 2019 MILITARY CONSTRUCTION PROJECT DATA		2. DATE (YYYYMMDD) February 2018	REPORT CONTROL SYMBOL DD-A&T(A)1610
3. INSTALLATION AND LOCATION	N	4. PROJECT TITLE		
St. Louis	, Missouri	Next NGA West (N2W) Complex, Ph. 1 Increment 2		
5. PROGRAM ELEMENT	6. CATEGORY CODE	7. PROJECT NUMBER 8. PROJECT COST (\$000)		T (\$000)
	141-56	NGA-016A	\$2	13,600

\*Above amounts account for occupied facilities only.

PROJECT: Construct new intelligence complex to replace NGA's St. Louis Second Street compound. (Current Mission)

**REQUIREMENT:** The N2W complex is required to provide safe, secure, and efficient facilities that will meet NGA's long-term requirements and vision for Geospatial-Intelligence (GEOINT). An open and flexible work environment that is scalable, reconfigurable, and adaptable is required to support changing mission requirements. Mission critical systems and all associated equipment require the ability to operate from backup power source(s) without interrupting 100% of the estimated peak load requirements.

The complex will accommodate a total workforce of approximately 3,150 government personnel and contractors. Phase 1 (NGA-016A) will support approximately 1,100 personnel and Phase 2 (NGA-016B) will support approximately 2,050 personnel. The completed intelligence complex includes a Main Operations Building (MOB) with Central Utility Plant (CUP), Visitor Control Center (VCC), Remote Inspection Facility (RIF), Access Control Points (ACP), as well as structured and surface parking.

**CURRENT SITUATION:** The Second Street compound occupies approximately 908,000 square feet in fifteen separate buildings used for intelligence production, analysis, archival storage, training, administration offices, and maintenance shops. These buildings represent the oldest facilities in the Intelligence Community, where most of the primary facility was constructed in 1918 and has been expanded with additions in 1965 and 1986. In addition, the aged facilities do not comply with current building standards for seismic safety although it lies within the active New Madrid Seismic Zone, which has produced major earthquakes. These facilities have far exceeded their useful life, have a steadily growing maintenance backlog, and experience more frequent failures that are becoming more acute and disruptive to the mission.

Furthermore, the 27-acre compound is in an industrial area on the bank of the Mississippi River just south of downtown St. Louis. The site is surrounded by the Sigma-Aldrich Chemical Plant to the south, the Anheuser-Busch Brewery to the northwest, an active industrial rail yard to the northeast, and a rail line to the east running between the compound and the river. The constrained site requires NGA to lease land from both the chemical plant and brewery to provide approximately 600 additional parking spaces. Public transportation or other means of transportation is not available to support the assigned personnel. In addition, the site is incapable of meeting current security standards, much less the requirements necessary to protect an intelligence facility.

Due to NGA's consolidation into NGA Campus East (NCE) during BRAC 2005, there is now an increased reliance on the Second Street compound for continuity of operations; however the infrastructure at the compound was neither originally designed, nor is well-suited to support the dynamically correlated and adaptable intelligence data methods and services required of the GEOINT mission. It is becoming increasingly difficult and cost prohibitive to accommodate technology changes in existing facilities that are more suitable to a flexible and adaptable multi- purpose office environment.

**IMPACT IF NOT PROVIDED:** Intelligence operations will continue to be performed out of substandard and inadequately protected facilities putting mission and personnel at risk. Increased investments will be required to maintain the existing facilities including upgrades to support technology changes. These conditions will persist and continue to worsen until the Phase 1 and Phase 2 replacement facilities are fully operational in the 2023 timeframe.

**JOINT USE CERTIFICATION:** NGA considers that this project and the selected site have the potential for joint use; however, the scopes for Phase 1 and Phase 2 of the N2W complex only fund and support current mission requirements and partners. The site was selected with acreage sufficient to support future expansion of mission requirements beyond the funding requested for this project. Such expansion would allow mission partners with compatible or complimentary requirements to collocate with NGA.

DD FORM 1391, JUL 1999	PREVIOUS EDITION	ON IS OBSOLETE.		113
1. COMPONENT  NGA	FY 2019 MILITARY CONSTRUCTION PROJECT DATA		2. DATE (YYYYMMDD) February 2018	REPORT CONTROL SYMBOL DD-A&T(A)1610
3. INSTALLATION AND LOCATION	ON	4. PROJECT TITLE		
St. Loui	s, Missouri	Next NGA West (N2)	W) Complex, Ph.	1 Increment 2
5. PROGRAM ELEMENT	6. CATEGORY CODE	7. PROJECT NUMBER	8. PROJECT COS	<b>T</b> (\$000)
	141-56	NGA-016A	\$2	13,600

## 12. SUPPLEMENTAL DATA:

a. Estimated Execution Data:

(1) Acquisition Strategy: Design Build

(2) Design Data:

(a) Design or Request for Proposal (RFP) Started: SEP 2016
(b) Percent of Design Completed as of 1 JAN 2018
(c) Design or RFP Complete: MAR 2018
(d) Total Design Cost (\$000): 20,240
(e) Energy Study and/or Life Cycle Analysis performed: Yes
(f) Standard or definitive design used? Yes

(3) Construction Data:

(a) Contract Award:MAR 2019(b) Construction Start:SEP 2019(c) Construction Complete:FEB 2023

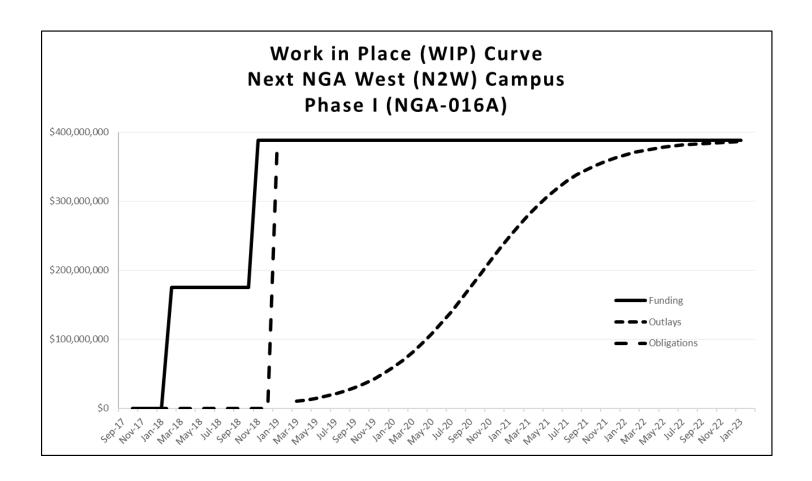
b. Equipment associated with this project provided from other appropriations:

	PROCURING	FISCAL YEAR APPROPRIATED	COST
EQUIPMENT NOMENCLATURE	APPROPRIATION	OR REQUESTED	(\$000)
Security Management System Support	O&M, DW	2018	1,113
Security Management System Support	O&M, DW	2019	6,385
Security Management System Support	O&M, DW	2020	10,098
Security Management System Equipment	P, DW	2020	22,700
Security Management System Support	O&M, DW	2021	11,180
Security Management System Equipment	P, DW	2022	11,180
Communication Support	O&M, DW	2018	9,595
Communication Support	O&M, DW	2019	11,246
Communication Equipment	P, DW	2019	8,500
Communication Support	O&M, DW	2020	11,175
Communication Equipment	P, DW	2020	42,300
Communication Support	O&M, DW	2021	17,025
Communication Equipment	P, DW	2021	81,000
Communication Equipment	P, DW	2022	60,400
Furnishings, Fixtures, and Equipment	O&M, DW	2022	16,500
c. Funding Profile:			
Authorizations			
FY 2018	\$381,000,000		
Cost Variation December 2017	\$ 7,600,000		
	\$388,600,000		
Appropriations			
FY 2018	\$175,000,000		
FY 2019	\$213,600,000		
	\$388,600,000		

**DD FORM 1391, JUL 1999** 

PREVIOUS EDITION IS OBSOLETE.

114



3. INSTALLATION AND LOCATION		4. PROJECT TITLE					
s, Missouri	Nex	at NGA West (N2)	W) Complex, Ph. 2 In	nplex, Ph. 2 Increment 1			
6. CATEGORY CODE	7. PROJEC	TNUMBER	8. PROJECT COST (\$	5000)			
141-56	NO	GA-016B	\$110,	000			
ЕМ	U/M	QUANTITY	UNIT COST	COST (\$000)			
Built-in Equipment (730832) lity (422275) 8101) gy Features gg ES er System nd Gutters	SF LS SF SF LS LS LS LS LS	7,300 9,500	601.26 618.17	352,248 (267,014) (6,834) (4,389) (5,873) (30,955) (16,414) (12,603) (4,006) (4,160) 31,301 (555) (8,336) (12,178) (9,678) (554)			
Cost (4.0%) nstruction (EDC) (1.5%) led)				383,549 19,177 402,726 22,955 16,109 6,041 447,831 447,800			
	6. CATEGORY CODE	S. Missouri   Next	Next NGA West (N2)	Next NGA West (N2W) Complex, Ph. 2 Ir			

1. COMPONENT NGA	FY 2019 MILITARY CONSTRUCTION PROJECT DATA		2. DATE (YYYYMMDD) February 2018	REPORT CONTROL SYMBOL DD-A&T(A)1610
3. INSTALLATION AND LOCATION	N	4. PROJECT TITLE		
St. Louis.	, Missouri	Next NGA West (N2	W) Complex, Ph.	2 Increment 1

5. PROGRAM ELEMENT	6. CATEGORY CODE	7. PROJECT NUMBER	8. PROJECT COST (\$000)	
	141-56	NGA-016B	\$110,000	

#### 10. DESCRIPTION OF PROPOSED CONSTRUCTION

Constructs Phase 2 of the Next NGA West (N2W) Complex which will completely replace NGA's current sub-standard facilities located on South Second Street in St. Louis. This project will construct the balance of the Main Operations Building (MOB) requirement, provide equipment for the Central Utility Plant (CUP), and construct a Visitor Control Center (VCC), a Remote Inspection Facility (RIF), and a structured parking garage.

The MOB will include open office seating, an operations center, analyst/planner collaboration areas, joint staff offices, executive offices, meeting rooms, machine rooms, and storage space. The MOB will be built to Sensitive Compartmented Information Facility (SCIF) standards and contain elevators, raised access flooring, TEMPEST shielding, resilient primary power and Uninterruptable Power Supply (UPS) systems to ensure continuity of operations.

The CUP built-in equipment provides the additional mechanical and electrical systems to support the MOB.

The VCC is a separate, stand-alone facility which supports overall access to the site.

The RIF will all deliveries to the site and will be remote from the MOB and CUP to address security requirements.

Structured parking will be a parking garage to fulfill parking requirements for the completed N2W complex.

Special foundations include drilled shafts and shear walls.

Physical security mitigation will be in accordance with DoD Minimum Anti-Terrorism Standards for Buildings. Anti-Terrorism/Force Protection (AT/FP) features will include facility access control, setbacks, blast resistant exterior, Intrusion Detection Systems (IDS), and progressive collapse requirements, and comply with AT/FP regulations.

Site preparation includes standard clearing and grubbing, cut and fill, grading, and environmental protection structures.

Utilities infrastructure will include steam and chilled water, secure telecommunications, and building information systems.

Site improvements will include storm drainage, curb and gutter, walkways, patios, roads, and landscaping.

Department of Defense principles for high performance and sustainable building requirements will be included in the design and construction of the project in accordance with federal laws and Executive Orders. Energy Monitoring Control Systems (EMCS) will be integrated into the infrastructure. Low Impact Development will be included in the design and construction of this project as appropriate to include storm water management features.

Facilities will be designed to meet or exceed the useful service life specified in DoD Unified Facility Criteria. Facilities will incorporate features that provide the lowest practical life cycle cost solutions satisfying the facility requirements with the goal of maximizing energy efficiency.

<b>DD FORM 1391, JUL 1999</b>	PREVIOUS EDITION IS OBSOLETE. 117						
1. COMPONENT NGA	FY 2019 MILITARY ( PROJECT	2. DATE (YYYYMMDD) February 2018	REPORT CONTROL SYMBOL DD-A&T(A)1610				
3. INSTALLATION AND LOCATIO	N	4. PROJECT TITLE					
St. Louis	, Missouri	Next NGA West (N2W) Complex, Ph. 2 Increment 1					
5. PROGRAM ELEMENT	6. CATEGORY CODE	7. PROJECT NUMBER 8. PROJECT COST (\$000)					
	141-56	NGA-016B	\$1	10,000			

11. REQUIREMENT: 767,600 SF ADEQUATE: 0 SF SUBSTANDARD: 907,872 SF

**PROJECT:** Construct Phase 2 of the new intelligence complex including the Main Operations Building (MOB) and other supporting facilities to replace NGA's substandard facilities located at the St. Louis Arsenal (Second Street compound). (Current Mission)

**REQUIREMENT:** The N2W complex is required to provide safe, secure, and efficient facilities that will meet NGA's long-term requirements and vision for Geospatial-Intelligence (GEOINT). An open and flexible work environment that is scalable, reconfigurable, and adaptable is required to support changing mission requirements. Mission critical systems and all associated equipment require the ability to operate from backup power source(s) without interrupting 100% of the estimated peak load requirements.

The complex will accommodate a total workforce of approximately 3,150 government personnel and contractors. Phase 1 (FY 2018 NGA-016A) supported approximately 1,100 personnel and Phase 2 (NGA-016B) will support approximately 2,050 personnel. The completed intelligence complex includes a Main Operations Building (MOB) with Central Utility Plant (CUP), Visitor Control Center (VCC), Remote Inspection Facility (RIF), Access Control Points (ACP), as well as structured and surface parking.

**CURRENT SITUATION:** NGA occupies approximately 908,000 square feet in fifteen separate buildings used for intelligence production, analysis, archival storage, training, administration offices, and maintenance shops. These buildings represent the oldest facilities in the Intelligence Community, where most of the primary facility was constructed in 1918 and has been expanded with additions in 1965 and 1986. In addition, the aged facilities do not comply with current building standards for seismic safety although it lies within the active New Madrid Seismic Zone, which has produced major earthquakes. These facilities have far exceeded their useful life, have a steadily growing maintenance backlog, and experience more frequent failures that are becoming more acute and disruptive to the mission.

Furthermore, the 27-acre Second Street compound is in an industrial area on the bank of the Mississippi River just south of downtown St. Louis. The site is surrounded by the Sigma-Aldrich Chemical Plant to the south, the Anheuser-Busch Brewery to the northwest, an active industrial rail yard to the northeast, and a rail line to the east running between the compound and the river. The constrained site requires NGA to lease land from both the chemical plant and brewery to provide approximately 600 additional parking spaces. Public transportation or other means of transportation is not available to support the assigned personnel. In addition, the site is incapable of meeting current security standards, much less the requirements necessary to protect an intelligence facility.

Due to NGA's consolidation into NGA East during BRAC 2005, there is now an increased reliance on the Second Street compound for continuity of operations; however the infrastructure at the compound was neither originally designed, nor is well-suited to support the dynamically correlated and adaptable intelligence data methods and services required of the GEOINT mission. It is becoming increasingly difficult and cost prohibitive to accommodate technology changes in existing facilities that are more suitable to a flexible and adaptable multi-purpose office environment.

**IMPACT IF NOT PROVIDED:** Intelligence operations will be split between the new facilities constructed in Phase 1 and continue to be performed out of substandard and inadequately protected facilities putting mission and personnel at risk. Increased investments will be required to maintain the existing facilities including upgrades to support technology changes. These conditions will persist and continue to worsen until the Phase II replacement facilities are fully operational in the 2023 timeframe.

**JOINT USE CERTIFICATION:** NGA considers that this project and the selected site have the potential for joint use; however, the scopes for Phase 1 and Phase 2 of the N2W complex only fund and support current mission requirements and partners. The site was selected with acreage sufficient to support future expansion of mission requirements beyond the funding requested for this project. Such expansion would allow mission partners with compatible or complimentary requirements to collocate with NGA.

DD FORM 1391, JUL 1999	PREVIOUS EDITION	118				
1. COMPONENT NGA	FY 2019 MILITARY ( PROJECT	2. DATE (YYYYMMDD) February 2018	REPORT CONTROL SYMBOL DD-A&T(A)1610			
3. INSTALLATION AND LOCATIO	N	4. PROJECT TITLE				
St. Louis	, Missouri	Next NGA West (N2W) Complex, Ph. 2 Increment 1				
5. PROGRAM ELEMENT	6. CATEGORY CODE	7. PROJECT NUMBER	PROJECT NUMBER 8. PROJECT COST (\$000)			
	141-56	NGA-016B	\$1	10,000		

## 12. SUPPLEMENTAL DATA:

a. Estimated Execution Data:

(1) Acquisition Strategy: Design Build

(2) Design Data:

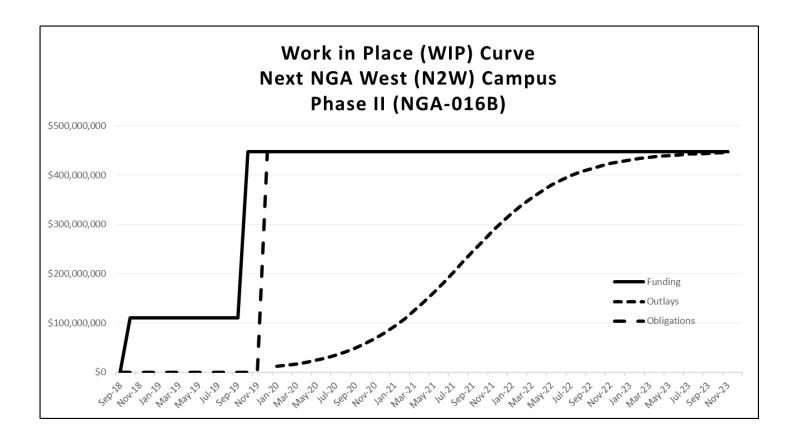
(a) Design or Request for Proposal (RFP) Started:
(b) Percent of Design Completed as of 1 JAN 2018
(c) Design or RFP Complete:
(d) Total Design Cost (\$000):
(e) Energy Study and/or Life Cycle Analysis performed:
(f) Standard or definitive design used?
SEP 2016
MAR 2018
23,760
Yes
Yes

(3) Construction Data:

(a) Contract Award:JAN 2020(b) Construction Start:JUL 2020(c) Construction Complete:DEC 2023

b. Equipment associated with this project provided from other appropriations:

	PROCURING	FISCAL YEAR APPROPRIATED	COST
EQUIPMENT NOMENCLATURE	APPROPRIATION	OR REQUESTED	(\$000)
	0.014 DW	2022	21.201
Security Management System Support	O&M, DW	2022	21,394
Security Management System Support	O&M, DW	2023	21,930
Security Management System Equipment	P, DW	2023	9,500
Security Management System Support	O&M, DW	2024	9,361
Security Management System Support	O&M, DW	2025	660
Communication Support	O&M, DW	2022	6,200
Communication Equipment	P, DW	2022	28,348
Communication Support	O&M, DW	2023	6,400
Communication Equipment	P, DW	2023	63,564
Communication Support	O&M, DW	2024	6,600
Communication Equipment	P, DW	2024	27,700
Communication Support	O&M, DW	2025	6,800
Communication Equipment	P, DW	2025	1,100
Furnishings, Fixtures, and Equipment	O&M, DW	2023	27,000
c. Funding Profile:			
Authorizations			
FY 2019	\$447,800,000		
Appropriations			
FY 2019	\$110,000,000		
FY 2020	\$337,800,000		
	\$447,800,000		



# National Security Agency FY 2019 Military Construction, Defense-Wide (\$ in Thousands)

State/Installation/Project	Authorization <u>Request</u>	Approp. <u>Request</u>	New/ Current <u>Mission</u>	Page <u>No.</u>
Maryland Ft. George G. Meade NSAW Recapitalization Building 2 Increment 4	2,	218,000	C	123
National Security Agency Ft. George G. Meade NSAW Recapitalization Building 3 Increment 1	3, 775,000	99,000	C	129
National Security Agency Ft. George G. Meade Mission Support Operations Warehouse Facility	30,000	30,000	С	132
Total	805,000	347,000		

				UNC	LASSIFI	ED					
1. COMPONENT										2. DATE	(YYYY MMDD)
NSA/CSS I	Defense	FY 19	MILIT	TARY C	ONSTRU	JCTION	PROGR	АМ		February 2018	
<b>3. INSTALLATION A</b> Ft. George G. Meade					4. COMN						CONTRUCTION
it. George G. Meade	, iviai y iand				1101100	S					1.02
6. PERSONNEL		(1)	PERMANE	NT	(2	) STUDEN	гs	(3	) SUPPORT	ED	
			ENLISTED			ENLISTED			ENLISTED		(4) TOTAL
a. AS OF	Classified										0
b. END FY											0
7. INVENTORY DAT	<b>A</b> (\$000)	<u>I</u>	J.	<u>I</u>	L			<u>I</u>	L	<u>l</u>	
a. TOTAL ACREA											0
b. INVENTORY TO	TAL AS OF										0.00
c. AUTHORIZATIO	N NOT YET IN INVI	ENTORY									0.00
d. AUTHORIZATIO	N REQUESTED IN	THIS PROG	RAM								805,000.00
e. AUTHORIZATIO	N INCLUDED IN FO	LLOWING I	PROGRAM								0.00
f. PLANNED IN NE	XT THREE PROGR	AM YEARS									1,114,556.00
g. REMAINING DE	FICIENCY										0.00
h. GRAND TOTA	<b>NL</b>										1,919,556.00
8. PROJECTS REQU	JESTED IN THIS	PROGRAM	И								
	а	. CATEGOR	RY				b. C	OST		c. DESIGN	STATUS
(1) CODE	(2) PROJ	ECT TITLE	LE (3) SCOPE		(\$000)		(1) S	TART	(2) COMPLETE		
141-07	NSAW Recapitali Increment 4 (FY1		Building #2, 2,019,382 SI		2 SF		2	218,000	May	2014	June 2016*
142-00	NSAW Recapitali Increment 1 (FY1		ilding #3,	2,068,67	8 SF			99,000	Sep	2017	Aug 2018
441-10	Mission Support ( Warehouse Facilit	_		44,000 S	F			30,000	Jan	2018	Oct 2018
		-									
9. FUTURE PROJECT	rs .						1		•	ı	
NSAW Recapitalizat	tion Building #3,	Increment	2 (FY20)	\$426,0	00K						
NSAW Recapitalizat	tion Building #3,	Increment	3 (FY21)	\$250,00	00K						
NSAW Archives Fac	• .			\$98,000							
NSAW Mission Sup	port Operations F	acility (FY	(22)	\$195,0	00K						
NSAW Recapitalizat	tion Building #4,	Increment	1 (FY22)	\$154,0	00K						
ACF/VCP5 (FY22)				\$39,00	0K						
NSAW Recapitaliza	tion Building #4,	Increment	2 (FY23)	\$348,5	56K						
10. MISSION OR MA											
The National Securit		-								-	-
Intelligence (SIGIN						and enabl	es Compu	ter Netwo	rk Operati	ons in orde	er to gain a
decision advantage f	or the Nation and	our allies	under all	circumstar	nces.						
11. OUTSTANDING	POLLUTION AND	SAFETY	DEFICIEN	ICIES	_	_	_		_		
None											

DD FORM 1390, JUL 1999

\*Construction Contract Award Date

Footnote:

1. Component NSA/CSS DEFENSE	FY 2019	FY 2019 MILITARY CONSTRUCTION PROJECT DATA			
3. Installation and Location Ft. George G. Meade, Maryland			4. Project Title NSAW RECAPITALIZATION BUILDING 2, INCREMENT 4		
5. Program Element	6. Category Code 141-62	7. Project Number 30583	8. Project Cost (\$000) \$218,000		

Λ	$\alpha$	Estimates
u	LOCT	Hetimatee

9. Cost Estina	ics	1		
Item	U/M	Quantity	Unit Cost	<b>Cost</b> (\$000)
PRIMARY FACILITIES NSAW Recapitalization Building #2 Operations Building (141-62) Parking Garage (853-10) Mechanical Plant (890-09) Operation and Maintenance Support Information (OMSI) Sustainability Features Antiterrorism/Force Protection	SF SF SF LS LS	826,114 1,121,000 72,268	538.02 83.19 726.80	627,951 (444,466) (93,260) (52,525) (1,000) (11,850) (24,850)
SUPPORTING FACILITIES				<u>39,053</u>
Electrical Service and Generation Water, Chilled Water, Reclaimed Water and Sewer Paving, Walks, Curbs and Gutters and Roadways Storm Drainage Site Improvements and Demolition Information Systems Ductbank Antiterrorism/Force Protection	LS LS LS LS LS LS			(21,808) (2,628) (5,439) (2,834) (4,255) (1,061) (1,029)
Design-Build Design Cost @ 4%	LS			<u>27,750</u>
Estimated Contract Cost Contingency (5.0%)				<u><b>694,754</b></u> 34,738
SUBTOTAL SIOH (5.7%) Design During Construction (1.5%) Total Project Request				729,492 41,581 10,942 782,015
TOTAL PROJECT COST				782,015
Equipment from other appropriations				196,000

10. DESCRIPTION OF PROPOSED CONSTRUCTION: Construct a new Operations Facility of approximately 898,382 GSF for approximately 3,000 personnel including supporting facilities with associated site work and environmental measures. The facility will be built on the National Security (NSA) East Campus at Fort George G. Meade, MD. The FY 2016 authorized amount represents the entire funding required to execute this Military Construction (MILCON) project. The FY19 appropriation represents the fourth increment of a four part funding profile.

The general scope of work for the project consists of the following:

The primary facility will be comprised of a multi-story structure with full basement. The facility includes open office areas and operations floor, analyst /planner collaboration areas, cafeteria and other operations. The mission support areas provide joint staff offices, executive offices, machine rooms, storage, and meeting rooms.

Project consists of core and shell structure and foundations; elevator conveyance systems; electrical/mechanical service and distribution components and systems; fire protection, alarm and suppression; information technology infrastructure, communications, and security systems support infrastructure; exterior finishes and weatherproofing. Interior build out will provide raised access floor systems, acoustically-rated interior partitions and ceilings, power, lighting, environmental control and communications. The primary facility is not a standard design. The entire structure will be built to Sensitive Compartmented Information Facility (SCIF) standards. Project includes redundant primary power and Uninterruptable Power Supply (UPS) systems to ensure continuity of operations. This project requires comprehensive interior design.

1. Component NSA/CSS DEFENSE	FY 2019	FY 2019 MILITARY CONSTRUCTION PROJECT DATA			
3. Installation and Location Ft. George G. Meade, Maryland			4. Project Title NSAW RECAPITALIZATION BUILDING 2, INCREMENT 4		
5. Program Element	6. Category Code 141-62	7. Project Number 30583	mber 8. Project Cost (\$000) \$218,000		

Site infrastructure will include primary electrical service to the site, water, sewer, and telecommunications pathways. The supporting facilities include, site preparation and infrastructure improvements, utility services, and perimeter security measures. Site preparation will include standard clearing, grubbing, cut, fill, grading and environmental protection structures. Additional site work consists of curb and gutter, walkways, patios and roads. Utility site construction will provide emergency backup power generation and cooling equipment. Perimeter security construction will extend existing perimeter fence line and surveillance capabilities.

Provide approximately 3,000 new parking spaces for staff and visitors by expanding an existing parking structure and an additional 500 spaces in a surface lot. The 500 space surface lot is required due to transplanting parking spaces required for ECB1, JOC and ECB-MC projects.

Since the project is located on an active East Campus development site, close coordination with multiple concurrent MILCON project activities will be necessary to allow continuous, uninterrupted use of the site during construction and to ensure contractor lay-down areas and access are maintained and boundaries secured.

This project will require road improvements to the NSAW Campus in support of increased personnel on East Campus due to East Campus Building 2. Improvements shall follow standards, guidelines, regulations and best practices as identified by Maryland State Highway Administration (SHA), the Manual on Uniform Traffic Control Devices (MUTCD), and the American Association of State Highway and Transportation Officials (AASHTO).

This project will include storm water management facilities in compliance with Maryland Department of the Environment requirements for Environmental Site Design, as well as EISA Section 438.

This project will include sustainable features cost effectively integrated to meet, at minimum Leadership in Energy and Environmental Design (LEED) Green Building Council rating system Silver-certified level requirements.

This project will be designed in accordance with, but not limited to, Architecture Barriers Act (ABA) Requirements and AT/FP Standards. Unified Facilities Criteria (UFC) will be an integral part of design consideration. This project is to be compliant with the current version of the MD Procurement Office (MPO) Facilities Engineering Design Standards (FEDS), and the latest version of the East Campus Installation Design Guidelines (IDG).

1. Component NSA/CSS DEFENSE	FY 2019	FY 2019 MILITARY CONSTRUCTION PROJECT DATA			
3. Installation and Location Ft. George G. Meade, Maryland			4. Project Title NSAW RECAPITALIZATION BUILDING 2, INCREMENT 4		
5. Program Element	<b>6. Category Code</b> 141-62	7. Project Number 30583	8. Project Cost (\$000) \$218,000		

11. REQUIREMENT: New: Approximately 898,382 GSF Operations Building (and associated mechanical plant) and 1,121,000 SF Parking Structure

ADEQUATE: None SUBSTANDARD: None

PROJECT: Construct multi-story operations facility and structured parking facility (Current Mission).

REQUIREMENT: This facility is necessary to provide an environment necessary to support mission operations and to further implement NSA's recapitalization plan. The NSA recapitalization plan calls for the phased replacement of aging facilities that have exceeded their service life and can no longer support the technology required for new missions. Additionally, this facility will provide the NSA with a flexible building that can provide the modern infrastructure necessary to support current and future technological requirements.

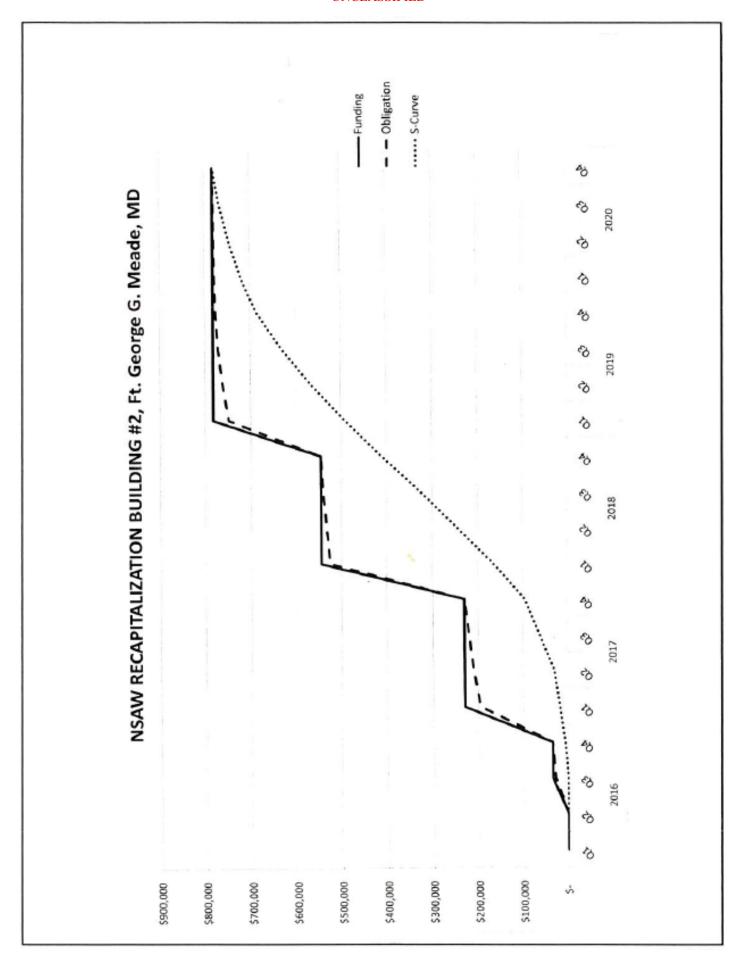
This facility will incorporate new technologies and processes that will generate beneficial synergies through integration and collaboration. Through an open work environment that incorporates scalable, reconfigurable work spaces, missions will be able to achieve both actual and virtual collaboration while maintaining their functional discipline. To meet these demands in a wholly independent manner and with required levels of capacity and reliability, critical infrastructure will be constructed to provide redundancy.

CURRENT SITUATION: Currently, activities in support of both the DoD and the nation are conducted individually in an NSA-centric structure. Network operations are prevented from realizing the full potential of the collaborative, cohesive work environments required for this initiative. To meet the immediate need, existing facilities are being reconfigured and supplemented through leased space. However, these efforts are limited by the availability of facilities with suitable locations, adequate AT/FP profiles, and power and cooling infrastructure capable of supporting mission critical activities.

IMPACT IF NOT PROVIDED: If this facility is not funded, NSA will continue to overburden existing facilities and infrastructure impeding the ability to effectively operate and meet its mission.

ADDITIONAL: The project has been coordinated with the installation facilities master plan and physical security plan. It complies with all required physical security and/or anti-terrorism measures. All required and anticipated physical security and antiterrorism protection measures are included. An Environmental Assessment has been completed that leverages the completed Environmental Impact Study for the NSA campus. Alternative methods of meeting requirements have been explored during the development of this project. An economic analysis has been prepared for this project and utilized in evaluating this project and determined this project to be the only viable option to satisfy the requirement. Construction estimates include costs associated with construction on a controlled access site, clearances for personnel, labor inefficiencies associated with escort requirements, and other daily processes at NSA. Escorts are required for positive control of access to primary and secondary utilities, which service other critical NSA facilities. Storm water management to mitigate environmental impact per EIS requirements are included. Sustainable principles, to include Life Cycle cost-effective practices, will be integrated into the design, development, and construction of the project in accordance with Executive Order 13423, 10 USC 2802 (c), and other applicable laws and Executive Orders. Facility will be designed and certified to LEED-NC Silver under USGBC LEED v3 2009. This project is to be compliant with the current version of NSA's, Facilities Engineering Design Standards (FEDS).

		UNCLASSI				
1. Component NSA/CSS DEFENSE	FY 2019	TRUCTION PROJECT DATA	2. Date February 2018			
3. Installation and Location Ft. George G. Meade, Maryland			4. Project Title NSAW RECAPITALIZATION BUILDING #2, INCREMENT 4			
<b>5. Program Element 6. Category Code</b> 141-62 <b>7. Project Numbe</b> 30583			8. Project Cost (\$000) \$218,000			
12. SUPPLEMENTAL I	DATA:					
	plete as of 22 DEC 20	)14	May 2014 15%			
C. Type of des	ign contract:		Design/Build			
B. Where design	definitive design: gn was most recently u of design utilizing stan		No N/A N/A			
	(a) + (b) or $(d) + (e)$ on of plans and specs:		\$31,450			
(i) Design Build RFP – P&D		\$3,700				
(ii) Design Build Design – MILCON		\$27,750				
(b) All other	er design cost:		\$0			
(c) Total design cost (C) = $(a) + (b) OR (d) + (e)$ :		\$31,450				
(d) Contract	t Architect-Engineer D	Design Cost, Estimated	\$31,450			
(e) In-house	e Design Cost Plus Ar	chitect Engineer				
Contract S	upervision and Admin	istration Cost \				
Governme	nt Forces Design Cost	, Estimated	\$0			
<ul><li>a. Construction Co</li><li>b. Construction Sta</li><li>c. Construction Co</li><li>d. Funding Profile:</li></ul>	art Date: mpletion Date		June 2016 Sept. 2016 Sept. 2020			
Authorization: FY2016: Appropriation: FY2016 Incre FY2017 Incre FY2018 Incre FY2019 Incre	ment 2: \$195,000,00	00 00 00 <b>00</b>				



1. Component NSA/CSS DEFENSE	FY 2019	FY 2019 MILITARY CONSTRUCTION PROJECT DATA		
3. Installation and Location Ft. George G. Meade, Maryland		<b>4. Project Title</b> NSAW RECAPITALIZATION BUILDING 3, INCREMENT 1		
5. Program Element	6. Category Code 143-80	7. Project Number 35168	8. Project Cost (\$000) \$99,000	

9. Cost Estimates

Cost

20,831

33,245

**Unit Cost** Item U/M Quantity (\$000)PRIMARY FACILITIES 644,063 (515,145)Operations Building (143-80) SF 541.08 952,066 Parking Facility (853-10) SF (77.344)1,116,612 69.27 (1,000)Operation and Maintenance Support Information (OMSI) LS (44,706)Antiterrorism/Force Protection LS LS (5,868)Sustainability and Energy Features

#### (8,735)Site Utilities LS (875)Paving, Walks, and Roadways LS (6,772)Site Improvements LS (3,915)Site Anti-Terrorism/Force Protection LS (534)ESTIMATED CONTRACT COST 664,894

LS

698,139 SUBTOTAL 39,794 SIOH (5.7%) Design/Build (4%) 26,596

**Design During Construction** 10,471 Total Project Request 775,000 TOTAL PROJECT COST

775,000 Equipment from other appropriations 221,300

10. DESCRIPTION OF PROPOSED CONSTRUCTION: Construct a command, control, communications, computers and intelligence (C4I) Operations facility. The project will provide office space, support space, equipment and communications space, maintenance spaces, limited storage space and include a parking facility for staff and visitors.

The technical and operational mission requirements will require that it contain a Sensitive Compartmented Information Facility (SCIF), uninterruptable power system (UPS), connection to existing emergency generators and Telecommunications Electronics Material Protected from Emanating Spurious Transmissions (TEMPEST) protection. The office areas will include open flexible office seating, collaborative multi-discipline work spaces, administrative and conference areas. An intelligence operations suite, auditorium, cafeteria, and multi-purpose innovation spaces will be provided.

The project consists of core and shell structure and foundations; elevator conveyance systems; electrical/mechanical service and distribution components and systems; fire protection, alarm and suppression; information technology infrastructure, communications, and security systems support infrastructure; exterior finishes and weatherproofing. Interior build out will provide raised access floor systems, acoustically-rated interior partitions and ceilings, power, lighting, environmental control and communications.

A parking structure will be constructed to provide new parking spaces for staff and visitors.

SUPPORTING FACILITIES

Contingency (5.0%)

Electrical & Communications Services

Construction estimates include costs associated with construction on a controlled access site, clearances for personnel, labor inefficiencies associated with escort requirements, and other daily processes at NSA. Escorts are required for positive control of access to primary and secondary utilities, which service other critical NSA facilities.

1. Component NSA/CSS DEFENSE	FY 2019	FY 2019 MILITARY CONSTRUCTION PROJECT DATA		
3. Installation and Location Ft. George G. Meade, Maryland		4. Project Title NSAW RECAPITALIZATION BUILDING 3, INCREMENT 1		
5. Program Element	6. Category Code 143-80	7. Project Number 35168	8. Project Cost (\$000) \$99,000	

Physical Security mitigation will be in accordance with DoD Minimum Anti-Terrorism Standards for Buildings. Anti-Terrorism/Force Protection (AT/FP) features will include facility access control, setbacks, blast resistant exterior, Intrusion Detection Systems (IDS), and progressive collapse requirements, and comply with AT/FP regulations. Department of Defense principles for high performance and sustainable building requirements will be included in design and construction of the project in accordance with federal laws and Executive Orders.

The supporting facilities include primary electrical service and distribution, standby generators and secure communications infrastructure and cabling. Additional site utilities include water, sewer, gas connection/services from utility providers, and storm drainage systems.

New road construction, and realignment, widening and modifications to existing roads will be provided to connect to existing traffic infrastructure. Additional site improvements consist of walkways, courtyards, landscaping and Low Impact Development (LID) to include storm water management features. Additional site AT/FP measures will include fencing, road improvements and electronic security systems to extend secure perimeter and surveillance capabilities.

11. REQUIREMENT: 143-80: 952,066 GSF SUBSTANDARD: 0 GSF ADEQUATE: 0 GSF SUBSTANDARD: 0 GSF ADEQUATE: 0 GSF

PROJECT: Construct the third in a series of command, control, communications, computers and intelligence (C4I) operations buildings and structured parking facility (Current Mission).

REQUIREMENT: The National Security Agency (NSA) requires a safe and effective environment to provide mission critical facilities services to civilians and active duty service members that allows for the rapid deployment of signals intelligence (SIGINT) products and services to policy makers and military commanders. The new facility will provide reliable, modern and flexible infrastructure to support future technological requirements and reduce energy consumption through improved building and system efficiencies.

CURRENT SITUATION: The existing operations at Fort Meade are located in facilities constructed over 50 years ago and is not conductive to the delivery of mission critical intelligence and operations requirements. The existing facilities have insufficient space and services to support the full range of required missions, resulting in the dispersion of personnel into various functionally obsolete facilities or leased facilities. The main operations and headquarters building suffer from condition and configuration constraints that do not have the power and cooling infrastructure capability to support mission critical activities.

IMPACT IF NOT PROVIDED: There will be increased risk of mission critical failures as the modern communications equipment, computers and intelligence requirements overburden the existing facilities and infrastructure that is beyond its useful life.

1. Component NSA/CSS DEFENSE	FY 2019	FY 2019 MILITARY CONSTRUCTION PROJECT DATA		
3. Installation and Location Ft. George G. Meade, Maryland			4. Project Title NSAW RECAPITALIZATION BUILDING 3, INCREMENT 1	
5. Program Element	6. Category Code 143-80	7. Project Number 35168	8. Project Cost (\$000) \$99,000	

## 12. SUPPLEMENTAL DATA

## A. Estimated Execution Data

(1) Acquisition Strategy Design/Build

## (2) Design Data

(a)	Design or Request for Proposal (RFP) started:	Sep 2017
(b)	Percent of Design Completed as of Jan 2018(BY-1)	15%
(c)	Design or RFP Complete date:	Aug 2018
(d)	Total Design Cost (\$000):	\$15,000
(e)	Energy Study and/or Life Cycle Analysis performed:	2019
(f)	Standard or definitive design used	No

## (3) Construction Data

(a)	Contract Award:	Feb 2019
(b)	Construction Start:	Aug 2019
(c)	Construction Complete:	Feb 2023

## B. Equipment associated with this project which will be provided from other appropriations:

Equipment	Procuring	FY Appropriated	Cost
Nomenclature	Appropriation	or Requested	(\$000)
IT, AV, Security, & Equipment	O&M	FY2022	24,000
IT, AV, Security, Equipment & Furniture	O&M	FY2023	129,000
IT, AV, Security, & Equipment	O&M	FY2024	34,300
IT, AV, Security, & Equipment	O&M	FY2025	34,000

## C. Funding Profile:

4 .4		. •
Auth	01172	afaon -

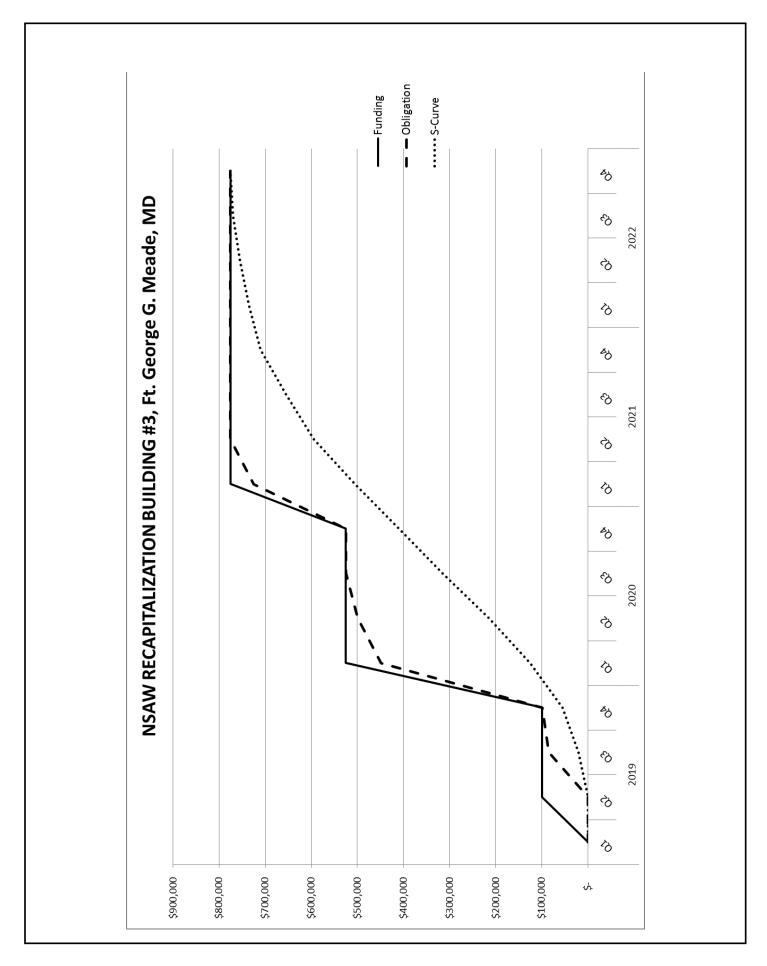
FY2019 Increment 1:	\$99,000,000
Appropriation	
FY2019:	\$775,000,000
lutionzution	

 FY 2019 Increment 1:
 \$99,000,000

 FY2020 Increment 2:
 \$426,000,000

 FY2021 Increment 3:
 \$250,000,000

 TOTAL
 \$775,000,000



1. Component NSA/CSS DEFENSE	FY 2019	FY 2019 MILITARY CONSTRUCTION PROJECT DATA			
<b>3. Installation and Loca</b> Ft. George G. Meade, Ma			4. Project Title MISSION SUPPORT OPERATIONS WAREHOUSE FACIO		
5. Program Element	6. Category Code 441-10	7. Project Number 32100	8. Project Cost (\$000) \$30,000		

9. Cost Estimates					
Item	U/M	Quantity	Unit Cost	<b>Cost</b> (\$000)	
PRIMARY FACILITIES Warehouse (441-10) Operation and Maintenance Support Information (OMSI) Sustainability and Energy Features	SF LS LS	44,000	455.21	(20,329 (20,029) (100) (200)	
SUPPORTING FACILITIES Site Utilities Site Improvements Demolition	LS LS LS			4,998 (424) (332) (4,242)	
ESTIMATED CONTRACT COST				<u>25,327</u>	
Contingency (5.0%)				1,266	
SUBTOTAL SIOH (5.7%) Design/Build (4%) Design During Construction Total Project Request				<b>26,593</b> 1,516 1,064 176 29,349	
TOTAL PROJECT COST (ROUNDED)				30,000	
Equipment from other appropriations				10,000	

**10. DESCRIPTION OF PROPOSED CONSTRUCTION**: Constructs a new warehouse facility with warehouse space, vault, hazardous materials storage space, loading docks, administrative space, restrooms, break room, and mechanical and electrical space.

The project consists of core and shell structure and foundations; electrical/mechanical service and distribution components and systems; fire protection, alarm and suppression; communications, and security systems support infrastructure; exterior finishes and weatherproofing. Interior build out will provide raised access floor systems, acoustically-rated interior partitions and ceilings, power, lighting, environmental control and communications. The facility will be constructed as a Sensitive Compartmented Information Facility (SCIF) with secured telecommunications distribution system. Radiant barrier shielding is required. Project includes Uninterruptible Power Supply (UPS) systems to ensure continuity of operations. Department of Defense principles for high performance and sustainable building requirements will be included in design and construction of the project in accordance with federal laws and Executive Orders.

Site utilities include primary electrical service, water, sewer, and secure communications pathways. Site improvements include new paving, walkways, landscaping and Low Impact Development (LID) to include storm water management facilities.

Construction estimates include costs associated with construction on a controlled access site, clearances for personnel, labor inefficiencies associated with escort requirements, and other daily processes at NSA. Escorts are required for positive control of access to primary and secondary utilities, which service other critical NSA facilities.

Demolition of one existing structure (101,857 SF) is included.

132

1. Component NSA/CSS DEFENSE	FY 2019	FY 2019 MILITARY CONSTRUCTION PROJECT DATA		
3. Installation and Location Ft. George G. Meade, Maryland		4. Project Title MISSION SUPPORT OPERATIONS WAREHOUSE FACILITY		
5. Program Element	6. Category Code 441-10	7. Project Number 32100	8. Project Cost (\$000) \$30,000	

11. REQUIREMENT: 44,000 GSF ADEQUATE: 0 GSF SUBSTANDARD: 101,857 GSF

PROJECT: Construct a warehouse facility to provide mission support operations spaces for the National Security Agency (NSA) at Fort George G. Meade, Maryland (FGGM).

REQUIREMENT: This warehouse is required to provide compliant warehouse space for mission operations and to further implement NSA's recapitalization plan. For more specific information related to the storage requirement, please contact the Agency point of contact.

CURRENT SITUATION: The mission is currently housed in leased off-site facility that does not meet security requirements. The facility to be demolished was constructed in 1973 as a temporary facility, is in poor condition and cannot accommodate the infrastructure required to support the technical mission or security requirements.

IMPACT IF NOT PROVIDED: NSA mission will continue to be at security risk at off-site leased storage facility. The existing facility to be demolished has exceeded its service life and does not provide an appropriate environment for conducting mission operations.

#### 12. SUPPLEMENTAL DATA:

A. Estimated Execution Data:

(1) Acquisition Strategy	Design/Build
--------------------------	--------------

(2) Design Data

(a) Design or Request for Proposal (RFP) started:	Jan 2018
(b) Percent of Design Completed as of Jan 2018:	5%
(c) Design or RFP Complete date:	Oct 2018
(d) Total Design Cost (\$000):	\$2,564
(e) Energy Study and/or Life Cycle Analysis performed:	2019
(f) Standard or definitive design used	No

(3) Construction Data

(a) Contract Award:	Jan 2019
(b) Demolition/Construction Start:	Apr 2019
(c) Construction Complete:	Sep 2021

B. Equipment associated with this project which will be provided from other appropriations:

Equipment	Procuring	FY Appropriated	Cost	
Nomenclature	Appropriation	or Requested	(\$000)	
Furniture & Storage System	O&M	FY2020	7,000	
IT, AV, Security & Equipment	O&M	FY2020	3,000	

# U.S. Special Operations Command FY 2019 Military Construction, Defense-Wide (\$ In Thousands)

State/Installation/Project	Authorization Request	Approp <u>Request</u>	New/ Current <u>Mission</u>	Page <u>No</u> .
California Marine Corps Base Camp Pendleton SOF EOD Facility – West	3,547	3,547	C	137
SOF Human Performance Training Center-We	,	9,049	C	141
Naval Base Coronado SOF ATC Applied Instruction Facility	14,819	14,819	С	145
SOF ATC Training Facility	18,329	18,329	C	148
SOF Close Quarters Combat Facility	12,768	12,768	C C	151 154
SOF NSWG-1 Operations Support Facility	25,172	25,172	C	154
Colorado Fort Carson				
SOF Human Performance Training Center	15,297	15,297	C	158
SOF Mountaineering Facility	9,000	9,000	С	161
<b>Kentucky</b> Fort Campbell				
SOF Air/Ground Integration Urban Live Fire F	•	9,091	C	165
SOF Logistics Support Operations Facility SOF Multi-Use Helicopter Training Facility	5,435 5,138	5,435 5,138	C C	167 170
SOF Muiti-Osc Hencopier Training Facility	3,136	3,130	C	170
North Carolina Fort Bragg				
SOF Replace Training Maze and Tower	12,109	12,109	C	174
SOF SERE Resistance Training Laboratory Complex	20,257	20,257	С	177
Virginia				
Dam Neck SOF Magazines	8,959	8,959	C	181
Fort A.P. Hill	11 724	11 724	C	105
Training Campus	11,734	11,734	С	185
Fort Belvoir Human Performance Training Center	6,127	6,127	C	189
Humphreys Engineer Center Support Activity Maintenance and Supply Facility	20,257	20,257	C	193

# U.S. Special Operations Command FY 2019 Military Construction, Defense-Wide (\$ In Thousands)

State/Installation/Project	Authorization <u>Request</u>	Approp <u>Request</u>	New/ Current <u>Mission</u>	Page <u>No</u> .
CONUS Classified Battalion Complex, PH2	49,222	49,222	С	196
Germany Baumholder SOF Joint Parachute Rigging Facility	11,504	11,504	N	200
Total	267,814	267,814		

1. COMPONENT USSOCOM	FY 2019 MILITARY CONSTRUCTION PROGRAM						2. DATE FEB 2018			
3. INSTALLATION AND LO	OCATION		4. COM	MAND					5. AREA CONSTRUCTION COST INDEX	
MARINE CORPS PENDLETON, CA				S. MARIN ECIAL O				ID	0007 11(2)	1.16
6. PERSONNEL	(1	) PERMANE	NT	(2	) STUDEN	ΓS	()	3) SUPPORT	ED	(4) TOTAL
	OFFICER	ENLISTED	CIVILIAN	OFFICER	ENLISTED	CIVILIAN	OFFICER	ENLISTED	CIVILIAN	(4) TOTAL
a. AS OF SEP 17	83	637	13	0	0	0	0	0	0	733
b. END FY 23	85	697	11	0	0	0	0	0	0	793
7. INVENTORY DATA (\$00	00)									
a. TOTAL ACREAGE										126,749
b. INVENTORY TOTAL	AS OF SEP 1	7								68,683
c. AUTHORIZATION NO	T YET IN IN	VENTORY (	FY15-18)							27,423
d. AUTHORIZATION RE	QUESTED IN	N THIS PRO	GRAM (FY1	9)					12,596	
e. AUTHORIZATION INCLUDED IN FOLLOWING PROGRAM (FY20)				0						
f. PLANNED IN NEXT T	f. PLANNED IN NEXT THREE PROGRAM YEARS (FY21-23)				0					
g. REMAINING DEFICIE	NCY									0
h. GRAND TOTAL										108,702
8. PROJECTS REQUESTED	IN THIS PRO	OGRAM						•		
			TEGORY		1			b. COST		GN STATUS
(1) CODE   143   SOF EOD	FACILIT	2) PROJECT			55	(3) SCOI (0 SM (5,9)		(\$000)	(1) START 08/17	(2) COMPLETE 11/18
				ING CENT		446 SM (1:		9,049	10/14	11/18
9. FUTURE PROECTS					31	<u></u>				<u> </u>
CATEGORY CODE	gram (FY20)		PF	OJECT TIT	LE		SCOPE		CO: (\$0	

#### c. RPM Backlog: N/A

#### 10. MISSION OR MAJOR FUNCTIONS

Marine Corps Base Camp Pendleton's mission is to operate a training base that promotes the combat readiness of the operating forces and the mission of other tenant commands by providing training opportunities, facilities, services and support responsive to the needs of Marines, Sailors and their families.

The mission of U.S. Marine Corps Forces Special Operations Command (MARSOC) is to recruit, organize, train, equip, educate, sustain, maintain combat readiness and deploy task organized, scalable and responsive U.S. Marine Corps Special Operations Forces (MARSOF) worldwide to accomplish Special Operations (SO) missions assigned by CDR USSOCOM, and/or geographic combatant commanders employing Special Operations Forces (SOF).

11. OUTSTANDING POLLUTION AND SAFETY DEFICIENCIES

N/A

1. COMPONENT USSOCOM	FY 2019 MILITARY CO PROJECT D		2. DATE FEB 2018	REPORT CONTROL SYMBOL DD-A&T(A)1610		
3. INSTALLATION AND LO	CATION	4. PROJECT TITLE:				
MARINE CORPS BA PENDLETON, CALI		SOF EOD FACILITY - WEST				
5. PROGRAM ELEMENT	6. CATEGORY CODE	7. PROJECT NUMBER	8. PROJECT C	OST (\$000)		
1140494BB	143	P1120		3,547		

ITEM	U/M	QUANTITY	UNIT COST	COST (\$000)
PRIMARY FACILITIES				1,564
EOD FACILITY (CC 143241)(5,900 SF)	SM	550	2,600	(1,430)
BUILT-IN EQUIPMENT	LS			(75)
OPERATION AND MAINTENANCE SUPPORT INFO (OMSI)	LS			(9)
SUSTAINABILITY AND ENERGY FEATURES	LS			(50)
SUPPORTING FACILITIES				1,632
SPECIAL CONSTRUCTION FEATURES	LS			(125)
UTILITIES	LS			(350)
SITE PREPARATION	LS			(150)
ROADS, SIDEWALKS AND PARKING	LS			(200)
SITE IMPROVEMENTS	LS			(450)
ENVIRONMENTAL MITIGATION	LS			(349)
AT/FP/PHYSICAL SECURITY MEASURES	LS			(8)
ESTIMATED CONTRACT COST				3,196
CONTINGENCY (5%)				160
SUBTOTAL				3,356
SUPERVISION, INSPECTION AND OVERHEAD (5.7%)				191
TOTAL REQUEST				3,547
TOTAL REQUEST (ROUNDED)				3,547
EQUIPMENT FROM OTHER APPROPRIATIONS				(499)

10. DESCRIPTION OF PROPOSED CONSTRUCTION: Constructs an Explosive Ordnance Disposal (EOD) Facility to support operational planning, administration, training and storage for EOD operations for 1st Marine Raider Battalion (1st MRB) and miscellaneous supporting structures/utilities/ infrastructure. All exterior finishes will conform to the Camp Pendleton Base Exterior Architecture Plan. Construction will include skylights to maximize natural lighting, administrative space, security area for document storage, workshop and maintenance area, equipment storage space, classroom space, showers and lockers. Built-in equipment includes gear storage cages and casework. Special construction features include sloped site topography and storm water best management practices. Electrical systems include: primary power distribution, lighting, energy monitoring/control systems, intrusion detection system, telephone/data switch/server rooms, photovoltaic cells, electrical switch gear, transformers, circuits, and fire alarms. Mechanical systems include: plumbing, fire protection, de-humidification, heating/ventilation/air conditioning systems, energy management control systems and direct digital controls. Information systems include telephone, data, local area networks, mass notification and intercom. Site systems/connections will include utility distribution/ collection systems, traffic control, parking lots, perimeter security fencing, gates for pedestrian and vehicle access to the training area, paved roadways, electrical power, domestic water, fire protection water, sanitary

1. COMPONENT USSOCOM	FY 2019 MILITARY CO PROJECT DATA (C		2. DATE FEB 2018	REPORT CONTROL SYMBOL DD-A&T(A)1610
3. INSTALLATION AND LOC MARINE CORPS BA		4. PROJECT TITLE: SOF EOD FACILITY - WEST		
PENDLETON, CAL	FORNIA			
5. PROGRAM ELEMENT	6. CATEGORY CODE	7. PROJECT NUMBER		· ,
1140494BB	143	P1120		3,547

sewer, storm water management, fire alarm, telephone/data communication, fiber optics, and cable television system. Department of Defense principles for high performance and sustainable building requirements will be included in the design and construction of the project in accordance with federal laws and Executive Orders. Low Impact Development features will be included in the design and construction of this project as appropriate. This project will provide anti-terrorism/force protection (AT/FP) features and comply with AT/FP regulations and physical security mitigation in accordance with Department of Defense (DOD) Minimum Anti-Terrorism Standards for Buildings and meet MCO 5530.14A Marine Corps Physical Security, Level Two Facility requirements. This project includes environmental mitigation for natural, cultural and environmental resources, Geospatial Data Surveying/Mapping, and special foundation features for seismic conditions.

11. REQUIREMENT: 550 SM (5,900 SF)

ADEQUATE: 0 SM

SUBSTANDARD: 0 SM

PROJECT: Constructs an EOD Facility.

<u>REQUIREMENT:</u> Adequate and efficiently configured EOD Operations and Training Facility for conducting explosive ordnance operation and training requirements. Adequate facilities are required to support execution of the West Coast EOD mission of 1st MRB at the Camp Pendleton MARSOC Compound. Facilities do not currently exist at Camp Pendleton to functionally meet MARSOC requirements for planning, training, operation, and storage.

<u>CURRENT SITUATION:</u> EOD personnel are currently in HQ administration space with equipment separately warehoused in Supply. Assigned spaces do not support requirements for planning, training and storage. Supports 435 personnel.

<u>IMPACT IF NOT PROVIDED:</u> Negative impact on readiness. Training requirements not met. MARSOC mission preparation and operations execution are jeopardized.

ADDITIONAL: Project construction is not within a designated 100-year floodplain.

JOINT USE CERTIFICATION: N/A. USSOCOM budgets only for those facilities specifically for SOF use. Common support facilities are budgeted by the military departments. Reference Title 10, Section 165.

### 12. SUPPLEMENTAL DATA:

A. Estimated Execution Data:

(1) Acquisition Strategy: Design Bid Build

(2) Design Data:

(a) Design or Request for Proposal (RFP) Started:
(b) Percent of Design Completed as of Jan 2018:
35%
(c) Design or RFP Complete:
Nov/2018
(d) Total Design Cost (\$000):
360
(e) Energy Study and/or Life Cycle Analysis performed:
No
(f) Standard or definitive design used?
No

(3) Construction Data:

(a) Contract Award:Jan/2019(b) Construction Start:Apr/2019(c) Construction Complete:Sep/2020

B. Equipment Associated With This Project Which Will be Provided From Other Appropriations:

1. COMPONENT USSOCOM	FY 2019 MILITARY CONSTRUCTION PROJECT DATA (Continuation)			2018	REPORT CONTROL SYMBOL DD-A&T(A)1610
3. INSTALLATION AND LOC	CATION	4. PROJECT TITLE:			
MARINE CORPS BA PENDLETON, CALI	SOF EOD FACI	LITY - V	VEST		
5. PROGRAM ELEMENT	6. CATEGORY CODE 7. PROJECT N		8. PROJECT COST (\$000)		OST (\$000)
1140494BB	143	P1120		3,547	
Equipment	Procuring	FY Appro	priated		Cost
<u>Nomenclature</u>	<u>Appropriation</u>	or Requ	ested		<u>(\$000)</u>
Collateral Equip	ment O&M, D-W	7 202	0		250
C4I Equipment	O&M, D-W	7 202	2020		175
Collateral Equip	ment PROC, D-W	7 2020			74
C4I Equipment Collateral Equip	O&M, D-W ment PROC, D-W Forces Special Operations C	V 202 V 202	0		175

(910) 440-0725/0726

1. COMPONENT USSOCOM	FY 2019 MILITARY CONSTRUCTION PROJECT DATA		2. DATE FEB 2018	REPORT CONTROL SYMBOL DD-A&T(A)1610	
3. INSTALLATION AND LO	CATION	4. PROJECT TITLE:			
MARINE CORPS BA PENDLETON, CAL		SOF HUMAN PERFORMANCE TRAINING CENTER - WEST			
5. PROGRAM ELEMENT	6. CATEGORY CODE	7. PROJECT NUMBER	8. PROJECT CO	OST (\$000)	
1140494BB	171	P1320		9,049	

ITEM	U/M	QUANTITY	UNIT COST	COST (\$000)
PRIMARY FACILITIES				5,256
HUMAN PERFORMANCE TRAINING CENTER (CC 17120)(15,600SF)	SM	1,446	3,500	(5,061)
BUILT-IN EQUIPMENT	LS			(75)
OPERATION AND MAINTENANCE SUPPORT INFO (OMSI)	LS			(20)
SUSTAINABILITY AND ENERGY FEATURES	LS			(100)
SUPPORTING FACILITIES				2,897
SPECIAL CONSTRUCTION FEATURES	LS			(900)
ELECTRICAL UTILITIES	LS			(200)
MECHANICAL UTILITIES	LS			(250)
ENVIRONMENTAL MITIGATION	LS			(271)
PAVING AND IMPROVEMENTS	LS			(1,150)
AT/FP/PHYSICAL SECURITY MEASURES	LS			(26)
DEMOLITION	LS			(100)
ESTIMATED CONTRACT COST				8,153
CONTINGENCY (5%)				408
SUBTOTAL				8,561
SUPERVISION, INSPECTION AND OVERHEAD (5.7%)				488
SUBTOTAL				9,049
DESIGN/BUILD - DESIGN COST (4%)				
TOTAL REQUEST				9,049
TOTAL REQUEST (ROUNDED)				9,049
EQUIPMENT FROM OTHER APPROPRIATIONS				(1,350)

10. DESCRIPTION OF PROPOSED CONSTRUCTION: Constructs a facility expansion to consolidate and integrate Human Performance Program (HPP) functions supporting 240 Critical Skills Operators in 1st Marine Raider Battalion (1st MRB) and miscellaneous supporting structures/utilities/ infrastructure. All construction will be in compliance with the current Camp Pendleton Requirements. All exterior finishes will conform to the Camp Pendleton Base Exterior Architecture Plan. Construction will include skylights to maximize natural lighting, storage, administrative space, a nutrition kitchen, training areas, showers and lockers. Special construction features include storm water best management practices, interior and exterior athletic/agility surfaces. Electrical systems include: primary power distribution, lighting, energy control systems, intrusion detection system, telephone/data switch/server rooms, photovoltaic cells, electrical switch gear, transformers, circuits, and fire alarms. Mechanical systems include: plumbing, fire protection, compressed air, de-humidification, heating/ventilation/ air conditioning systems, energy management control systems, direct digital controls and an elevator. Information systems include telephone, data, local area networks, mass notification and intercom. Site and building utility systems/connections will include utility distribution systems, traffic control, parking, electrical power, domestic water, fire protection water, sanitary sewer, storm water management, fire alarm, telephone/data communication, fiber optics, and cable television system. Audiovisual requirements will include

1. COMPONENT USSOCOM	FY 2019 MILITARY CONSTRUCTION PROJECT DATA (Continuation)		2. DATE FEB 2018	REPORT CONTROL SYMBOL DD-A&T(A)1610	
3. INSTALLATION AND LO	CATION	4. PROJECT TITLE:			
MARINE CORPS BA CALIFORNIA	ASE CAMP PENDLETON,	SOF HUMAN PERFORMANCE TRAINING CENTER - WEST			
5. PROGRAM ELEMENT	6. CATEGORY CODE	7. PROJECT NUMBER	8. PROJECT CO	OST (\$000)	
1140494BB	171	P1320		9,049	

video teleconference capability within the assigned conference/classroom. Department of Defense principles for high performance and sustainable building requirements will be included in the design and construction of the project in accordance with federal laws and Executive Orders. Low Impact Development will be included in the design and construction of this project as appropriate. This project will provide anti-terrorism/force protection (AT/FP) features and comply with AT/FP regulations and physical security in accordance with DOD Minimum Anti-Terrorism Standards for Buildings and meet MCO 5530.14A Marine Corps Physical Security, Level Two Facility requirements. This project includes environmental mitigation for natural, cultural and environmental resources, and Geospatial Data Surveying/Mapping. Demolition will include the removal of existing parking and relocation of existing drive aisle.

11. REQUIREMENT: 1,446 SM (15,600 SF) ADEQUATE: 0 SM SUBSTANDARD: 474 SM (5,100 SF) PROJECT: Construct a Human Performance Training Center tailored to support mission-focused physical requirements and demands in order to enable sustained peak performance for west coast based units assigned to U.S. Marine Corps Forces Special Operations Command (MARSOC).

REQUIREMENT: Adequate facilities are required to support the full implementation of USSOCOM Commander's Human Performance Program and MARSOC's mission at the Camp Pendleton MARSOC Compound. A facility shortfall remains even as the operational capability and demand placed on the Command continue to evolve. Obtaining adequate facilities is paramount to fully develop the extremely complex and demanding MARSOC capability and to support Special Operations Forces (SOF) unique training and operational requirements. Consolidates/ optimizes numerous HPP functions (Strength and Conditioning,

Recovery/Rehabilitation, Performance Nutrition, and Mental Performance) in a single location via expansion of an existing facility.

CURRENT SITUATION: Current interim facility for Human Performance Strength and Conditioning activities is an unconditioned supply warehouse without access to domestic water. The current interim facility used by 1st MRB is 5,100 square feet and lacks the necessary size to adequately support the 240 Critical Skills Operators in 1<sup>st</sup> MRB. The supply bays currently used for the interim performance center are required for supply and logistics operations. The current facility is inadequate for both current and future operations with respect to Human Performance training initiatives and hampers full implementation of the USSOCOM HPP. The current location of strength/conditioning facilities inhibits rehabilitation providers and strength trainers from effectively communicating and interacting on a daily basis, and consequently interferes with optimal provision of performance interventions. The current interim facility lacks drinking water, restrooms, locker room facilities, and adequate IT infrastructure to support the assigned staff. Due to the inadequacies and restrictions of the assigned interim facilities, only limited aspects of the USSOCOM HPP are currently being executed. IMPACT IF NOT PROVIDED: MARSOC mission preparation and execution are jeopardized. MARSOC will be unable to adequately support full implementation and maximum benefit of the HPP initiative. The ability to enhance and achieve a sustained peak physical and mental performance of MARSOC operators is increasingly at risk by not having an appropriate facility to optimize the strength, endurance and conditioning required of special forces operators specific to their mission profiles in preparation for and during recovery from operational periods of exertion and stress in austere environments. Continued use of interim facilities at MARSOC's west coast location is impractical for long term use and inadequate for the personnel assigned, negatively impacting the ability of 1st MRB to be fully integrated into the USSOCOM HPP.

<u>ADDITIONAL:</u> Alternate methods of meeting this requirement have been explored during project development and this project is the only feasible option. Project site is not within a designated 100-year floodplain.

1. COMPONENT USSOCOM	FY 2019 MILITARY CONSTRUCTION PROJECT DATA (Continuation)		2. DATE FEB 2018	REPORT CONTROL SYMBOL DD-A&T(A)1610
3. INSTALLATION AND LO	CATION ASE CAMP PENDLETON,	4. PROJECT TITLE: SOF HUMAN PERFORMANCE TRAINING		
CALIFORNIA	SE CAMP PENDLETON,	CENTER - WEST		
5. PROGRAM ELEMENT	6. CATEGORY CODE	7. PROJECT NUMBER	8. PROJECT CO	OST (\$000)
1140494BB	171	P1320		9,049

<u>JOINT USE CERTIFICATION:</u> N/A. USSOCOM budgets only for those facilities specifically for SOF use. Common support facilities are budgeted by the military departments. Reference Title 10, Section 165.

### 12. SUPPLEMENTAL DATA:

A. Estimated Execution Data:

(1) Acquisition Strategy: Design Bid Build

(2) Design Data:

(a) Design or Request for Proposal (RFP) Started: Oct/2014
(b) Percent of Design Completed as of Jan 2018: 35%

(c) Design or RFP Complete: Nov/2018 (d) Total Design Cost (\$000): 1,000

(e) Energy Study and/or Life Cycle Analysis performed:

No

(f) Standard or definitive design used?

(3) Construction Data:

(a) Contract Award: Jan/2019

(b) Construction Start: Apr/2019

(c) Construction Complete: Sep/2020

# B. Equipment Associated With This Project Which Will be Provided From Other Appropriations:

Equipment	Procuring	FY Appropriated	Cost
<u>Nomenclature</u>	<b>Appropriation</b>	or Requested	<u>(\$000)</u>
Collateral Equipment	O&M, D-W	2020	1,000
C4I Equipment	O&M, D-W	2020	200
Collateral Equipment	PROC, D-W	2020	100
C4I Equipment	PROC, D-W	2020	50

U.S. Marine Corps Forces Special Operations Command

Telephone: (760) 725-9694

(910) 440-0725/0726

1. COMPONENT USSOCOM	Л	FY 2019 N	ЛІLITAI	RY CON	ISTRUC	TION P	ROGRA	AM	2. DATE FEB 20	)18
3. INSTALLATIO	N AND LOCATIO	)N		4. COMM	4. COMMAND				5. AREA CONSTRUCTION	
NAVAL BASE CORONADO, CALIFORNIA				AL SPE	CIAL W.	ARFAR	E	COST INDEX 1.13		
6. PERSONNEL		(1) PERMANE	ENT	(	2) STUDENT	ΓS	(3	3) SUPPORT	TED	(4) TOTAL
	OFFIC	CER ENLISTED	CIVILIAN	OFFICER	ENLISTED	CIVILIAN	OFFICER	ENLISTED	CIVILIAN	(4) IOIAL
a. AS OF SEP 17	44	13 2,552	515	0	0	0	0	0	0	3,510
b. END FY 23	44	13 2,512	514	0	0	0	0	0	0	3,469
7. INVENTORY D	DATA (\$000)		.1	1	1	1	1			
a. TOTAL ACR	EAGE									1,907
b. INVENTORY	Y TOTAL AS OF S	SEP 17								269,100
c. AUTHORIZA	ATION NOT YET I	IN INVENTORY	(FY15-18)							593,700
d. AUTHORIZA	ATION REQUESTI	ED IN THIS PRO	GRAM (FY1)	9)						71,088
e. AUTHORIZA	ATION INCLUDED	D IN FOLLOWIN	G PROGRAN	И (FY20)						0
f. PLANNED IN	N NEXT THREE PI	ROGRAM YEAR	S (FY21-23)							143,066
g. REMAINING	G DEFICIENCY									0
h. GRAND TOT	 ΓAL									1,076,954
8. PROJECTS REC	QUESTED IN THIS									
(1) CODE	<u> </u>	a. CA (2) PROJECT T	ATEGORY	<u> </u>	<del></del> _	(3) SCOPE		b. COST (\$000)	c. DES	SIGN STATUS (2) COMPLETE
(1) CODE		(2) PROJECT I	IILE		+	(3) 3001 L		(\$000)	(1) 317111	(2) COIVII LL I L
171 S	OF ATC APPL	LIED INSTRUC	CTION FA	CILITY	3,066	SM (33,00	00 SF)	14,819	12/17	03/19
	OF ATC TRAIL					SM (40,00		18,329	12/17	03/19
	OF CLOSE QU					SM (23,00		12,768	12/17	03/19
	OF NSWG-1 O	PERATIONS	SUPPORT	`FACILIT	Y 5,295	SM (57,00	00 SF)	25,172	12/17	03/19
9. FUTURE PROJI	ECTS									
CATEGORY CODE			PROJECT TI	TTI E				SCOPE		COST (\$000)
	lowing Program (FY		PKOJECI II	ILE				SCOPE		(ΦΟΟΟ)
None.	JWING I TOGISMIN (* -	120)								
b. Planned Next T	hree Years (FY21-2									
173		ERATIONS SU						M (35,000		14,605
171		RE TRAINING						M (43,000	,	15,193
143		EAM SEVENT						M (43,000		18,020
211	SOF UAV AV FACILITY	VIONICS MAII	NTENANO	CE AND S	TORAGE		1,858 SN	M (20,000	0 SF)	8,915
143		1 HEADQUAR	RTERS				1.022 SI	M (11,000	0 SF)	4,755
100		PURPOSE CA		CILITY				M (12,000		5,339
143		UARTERS FA					*	M (113,00	,	76,239
c. RPM Backlog:	N/A									

## 10. MISSION OR MAJOR FUNCTIONS

The mission of Naval Base Coronado is to arm, repair, provision, service and support the U.S. Pacific Fleet and other operating forces. The mission of Naval Special Warfare Command is to organize, man, train, equip, educate, sustain, maintain combat readiness and deploy Naval Special Warfare Forces to accomplish Special Operations Missions.

# 11. OUTSTANDING POLLUTION AND SAFETY DEFICIENCIES

N/A

1. COMPONENT USSOCOM	FY 2019 MILITARY CONSTRUCTION PROJECT DATA		2. DATE FEB 2018	REPORT CONTROL SYMBOL DD-A&T(A)1610
3. INSTALLATION AND LO	CATION	4. PROJECT TITLE:		
NAVAL BASE CORONADO, CALIFORNIA		SOF ATC APPL	IED INSTRUCTIO	ON FACILITY
5. PROGRAM ELEMENT	6. CATEGORY CODE	7. PROJECT NUMBER	8. PROJECT CO	OST (\$000)
1140494BB	171	P949		14,819

9. COST ESTIMATES	T	T	1	
ITEM	U/M	QUANTITY	UNIT COST	COST (\$000)
PRIMARY FACILITIES				10,424
APPLIED INSTRUCTION FACILITY (CC 171-20) (33,000 SF)	SM	3,066	3,000	(9,198)
ANTI-TERRORISM/FORCE PROTECTION	LS			(276)
BUILT-IN EQUIPMENT	LS			(200)
SPECIAL COSTS	LS			(350)
OPERATION AND MAINTENANCE SUPPORT INFO (OMSI)	LS			(150)
SUSTAINABILITY AND ENERGY FEATURES	LS			(250)
SUPPORTING FACILITIES				2,464
UTILITIES	LS			(400)
SITE PREPARATION	LS			(300)
ROADS, SIDEWALKS AND PARKING	LS			(500)
SITE IMPROVEMENTS	LS			(297)
SPECIAL FOUNDATION FEATURES	LS			(400)
DEMOLITION (19,100 SF)	SM	1,774	320	(567)
ESTIMATED CONTRACT COST				12,888
CONTINGENCY (5%)				644
SUBTOTAL				13,532
SUPERVISION, INSPECTION AND OVERHEAD (5.7%)				771
SUBTOTAL				14,303
DESIGN/BUILD - DESIGN COST (4%)				516
TOTAL REQUEST				14,819
TOTAL REQUEST (ROUNDED)				14,819
EQUIPMENT FROM OTHER APPROPRIATIONS				(2,781)

10. DESCRIPTION OF PROPOSED CONSTRUCTION: Constructs an Applied Instruction Facility to support Naval Special Warfare Center Advanced Training Command (ATC) at the Naval Base Coronado Coastal Campus. Optimizes training efficiencies by consolidating Advanced Sniper, Foreign Language, Unmanned Aerial Systems (UAS) and Reconnaissance training. Project includes all pertinent site preparations and site improvements, mechanical and electrical utilities, telecommunications, pile foundation, emergency generator, landscaping, irrigation, drainage, parking and exterior lighting. Demolishes Building 903, approximately 1,774 SM (19,100 SF). Department of Defense principles for high performance and sustainable building requirements will be included in the design and construction of the project in accordance with federal laws and Executive Orders. Low Impact Development features will be included in the design and construction of this project as appropriate. This project will provide anti-terrorism/force protection (AT/FP) features and comply with AT/FP regulations and physical security mitigation in accordance with Department of Defense (DoD) Minimum Anti-Terrorism Standards for Buildings.

1. COMPONENT USSOCOM	FY 2019 MILITARY CO PROJECT DATA (C		2. DATE FEB 2018	REPORT CONTROL SYMBOL DD-A&T(A)1610
3. INSTALLATION AND LO	CATION	4. PROJECT TITLE:		
NAVAL BASE CORONADO, CALIFORNIA		SOF ATC APPI	LIED INSTRUCTI	ON FACILITY
5. PROGRAM ELEMENT	PROGRAM ELEMENT 6. CATEGORY CODE		7. PROJECT NUMBER 8. PROJECT COST (	
1140494BB	171	P949		14,819

11. REQUIREMENT: 3,066 SM (33,000 SF) ADEQUATE: 0 SM SUBSTANDARD: 1,774 SM(19,100 SF) PROJECT: Constructs an applied instruction facility for Naval Special Warfare Center (NSWC) ATC at the Naval Base Coronado Coastal Campus.

<u>REQUIREMENT:</u> NSWC is responsible for ensuring component maritime special operations forces are ready to meet the operational requirements of the Regional Combatant Commanders. NSWC ATC provides advanced individual skills training to the NSW community.

<u>CURRENT SITUATION</u>: Facilities that support NSWC Advanced Sniper, Foreign Language, UAS and Reconnaissance training include a Naval Base Coronado Bachelor Enlisted Quarters (BEQ) and various temporary and modular facilities. Project is vital to implement the phased capital improvements plan for the Naval Base Coronado Coastal Campus.

IMPACT IF NOT PROVIDED: Inability to foster a cohesive training environment due to continued use of a Navy Bachelor Enlisted Quarters and temporary and modular facilities on two separate geographical areas of Naval Base Coronado. Modular facilities are not a suitable long term facility solutions per OPNAVINST 11010.33C, Procurement, Lease and Use of Modular Buildings. Impacts to Coastal Campus project synchronization.

<u>ADDITIONAL</u>: No life cycle costs have been calculated at this time. This project is in compliance with current seismic requirements. Flood vulnerability determination for Naval Special Warfare Command projects has been accomplished by Naval Base Coronado and is part of the project planning process. <u>JOINT USE CERTIFICATION</u>: N/A. USSOCOM budgets only for those facilities specifically for SOF use. Common support facilities are budgeted by the military departments. Reference Title 10, Section 165.

#### 12. SUPPLEMENTAL DATA:

(3)

A. Estimated Execution Data:

(c) Construction Complete:

(1)	) Acquisition Strategy:	Design Build

(2) Design Data:

(a) Design or Request for Proposal (RFP) Started:	Dec/2017
(b) Percent of Design Completed as of Jan 2018:	15%
(c) Design or RFP Complete:	Mar/2019
(d) Total Design Cost (\$000):	903
(e) Energy Study and/or Life Cycle Analysis Performed:	No
(f) Standard or Definitive Design Used:	No
Construction Data:	
(a) Contract Award:	Jun/2019
(b) Construction Start:	Jan/2020

B. Equipment Associated With This Project Which Will be Provided From Other Appropriations:

Equipment	Procuring	FY Appropriated	Cost
Nomenclature	<b>Appropriation</b>	or Requested	<u>(\$000)</u>
Collateral Equipment	O&M, D-W	2020	1,600
C4I Equipment	O&M, D-W	2020	525
Collateral Equipment	PROC, D-W	2020	394
C4I Equipment	PROC, D-W	2020	262

Jul/2021

1. COMPONENT USSOCOM	FY 2019 MILITARY CO PROJECT DATA (Co		2. DATE FEB 2018	REPORT CONTROL SYMBOL DD-A&T(A)1610	
3. INSTALLATION AND LO	CATION	4. PROJECT TITLE:			
NAVAL BASE COR	RONADO, CALIFORNIA	SOF ATC APP	LIED INSTRUCTI	ON FACILITY	
5. PROGRAM ELEMENT	6. CATEGORY CODE	7. PROJECT NUMBER	8. PROJECT C	OST (\$000)	
1140494BB	1140494BB 171			14,819	
			<b>"</b>		

Naval Special Warfare Command Telephone: (619) 437-9075

1. COMPONENT USSOCOM	FY 2019 MILITARY CONSTRUCTION PROJECT DATA		2. DATE FEB 2018	REPORT CONTROL SYMBOL DD-A&T(A)1610
3. INSTALLATION AND LO	CATION	4. PROJECT TITLE:		
NAVAL BASE COR	ONADO, CALIFORNIA	SOF ATC TRAI	INING FACILITY	_
5. PROGRAM ELEMENT	6. CATEGORY CODE	7. PROJECT NUMBER	8. PROJECT CO	OST (\$000)
1140494BB	171	P950		18,329

ITEM	U/M	QUANTITY	UNIT COST	COST (\$000)
PRIMARY FACILITIES				13,492
TRAINING FACILITY (CC 171-20) (40,000 SF)	SM	3,716	3,125	(11,613)
ANTI-TERRORISM/FORCE PROTECTION	LS			(400)
BUILT-IN EQUIPMENT	LS			(400)
SPECIAL COSTS	LS			(329)
OPERATION AND MAINTENANCE SUPPORT INFO (OMSI)	LS			(400)
SUSTAINABILITY AND ENERGY FEATURES	LS			(350)
SUPPORTING FACILITIES				2,448
UTILITIES	LS			(400)
SITE PREPARATION	LS			(300)
ROADS, SIDEWALKS AND PARKING	LS			(400)
SITE IMPROVEMENTS	LS			(348)
SPECIAL FOUNDATION FEATURES	LS			(400)
DEMOLITION (20,000 SF)	SM	1,858	323	(600)
ESTIMATED CONTRACT COST				15,940
CONTINGENCY (5%)				797
SUBTOTAL				16,737
SUPERVISION, INSPECTION AND OVERHEAD (5.7%)				954
SUBTOTAL				17,691
DESIGN/BUILD - DESIGN COST (4%)				638
TOTAL REQUEST				18,329
TOTAL REQUEST (ROUNDED)				18,329
EQUIPMENT FROM OTHER APPROPRIATIONS				(3,056)

10. DESCRIPTION OF PROPOSED CONSTRUCTION: Constructs a training facility to support Naval Special Warfare Center Advanced Training Command (ATC) at the Naval Base Coronado Coastal Campus. Optimizes training efficiencies by consolidating training for Air Operations, Dive Operations, Combatives, Communications and Technical Surveillance, Technical Surveillance Operations, and Technical Information Operations training. Project includes all pertinent site preparations and site improvements, mechanical and electrical utilities, telecommunications, pile foundation, emergency generator, landscaping, irrigation, drainage, parking and exterior lighting. Demolishes Building 96 and various temporary and modular facilities totaling approximately 1,858 SM (20,000 SF). Department of Defense principles for high performance and sustainable building requirements will be included in the design and construction of the project in accordance with federal laws and Executive Orders. Low Impact Development features will be included in the design and construction of this project as appropriate. This project will provide anti-terrorism/force protection (AT/FP) features and comply with AT/FP regulations and physical security mitigation in accordance with Department of Defense (DOD)

1. COMPONENT USSOCOM	FY 2019 MILITARY CO PROJECT DATA (C		2. DATE FEB 2018	REPORT CONTROL SYMBOL DD-A&T(A)1610
3. INSTALLATION AND LO	CATION	4. PROJECT TITLE:		
NAVAL BASE COR	ONADO, CALIFORNIA	SOF ATC TRAINING FACILITY		
5. PROGRAM ELEMENT	PROGRAM ELEMENT 6. CATEGORY CODE		7. PROJECT NUMBER 8. PROJECT COST (\$00	
1140494BB	171	P950		18,329

Minimum Anti-Terrorism Standards for Buildings.

11. REQUIREMENT: 3,716 SM (40,000 SF) ADEQUATE: 0 SM SUBSTANDARD: 1,858 SM (20,000 SF) PROJECT: Constructs a training facility for Naval Special Warfare Center (NSWC) ATC at the Naval Base Coronado Coastal Campus.

REOUIREMENT: NSWC is responsible for ensuring component maritime special operations forces are ready to meet the operational requirements of the Regional Combatant Commanders. NSWC ATC provides advanced individual skills training to the NSW community.

CURRENT SITUATION: Facilities that support NSWC Air Operations, Dive Operations, Combatives, Communications and Technical Surveillance, Technical Surveillance Operations, and Technical Information Operations training include various temporary and modular facilities. Project is vital to implement the phased capital improvements plan for the Naval Base Coronado Coastal Campus.

IMPACT IF NOT PROVIDED: Inability to foster a cohesive training environment due to continued use of temporary, modular facilities. Modular facilities are not a suitable long term facility solution per OPNAVINST 11010.33C, Procurement, Lease and Use of Modular Buildings. Impacts to Coastal Campus project synchronization.

ADDITIONAL: No life cycle costs have been calculated at this time. This project is in compliance with current seismic requirements. Flood vulnerability determination for Naval Special Warfare Command projects has been accomplished by Naval Base Coronado and is part of the project planning process.

JOINT USE CERTIFICATION: N/A. USSOCOM budgets only for those facilities specifically for SOF use. Common support facilities are budgeted by the military departments. Reference Title 10, Section 165.

## 12. SUPPLEMENTAL DATA:

A. Estimated Execution Data:

(1) Acquisition Strategy:	Design Build
VII Acquisition Suates V.	Design Duna

(2) Design Data:

(a) Design or Request for Proposal (RFP) Started:	Dec/2017
(b) Percent of Design Completed as of Jan 2018:	15%
(c) Design or RFP Complete:	Mar/2019
(d) Total Design Cost (\$000):	1,117
(e) Energy Study and/or Life Cycle Analysis Performed:	No
(f) Standard or Definitive Design Used:	No
Construction Data:	

(3)

Construction Data:	
(a) Contract Award:	Jun/2019
(b) Construction Start:	Jan/2020
(c) Construction Complete:	Jul/2021

### B. Equipment Associated With This Project Which Will be Provided From Other Appropriations:

Equipment	Procuring	FY Appropriated	Cost
<u>Nomenclature</u>	<b>Appropriation</b>	or Requested	<u>(\$000)</u>
Collateral Equipment	O&M, D-W	2020	1,800
C4I Equipment	O&M, D-W	2020	525
Collateral Equipment	PROC, D-W	2020	469
C4I Equipment	PROC, D-W	2020	262

1. COMPONENT USSOCOM	FY 2019 MILITARY CONSTRUCTION PROJECT DATA (Continuation)		2. DATE FEB 2018	REPORT CONTROL SYMBOL DD-A&T(A)1610
3. INSTALLATION AND LOCATION 4. PROJECT TO				
NAVAL BASE CORONADO, CALIFORNIA		SOF ATC TRAINING FACILITY		
5. PROGRAM ELEMENT 6. CATEGORY CODE 7. PROJE		7. PROJECT NUMBER	8. PROJECT CO	OST (\$000)
1140494BB	171	P950 18,32		18,329
Naval Special Worfers Command				

Naval Special Warfare Command Telephone: (619) 437-9075

1. COMPONENT USSOCOM	FY 2019 MILITARY CONSTRUCTION PROJECT DATA		2. DATE FEB 2018	REPORT CONTROL SYMBOL DD-A&T(A)1610
3. INSTALLATION AND LOCATION 4. PROJECT TITLE:				
NAVAL BASE CORONADO, CALIFORNIA		SOF CLOSE QU	ARTERS COMBA	AT FACILITY
5. PROGRAM ELEMENT	6. CATEGORY CODE	7. PROJECT NUMBER 8. PROJECT COST (\$000)		
1140494BB	171	P918	1	12,768

ITEM	U/M	QUANTITY	UNIT COST	COST (\$000)
PRIMARY FACILITIES				9,399
CLOSE QUARTERS COMBAT FACILITY (CC 171-20) (23,000 SF)	SM	2,137	3,600	(7,693)
ANTI-TERRORISM/FORCE PROTECTION	LS			(440)
BUILT-IN EQUIPMENT	LS			(500)
SPECIAL COSTS	LS			(350)
OPERATION AND MAINTENANCE SUPPORT INFO (OMSI)	LS			(166)
SUSTAINABILITY AND ENERGY FEATURES	LS			(250)
SUPPORTING FACILITIES				1,705
UTILITIES	LS			(400)
SITE PREPARATION	LS			(200)
ROADS, SIDEWALKS AND PARKING	LS			(305)
SITE IMPROVEMENTS	LS			(400)
SPECIAL FOUNDATION FEATURES	LS			(400)
ESTIMATED CONTRACT COST				11,104
CONTINGENCY (5%)				555
CONTINUENCE (5%)				
SUBTOTAL				11,659
SUPERVISION, INSPECTION AND OVERHEAD (5.7%)				665
SUBTOTAL				12,324
DESIGN/BUILD - DESIGN COST (4%)				444
TOTAL REQUEST				12,768
TOTAL REQUEST (ROUNDED)				12,768
EQUIPMENT FROM OTHER APPROPRIATIONS				(2,529)

10. DESCRIPTION OF PROPOSED CONSTRUCTION: Constructs a Close Quarters Combat (CQC) Facility to support Naval Special Warfare Center (NSWC) and Naval Special Warfare Group ONE (NSWG-1) at the Naval Base Coronado Coastal Campus. Project includes all pertinent site preparations and site improvements, mechanical and electrical utilities, telecommunications, pile foundation, emergency generator, landscaping, irrigation, drainage, parking and exterior lighting. Department of Defense principles for high performance and sustainable building requirements will be included in the design and construction of the project in accordance with federal laws and Executive Orders. Low Impact Development features will be included in the design and construction of this project as appropriate. This project will provide anti-terrorism/force protection (AT/FP) features and comply with AT/FP regulations and physical security mitigation in accordance with Department of Defense (DOD) Minimum Anti-Terrorism Standards for Buildings.

11. REQUIREMENT: 2,137 SM (23,000 SF) ADEQUATE: 0 SM SUBSTANDARD: 478 SM (5,140 SF) PROJECT: Constructs a CQC Facility for Naval Special Warfare Center SEAL Qualification Training (SQT) and NSWG-1 at the Naval Base Coronado Coastal Campus.

1. COMPONENT USSOCOM	FY 2019 MILITARY CONSTRUCTION PROJECT DATA (Continuation)		2. DATE FEB 2018	REPORT CONTROL SYMBOL DD-A&T(A)1610
3. INSTALLATION AND LOCATION 4. PROJECT TITLE:				
NAVAL BASE CORONADO, CALIFORNIA		SOF CLOSE QUARTERS COMBAT FACILITY		
5. PROGRAM ELEMENT	6. CATEGORY CODE	7. PROJECT NUMBER 8. PROJECT COST (\$000)		COST (\$000)
1140494BB	171	P918		12,768

REQUIREMENT: Optimizes efficiencies by providing a "backyard" Close Quarters Combat (CQC) Facility, the cornerstone of SEAL Qualification Training (SQT) assaults training. Project complements SEAL Team assaults Unit Level Training (ULT) sustainment training. NSWC is responsible for ensuring component maritime special operations forces are ready to meet the operational requirements of the Regional Combatant Commanders. NSWG-1 has the mission to man, train, equip, develop, deploy and sustain Naval Special Warfare (NSW) Forces to support Combatant Commanders and US National Interests in the CENTCOM and PACOM Areas of Operation.

CURRENT SITUATION: There are limited CQC facilities on the west coast to support NSW units. SQT assaults training will encroach on SEAL Team Assaults ULT at Camp Michael Monsoor. Competition for ranges will require use and improvement of obsolete Range 116 (5,140 SF) at Camp Pendleton. NSW is divesting from Range 116 in 2018.

IMPACT IF NOT PROVIDED: Direct negative impacts to both SQT and SEAL Team assaults ULT sustainment training. Meeting training requirements would require 24 hour operations at Camp Michael Monsoor, increasing overtime for civilians and civilian pay. Significant negative impact to PERSTEMPO. ADDITIONAL: No life cycle costs have been calculated at this time. This project is in compliance with current seismic requirements. Flood vulnerability determination for Naval Special Warfare Command projects has been accomplished by Naval Base Coronado and is part of the project planning process. JOINT USE CERTIFICATION: N/A. USSOCOM budgets only for those facilities specifically for SOF use. Common support facilities are budgeted by the military departments. Reference Title 10, Section 165.

### 12. SUPPLEMENTAL DATA:

A. Estimated Execution Data:

(1	) Acquisition Strategy:	Design Build

(2) Design Data:

(a) Design or Request for Proposal (RFP) Started:	Dec/2017
(b) Percent of Design Completed as of Jan 2018:	15%
(c) Design or RFP Complete:	Mar/2019
(d) Total Design Cost (\$000):	777
(e) Energy Study and/or Life Cycle Analysis Performed:	No
(f) Standard or Definitive Design Used:	No
Constant Deter	

(3) Construction Data:

(a) Contract Award:	Jun/2019
(b) Construction Start:	Jan/2020
(c) Construction Complete:	Iul/2021

B. Equipment Associated With This Project Which Will be Provided From Other Appropriations:

Equipment	Procuring	FY Appropriated	Cost
<u>Nomenclature</u>	<b>Appropriation</b>	or Requested	<u>(\$000)</u>
Collateral Equipment	O&M, D-W	2020	965
C4I Equipment	O&M, D-W	2020	198
Collateral Equipment	PROC, D-W	2020	1,278
C4I Equipment	PROC, D-W	2020	88

1. COMPONENT USSOCOM	FY 2019 MILITARY CONSTRUCTION PROJECT DATA (Continuation)		2. DATE FEB 2018	REPORT CONTROL SYMBOL DD-A&T(A)1610
3. INSTALLATION AND LO	3. INSTALLATION AND LOCATION 4. PROJECT TITLE:			
NAVAL BASE CORONADO, CALIFORNIA SOF CLOS		SOF CLOSE QU	JARTERS COMBA	AT FACILITY
5. PROGRAM ELEMENT 6. CATEGORY CODE 7. PROJECT NUMBER 8. PR		8. PROJECT CO	OST (\$000)	
1140494BB	171	P918	1	12,768
	<u>l</u>	<u> </u>	I	

Naval Special Warfare Command Telephone: (619) 437-9075

1. COMPONENT USSOCOM	FY 2019 MILITARY CONSTRUCTION PROJECT DATA		2. DATE FEB 2018	REPORT CONTROL SYMBOL DD-A&T(A)1610
3. INSTALLATION AND LO	CATION	4. PROJECT TITLE	<u></u>	
NAVAL BASE COR	SOF NSWG- FACILITY	1 OPERATIONS	SUPPORT	
5. PROGRAM ELEMENT	6. CATEGORY CODE	7. PROJECT NUME	BER 8. PROJECT C	OST (\$000)
1140494BB	143	P200		25,172

ITEM	U/M	QUANTITY	UNIT COST	COST (\$000)
PRIMARY FACILITIES				17,768
OPERATIONS SUPPORT FACILITY (CC 610-10) (57,000)	SM	5,295	3,000	(15,885)
ANTI-TERRORISM/FORCE PROTECTION	LS			(633)
BUILT-IN EQUIPMENT	LS			(400)
SPECIAL COSTS	LS			(350)
OPERATION AND MAINTENANCE SUPPORT INFO (OMSI)	LS			(250)
SUSTAINABILITY AND ENERGY FEATURES	LS			(250)
SUPPORTING FACILITIES				4,124
UTILITIES	LS			(800)
SITE PREPARATION	LS			(840)
ROADS, SIDEWALKS AND PARKING	LS			(600)
SITE IMPROVEMENTS	LS			(1,083)
SPECIAL FOUNDATION FEATURES	LS			(800)
ESTIMATED CONTRACT COST				21,891
CONTINGENCY (5%)				1.095
CONTINUED (C/N)				
SUBTOTAL				22,986
SUPERVISION, INSPECTION AND OVERHEAD (5.7%)				1,310
SUBTOTAL				24,296
DESIGN/BUILD - DESIGN COST (4%)				876
TOTAL REQUEST				25,172
TOTAL REQUEST (ROUNDED)				25,172
EQUIPMENT FROM OTHER APPROPRIATIONS				(4,960)

10. DESCRIPTION OF PROPOSED CONSTRUCTION: Constructs an operations support facility to support Naval Special Warfare Group ONE (NSWG-1). Facility will support a variety of functions including applied instruction, administrative, and operational gear storage. Project includes all pertinent site preparations and site improvements, mechanical and electrical utilities, telecommunications, pile foundation, emergency generator, landscaping, irrigation, drainage, parking and exterior lighting. Department of Defense principles for high performance and sustainable building requirements will be included in the design and construction of the project in accordance with federal laws and Executive Orders. Low Impact Development features will be included in the design and construction of this project as appropriate. This project will provide anti-terrorism/force protection (AT/FP) features and comply with AT/FP regulations and physical security mitigation in accordance with Department of Defense (DOD) Minimum Anti-Terrorism Standards for Buildings.

1. COMPONENT USSOCOM	FY 2019 MILITARY CONSTRUCTION PROJECT DATA (Continuation)		2. DATE FEB 2018	REPORT CONTROL SYMBOL DD-A&T(A)1610
3. INSTALLATION AND LO	CATION	4. PROJECT TITLE:		
NAVAL BASE COR	ONADO, CALIFORNIA	SOF NSWG1 OPERATIONS SUPPORT FACILITY		
5. PROGRAM ELEMENT	5. PROGRAM ELEMENT 6. CATEGORY CODE 7. PROJEC		8. PROJECT CO	OST (\$000)
1140494BB	143	P200 2		25,172

11. REQUIREMENT: 5,295 SM (57,000 SF) ADEQUATE: 0 SM SUBSTANDARD: 4,004 SM (43,100 SF) PROJECT: Constructs an operations support facility for NSWG-1 at the Naval Base Coronado Coastal Campus.

<u>REQUIREMENT:</u> NSWG-1 has the mission to man, train, equip, develop, deploy and sustain Naval Special Warfare Forces to support Combatant Commanders and US National Interests in the CENTCOM and PACOM Areas of Operation.

<u>CURRENT SITUATION</u>: NSWG-1 is currently accommodated in eight facilities and a temporary modular facility totaling 43,100 SF that meets approximately 76% of facility requirements. Four of these facilities (Buildings 1, 2, 19, 147) were constructed in 1944 and have exceeded capacity and their useful economic life. They are the oldest buildings currently used by Naval Special Warfare and the oldest buildings at Naval Amphibious Base (NAB) Coronado. Project is integral to the phased, MFP-2 funded capital improvements plan at NAB Coronado. Sites of Buildings 1, 2, and 147 will be utilized by Naval Base Coronado to support additional non-SOF small craft operations in accordance with the 2011 Navy Region Southwest Regional Integration Plan.

<u>IMPACT IF NOT PROVIDED:</u> NSWG-1 will continue to utilize obsolete, undersized and poorly configured facilities that are fragmented from the operational units at the Coastal Campus. These facilities were not designed to meet current force structure and mission requirements and impede day to day operations and mission planning. Fragmentation from the operational units at the Coastal Campus will reduce organizational effectiveness and operational efficiency.

<u>ADDITIONAL</u>: No life cycle costs have been calculated at this time. This project is in compliance with current seismic requirements. Flood vulnerability determination for Naval Special Warfare Command projects has been accomplished by Naval Base Coronado and is part of the project planning process. <u>JOINT USE CERTIFICATION</u>: N/A. USSOCOM budgets only for those facilities specifically for SOF use. Common support facilities are budgeted by the military departments. Reference Title 10, Section 165.

### 12. SUPPLEMENTAL DATA:

A. Estimated Execution Data:

(1) Acquisition Strategy:

(2) Design Data:	
(a) Design or Request for Proposal (RFP) Started:	Dec/2017
(b) Percent of Design Completed as of Jan 2018:	15%
(c) Design or RFP Complete:	Mar/2019
(d) Total Design Cost (\$000):	1,475
(e) Energy Study and/or Life Cycle Analysis Performed:	No
(f) Standard or Definitive Design Used:	No
(3) Construction Data:	
(a) Contract Award:	Jun/2019
(b) Construction Start:	Jan/2020
(c) Construction Complete:	Jul/2021
	• ,•

B. Equipment Associated With This Project Which Will be Provided From Other Appropriations:

Equipment	Procuring	FY Appropriated	Cost
<u>Nomenclature</u>	<u>Appropriation</u>	or Requested	<u>(\$000)</u>
Collateral Equipment	O&M, D-W	2020	2,600

Design Build

1. COMPONENT USSOCOM	FY 2019 MILITARY CONSTRUCTION PROJECT DATA (Continuation)		2. DA	АТЕ ЕВ 2018	REPORT CONTROL SYMBOL DD-A&T(A)1610	
3. INSTALLATION AND LO	3. INSTALLATION AND LOCATION 4. PROJECT TITLE:					
NAVAL BASE CORONADO, CALIFORNIA			SOF NSWG1 OPERATIONS SUPPORT FACILITY			PORT FACILITY
5. PROGRAM ELEMENT	6. CATEGORY CODE 7. PROJE		. PROJECT NUMBER	R 8. PROJECT CO		OST (\$000)
1140494BB	143		P200		2	25,172
C4I Equipment	O&M, 1	D-W	20	20		1,260
Collateral Equi	pment PROC,	D-W	W 2020			600
C4I Equipment PROC, D-V		D-W	20	20		500
Naval Special Warfare Command						

Naval Special Warfare Command Telephone: (619) 437-9075

1. COMPONENT USSOCOM FY 2019 MILITARY CONSTRUCTION PROGRAM							M	2. DATE FEB 20	)18		
	3. INSTALLATION AND LOCATION 4. COMMAND							5. AREA CO COST IND	NSTRUCTION DEX		
FORT CARSON,	FORT CARSON, COLORADO  U.S. ARMY SPECIAL OPERATIONS COMMAND						IS		1.08		
6. PERSONNEL	(1)	) PERMANE	NT	(	2) STUDENT	ΓS	(3	S) SUPPORT	SUPPORTED		
	OFFICER	ENLISTED	CIVILIAN	OFFICER	ENLISTED	CIVILIAN	OFFICER	ENLISTED	CIVILIAN	(4) TOTAL	
a. AS OF SEP 17	218	1,087	3	0	0	0	0	0	0	1,308	
b. END FY 23	292	1,473	7	0	0	0	0	0	0	1,772	
7. INVENTORY DATA (\$00	00)	1					ľ	1	1		
a. TOTAL ACREAGE										136,700	
b. INVENTORY TOTAL	AS OF SEP 1	7								84,144	
c. AUTHORIZATION NO	T YET IN IN	VENTORY (	(FY15-18)						8,243		
d. AUTHORIZATION RE	QUESTED IN	N THIS PRO	GRAM (FY19	9)					24,297		
e. AUTHORIZATION INC	CLUDED IN I	FOLLOWING	G PROGRAN	И (FY20)				0			
f. PLANNED IN NEXT T	HREE PROGI	RAM YEAR	S (FY21-23)					19,926			
g. REMAINING DEFICIE	NCY							0			
h. GRAND TOTAL								136,610			
8. PROJECTS REQUESTED	IN THIS PRO										
(1) CODE	(2)	a. C.  PROJECT	ATEGORY			(3) SCOI	DE	b. COST (\$000)	c. DES	SIGN STATUS (2) COMPLETE	
171 SOF HUM				NG CENT	ER 3.2	26SM (34,		15,297	04/16	08/18	
171 SOF MOU						72SM (18,		9,000	03/15	08/18	
9. FUTURE PROJECTS  CATEGORY CODE PROJECT TITLE SCC a. Included in Following Program (FY20) None						ОРЕ		COST (\$000)			
	SOF VEHICLE MAINTENANCE SHOP 2,080SM (22,400SF) SOF GROUP HEADQUARTERS EXPANSION 1,858SM (20,000SF)				,	10,020 9,906					

#### 10. MISSION OR MAJOR FUNCTIONS

Support and training of organizations assigned to Fort Carson. Ensure the most efficient utilization of resources to operate Fort Carson and accomplish all assigned missions. Conduct mobilization operations to meet wartime requirements. Conduct operations in support of civil authorities in domestic emergencies. Special Operations Forces: Organize, train, equip, and validate readiness of special operations forces for world-wide deployment in support of combatant commanders.

# 11. OUTSTANDING POLLUTION AND SAFETY DEFICIENCIES

N/A

1. COMPONENT USSOCOM	FY 2019 MILITARY CONSTRUCTION PROJECT DATA		2. DATE FEB 2018	REPORT CONTROL SYMBOL DD-A&T(A)1610
3. INSTALLATION AND LO	4. PROJECT TITLE:			
FORT CARSON, CC	LORADO	SOF HUMAN I CENTER	PERFORMANCE	TRAINING
5. PROGRAM ELEMENT	6. CATEGORY CODE	7. PROJECT NUMBE	R 8. PROJECT	COST (\$000)
1140494BB	171	79447		15,297

ITEM	U/M	QUANTITY	UNIT COST	COST (\$000)
PRIMARY FACILITIES				11,083
HUMAN PERFORMANCE TRAINING (CC17138) (34,730SF)	SM	3,226	3,400	(10,968)
SUSTAINABILITY AND ENERGY FEATURES	LS			(115)
SUPPORTING FACILITIES				2,221
UTILITIES	LS			(1,555)
SITE IMPROVEMENTS	LS			(390)
ROADS, SIDEWALKS AND PARKING	LS			(245)
AT/FP/PHYSICAL SECURITY MEASURES	LS			(31)
ESTIMATED CONTRACT COST				13,304
CONTINGENCY (5%)				665
SUBTOTAL				13,969
SUPERVISION, INSPECTION AND OVERHEAD (5.7%)				796
SUBTOTAL				14,765
DESIGN/BUILD - DESIGN COST (4%)				532
TOTAL REQUEST				15,297
TOTAL REQUEST (ROUNDED)				15,297
EQUIPMENT FROM OTHER APPROPRIATIONS				(4,753)

10. DESCRIPTION OF PROPOSED CONSTRUCTION: Construct a SOF Human Performance Training Center (HPTC) including human performance areas incorporating strength and conditioning, hydrotherapy, sports psychology, and sports medicine; cognitive awareness, library/resource room, multipurpose space, waiting/reception and administrative areas. Construction will consist of concrete foundation and floor slab with metal frame structure. Built-in building systems will include fire alarm/mass notification, fire suppression, energy management control, telephone and advanced unclassified and classified communications networks, cable TV, intrusion detection, closed circuit surveillance, and electronic access control systems and a hardened protected distribution system. Department of Defense principles for high performance and sustainable building requirements will be included in the design and construction of the project in accordance with federal laws and Executive Orders. Low Impact Development features will be included in the design and construction of this project as appropriate. Supporting facilities include site preparation, utilities (electrical, water, gas, sanitary sewer, chilled water, and information systems distribution), lighting, vehicle parking, access drives, curb and gutter, sidewalks, storm drainage, landscaping, roads, and other site improvements. Access for persons with disabilities will be provided. Comprehensive interior design and audio visual services are included.

11. REQUIREMENT: 3,226 SM (34,730 SF) ADEQUATE: 0 SM SUBSTANDARD: 1,542 SM (16,600 SF) PROJECT: Construct a HPTC to support mission-focused physical requirements and demands in order to enable sustained peak performance for 849 operators assigned to the 10th Special Forces Group (Airborne). REQUIREMENT: The human performance training program incorporates the latest training and

1. COMPONENT USSOCOM	FY 2019 MILITARY CONSTRUCTION PROJECT (Continuation)		2. DATE FEB 2018	REPORT CONTROL SYMBOL DD-A&T(A)1610	
3. INSTALLATION AND LOC	CATION	4. PROJECT TITLE:			
FORT CARSON, CO	LORADO	SOF HUMAN PERFORMANCE TRAINING CENTER			
5. PROGRAM ELEMENT 1140494BB	6. CATEGORY CODE 171	7. PROJECT NUMBER 79447		OST (\$000) 15,297	

rehabilitation protocols on increasing combat performance, preventing injuries and decreasing recovery times of Army Special Operations Forces Soldiers. This program and facility will better prepare the Special Operations Soldiers to withstand the extraordinary physical demands and stress associated with high operational tempo and battlefield demands.

<u>CURRENT SITUATION:</u> No adequate facilities exist to fully accommodate the requirements of this program. These functions are operating in facilities not designed to support the equipment, training, and rehabilitation requirements.

<u>IMPACT IF NOT PROVIDED:</u> Special Operations Soldiers will continue to operate out of inadequately sized and configured temporary space. The ability to effectively and efficiently provide the improved training, rehabilitation protocols, and resilience support required to ensure the preparedness and success of the Special Forces Soldier to meet the demands required for the current operational tempo and battlefield requirements will be degraded.

<u>ADDITIONAL</u>: Alternative methods of meeting this requirement have been explored during project development and this project is the only feasible option. This project shall be designed and constructed in accordance with Unified Facilities Criteria, DOD Building Code (General Building Requirements); Installation Architectural Compatibility Plan; other applicable DOD and Army Regulations; and applicable U.S Federal Environmental Laws and Regulations. This project will provide anti-terrorism/force protection (AT/FP) features and comply with AT/FP regulations and physical security mitigation in accordance with Department of Defense (DOD) Minimum Anti-Terrorism Standards for Buildings. The project site flood vulnerability determination has been accomplished by the installation and will be part of the project planning process; project site is located above the 100-year flood plain.

<u>JOINT USE CERTIFICATION:</u> N/A. USSOCOM budgets only for those facilities specifically for SOF use. Common support facilities are budgeted by the military departments. Reference Title 10, Section 165.

#### 12. SUPPLEMENTAL DATA:

A. Estimated Execution Data:

(1) Acquisition Strategy:

(c) Construction Complete:

(1) 1104 (1101011 2 11110 8).	2 451811 2 41114
(2) Design Data:	
(a) Design or Request for Proposal (RFP) Started:	Apr/2016
(b) Percent of Design Completed as of Jan 2018:	15%
(c) Design or RFP Complete:	Aug/2018
(d) Total Design Cost (\$000):	930
(e) Energy Study and/or Life Cycle Analysis performed:	Yes
(f) Basis of design standard or definitive?	No
(3) Construction Data:	
(a) Contract Award:	Mar/2019
(b) Construction Start:	Sep/2019

B. Equipment Associated With This Project Which Will be Provided From Other Appropriations:

Design Build

Mar/2021

1. COMPONENT USSOCOM	FY 2019 MILITARY CO PROJECT (Cont		2. DATE FEB 2018	REPORT CONTROL SYMBOL DD-A&T(A)1610	
3. INSTALLATION AND LOC	CATION	4. PROJECT TITLE:			
FORT CARSON, CO	LORADO	SOF HUMAN PI CENTER	ERFORMANCE T	RAINING	
5. PROGRAM ELEMENT	6. CATEGORY CODE	7. PROJECT NUMBER	8. PROJECT C	OJECT COST (\$000)	
1140494BB	171	79447		15,297	
Equipment	Procuring	FY Appro	priated	Cost	
<u>Nomenclature</u>	<u>Appropriation</u>	on or Requ	<u>iested</u>	<u>(\$000)</u>	
Collateral Equip	ment O&M, D-W	7 202	0	3,920	
C4I Equipment	O&M, D-W	7 202	0	273	
C4I Equipment	PROC, D-V	V 202	0	560	

US Army Special Operations Command Telephone: (910) 432-1296

1. COMPONENT USSOCOM	FY 2019 MILITARY CONSTRUCTION PROJECT DATA		2. DATE FEB 2018	REPORT CONTROL SYMBOL DD-A&T(A)1610
3. INSTALLATION AND LOC	CATION	4. PROJECT TITLE:		
FORT CARSON, CO	LORADO	SOF MOUNTAINEERING FACILITY		
5. PROGRAM ELEMENT	6. CATEGORY CODE	7. PROJECT NUMBER	8. PROJECT CO	OST (\$000)
1140494BB	171	81899		9,000

ITEM	U/M	QUANTITY	UNIT COST	COST (\$000)
PRIMARY FACILITIES				6,449
MOUNTAINEERING TRAINING FACILITY (CC 17120) (18,000 SF)	SM	1,672	3,145	(5,258)
SPECIAL FOUNDATIONS	LS			(446)
BUILDING INFORMATION SYSTEMS	LS			(645)
SUSTAINABILITY AND ENERGY FEATURES	LS			(100)
SUPPORTING FACILITIES				1,661
UTILITIES	LS			(124)
ROADS, SIDEWALKS AND PARKING	LS			(300)
SITE IMPROVEMENTS	LS			(1,146)
AT/FP/PHYSICAL SECURITY MEASURES	LS			(91)
ESTIMATED CONTRACT COST				8,110
CONTINGENCY (5%)				405
SUBTOTAL				8,515
SUPERVISION, INSPECTION AND OVERHEAD (5.7%)				485
SUBTOTAL				9,000
TOTAL REQUEST				9,000
TOTAL REQUEST (ROUNDED)				9,000
EQUIPMENT FROM OTHER APPROPRIATIONS				(1,452)

10. DESCRIPTION OF PROPOSED CONSTRUCTION: Construct a single story SOF mountaineering training facility. The project includes space for classroom, administrative, operations, equipment and supply storage, organizational storage, deployment bay, and latrines. Construction will consist of deep pile foundations, elevated slab, steel tube columns, load bearing concrete masonry unit walls and a standing seam metal roof. Built-in building systems will include fire detection and suppression, energy management control, telephone, unclassified and classified communications networks, cable TV, protected distribution system, and infrastructure for electronic access control systems (intrusion detection system, closed circuit surveillance, and electronic access control). Project includes the installation of electronic security system equipment (equipment is funded by other appropriations). Supporting facilities include site preparation, utilities (electrical, water, gas, sanitary sewer, and information systems distribution), lighting, vehicle parking, access drives and road, curb and gutter, sidewalks, storm drainage, landscaping, and other site improvements. Department of Defense principles for high performance and sustainable building requirements will be included in the design and construction of the project in accordance with federal laws and Executive Orders. Low Impact Development features will be included in the design and construction of this project as appropriate. Access for persons with disabilities will be provided. Services for Comprehensive Interior Design, and design of electronic security and audio visual systems are included.

1. COMPONENT USSOCOM	FY 2019 MILITARY CONSTRUCTION PROJECT DATA (Continuation)		2. DATE FEB 2018	REPORT CONTROL SYMBOL DD-A&T(A)1610	
3. INSTALLATION AND LO	CATION	4. PROJECT TITLE:			
FORT CARSON, CO	LORADO	SOF MOUNTAINEERING FACILITY			
5. PROGRAM ELEMENT	6. CATEGORY CODE	7. PROJECT NUMBER	8. PROJECT C	OST (\$000)	
1140494BB	171	81899		9,000	

ADEQUATE: 0 SM 11. REQUIREMENT: 1,672 SM (18,000 SF) **SUBSTANDARD:** 348 SM (3,745 SF) PROJECT: Construct a mountaineering training facility for 10th Special Forces Group (Airborne) (10<sup>th</sup> SFG(A)) at Fort Carson, Colorado. (Current Mission)

REQUIREMENT: Provide facilities for the 10<sup>th</sup> SFG(A) to support advanced mountaineering skills training for soldiers. The advanced skills training incorporates the latest training and protocols on increasing combat performance by preparing Special Operations Soldiers to withstand the physical demands of mountainous terrain and elevation similar to battlefield conditions.

CURRENT SITUATION: Mission essential training is being conducted in a substandard and temporary building undersized for the operator trainee load. No facilities are available on Fort Carson to meet the training requirements that include safe transition from classroom to the mountainous terrain.

<u>IMPACT IF NOT PROVIDED:</u> The number of annually scheduled courses will be limited by existing substandard facilities and will impact the quality of training. Significant operations and maintenance expenditures will continue to be required to maintain buildings' habitable condition.

ADDITIONAL: Alternative methods of meeting this requirement have been explored during project development and this project is the only feasible option. This project shall be designed and constructed in accordance with the Unified Facilities Criteria, DOD Building Code (General Building Requirements); Installation Architectural Compatibility Plan; other applicable DOD and Army Regulations; and applicable U.S Federal Environmental Laws and Regulations. This project will provide anti-terrorism/force protection (AT/FP) features and comply with AT/FP regulations and physical security mitigation in accordance with Department of Defense (DOD) Minimum Anti-Terrorism Standards for Buildings. The project site flood vulnerability determination has been accomplished by the installation and will be part of the project planning process; project site is located above the 100-year flood plain.

JOINT USE CERTIFICATION: N/A. USSOCOM budgets only for those facilities specifically for SOF use. Common support facilities are budgeted by the military departments. Reference Title 10, Section 165.

### 12. SUPPLEMENTAL DATA:

A. Estimated Execution Data:

(	) Acquisition Strategy:	Design Bid Bu	uild

(2) Design Data:

(a) Design or Request for Proposal (RFP) Started:	Mar/2015
(b) Percent of Design Completed as of Jan 2018:	35%
(c) Design or RFP Complete:	Aug/2018
(d) Total Design Cost (\$000):	680
(e) Energy Study and/or Life Cycle Analysis performed:	Yes
(f) Basis of design standard or definitive?	No
(3) Construction Data:	

(a) Contract Award:	Mar/2019
(b) Construction Start:	Jun/2019
(c) Construction Complete:	Dec/2020

B. Equipment Associated With This Project Which Will be Provided From Other Appropriations:

1. COMPONENT USSOCOM	FY 2019 MILITARY CO PROJECT DATA (C		2. DATE FEB 2018	REPORT CONTROL SYMBOL DD-A&T(A)1610	
3. INSTALLATION AND LOG	CATION	4. PROJECT TITLE:			
FORT CARSON, CO	LORADO	SOF MOUNTAINEERING FACILITY			
5. PROGRAM ELEMENT	6. CATEGORY CODE	7. PROJECT NUMBER	8. PROJECT C	OST (\$000)	
1140494BB	171	81899		9,000	
Equipment	Procuring	g FY Appr	opriated	Cost	
<u>Nomenclature</u>	<u>Appropriati</u>	or Requ	<u>uested</u>	<u>(\$000)</u>	
Collateral Equip	oment O&M, D-V	W 202	20	862	
C4I Equipment	O&M, D-	W 202	20	194	
C4I Equipment	PROC, D-	W 202	20	396	

US Army Special Operations Command Telephone: (910) 432-1296

1. COMPONE		FY	7 2019 M	<b>11LITAI</b>	RY CON	STRUC	TION P	ROGRA	AM	2. DATE FEB 20	)18
3. INSTALLA	TION AND LO	CATION		4. C	OMMAND					5. AREA CO	NSTRUCTION
FORT C	FORT CAMPBELL. KENTUCKY U.S. ARMY SPECIAL OPERATIONS						.97				
6. PERSONNE	EL	(1)	) PERMANE	NT	(2)	STUDENT	ΓS	(3	3) SUPPORT	ED	(4) TOTAL
		OFFICER	ENLISTED	CIVILIAN	OFFICER	ENLISTED	CIVILIAN	OFFICER	ENLISTED	CIVILIAN	(1) TOTAL
a. AS OF SEP	17	629	2,556	181	0	0	0	0	0	0	3,366
b. END FY 23	3	770	3,171	187	0	0	0	0	0	0	4,128
7. INVENTOR	RY DATA (\$000	0)							1		
a. TOTAL A	ACREAGE										104,553
b. INVENT	ORY TOTAL A	AS OF SEP 1	7								346,012
c. AUTHOR	RIZATION NO	Γ YET IN IN	VENTORY (	FY15-18)							30,553
d. AUTHOF	RIZATION REC	QUESTED IN	THIS PROC	GRAM (FY19	9)						19,664
e. AUTHOR	RIZATION INC	LUDED IN I	FOLLOWING	G PROGRAM	1 (FY20)						0
f. PLANNE	D IN NEXT TH	IREE PROGI	RAM YEARS	S (FY21-23)							93,109
g. REMAIN	ING DEFICIEN	NCY									0
h. GRAND	TOTAL										489,338
8. PROJECTS	REQUESTED	IN THIS PRO									
(1) CODE		(2)	a. CA PROJECT T	TEGORY TILE			(3) SCOPE		b. COST (\$000)	c. DES	(2) COMPLETE
179	SOF AIR/O	GROUND			BAN LIVE	E 1 EA	( )		9,091	02/17	09/18
141	SOF LOGI FACILITY		JPPORT O	PERATIO	NS	1,147	SM (12,3	46 SF)	5,435	06/16	09/18
179	SOF MUL FACILITY	TI-USE H	ELICOPT	ER TRAIN	IING	1 EA			5,138	06/16	09/18
9. FUTURE PE	l .										
CATEGORY CODE				PRO.	JECT TITLE				SCOP	E	COST (\$000)
a. Included in None	Following Prog	ram (FY20)									· · · /
140		ERATION	IS FACILI						43 SM (8,0		3,467
140 141			AND BAT ADQUAR		HEADQUA	ARTERS			30 SM (38 00 SM (53		16,840 23,515
214					TENANCE	FACILI	ГҮ		00 SM (33 00 SM (28		12,178
173	SOF HE	AVY DRO	OP RIGGI	NG FACIL	ITY			2,50	00 SM (27	,000SF)	11,881
171 171					NING CEN Y FACILIT				00 SM (20 00 SM (22		15,327 9,901
1/1	SUF AD	V ANCED	, SVILLS (	COMPAN	1 FACILII	1		2,00	JU SIVI (22	,0003F)	9,901
c. RPM Backle 10. MISSION		FUNCTION	J.S								
				vision (Aiı	Assault), r	najor con	nbat and co	mbat supp	ort forces	, special ope	erations forces,
reserve com	reserve component training, and other tenant and satellite activities and units. Special Operations Forces: organize, train, equip, and										

support and training of the 101° Airborne Division (Air Assault), major combat and combat support forces, special operations forces, reserve component training, and other tenant and satellite activities and units. Special Operations Forces: organize, train, equip, and validate readiness of special operations forces for world-wide deployment in support of combatant commanders

# 11. OUTSTANDING POLLUTION AND SAFETY DEFICIENCIES

N/A

1. COMPONENT USSOCOM	FY 2019 MILITARY CONSTRUCTION PROJECT DATA		2. DATE FEB 2018	REPORT CONTROL SYMBOL DD-A&T(A)1610
3. INSTALLATION AND LOG FORT CAMPBELL, 1		4. PROJECT TITLE: SOF AIR/GROUND INTEGRATION URBAN LIV FIRE RANGE		
5. PROGRAM ELEMENT 1140494BB	6. CATEGORY CODE 179	7. PROJECT NUMBER 67039		OST (\$000) 9,091

ITEM	U/M	QUANTITY	UNIT COST	COST (\$000)
PRIMARY FACILITIES				8,192
AIR/GROUND URBAN LIVE FIRE RANGE (CC17997)	EA	1	8,066,000	(8,066)
SUPPORTING FACILITIES				125
UTILITIES	LS			(50)
ROADS, SIDEWALKS AND PARKING	LS			(35)
SITE IMPROVEMENTS	LS			(40)
ESTIMATED CONTRACT COST				8,191
CONTINGENCY (5%)				410
SUBTOTAL				8,601
SUPERVISION, INSPECTION AND OVERHEAD (5.7%)				490
TOTAL REQUEST				9,091
TOTAL REQUEST (ROUNDED)				9,091
EQUIPMENT FROM OTHER APPROPRIATIONS				(1,209)

10. DESCRIPTION OF PROPOSED CONSTRUCTION: Construct a range for integrated air and ground assault, maneuver, and live fire operations supporting realistic training objectives. Construction consists of concrete foundations and floor slabs, masonry walls with flat and sloped roof types. Supporting facilities include all related site-work and utilities (electrical, water, gas, sanitary sewer, and information systems distribution), security fencing, privately owned vehicle parking, access drives, roads, curb and gutter, sidewalks, storm drainage and treatment structures, signage, landscaping, and other site improvements.

11. REQUIREMENT: 1 EA

ADEQUATE: None

**SUBSTANDARD:** None

<u>PROJECT:</u> Construct an Air-Ground Integration Urban Live Fire Range.

<u>REQUIREMENT:</u> The majority of direct action missions in ongoing contingency operations are expected to occur in built environments including urban areas, villages, small towns, farm houses, etc. Ground forces and air assets are required to conduct coordinated operations in and around urban environments and engage enemy forces within those environments, often at extremely close distances.

<u>CURRENT SITUATION</u>: No training facility exists that permits air and ground units to train as they fight conducting transport, air assault, live fire, and maneuver in an urban environment while engaging targets at danger close distances.

<u>IMPACT IF NOT PROVIDED:</u> Units will not have exposure to the technical requirements associated with integrating air and ground forces in a consolidated effort against enemy forces in an urban environment at danger close distances prior to executing in combat.

<u>ADDITIONAL</u>: Alternative methods of meeting this requirement have been explored during project development and this project is the only feasible option. This project shall be designed and constructed in accordance with Unified Facilities Criteria, DOD Building Code (General Building Requirements); Installation Architectural Compatibility Plan; other applicable DOD and Army Regulations; and applicable U.S Federal Environmental Laws and Regulations. This project will provide anti-terrorism/force protection

1. COMPONENT USSOCOM	FY 2019 MILITARY CO PROJECT DATA (C		2. DATE FEB 2018	REPORT CONTROL SYMBOL DD-A&T(A)1610	
3. INSTALLATION AND LOG	CATION	4. PROJECT TITLE:	ITLE:		
FORT CAMPBELL, KENTUCKY		SOF AIR/GROUND INTEGRATION URBAN LIVE FIRE RANGE			
5. PROGRAM ELEMENT	6. CATEGORY CODE	7. PROJECT NUMBER	8. PROJECT CO	OST (\$000)	
1140494BB	179	67039		9,091	

(AT/FP) features and comply with AT/FP regulations and physical security mitigation in accordance with Department of Defense (DOD) Minimum Anti-Terrorism Standards for Buildings. The project site flood vulnerability determination has been accomplished by the installation and will be part of the project planning process. A portion of the project site is located in the 100-year flood plain; however, no significant facility damage is expected from a 100-year flood event.

<u>JOINT USE CERTIFICATION:</u> N/A. USSOCOM budgets only for those facilities specifically for SOF use. Common support facilities are budgeted by the military departments. Reference Title 10, Section 165.

### 12. SUPPLEMENTAL DATA:

A. Estimated Execution Data:

(1) Acquisition Strategy: Design Bid Build

(2) Design Data:

(a) Design or Request for Proposal (RFP) Started:Feb/2017(b) Percent of Design Completed as of Jan 2018:35%(c) Design or RFP Complete:Sep/2018(d) Total Design Cost (\$000):930(e) Energy Study and/or Life Cycle Analysis performed:Yes(f) Basis of design standard or definitive?No

(3) Construction Data:

(a) Contract Award:Mar/2019(b) Construction Start:Jun/2019(c) Construction Complete:Jun/2021

B. Equipment Associated With This Project Which Will be Provided From Other Appropriations:

1 1	3		11 1
Equipment	Procuring	FY Appropriated	Cost
<u>Nomenclature</u>	<b>Appropriation</b>	or Requested	<u>(\$000)</u>
Collateral Equipment	O&M, D-W	2020	721
C4I Equipment	O&M, D-W	2020	162
C4I Equipment	PROC, D-W	2020	326

US Army Special Operations Command

Telephone: (910) 432-1296

1. COMPONENT USSOCOM	FY 2019 MILITARY CONSTRUCTION PROJECT DATA		2. DATE FEB 2018		REPORT CONTROL SYMBOL DD-A&T(A)1610
3. INSTALLATION AND LOCATION FORT CAMPBELL, KENTUCKY		4. PROJECT TITLE: SOF LOGISTICS SUPPORT OPERATIONS FACILITY			ERATIONS
5. PROGRAM ELEMENT 1140494BB	6. CATEGORY CODE 141	7. PROJECT NU 6681		8. PROJECT (	COST (\$000) 5,435

ITEM	U/M	QUANTITY	UNIT COST	COST (\$000)
PRIMARY FACILITIES				3,504
LOGISTICS SUPPORT OPERATIONS FAC (CC14185) (12,346 SF)	SM	1,147	2,915	(3,344)
BUILDING INFORMATION SYSTEMS	LS			(100)
SUSTAINABILITY AND ENERGY FEATURES	LS			(60)
SUPPORTING FACILITIES				1,223
UTILITIES	LS			(510)
ROADS, SIDEWALKS AND PARKING	LS			(400)
SITE IMPROVEMENTS	LS			(300)
AT/FP/PHYSICAL SECURITY MEASURES	LS			(13)
ESTIMATED CONTRACT COST				4,727
CONTINGENCY (5%)				236
SUBTOTAL				4,963
SUPERVISION, INSPECTION AND OVERHEAD (5.7%)				283
SUBTOTAL				5,246
DESIGN/BUILD - DESIGN COST (4%)				189
TOTAL REQUEST				5,435
TOTAL REQUEST (ROUNDED)				5,435
EQUIPMENT FROM OTHER APPROPRIATIONS				(807)

10. DESCRIPTION OF PROPOSED CONSTRUCTION: Construct a medical support operations center to include administrative space for medical personnel, soldier screening, training, and supply area. Facility will include fire detection and suppression and access control systems. Construction consists of a concrete foundation and floor slab, steel frame structure and a standing seam metal roof. Supporting facilities will include all utilities, privately owned vehicle parking, walks, curbs and gutters, storm drainage and other site improvements. Access for handicapped persons will be provided. Department of Defense principles for high performance and sustainable building requirements will be included in the design and construction of the project in accordance with federal laws and Executive Orders. Low Impact Development features will be included in the design and construction of this project as appropriate.

11. REQUIREMENT: 1,147 SM(12,346 SF) ADEQUATE: 0 SM SUBSTANDARD: 790 SM(8,500 SF)

PROJECT: Provide a SOF Logistics Support Operations Facility for the 160th Special Operations Aviation Regiment.

<u>REQUIREMENT:</u> This project provides a medical support operations center for Headquarter and Headquarters Company (HHC), 1st Battalion, and 2nd Battalion, 160th SOAR as well as the Special Operations Aviation Training Battalion at Fort Campbell. Unit's organic medical staff and facilities help the unit facilitate recurring personnel readiness functions that help sustain the 160th's ongoing readiness Posture for the National Command Authorities' requirements for limited or no notice deployment criteria.

1. COMPONENT USSOCOM	FY 2019 MILITARY CONSTRUCTION PROJECT DATA (Continuation)		2. DATE FEB 2	018	REPORT CONTROL SYMBOL DD-A&T(A)1610
3. INSTALLATION AND LOC	4. PROJECT TITLE:				
FORT CAMPBELL, KENTUCKY		SOF LOGISTICS SUPPORT OPERATIONS FACILITY			
5. PROGRAM ELEMENT	6. CATEGORY CODE	7. PROJECT NUM	/IBER	8. PROJECT (	COST (\$000)
1140494BB	141	66813			5,435

During a June 2015 Installation Planning Board Review meeting, installation staff acknowledged the garrison is unable to sustain this recurring readiness requirement. This requirement was part of the HHC company operations original facility program and is a supplemental facility to the existing building. The facility will improve the unit's ability to sustain medical readiness and personnel deployment criteria. The 160th SOAR conducts air operations in any operational environment across the spectrum of conflict and organizes, trains, validates, sustains, and employs assigned aviation resources for missions.

<u>CURRENT SITUATION:</u> The existing facility is located in a converted administrative building and is one of the busiest medical support centers on the Installation. Currently there is not enough space for efficient soldier flow. Some offices are in cubicles and do not provide HIPAA required sound privacy. Current facility is located along the flight line; the real estate and facility function are not compatible with flight operations or aviation specific functions. This facility's use is not compatible with flight operations and therefore should not be located along the flight line. Space to store medicine in critical climate controlled storage is inadequate; supplies are currently dispersed in several places with some in an unconditioned prefabricated metal building behind the facility. The Readiness Area does not allow for proper segregation of medication preparation, such as critical vaccines, posing a safety hazard to patients.

<u>IMPACT IF NOT PROVIDED:</u> The staff will continue to operate in inadequate facilities under less than optimal conditions resulting in reduced capacity to sustain the ongoing readiness posture of the Regiment. In addition, real estate along the flight line is needed for redevelopment for flight operations or aviation specific functions and continuing to utilize this facility along the flight line further diminishes opportunities to develop and improve other aspects of readiness and deployment capabilities.

ADDITIONAL: Alternative methods of meeting this requirement have been explored during project development and this project is the only feasible option. This project shall be designed and constructed in accordance with the Unified Facilities Criteria, DOD Building Code (General Building Requirements); Installation Architectural Compatibility Plan; other applicable DOD and Army Regulations; and applicable U.S Federal Environmental Laws and Regulations. This project will provide anti-terrorism/force protection (AT/FP) features and comply with AT/FP regulations and physical security mitigation in accordance with Department of Defense (DOD) Minimum Anti-Terrorism Standards for Buildings. The project site flood vulnerability determination has been accomplished by the installation and will be part of the project planning process; project site is located above the 100-year flood plain.

<u>JOINT USE CERTIFICATION:</u> N/A. USSOCOM budgets only for those facilities specifically for SOF use. Common support facilities are budgeted by the military departments. Reference Title 10, Section 165.

#### 12. SUPPLEMENTAL DATA:

A. Estimated Execution Data:

(1) Acquisition Strategy:

(2) Design Data:	
(a) Design or Request for Proposal (RFP) Started:	Jun/2016
(b) Percent of Design Completed as of January 2018:	15%
(c) Design or RFP Complete:	Sep/2018
(d) Total Design Cost (\$000):	550
(e) Energy Study and/or Life Cycle Analysis performed:	Yes
(f) Basis of design standard or definitive?	Yes

(3)Construction Data:

Design Build

1. COMPONENT USSOCOM	FY 2019 MILITARY CONSTRUCTION PROJECT DATA (Continuation)		2. DATE FEB 2018		REPORT CONTROL SYMBOL DD-A&T(A)1610
3. INSTALLATION AND LOCATION		4. PROJECT TITLE:			
FORT CAMPBELL, KENTUCKY		SOF LOGISTICS SUPPORT OPERATIONS FACILITY			ERATIONS
5. PROGRAM ELEMENT	6. CATEGORY CODE	7. PROJECT NUM	/IBER	8. PROJECT O	COST (\$000)
1140494BB	141	66813	}		5,435
/ \ ~ .	-	·			(0.010

(a) Contract Award:

Mar/2019

(b) Construction Start:

Sep/2019

(c) Construction Complete:

Sep/2020

B. Equipment Associated With This Project Which Will be Provided From Other Appropriations:

Equipment	Procuring	FY Appropriated	Cost
<u>Nomenclature</u>	<u>Appropriation</u>	or Requested	<u>(\$000)</u>
Collateral Equipment	O&M, D-W	2020	439
C4I Equipment	O&M, D-W	2020	118
C4I Equipment	PROC, D-W	2020	250

US Army Special Operations Command

Telephone: (910) 432-1296

1. COMPONENT USSOCOM	FY 2019 MILITARY CONSTRUCTION PROJECT DATA		2. DATE FEB 2018		REPORT CONTROL SYMBOL DD-A&T(A)1610
3. INSTALLATION AND LOCATION 4. PROJECT TIT			LE:		
FORT CAMPBELL, KENTUCKY		SOF MULTI-USE HELICOPTER TRAINING FACILITY			
5. PROGRAM ELEMENT	6. CATEGORY CODE	7. PROJECT NU	MBER 8	3. PROJEC	T COST (\$000)
1140494BB	179	87438	8		5,138

ITEM	U/M	QUANTITY	UNIT COST	COST (\$000)
PRIMARY FACILITIES				4,099
MULTI-USE HELICOPTER TRNG FAC (CC17983)	EA	1		(3,540)
RANGE SUPPORT FACILITY (CC17123) (1,840 SF)	SM	171	3,184	(544)
SUSTAINABILITY AND ENERGY FEATURES	LS			(15)
SUPPORTING FACILITIES				530
UTILITIES	LS			(375)
ROADS, SIDEWALKS AND PARKING	LS			(5)
SITE IMPROVEMENTS	LS			(150)
ESTIMATED CONTRACT COST				4,629
CONTINGENCY (5%)				232
SUBTOTAL				4,861
SUPERVISION, INSPECTION AND OVERHEAD (5.7%)				277
TOTAL REQUEST				5,138
TOTAL REQUEST (ROUNDED)				5,138
EQUIPMENT FROM OTHER APPROPRIATIONS				(750)

10. DESCRIPTION OF PROPOSED CONSTRUCTION: Construct a Multi-Use Helicopter Training Facility (MUHT). Primary facilities include the MUHT tower and landing deck, elevated platforms, courtyard trainer, storage building and range vault latrine. Construction will consist of concrete foundations, grade slabs, steel tube columns and flat concrete roofs with parapet wall. Supporting facilities include electric service, storm drainage, and other site improvements. Department of Defense principles for high performance and sustainable building requirements will be included in the design and construction of the project in accordance with federal laws and Executive Orders. Low Impact Development features will be included in the design and construction of this project as appropriate.

11. REQUIREMENT: 1 EA ADEQUATE: None SUBSTANDARD: None PROJECT: Construct an MUHT Facility at Fort Campbell, KY.

REQUIREMENT: The MUHT is a Mission Essential Task List (METL) focused training platform for Special Operations to allow the 160th Special Operations Aviation Regiment (Airborne) air crews to train realistically on basic and advanced helicopter skills required to ensure proficiency on METL tasks. Flight Deck Landing Pattern or painting lines on pavement does not facilitate realistic conditions that the 160th SOAR air crews require to conduct multi-phase approach rehearsals on denied ships or terrain, tasks critical to the unit METL. The MUHT will facilitate safer and realistic training on basic and advanced proficiencies for personnel prior to operating in unforgiving overwater or high building environments as part of a full mission profile event. The elevated platform is critical to providing realistic conditions needed to develop individual and crew proficiencies in Maritime Interdiction Operations, Visit Board Search and Seizure, and Underway Vessel takedown rehearsal ship assaults. It is not intended to facilitate helicopter

	2. DATE FEB 20	)18	REPORT CONTROL SYMBOL DD-A&T(A)1610				
3. INSTALLATION AND LOCATION			4. PROJECT TITLE:				
FORT CAMPBELL, KENTUCKY			SOF MULTI-USE HELICOPTER TRAINING FACILITY				
6. CATEGORY CODE 179			8. PROJEC	CT COST (\$000) 5,138			
	PROJECT DATA (Continuation L., KENTUCKY  6. CATEGORY CODE	L, KENTUCKY SOF MUL' FACILITY  6. CATEGORY CODE 7. PROJECT NU	PROJECT DATA (Continuation)  FEB 20  LOCATION  4. PROJECT TITLE:  SOF MULTI-USE HI FACILITY  6. CATEGORY CODE  7. PROJECT NUMBER	PROJECT DATA (Continuation)  LOCATION  4. PROJECT TITLE:  SOF MULTI-USE HELICOP'S FACILITY  6. CATEGORY CODE  7. PROJECT NUMBER  8. PROJECT	PROJECT DATA (Continuation)  FEB 2018  SYMBOL DD-A&T(A)1610  4. PROJECT TITLE:  SOF MULTI-USE HELICOPTER TRAINING FACILITY  6. CATEGORY CODE  7. PROJECT NUMBER  8. PROJECT COST (\$000)		

training on approaches and landings on a friendly ship or to maintain pilot currencies. As a proximate land-based training platform on Fort Campbell the project will reduce costs of TDY, flying hours, safety boats, and Search and Rescue Aircraft and will provide a stable iterative training platform for new crews and operators and will incorporate lessons learned from war.

<u>CURRENT SITUATION:</u> The aging Special Helicopter Operations Complex (SHOC) training facility being used extensively to train basic and advanced skills on helicopter infiltration and exfiltration techniques does not provide a rooftop / sea vessel configuration for follow-on non-kinetic direct action training by ground customers. Most of the SHOC's current training objectives are constructed of reused shipping containers not constructed to handle helicopter weight and rotor wash with only partial landing skid touches possible. Training for the tower and deck landing objectives are only by real life scenarios on actual buildings and ships at sea, where all training accidents to date have occurred. The ability to train prior to the real life scenarios will reduce training injuries.

<u>IMPACT IF NOT PROVIDED</u>: The regiment will continue to operate in an unforgiving overwater or high building environment without full training in a realistic setting. Pilot operational readiness will be untested in these scenarios prior to the mission and could result in equipment loss and lost time accidents. The regiment will continue to assemble and craft training exercise structures using shipping containers and other non-permanent materials unsound for realistic landing exercises. Travel to the urban / sea areas required for rooftop and overwater training will continue to incur costs.

ADDITIONAL: Alternative methods of meeting this requirement have been explored during project development and this project is the only feasible option. This project shall be designed and constructed in accordance with the Unified Facilities Criteria, DOD Building Code (General Building Requirements); Installation Architectural Compatibility Plan; other applicable DOD and Army Regulations and UFCs; and applicable U.S Federal Environmental Laws and Regulations. This project will provide antiterrorism/force protection (AT/FP) features and comply with AT/FP regulations and physical security mitigation in accordance with Department of Defense (DOD) Minimum Anti-Terrorism Standards for Buildings. The project site flood vulnerability determination has been accomplished by the installation and will be part of the project planning process; project site is located above the 100-year flood plain. JOINT USE CERTIFICATION: N/A. USSOCOM budgets only for those facilities specifically for SOF use. Common support facilities are budgeted by the military departments. Reference Title 10, Section 165.

#### 12. SUPPLEMENTAL DATA:

A. Estimated Execution Data:

(1) Acquisition Strategy: Design Bid Build

(2) Design Data:

(a) Design or Request for Proposal (RFP) Started:Jun/2016(b) Percent of Design Completed as of Jan 2018:35%(c) Design or RFP Complete:Sep/2018(d) Total Design Cost (\$000):930(e) Energy Study and/or Life Cycle Analysis performed:Yes(f) Basis of design standard or definitive?No

(3) Construction Data:

(a) Contract Award: Mar/2019

1. COMPONENT USSOCOM	F	FY 2019 MILITARY CONSTRUCTION PROJECT DATA (Continuation)			018	REPORT CONTROL SYMBOL DD-A&T(A)1610	
3. INSTALLATION AND LOCATION FORT CAMPBELL, KENTUCKY			4. PROJECT TITLE: SOF MULTI-USE HELICOPTER TRAINING				
5. PROGRAM ELEME	NT	6. CATEGORY CODE	7. PROJECT NU		8. PROJEC	CT COST (\$000)	
1140494BB		179	87438 5,138				
(b) Cons	truction	on Start:				Jun/2019	

(c) Construction Complete:

Mar/2021

B. Equipment Associated With This Project Which Will be Provided From Other Appropriations:

Equipment	Procuring	FY Appropriated	Cost
Nomenclature	<b>Appropriation</b>	or Requested	<u>(\$000)</u>
Collateral Equipment	O&M, D-W	2020	402
C4I Equipment	O&M, D-W	2020	98
C4I Equipment	PROC, D-W	2020	250

US Army Special Operations Command Telephone: (910) 432-1296

1. COMPONENT USSOCOM	F	Y 2019 I	MILITA	RY CO	NSTRUC	CTION I	PROGR	AM	2. DATE FEB 2018	
3. INSTALLATION AND LO	CATION	4	I. COMMAN	D					5. AREA CON	
FORT BRAGG, NO	С		JOINT S	PECIAL	OPERA	TIONS (	COMMA	ND	COST INDE	.87
6. PERSONNEL	(1	) PERMANE	======================================	<del>                                     </del>	2) STUDENT	re	(3	S) SUPPORT	FD	
0. FERSONNEL	OFFICER	ENLISTED	CIVILIAN	OFFICER	ENLISTED	CIVILIAN	OFFICER	ENLISTED	CIVILIAN	(4) TOTAL
a. AS OF SEP 17	326	723	649	0	0	0	0	0	0	1,698
b. END FY 23	326	723	649	0	0	0	0	0	0	1,698
7. INVENTORY DATA (\$000	))									
a. TOTAL ACREAGE										399
b. INVENTORY TOTAL A	S OF SEP 1	.7								303,018
c. AUTHORIZATION NOT	Γ YET IN IN	IVENTORY	(FY15-18)							87,400
d. AUTHORIZATION REQ	QUESTED II	N THIS PRO	GRAM (FY19	9)						12,109
e. AUTHORIZATION INC	LUDED IN	FOLLOWIN	G PROGRAN	И (FY20)						16,475
f. PLANNED IN NEXT TH	IREE PROG	RAM YEAR	S (FY21-23)					94,797		
g. REMAINING DEFICIEN	NCY									95,800
h. GRAND TOTAL								609,599		
8. PROJECTS REQUESTED I	IN THIS PR							1		
(1) CODE	(2	a. CA 2) PROJECT	ATEGORY TITLE			(3) SCOP		b. COST (\$000)	c. DES	IGN STATUS (2) COMPLETE
178 SOF REPL				TOWER	1,2	10 SM (13,0		12,109	03/17	06/18
9. FUTURE PROJECTS	arcz III	III (III , © 22	<u> </u>	710 2		10 52.2 (-1 ,	,00 51 /	12,107	03,11	00,10
CATEGORY CODE			PRO	JECT TITLE	E			SCOPE		COST (\$000)
a. Included in Following Progr			_							
		ONS FACI		, DDIC				(7,000 SF		3,475
144 SOF O	PERAIR	JNS SUPP	PORT BUII	LDING			2,800 Sr	M (30,100	SF)	12,908
b. Planned Next Three Years (	(FY21-23)									
		ONS FACI						M (50,000	,	39,621
			NG DOG F					M (12,000		9,658
	_		COMBAT					M (32,000		7,033
			MENT FOI	R RANGE	, 19C			M (30,000		6,948
		OM ADDI						(10,500 S	,	4,458
		AINING FA						M (10,500		13,168
		MENT FAC ONS BUIL						М (30,000 М (10,000	,	8,911 5,000
c. RPM Backlog: N/A										

# 10. MISSION OR MAJOR FUNCTIONS

The Joint Special Operations Command is a joint headquarters designed to study special operations requirements and techniques; ensure operability and equipment standardization; plan and conduct special operations exercises and training; and develop joint special operations tactics. Fort Bragg Installation's mission is supporting and training of 18th Airborne Corps, major combat and combat support forces, special operations forces, reserve component training, and other tenant and satellite activities and units.

# 11. OUTSTANDING POLLUTION AND SAFETY DEFICIENCIES

N/A

1. COMPONENT USSOCOM	FY 2019 MILITARY CO PROJECT D		2. DATE FEB 2018	REPORT CONTROL SYMBOL DD-A&T(A)1610		
3. INSTALLATION AND LOC	4. PROJECT TITLE:					
FORT BRAGG, NOI	RTH CAROLINA	SOF REPLACE TRAINING MAZE & TOWER				
5. PROGRAM ELEMENT	6. CATEGORY CODE	7. PROJECT NUMBER	8. PROJECT COST (\$000)			
1140415BB	178	69251	1	12,109		

9. COST ESTIMATES	T	1	T	~~~
ITEM	U/M	QUANTITY	UNIT COST	COST (\$000)
PRIMARY FACILITIES				9,734
LIVE FIRE TOWER & MAZE (CC17879 )(13,000 SF)	SM	1,210	8,044	(9,734)
SUSTAINABILITY AND ENERGY FEATURES	LS			(0)
SUPPORTING FACILITIES				1,176
SPECIAL CONSTRUCTION FEATURES (EXHAUST SYSTEM)	LS			(436)
UTILITIES	LS			(350)
ROADS, SIDEWALKS AND PARKING	LS			(100)
AT/FP/PHYSICAL SECURITY MEASURES	LS			(290)
ESTIMATED CONTRACT COST				10,910
CONTINGENCY (5%)				546
SUBTOTAL				11,456
SUPERVISION, INSPECTION AND OVERHEAD (5.7%)				653
TOTAL REQUEST				12,109
TOTAL REQUEST (ROUNDED)				12,109
EQUIPMENT FROM OTHER APPROPRIATIONS				(183)

10. DESCRIPTION OF PROPOSED CONSTRUCTION: This project will construct a three story Live Fire Tower and a single story Live Fire Ballistic Training Maze, project includes a four story rigid steel frame, AR-500 steel plate, ballistic block and ballistic panel live-fire facility capable of up to 7.62mm rounds at high volume and a four story rigid steel frame with AR-500 steel plate, ballistic block and ballistic panel live-fire stair tower capable of up to 7.62mm rounds at high volume. Included are utilities, mechanical and architectural features, force protection, fire detection and dry-pipe suppression systems, communications, special training equipment areas, training space parking, and erosion control measures. Environmental ventilation for the project will be determined by an analysis conducted by the architect/engineer during the design phase. For planning purposes, the ventilation system is assumed to provide adequate protection for personnel using the facility. Air-conditioning, and sustainability and energy features are not required for this project. Project includes removal of existing training facility O19C3 and associated site work. The unit completed an extensive Facility Master Planning effort in January 2007 to address documented aggregate facility space deficit of 187,000 SF. This project will provide 13,000 SF of the 187,000 SF deficit.

11. REQUIREMENT: 1,210 SM (13,000 SF) ADEQUATE: 0 SM SUBSTANDARD: 1,210 SM (13,000 SF) PROJECT: Construct a three story training live-fire ballistic tower and a single story live-fire ballistic training maze capable of up to 7.62mm high volume.

<u>REQUIREMENT:</u> The project is required to provide adequate space for a unit assigned to the US Army Special Operations Command. The three story addition will provide live-fire capability for 7.62mm weapons and the single-story maze will also provide live-fire capability for up to 7.62mm weapons. The area will also provide training and storage space for the mission equipment and targets.

9. COST ESTIMATES

1. COMPONENT USSOCOM	FY 2019 MILITARY CO PROJECT DATA C		. DATE FEB 2018	REPORT CONTROL SYMBOL DD-A&T(A)1610		
3. INSTALLATION AND LOC FORT BRAGG, NOR		4. PROJECT TITLE: SOF REPLACE TRAINING MAZE & TOWER				
5. PROGRAM ELEMENT 1140415BB	6. CATEGORY CODE 178	7. PROJECT NUMBER 69251	8. PROJECT CO	OST (\$000) 12,109		

<u>CURRENT SITUATION:</u> The current space does not provide training space to accommodate assigned personnel and equipment or projected future assignments. Existing facilities were originally constructed in 1987 and have reached their life-cycle expectancy.

<u>IMPACT IF NOT PROVIDED:</u> The existing maze and tower are over 30 years old and are constructed of very high maintenance material (sand walls/plywood) that does not meet the standards required for high volume live-fire training. No space currently exists to provide the necessary requirements.

<u>ADDITIONAL</u>: Alternative methods of meeting this requirement have been explored during project development. This project is the only feasible option to satisfy the requirement. This project has been coordinated with the installation physical security plan, and all physical security measures are included. Storm water management Low Impact Development will be included in the project as appropriate. Sustainable principles will be integrated into the design, development, and construction of the project in accordance with Executive Order 13693 and other applicable laws and Executive Orders. This project does not construct facilities within the 100-year floodplain and therefore requires no flood mitigation measures to be incorporated.

<u>JOINT USE CERTIFICATION:</u> N/A. USSOCOM budgets only for those facilities specifically for SOF use. Common support facilities are budgeted by the military departments. Reference Title 10, Section 165.

# 12. SUPPLEMENTAL DATA:

A. Estimated Execution Strategy:

(1) Acquisition Strategy: Design-Bid-Build

(2) Design Data:

(a) Design or Request for Proposal (RFP) Started:
Mar/2017
(b) Percent of Design Completed as of Jan 2018:
35%
(c) Design or RFP Complete:
Jun/2018

(d) Total Design Cost (\$000):
\$1,035
(e) Energy Study and/or Life-Cycle Analysis Performed:
(f) Standard or definitive design used?

No

(3) Construction Data:

(a) Contract Award:Jan/2019(b) Construction Start Date:Mar/2019(c) Construction Complete:Mar/2020

B. Equipment Associated With This Project Which Will be Provided From Other Appropriations:

Equipment Procuring FY Appropriated Cost

Nomenclature Appropriation or Requested (\$000)

Collateral Equipment O&M, D-W 2020 183

Joint Special Operations Command

Telephone: (910) 243-0550

1. COMPONENT USSOCOM	FY	2019 N	<b>IILIT</b>	ARY CON	ISTRUC	TION P	ROGRA	AM	2. DATE FEB 2018	
3. INSTALLATION AND LO	CATION			4. COMMAN	D					NSTRUCTION
FORT BRAGG, NO	ORTH C	AROLIN	JA	US ARI COMM	MY SPEC	CIAL OF	PERATIO	ONS	COST IND	.87
6. PERSONNEL	` '	) PERMANE			2) STUDENT	1	`	3) SUPPORT	1	(4) TOTAL
	OFFICER	ENLISTED	CIVILIAN	N OFFICER	ENLISTED	CIVILIAN	OFFICER	ENLISTED	CIVILIAN	. ,
a. AS OF SEP 17	1,820	7,792	1,354	2,304	11,832	24	0	0	0	25,126
b. END FY 23	1,819	7,796	685	2,840	12,329	24	0	0	0	25,493
7. INVENTORY DATA (\$000	))							•		
a. TOTAL ACREAGE										162,029
b. INVENTORY TOTAL A	S OF SEP 17	7								941,974
c. AUTHORIZATION NOT	YET IN IN	VENTORY (	FY15-18)							283,074
d. AUTHORIZATION REQ	UESTED IN	THIS PROC	GRAM (FY	719)						20,257
e. AUTHORIZATION INCI	LUDED IN I	OLLOWING	G PROGR.	AM (FY20)						46,984
f. PLANNED IN NEXT TH	REE PROGI	RAM YEARS	S (FY21-2:	3)						89,018
g. REMAINING DEFICIEN	ICY							392,000		
h. GRAND TOTAL										1,973,307
8. PROJECTS REQUESTED I	N THIS PRO									
(1) CODE	(2)	a. CA PROJECT	TEGORY		ı	(3) SCOPE		b. COST (\$000)	c. DES	GIGN STATUS (2) COMPLETE
171 SOF SERE					2,22	0SM (23,8		20,257	01/17	09/18
LABORAT								- ,		
9. FUTURE PROJECTS										
CATEGORY CODE  a. Included in Following Progr	(EV20)		PR	OJECT TITLE				SCOPI	E	COST (\$000)
		JT AND SE	LECTIO	N TRAINING	G COMPLE	X		3.716 SN	M (40,000 SF	9,833
		DQUARTE		- ,				,	M (91,000 SF	
		RFORMAN	CE TRA	INING CENT	ER			3,716 SI	M (40,000 SF	7) 17,292
b. Planned Next Three Years (218 SOF TA		EOUIPMEN	IT MAIN	TENANCE F	CILITY			1.200 SI	M (12,920 SF	7,936
		N OPERATI			CILIT			,	(124,000 SF	
	ILITARY I	NTELLIGE	NCE BA	TTALION O	PS FACILI	ГΥ		6,225 SI	M (67,000 SF	11,271
		PPORT AC							M (35,000 SF	
		AND OPER. NT READI							M (16,900 SF	
	ENOVATE		NESS CI	ENTER					M (22,500 SF M (40,000 SF	
		SECURE (	OPERAT	IONS					(100,000 SF	
		POSE RAN							M (17,000 SF	
		AINTENAN							M (24,700 SF	
				TIONS FACI	LITY				SM (8,460 SF	,
		AND CON LLIGENCE							M (80,000 SF M (75,000 SF	
c. RPM Backlog: N/A										

# 10. MISSION OR MAJOR FUNCTIONS

Support and training of 18th Airborne Corps (Airborne), major combat and combat support forces, special operations forces, reserve component training, and other tenant and satellite activities and units. Special Operations Forces: organize, train, equip, and validate readiness of special operations forces for world-wide deployment in support of combatant commanders.

# 11. OUTSTANDING POLLUTION AND SAFETY DEFICIENCIES; N/A

1. COMPONENT USSOCOM	FY 2019 MILITARY C PROJECT I		2. DATE FEB 2018	REPORT CONTROL SYMBOL DD-A&T(A)1610		
3. INSTALLATION AND LO						
5. PROGRAM ELEMENT 1140494BB	6. CATEGORY CODE 171	7. PROJECT NUMBEI 80774		COST (\$000) 20,257		

9. COST ESTIMATES

ITEM	U/M	QUANTITY	UNIT COST	COST (\$000)
PRIMARY FACILITIES				13,304
LIMITED USE INSTRUCTION FACILITY(CC17138)(23,896 SF)	SM	2,220	3,290	(7,304)
PRISONER OF WAR TRAINING AREA (CC17949)	EA	1	5,570	(5,570)
BUILDING INFORMATION SYSTEMS	LS			(210)
SUSTAINABILITY AND ENERGY FEATURES	LS			(220)
SUPPORTING FACILITIES				4,313
UTILITIES				(2,680)
ROADS, SIDEWALKS AND PARKING	LS			(120)
SITE IMPROVEMENTS	LS			(1,213)
INFORMATION SYSTEMS				(115)
AT/FP/PHYSICAL SECURITY MEASURES	LS			(185)
ESTIMATED CONTRACT COST				17,617
CONTINGENCY (5%)				881
SUBTOTAL				18,498
SUPERVISION, INSPECTION AND OVERHEAD (5.7%)				1,054
SUBTOTAL				19,552
DESIGN/BUILD - DESIGN COST (4%)				705
TOTAL REQUEST				20,257
TOTAL REQUEST (ROUNDED)				20,257
EQUIPMENT FROM OTHER APPROPRIATIONS				(2,697)

10. DESCRIPTION OF PROPOSED CONSTRUCTION: Construct a limited use instruction facility, prisoner of war training area, and entry control point. Provide standby emergency electrical generator, fire alarm/mass notification, fire suppression system, telephone and advanced unclassified and classified communications networks, intercom system, closed circuit surveillance and electronic access control systems, integrated commercial intrusion detection system, cable TV, a protected distribution system, and connection to the energy management control system. Construction consists of a concrete foundation and floor slab with a metal frame and masonry structure. Department of Defense principles for high performance and sustainable building requirements will be included in the design and construction of the project in accordance with federal laws and Executive Orders. Low Impact Development features will be included in the design and construction of this project as appropriate. Supporting facilities include utilities (electrical, water, sanitary sewer, and information systems distribution), lighting, vehicle parking, access road, storm drainage, landscaping, area fencing and other site improvements. Supporting facilities are costlier due to long utility runs to the remote project site. Comprehensive interior design, electronic security systems, and audio visual services are included.

1. COMPONENT USSOCOM	FY 2019 MILITARY C PROJECT DATA (		2. DATE FEB 2018	REPORT CONTROL SYMBOL DD-A&T(A)1610		
3. INSTALLATION AND LO	OCATION					
FORT BRAGG, NOI	RTH CAROLINA	SOF SERE RESISTANCE TRAINING LABORATORY COMPLEX				
5. PROGRAM ELEMENT	6. CATEGORY CODE	7. PROJECT NUMBER	8. PROJECT (	COST (\$000)		
1140494BB	171	80774		20,257		

11. REQUIREMENT: 2,220 SM (23,896 SF) ADEQUATE: 0 SM SUBSTANDARD: 1,539 SM (16,565 SF) PROJECT: Construct a limited instruction facility and prisoner of war training area for the United States Army John F. Kennedy Special Warfare Center and School.

REQUIREMENT: This project is required to provide a Resistance Training Laboratory Complex for the Survive, Evade, Resist and Escape (SERE) course to meet the full spectrum of captivity field training including wartime, hostage detention and peacetime governmental detention per the Core Captivity Curriculum from the Joint Personnel Recovery Agency in support of 120 students and 72 Cadre. The new facility will enable SERE instructors to conduct at least 16 classes annually.

CURRENT SITUATION: Currently there are no facilities available for peacetime governmental detention training. Wartime training is conducted in a complex of temporary wooden structures built in 1986 and relocatable facilities altered to meet the training requirements that continue to rely heavily on sustainment funding.

IMPACT IF NOT PROVIDED: The SERE course will continue to occupy dilapidated and undersized facilities. The number and frequency of classes have increased such that the time between training events does not allow sufficient time to conduct required maintenance necessary to keep this outdated facility safe and operational. With the student load growth from 48 to 120 students per class, the current facility will continue to restrict the ability to incorporate a full spectrum of captivity field training environments. ADDITIONAL: Alternative methods of meeting this requirement have been explored during project development and this project is the only feasible option. This project shall be designed and constructed in accordance with the Unified Facilities Criteria, DOD Building Code (General Building Requirements); Installation Architectural Compatibility Plan; other applicable DOD and Army Regulations; and applicable U.S. Federal Environmental Laws and Regulations. This project will provide anti-terrorism/force protection (AT/FP) features and comply with AT/FP regulations and physical security mitigation in accordance with DOD Minimum Anti-Terrorism Standards for Buildings. The project site flood vulnerability determination has been accomplished by the installation and will be part of the project planning process; project site is located above the 100-year flood plain.

JOINT USE CERTIFICATION: N/A. USSOCOM budgets only for those facilities specifically for SOF use. Common support facilities are budgeted by the military departments. Reference Title 10, Section 165. 12. SUPPLEMENTAL DATA:

### A. Estimated Execution Data:

(1) Acquisition Strategy:	Design Build
(2) Design Data:	_
(a) Design or Request for Proposal (RFP) Started:	Jan/2017
(b) Percent of Design Completed as of Jan 2018:	15%
(c) Design or RFP Complete:	Sep/2018
(d) Total Design Cost (\$000):	1,230
(e) Energy Study and/or Life Cycle Analysis performed:	Yes
(f) Basis of design standard or definitive?	No
(3) Construction Data:	
(a) Contract Award:	Mar/2019
(b) Construction Start:	Sep/2019
(c) Construction Complete:	May/2021

1. COMPONENT USSOCOM	FY 2019 MILITARY CONSTRUCTION PROJECT DATA (Continuation)		2. DATE FEB 2018	REPORT CONTROL SYMBOL DD-A&T(A)1610
TOKT BRAGG, NORTH CAROLINA			SISTANCE TRAIN Y COMPLEX	NING
5. PROGRAM ELEMENT 1140494BB	6. CATEGORY CODE 171	7. PROJECT NUMBER 80774		COST (\$000) 20,257

B. Equipment Associated With this Project Which Will be Provided From Other Appropriations:

Equipment	Procuring	FY Appropriated	Cost
<u>Nomenclature</u>	<b>Appropriation</b>	or Requested	<u>(\$000)</u>
Collateral Equipment	O&M, D-W	2020	1,607
C4I Equipment	O&M, D-W	2020	362
C4I Equipment	O&M, D-W	2020	728

1. COMPONENT USSOCOM		FY 201	9 MIL	LITARY (	CONSTI	RUCTIO	N PRO	GRAM		2. DATE FEB 2018
3. INSTALLATION AND LOCATION  ALCOMMAND  ALCOMMAND  4. COMMAND  JOINT SPECIAL OPERATIONS COMMAND								5. AREA CONSTRUCTION COST INDEX		
DAM NECK A BEACH, VA										0.92
6. PERSONNEL	(1	) PERMANE	NT	(1	2) STUDENT	ΓS	(	3) SUPPORT	ΈD	
	OFFICER	ENLISTED	CIVILIAN	OFFICER	ENLISTED	CIVILIAN	OFFICER	ENLISTED	CIVILIAN	(4) TOTAL
a. AS OF SEP 17	171	1197	494	0	0	0	0	0	0	1862
b. END FY 23	170	1197	494	0	0	0	0	0	0	1861
			I	7. INVENTO	RY DATA (S	\$000)				
a. TOTAL ACREAGE	E									333
b. INVENTORY TOT	AL AS OF SEP 1	7								288,547
c. AUTHORIZATION	NOT YET IN IN	VENTORY (	FY15-18)							12,900
d. AUTHORIZATION REQUESTED IN THIS PROGRAM (FY19)								8,959		
e. AUTHORIZATION INCLUDED IN FOLLOWING PROGRAM (FY20)						11,618				
f. PLANNED IN NEXT THREE PROGRAM YEARS (FY21-23)								70,729		
g. REMAINING DEF	ICIENCY									0
h. GRAND TOTAL										392,753
8. PROJECTS REQUES	TED IN THIS PRO									
(1) CODE	(2)	a. CA PROJECT T	TEGORY TITLE			(3) SCOPE		b. COST (\$000)	c. DI	ESIGN STATUS T (2) COMPLETE
	IAGAZINES	TROJECT	IILL		1,090	SM (11,7)		8,959	10/17	01/19
9. FUTURE PROJECTS										·
CATEGORY CODE PROJ	ECT TITLE					SC	OPE			COST (\$000)
a. Included in Following	Program (FY20)									
U	F DEMOLITION	ON TRAIN	NING CO	MPOUND :	EXPANSI	ON	773 SM (	(8,320 SF)		11,618
b. Planned Next Three Y	, ,	EACH ITS	7 ADDIT	FION		2	105 CM (	'00 <i>(5</i> 0 GE	`	10 170
171 SOF TRAINING FACILITY ADDITION 2,105 SM (22,650 SF) 911 CAMP PENDLETON LAND INITIATIVE (PHASE 1) 121 HA (300 AC)							)	12,178 11,887		
	F MULTI-PU			(1 11/	1)	6		67,500 SF	)	31,700
	F OPERATIO			DITION				28,900 SF		11,554
	F RENOVAT							28,000 SF		3,410
c. RPM Backlog: N/A										
10. MISSION OR MAJOR	FUNCTIONS									

The Naval Special Warfare Development Group (NSWDG) mission is to research, develop, test and evaluate current and emerging technologies applicable to Naval Special Warfare forces. Also, to develop Maritime, Ground, and Airborne Tactics for Naval Special Warfare and possible Department of Defense application.

The mission of Naval Special Warfare Command is to organize, man, train, equip, educate, sustain, maintain combat readiness and deploy Naval Special Warfare Forces to accomplish Special Operations Missions.

11. OUTSTANDING POLLUTION AND SAFETY DEFICIENCIES

1. COMPONENT USSOCOM	FY 2019 MILITARY CONSTRUCTION PROJECT DATA		2. DATE FEB 2018	REPORT CONTROL SYMBOL DD-A&T(A)1610
3. INSTALLATION AND LO	CATION	4. PROJECT TITLE:		
	ON OCEANA, DAM GINIA VEACH, VA	SOF MAGAZIN	NES	
5. PROGRAM ELEMENT	6. CATEGORY CODE	7. PROJECT NUMBER	8. PROJECT C	OST (\$000)
1140415BB	421	P834		8,959

9. COST ESTIMATES

ITEM	U/M	QUANTITY	UNIT COST	COST (\$000)
PRIMARY FACILITIES				4,979
HIGH EXPLOSIVE MAGAZINES (CC 42122) (8,720SF)	SM	810	3,486	(2,824)
MAGAZINE SUPPORT BUILDING (CC 14320) (3,013SF)	SM	280	2,392	(670)
INFORMATION SYSTEMS	LS			(200)
ANTI-TERRORISM/FORCE PROTECTION	LS			(60)
CYBERSECURITY	LS			(230)
BUILT-IN EQUIPMENT	LS			(60)
SPECIAL COSTS	LS			(290)
OPERATION & MAINTENANCE SUPPORT INFORMATION (OMSI)	LS			(40)
SUSTAINABILITY AND ENERGY FEATURES	LS			(605)
SUPPORTING FACILITIES				3,093
SITE PREPARATIONS	LS			(610)
SPECIAL FOUNDATION FEATURES	LS			(450)
PAVING AND SITE IMPROVEMENTS ELECTRICAL	LS			(550)
UTILITIES	LS			(600)
MECHANICAL UTILITIES	LS			(250)
ENVIRONMENTAL MITIGATION	LS			(250)
DEMOLITION (5,920 SF)	LS			(383)
SUBTOTAL				8,072
CONTINGENCY (5.0%)				404
TOTAL CONTRACT COST				8,476
SUPERVISION, INSPECTION AND OVERHEAD (5.7%)				483
TOTAL REQUEST				8,959
TOTAL REQUEST (ROUNDED)				8,959
EQUIPMENT PROVIDED FROM OTHER APPROPRIATIONS				(170)

10. DESCRIPTION OF PROPOSED CONSTRUCTION: This project constructs new earth-covered magazines for the storage of high explosives (HE) to replace obsolete World War II magazines. The magazines will be aligned to allow a consolidated concrete apron to be used for loading and unloading operations. In addition, a new Ordnance Support Building will be provided to house workshop, processing and storage areas and replace the temporary structure currently in use. All design and construction shall be in accordance with latest DOD guidelines and shall require approval by the Department of Defense Explosives Safety Board (DDESB). Built-in equipment includes a flag pole for display of operational warning flags and an air compressor for shop equipment. Special costs include Post Construction Award Services (PCAS). OMSI is included in this project. Department of Defense principles for high performance and sustainable building requirements will be included in the design and construction of the project in accordance with federal laws and Executive Orders. Site improvements include re-use of the cover soil from the demolished magazines

1. COMPONENT USSOCOM	FY 2019 MILITARY CONSTRUCTION PROJECT DATA (Continuation)		2. DATE FEB		REPORT CONTROL SYMBOL DD-A&T(A)1610
3. INSTALLATION AND LOC NAS OCEANA, DAN VIRGINIA BEACH,	4. PROJECT TITE SOF MAGA				
5. PROGRAM ELEMENT 1140415BB	6. CATEGORY CODE 421	7. PROJECT NUI P834	MBER	8. PROJECT	COST (\$000) 8,959

to cover the new magazines, construction of a concrete apron within the access roadway along the frontage of the new magazines to support loading and unloading operations, paved access to the Ordnance Support Building and the relocation of security fencing. Site preparation includes site clearing, excavation and preparation for construction. Special foundation features include treated timber piles, pile caps and grade beams. Paving and site improvements include grading, parking, roadways, curbs, sidewalks, landscaping, fencing, signs and storm water drainage. Electrical utilities include primary and secondary distribution systems, lighting, transformers and telecommunications infrastructure. Mechanical utilities include fire protections systems and supply lines. This project includes environmental mitigation for natural, cultural and environmental resources. Demolition includes the removal of seven existing HE magazines which include Buildings #317, 318, 319, 320, 321, 364 and 365. Each magazine is approximately 60 SM and constructed of reinforced concrete. In addition, Building #324 (130 SM) will be demolished and replaced by the new Ordnance Support Building.

11. REQUIREMENT: 1,090 SM (11,700 SF) ADEQUATE: 0 SM SUBSTANDARD: 550 SM (5,900 SF) PROJECT: Constructs four new standard design, earth covered magazines for storage of high explosives and support space for workshop, processing and storage of materials used in the shipment and transfer of ordnance. (Current Mission)

<u>REQUIREMENT:</u> Adequately sized and configured HE Magazines at NAS Oceana Dam Neck Annex, are required to support weapons for the development of Naval Special Warfare tactics and techniques.

<u>CURRENT SITUATION:</u> Naval Special Warfare Development Group (NSWDG) currently operates with 1940's era magazines that are undersized and deteriorated. These structures are poorly configured to manage the required capacity of ordnance storage for NSWDG operators.

<u>IMPACT IF NOT PROVIDED</u>: Training of NSWDG Operators will be unable to be supported as required. New tactics and techniques are constantly evolving, which require flexible support of ordinance that must be stored in accordance with applicable ordnance regulations.

<u>ADDITIONAL</u>: Alternative methods of meeting this requirement have been explored during project development. This project is the only feasible option to satisfy the requirement. No life cycle costs have been calculated at this time. Storm water management Low Impact Development will be included in the project as appropriate. This project will provide anti-terrorism/force protection (AT/FP) features and comply with AT/FP regulations and physical security mitigation in accordance with Department of Defense (DOD) Minimum Anti-Terrorism Standards for Buildings. Project site is within the 100-year floodplain hazard area; appropriate flood mitigation measures will be applied.

<u>JOINT USE CERTIFICATION:</u> N/A. USSOCOM budgets only for those facilities specifically for SOF use. Common support facilities re budgeted by the military departments. Reference Title 10, Section 165.

#### 12. SUPPLEMENTAL DATA:

A. Estimated Execution Data:

(1) Execution Strategy: Design-Bid-Build

(2) Design Data:

(a) Date Design or Request for Proposal (RFP) Started:

(b) Percent of Design Complete as of January 2018:
(c) Design or RFP Complete:

(d) Total Design Cost (\$000):
(e) Energy Study and/or Life Cycle Analysis Performed:
No

1. COMPONENT USSOCOM	FY 2019 MILITARY CONSTRUCTION PROJECT DATA (Continuation)				REPORT CONTROL SYMBOL DD-A&T(A)1610
3. INSTALLATION AND LOC	CATION	4. PROJECT TIT	LE:		
NAS OCEANA, DAN VIRGINIA BEACH,	SOF MAGAZINES				
5. PROGRAM ELEMENT	6. CATEGORY CODE	7. PROJECT NU	MBER	8. PROJECT	COST (\$000)
1140415BB	421	P834 8,959			
(f) Basis of	Design Standard or Definitive:	•			Yes

(3) Construction Data:

(a) Construction Award:

Jul/2019

(b) Construction Start:

Sep/2019

(c) Construction Complete:

Mar/2021

B. Equipment Associated With This Project Which Will be Provided From Other Appropriations:

Equipment	Procuring	Appropriated	Cost
<u>Nomenclature</u>	<b>Appropriation</b>	or Requested	<u>(\$000)</u>
Collateral Equipment	O&M, D-W	2020	40
Physical Security Equipment	PROC, D-W	2020	80
C4I Equipment	O&M, D-W	2020	50

Joint Special Operations Command

Telephone: (910) 243-0550

										-
1. COMPONENT	FY 2019 MILITARY CONSTRUCTION PROGRAM									•
USSOCOM	OCOM FEB 201								FEB 2018	
3. INSTALLATION AND LOCATION 4. COMMAND 5. AREA CONSTRUCTION									5. AREA CONSTRUCTION	
FORT A.P. HILL,	VIRGIN	IA		U.S. AR		CIAL O	PERATI	ONS		COST INDEX
				COMMA	AND					
6. PERSONNEL	(1)	PERMANE	NT	(	2) STUDENT	TS .	(3	3) SUPPORT	ED	(4) TOTAL
	OFFICER	ENLISTED	CIVILIAN	OFFICER	ENLISTED	CIVILIAN	OFFICER	ENLISTED	CIVILIAN	
a. AS OF SEP 17	0	0	1	0	0	0	0	0	0	1
b. END FY 23	0	0	1	0	0	0	0	0	0	1
7. INVENTORY DATA (\$000	))							1		
a. TOTAL ACREAGE										77,332
b. INVENTORY TOTAL A	S OF SEP 17	7								40,500
c. AUTHORIZATION NOT	YET IN IN	VENTORY (	FY15-18)							0
d. AUTHORIZATION REQ	QUESTED IN	THIS PROC	GRAM (FY	19)						11,734
e. AUTHORIZATION INC	LUDED IN I	FOLLOWING	G PROGRA	M (FY20)						0
f. PLANNED IN NEXT TH	REE PROGI	RAM YEARS	S (FY21-23	)						0
g. REMAINING DEFICIENCY 0										
h. GRAND TOTAL 52,234								52,234		
8. PROJECTS REQUESTED IN THIS PROGRAM  a. CATEGORY  b. COST c. DESIGN STATUS									FSIGN STATUS	
(1) CODE	(2)	PROJECT 7				(3) SCOP		(\$000)	(1) STAR	
171 TRAINING	CAMPUS	S			4,6	82SM(50,4	100SF)	11,734	01/17	09/18
9. FUTURE PROJECTS										G0.0T
CATEGORY CODE			PRO	OJECT TITLE				SCOPI	Ξ	COST (\$000)
a. Included in Following Progr	ram (FY20)									
None										
b. Planned Next Three Years ( None	(FY21-23)									
None										
c. RPM Backlog: N/A										
10. MISSION OR MAJOR FUN Provide realistic joint an		d arms tra	ining log	ictice and e	innort and	bling Ame	rica's Det	fansa Force	as to win	on the 21st century
battlefield. Special Operations Forces: Organize, train, equip, and validate readiness of special operations forces for world-wide deployment in support of combatant commanders.										
11. OUTSTANDING POLLUT	TON AND S	AFETY DEF	ICIENCIES	<u> </u>						
11. OUTSTANDING POLLUTION AND SAFETY DEFICIENCIES N/A										

1. COMPONENT USSOCOM	FY 2019 MILITARY CONST PROJECT DATA	INUCTION	2. DATE FEB		REPORT CONTROL SYMBOL DD-A&T(A)1610
3. INSTALLATION AND LOC	4. PROJECT TIT	LE:			
FORT AP. HILL, VII	RGINIA	TRAINING	G CAMF	PUS	
5. PROGRAM ELEMENT	6. CATEGORY CODE	7. PROJECT NUI	MBER	8. PROJECT	COST (\$000)
1140415BB	171	86024			11,734

9. COST ESTIMATES

ITEM	U/M	QUANTITY	UNIT COST	COST (\$000)
PRIMARY FACILITIES				9,003
OPERATIONS/TRAINING BUILDINGS (CC 17122) (36,500 SF)	SM	3,391	1,640	(5,561)
RENOVATE EXISTING BUILDINGS (CC 17122) (13,896 SF)	SM	1,291	2,465	(3,182)
SUSTAINABILITY AND ENERGY FEATURES	LS			(260)
SUPPORTING FACILITIES				1,569
UTILITIES	LS			(985)
ROADS, SIDEWALKS AND PARKING (P)	LS			(145)
AT/FP/PHYSICAL SECURITY MEASURES	LS			(65)
DEMOLITION (CC 93310)	LS			(374)
ESTIMATED CONTRACT COST				10,572
CONTINGENCY (5%)				529
SUBTOTAL				11,101
SUPERVISION, INSPECTION AND OVERHEAD (5.7%)				633
SUBTOTAL				11,734
TOTAL REQUEST				11,734
TOTAL REQUEST (ROUNDED)				11,734
EQUIPMENT FROM OTHER APPROPRIATIONS				1,857

10. DESCRIPTION OF PROPOSED CONSTRUCTION: Construct a remote training campus. The project will include construction of new operations/storage buildings and renovation of existing buildings. The new operations buildings include team rooms, medical training, troop aid station, ready buildings, general instruction buildings, and human performance training. The existing buildings for renovation include latrines, storage, and operations center buildings. New construction will consist of pile foundations, grade slab, steel tube columns, load bearing concrete masonry unit (CMU) walls and a standing seam metal roof. Demolition includes 27 concrete pads, and two temporary structures. Built-in building systems include fire alarm/mass notification, fire suppression, utility management control, telephone, advance communication networks, cable television, and infrastructure for electronic access control systems (intrusion detection system, closed circuit surveillance, and electronic access control). Project includes the installation of electronic security system equipment (equipment is funded by other appropriations). Supporting facilities include all related site-work and utilities (electrical, water, sanitary sewer, and information systems distribution), vehicle parking, storm drainage, signage, and other site improvements. The project includes demolition of an existing insulated tent, metal frame storage building, concrete pads, and the removal of installed plastic and wood barriers. Department of Defense principles for high performance and sustainable building requirements will be included in the design and construction of the project in accordance with federal laws and Executive Orders. Low Impact Development features will be included in the design and construction of this project as appropriate.

1. COMPONENT USSOCOM	FY 2019 MILITARY CONST PROJECT DATA (Contin	RUCTION	2. DATE FEB		REPORT CONTROL SYMBOL DD-A&T(A)1610
3. INSTALLATION AND LOC	4. PROJECT TITLE:				
FORT AP. HILL, VIRGINIA		TRAINING CAMPUS			
5. PROGRAM ELEMENT	6. CATEGORY CODE	7. PROJECT NU	MBER	8. PROJECT	COST (\$000)
1140415BB	171	86024			11,734

12. REQUIREMENT: 4,682 SM (50,400 SF) ADEQUATE: 0 SM SUBSTANDARD: 1,292 SM (13,900 SF) PROJECT: Construct remote training facilities.

<u>REQUIREMENT:</u> This project is required to provide adequate and updated facilities that are conducive to the operational security, functional, and training requirements of the unit. This project is required to meet increased student loads and to consolidate training courses at one site. These facilities support the continual training and deployment of forces into real world and exercise, conventional, and unconventional warfare environments.

<u>CURRENT SITUATION</u>: Current functions and trainings are conducted in vintage and degraded facilities not designed for their intended current use. Current facilities hinder the unit's ability to maximize the quality training and day-to-day operations required to be an effective fighting force.

<u>IMPACT IF NOT PROVIDED:</u> The unit will not be able to effectively and efficiently conduct directed training and mission preparation necessary to ensure readiness, deployability, and immediate-response capability. The unit will continue to function in undersized, outdated facilities that are not conducive to the unit's requirements, thus providing more opportunity for mission compromise.

ADDITIONAL: Alternative methods of meeting this requirement have been explored during project development and this project is the only feasible option. This project shall be designed and constructed in accordance with the Unified Facilities Criteria, DOD Building Code (General Building Requirements); Installation Architectural Compatibility Plan; other applicable DOD and Army Regulations; and applicable U.S Federal Environmental Laws and Regulations. This project will provide anti-terrorism/force protection (AT/FP) features and comply with AT/FP regulations and physical security mitigation in accordance with Department of Defense (DoD) Minimum Anti-Terrorism Standards for Buildings. The project site flood vulnerability determination has been accomplished by the installation and will be part of the project planning process; project site is located above the 100-year flood plain.

<u>JOINT USE CERTIFICATION:</u> N/A. USSOCOM budgets only for those facilities specifically for SOF use. Common support facilities are budgeted by the military departments. Reference Title 10, Section 165.

# 12. SUPPLEMENTAL DATA:

A. Estimated Execution Data:

(1) Acquisition Strategy:	Design Bid Build
(0) D	

(a) Design or Request for Proposal (RFP) Started:

(2) Design Data:

()	
(b) Percent of Design Completed as of Jan 2018:	35%
(c) Design or RFP Complete:	Sep/2018
(d) Total Design Cost (\$000):	1,043
(e) Energy Study and/or Life Cycle Analysis performed:	Yes
(f) Basis of design standard or definitive?	No

(3) Construction Data:

(a) Contract Award:	Mar/2019
(b) Construction Start:	Jun/2019
(c) Construction Complete:	Mar/2021

B. Equipment Associated With This Project Which Will be Provided From Other Appropriations:

Jan/2017

1. COMPONENT USSOCOM		ITARY CONST T DATA (Contin	2. DATE FEB		REPORT CONTROL SYMBOL DD-A&T(A)1610		
3. INSTALLATION AND LOC		4. PROJECT TIT	LE:				
FORT AP. HILL, VII	TRAINING CAMPUS						
5. PROGRAM ELEMENT	6. CATEGORY CO	DE	7. PROJECT NU	MBER	8. PROJECT	COST (\$000)	
1140415BB	1'	71	86024			11,734	
Equipment		Procuring	FY A <sub>I</sub>	propria	ted	Cost	
Nomenclature	2	<u>Appropriation</u>	or Requested		<u>(\$000)</u>		
Collateral Equ	uipment	O&M, D-W	2020			737	
<b>* *</b>		O&M, D-W	2020			245	
Collateral Equipment PROC, D-W		2020			375		
C4I Equipmen	nt	PROC, D-W	2020		500		

US Army Special Operation Command Telephone: (910) 432-1296

. COMPONENT USSOCOM FY 2019 MILITARY CONSTRUCTION PROGRAM									2. DATE FEB 2018	
	4. COMMAND  4. COMMAND  4. COMMAND  4. COMMAND								5. AREA CONSTRUCTION COST INDEX 1.07	
6. PERSONNEL	(1)	) PERMANE	NT	(	2) STUDENT	ΓS	(.	3) SUPPORT	TED	(4) <b>MOTH</b> 1
	OFFICER	ENLISTED	CIVILIAN	OFFICER	ENLISTED	CIVILIAN	OFFICER	ENLISTED	CIVILIAN	(4) TOTAL
a. AS OF SEP 17	8	21	36	16	39	0	0	0	0	120
b. END FY 23	14	27	46	22	61	0	0	0	0	170
7. INVENTORY DATA (\$00	0)					•				
a. TOTAL ACREAGE										7,682
b. INVENTORY TOTAL A	AS OF SEP 1	7								110,438
c. AUTHORIZATION NO	T YET IN IN	VENTORY (	FY15-18)							94,000
d. AUTHORIZATION REC	QUESTED IN	THIS PRO	GRAM (FY19	9)						6,127
e. AUTHORIZATION INC	LUDED IN I	FOLLOWING	G PROGRAN	1 (FY20)						0
f. PLANNED IN NEXT TH	IREE PROGI	RAM YEARS	S (FY21-23)							0
g. REMAINING DEFICIE	NCY									0
h. GRAND TOTAL										210,565
3. PROJECTS REQUESTED	IN THIS PRO	OGRAM						1		
(1) CODE	(2)	a. CA	TEGORY FITLE			(3) SCOP		b. COST (\$000)	c. DESI	GN STATUS (2) COMPLET
171 Human Per	\ /				1,3	90SM(14,9		6,127	01/17	09/18
D. FUTURE PROJECTS  CATEGORY CODE PROJECT TITLE  a. Included in Following Program (FY20)  None  b. Planned Next Three Years (FY21-23)  None						SCOP	Е	COST (\$000)		
c. RPM Backlog: N/A  0. MISSION OR MAJOR FU Provide installation suppregion including; variou Command, Defense Thr Geospatial-Intelligence Army Inspector General validate readiness of special 1. OUTSTANDING POLLUT N/A	port to auth s Headqua eat Reduct Agency, D School, an ecial operat	rters Depa ion Agenc efense Aco nd Defense tions force	rtment of t y, Defense quisition U c Contract s for world	he Army a Logistics niversity, Audit Con	nd Departi Agency, U Army Mar nmand. Sp	ment of De J.S. Army ( nagement S recial Opera	fense age Criminal l taff Colle ations For	ncies, Inte Investigation ge, Army ces: Organ	lligence and on Command Force Manag nize, train, e	Security I, National gement School

1. COMPONENT USSOCOM	FY 2019 MILITARY CO PROJECT D		2. DATE FEB 2018	REPORT CONTROL SYMBOL DD-A&T(A)1610		
3. INSTALLATION AND LO	OCATION	4. PROJECT TITLE:				
FORT BELVOIR, V	IRGINIA	HUMAN PERFORMANCE TRAINING CENTER				
5. PROGRAM ELEMENT	6. CATEGORY CODE	7. PROJECT NUMBER 8. PROJECT COST (\$000)				
1140415BB	171	80772		6,127		

l l				
9. COST ESTIMATES		•		
ITEM	U/M	QUANTITY	UNIT COST	COST (\$000)
PRIMARY FACILITIES				5,067
HUMAN PERFORMANCE TRAINING CENTER ADDITION (CC17138) (14,208 SF)	SM	1,320	3,655	(4,825)
RENOVATION (CC 14162) (753 SF)	SM	70	1,885	(132)
BUILDING INFORMATION SYSTEMS	LS			(10)
SUSTAINABILITY AND ENERGY FEATURES	LS			(100)
SUPPORTING FACILITIES				262
SPECIAL CONSTRUCTION FEATURES	LS			(50)
UTILITIES	LS			(85)
ROADS, SIDEWALKS AND PARKING	LS			(55)
SITE IMPROVEMENTS	LS			(22)
AT/FP/PHYSICAL SECURITY MEASURES	LS			(50)
ESTIMATED CONTRACT COST				5,329
CONTINGENCY (5%)				266
SUBTOTAL				5,595
SUPERVISION, INSPECTION AND OVERHEAD (5.7%)				319
SUBTOTAL				5,914
DESIGN/BUILD - DESIGN COST (4%)				213
TOTAL REQUEST				6,127
TOTAL REQUEST (ROUNDED)				6,127
EQUIPMENT FROM OTHER APPROPRIATIONS				1,380

10. DESCRIPTION OF PROPOSED CONSTRUCTION: Construct a Human Performance Training Center (HPTC) and renovation of the existing building. This facility will include human performance areas incorporating strength and conditioning, hydrotherapy, sports psychology, sports medicine, combative training, cognitive awareness, library/resource room, multipurpose space, waiting/reception and administrative areas. The facility renovation will include demolition of plumbing fixtures, interior finishes and replacing with open office space and sealing sensitive compartmented information facility (SCIF) wall penetrations. New construction will consist of pile foundations, grade slab, steel tube columns, load bearing concrete masonry unit (CMU) walls and a standing seam metal roof. The facility will be designed to meet SCIF requirements on three sides of the building. Built-in building systems include fire alarm/mass notification; fire suppression; utility management control; telephone; cable television; infrastructure for closed circuit surveillance, and electronic access control system. Supporting facilities include all related site-work and utilities (water, gas and sanitary sewer), clearing and grubbing and sidewalks. Department of Defense principles for high performance and sustainable building requirements will be included in the design and construction of the project in accordance with federal laws and Executive Orders. Low Impact Development features will be included in the design and construction of this project as appropriate. Measures in

1. COMPONENT USSOCOM	FY 2019 MILITARY CO PROJECT DATA (Co	INDIRECTION	2. DATE FEB		REPORT CONTROL SYMBOL DD-A&T(A)1610		
3. INSTALLATION AND LOCA	4. PROJECT TITLE:						
FORT BELVOIR, VIR	FORT BELVOIR, VIRGINIA			HUMAN PERFORMANCE TRAINING CENTER			
5. PROGRAM ELEMENT	6. CATEGORY CODE	7. PROJECT NUMBE	R	8. PROJECT	COST (\$000)		
1140415BB	171	80772			6,127		

accordance with the Department of Defense (DoD) Minimum Antiterrorism for Building standards will be provided. Access for persons with disabilities will be provided.

**11. REQUIREMENT:** 1,320 SM (14,208 SF) **ADEQUATE:** 0 SM **SUBSTANDARD:** 70 SM (710 SF) PROJECT: Construct a Human Performance Training Center.

<u>REQUIREMENT:</u> Provides an adequate permanent facility capable of supporting HPTC missions and functions. This program incorporates the latest training and rehabilitation protocols to increase combat performance, prevent injuries, and decrease recovery times. The HPTC will provide personnel the ability to train and maintain a high level of physical and cognitive fitness. The physical therapy area will provide personnel with efficient and fast recovery as well as prevent costly, debilitating injuries.

<u>CURRENT SITUATION:</u> No adequate facilities exist to fully accommodate the requirements of this program. These functions are operating in facilities not designed to support the equipment, training, and rehabilitation requirements.

<u>IMPACT IF NOT PROVIDED:</u> Soldiers will continue to operate out of inadequately sized and configured space. The ability to effectively and efficiently provide the improved training and rehabilitation protocols will remain severely diminished.

<u>ADDITIONAL</u>: Alternative methods of meeting this requirement have been explored during project development and this project is the only feasible option. This project shall be designed and constructed in accordance with the Unified Facilities Criteria, DOD Building Code (General Building Requirements); Installation Architectural Compatibility Plan; other applicable DOD and Army Regulations; and applicable U.S Federal Environmental Laws and Regulations. This project will provide anti-terrorism/force protection (AT/FP) features and comply with AT/FP regulations and physical security mitigation in accordance with Department of Defense (DOD) Minimum Anti-Terrorism Standards for Buildings. The project site flood vulnerability determination has been accomplished by the installation and will be part of the project planning process; project site is located above the 100-year flood plain.

<u>JOINT USE CERTIFICATION:</u> N/A. USSOCOM budgets only for those facilities specifically for SOF use. Common support facilities are budgeted by the military departments. Reference Title 10, Section 165.

#### 12. SUPPLEMENTAL DATA:

A. Estimated Execution Data

(1) Acquisition Strategy	Design Build
(2) Design Data	

(a) Design or Request for Proposal (RFP) Started:
(b) Percent of Design Completed as of Jan 2018:
(c) Design or RFP Complete:
Sep/2018

(d) Total Design Cost (\$000): 400
(e) Energy Study and/or Life Cycle Analysis performed: Yes

(f) Basis of design standard or definitive?

(3) Construction Data

(a) Contract Award:Mar/2019(b) Construction Start:Sep/2019(c) Construction Complete:Mar/2021

B. Equipment Associated With This Project Which Will be Provided From Other Appropriations:

1. COMPONENT USSOCOM	FY 2019 MILITARY CO PROJECT DATA (Co		2. DATE FEB		REPORT CONTROL SYMBOL DD-A&T(A)1610
3. INSTALLATION AND LOCA	4. PROJECT TITLE:				
FORT BELVOIR, VIR	HUMAN PERFORMANCE TRAINING CENTER				
5. PROGRAM ELEMENT	6. CATEGORY CODE	7. PROJECT NUMBER		8. PROJECT COST (\$000)	
1140415BB	171	80772			6,127
Equipment	Procuring	g FY Ap	propriat	ted	Cost
<u>Nomenclature</u>	<u>Appropriat</u>	ion or R	on or Requested		<u>(\$000)</u>
Collateral Equi	pment O&M, D-	W 2020			735
C4I Equipment	O&M, D-	W 2020		245	
C4I Equipment	PROC, D-	W 2020		400	

US Army Special Operation Command Telephone: (910) 432-1296

1. COMPONENT USSOCOM	FY	2019 M	IILITA	ARY CON	STRUC'	TION P	ROGRA	AM	2. DATE FE	В 2018
3. INSTALLATION AND LO	CATION		4	4. COMMAND					5. AREA CON	
HUMPHREYS ENGINEER CENTER U.S. ARMY SPECIAL OPERATIO								ONS	COST INDE	
SUPPORT ACTIVITY, VIRGINIA COMMAND										1.07
6. PERSONNEL	NNEL (1) PERMANENT (2) STUDENTS (3)								ГЕО	(4) TOTAL
	OFFICER	ENLISTED	CIVILIA	N OFFICER	ENLISTED	CIVILIAN	OFFICER	ENLISTED	CIVILIAN	(4) TOTAL
a. AS OF SEP 17	72	302	291	0	0	0	0	0	0	665
b. END FY 23	72	302	291	0	0	0	0	0	0	665
7. INVENTORY DATA (\$000	))			•					•	
a. TOTAL ACREAGE										580
b. INVENTORY TOTAL A	S OF SEP 17	1						130,500		
c. AUTHORIZATION NOT	YET IN IN	VENTORY (	FY15-18)							0
d. AUTHORIZATION REQ	UESTED IN	THIS PROC	GRAM (F	Y19)						20,257
e. AUTHORIZATION INC	LUDED IN F	OLLOWING	G PROGR	AM (FY20)						0
f. PLANNED IN NEXT TH	REE PROGE	RAM YEARS	S (FY21-2	3)						69,339
g. REMAINING DEFICIEN	ICY									155,000
h. GRAND TOTAL										375,096
8. PROJECTS REQUESTED I	N THIS PRO									
(1) CODE	(2)	a. CA PROJECT T	TEGORY	•		(3) SCOP	F	b. COST (\$000)	c. DES (1) START	IGN STATUS (2) COMPLETE
214 MAINTENA				LITY	4,39	94SM(47,3		20,257	01/17	09/18
9. FUTURE PROJECTS  CATEGORY CODE PROJECT TITLE a. Included in Following Program (FY20) None								SCOPE COST (\$000)		
b. Planned Next Three Years (FY21-23)  141 HEADQUARTERS EXPANSION  4,6								SSM(50,00 SSM(68,10	,	34,668 34,671

#### c. RPM Backlog: N/A

### 10. MISSION OR MAJOR FUNCTIONS

The Mission of the Humphrey's Engineer Center Support Activity (HECSA) Office of Small Business is to provide education and guidance to small businesses interested in doing business with HECSA. We assist in providing small business opportunities to be involved in our procurements for our major customers to include Headquarters USACE, the Institute for Water Resources, the Strategic Environmental Research and Development Program, the Environmental Security Technology Certification Program, the 249th Engineer Battalion, Prime Power School, and tenants at HEC. The office also provides similar, but limited, support to Non-USACE HEC tenants. Special Operations Forces: Organize, train, equip, and validate readiness of special operations forces for world-wide deployment in support of combatant commanders.

11. OUTSTANDING POLLUTION AND SAFETY DEFICIENCIES  $\ensuremath{\mathrm{N/A}}$ 

DD FORM 1391, JUL 1999

1. COMPONENT USSOCOM	FY 2019 MILITARY CO PROJECT D		2. DATE FEB 2018	REPORT CONTROL SYMBOL DD-A&T(A)1610		
3. INSTALLATION AND LOC HUMPHREYS ENGI SUPPORT ACTIVITY	NEER CENTER	4. PROJECT TITLE:  MAINTENANCE AND SUPPLY FACILITY				
5. PROGRAM ELEMENT 1140415BB	6. CATEGORY CODE 214	7. PROJECT NUMBER 86025	"	OST (\$000) 20,257		

9. COST ESTIMATES

ITEM	U/M	QUANTITY	UNIT COST	COST (\$000)
PRIMARY FACILITIES				15,037
MAINTENANCE & SUPPLY SUPPORT FACILITY (CC 21411) (47,300 SF)	SM	4,394	3,245	(14,259)
BUILDING INFORMATION SYSTEMS	LS			(525)
SUSTAINABILITY AND ENERGY FEATURES	LS			(253)
SUPPORTING FACILITIES				2,580
SPECIAL CONSTRUCTION FEATURES	LS			(100)
UTILITIES	LS			(1,225)
ROADS, SIDEWALKS AND PARKING	LS			(735)
SITE IMPROVEMENTS	LS			(420)
AT/FP/PHYSICAL SECURITY MEASURES	LS			(100)
ESTIMATED CONTRACT COST				17,617
CONTINGENCY (5%)				881
SUBTOTAL				18,498
SUPERVISION, INSPECTION AND OVERHEAD (5.7%)				1,054
SUBTOTAL				19,552
DESIGN/BUILD - DESIGN COST (4%)				705
TOTAL REQUEST				20,257
TOTAL REQUEST (ROUNDED)				20,257
EQUIPMENT FROM OTHER APPROPRIATIONS				3,656

10. DESCRIPTION OF PROPOSED CONSTRUCTION: Construct a new maintenance and supply facility. The maintenance facility will house a three-bay motor pool and contain areas for electronic equipment maintenance. New construction will consist of pile foundation, concrete floor slab, steel frame, insulated precast concrete walls with brick and face masonry veneer and concrete faces, standing seam metal roof, and raised access floor system. The supply support facility will house warehouse and administrative logistics functions. The warehouse will provide both conditioned and unconditioned storage for pallets and other equipment. A pre-manufactured arms magazine and storage area will be within the warehouse footprint. The administrative area will be designed to meet Sensitive Compartmented Information Facility requirements and will include a conference room. Support spaces will include kitchenette and toilet/shower facilities. Built-in building systems include fire alarm/mass notification, fire suppression, utility management control, telephone, advance communication networks, cable television, and infrastructure for electronic security systems (intrusion detection, closed circuit surveillance, and electronic access control). Project includes the installation of electronic security system equipment (equipment funded by other appropriations). Supporting facilities include all related site-work and utilities (electrical, water, gas, sanitary sewer, and information systems distribution), security fencing, privately owned vehicle parking,

1. COMPONENT USSOCOM	FY 2019 MILITARY CONSTRUCTION PROJECT DATA (Continuation)			2018	REPORT CONTROL SYMBOL DD-A&T(A)1610
3. INSTALLATION AND LOC	4. PROJECT TITLE:				
HUMPHREYS ENGI SUPPORT ACTIVIT	MAINTENANCE AND SUPPLY FACILITY				
5. PROGRAM ELEMENT	6. CATEGORY CODE	7. PROJECT NU	MBER	8. PROJECT	COST (\$000)
1140415BB	214	86025			20,257

access drives, roads, curb and gutter, sidewalks, storm drainage and treatment structures, signage, landscaping, and other site improvements. Department of Defense principles for high performance and sustainable building requirements will be included in the design and construction of the project in accordance with federal laws and Executive Orders. Low Impact Development features will be included in the design and construction of this project as appropriate. Access for persons with disabilities will be provided. Comprehensive interior, electronic security systems, and audio-visual design services are included.

11. REQUIREMENT: 4,394 SM (47,300 SF) ADEQUATE: 0 SM SUBSTANDARD: 911 SM (9,810 SF) PROJECT: Construct a new maintenance and supply support facility.

<u>REQUIREMENT:</u> This project is required to provide adequate equipment shops and storage facilities for the unit. The project will co-locate maintenance and administrative functions in one centralized area.

<u>CURRENT SITUATION:</u> The unit does not have adequate facilities to accommodate current force structure and storage requirements. The existing facilities lack sufficient operational, storage, and administrative space and prevent functional layouts required for efficient, synchronized unit operations.

IMPACT IF NOT PROVIDED: The unit will continue to lack adequate space for storage and maintenance of mission essential equipment. The unit will continue to operate in failing, inefficient, and widely dispersed facilities, which will severely degrade maintenance productivity. Insufficient tool and equipment storage will hamper access and accountability. Overall, the lack of

facilities for administrative, training, supply, and maintenance functions will adversely affect the unit's mission effectiveness and readiness.

<u>ADDITIONAL</u>: Alternative methods of meeting this requirement have been explored during project development and this project is the only feasible option. This project shall be designed and constructed in accordance with the Unified Facilities Criteria, DOD Building Code (General Building Requirements); Installation Architectural Compatibility Plan; other applicable DOD and Army Regulations; and applicable U.S Federal Environmental Laws and Regulations. This project will provide anti-terrorism/force protection (AT/FP) features and comply with AT/FP regulations and physical security mitigation in accordance with Department of Defense (DoD) Minimum Anti-Terrorism Standards for Buildings. Project is sited in an area of minimal flood hazard; appropriate flood mitigation measures will be applied.

<u>JOINT USE CERTIFICATION:</u> N/A. USSOCOM budgets only for those facilities specifically for SOF use. Common support facilities are budgeted by the military departments. Reference Title 10, Section 165.

# 12. SUPPLEMENTAL DATA:

A. Estimated Execution Data

(1) Acquisition Strategy	Design Build
(2) Design Data	
(a) Design or Request for Proposal (RFP) Started:	Jan/2017
(b) Percent of Design Completed as of Jan 2017:	15%
(c) Design or RFP Complete:	Sep/2018
(d) Total Design Cost (\$000):	1,230
(e) Energy Study and/or Life Cycle Analysis performed:	Yes
(f) Basis of design standard or definitive?	No
(3) Construction Data	
(a) Contract Award:	Sep/2019

(b) Construction Start:

Apr/2020

1. COMPONENT USSOCOM	FY 2019 MILITARY CONSTRUCTION PROJECT DATA (Continuation)			2018	REPORT CONTROL SYMBOL DD-A&T(A)1610
3. INSTALLATION AND LOC	4. PROJECT TIT	LE:			
HUMPHREYS ENGI SUPPORT ACTIVIT	MAINTENANCE AND SUPPLY FACILITY				
5. PROGRAM ELEMENT	6. CATEGORY CODE	7. PROJECT NUI	MBER	8. PROJECT	COST (\$000)
1140415BB	214	86025			20,257

(c) Construction Complete:

Jun/2021

B. Equipment Associated With This Project Which Will be Provided From Other Appropriations:

Equipment	Procuring	FY Appropriated	Cost
Nomenclature Nomenclature	<b>Appropriation</b>	or Requested	<u>(\$000)</u>
Collateral Equipment	O&M, D-W	2021	1,421
C4I Equipment	O&M, D-W	2021	505
Collateral Equipment	PROC, D-W	2021	705
C4I Equipment	PROC, D-W	2021	1,025

US Army Special Operation Command

Telephone: (910) 432-1296

1. COMPONENT USSOCOM	FY 2019 MILITARY CO PROJECT D	DISTRUCTION	2. DATE FEB 2018	REPORT CONTROL SYMBOL DD-A&T(A)1610	
3. INSTALLATION AND LOCATION 4. PROJECT TITLE:					
CONUS CLASSIFIEI	)	BATTALION COMPLEX, PHASE 2			
5. PROGRAM ELEMENT	6. CATEGORY CODE	7. PROJECT NUMBER	8. PROJECT CO	OST (\$000)	
1140415BB	141	80775	4	19,222	

9. COST ESTIMATES

ITEM	U/M	QUANTITY	UNIT COST	COST (\$000)
PRIMARY FACILITIES				37,989
UNIT OPERATIONS BUILDING (CC 14112)(106,000 SF)	SM	9,848	2,540	(25,014)
SENSITIVE COMPARTMENTED INFO FACILITY (CC 14162) (21,000 SF)	SM	1,951	5,414	(10,563)
IDS INSTALLATION	LS			(210)
EMCS CONNECTION	LS			(210)
CYBERSECURITY MEASURES	LS			(750)
SUSTAINABILITY AND ENERGY FEATURES	LS			(512)
BUILDING INFORMATION SYSTEMS	LS			(730)
SUPPORTING FACILITIES				6,361
SPECIAL CONSTRUCTION FEATURES (PILES)	LS			(1,000)
EMERGENCY GENERATORS	MW	1.3	750,000	(975)
UTILITIES	LS			(155)
SCIF CONSTRUCTION ADMINISTRATION	LS			(4,231)
ESTIMATED CONTRACT COST				44,350
CONTINGENCY (5%)				2,218
SUBTOTAL				46,568
SUPERVISION, INSPECTION AND OVERHEAD (5.7%)				2,654
TOTAL REQUEST				49,222
TOTAL REQUEST (ROUNDED)				49,222
EQUIPMENT FROM OTHER APPROPRIATIONS				(15,557)

10. DESCRIPTION OF PROPOSED CONSTRUCTION: Construct Battalion Complex, Phase 2. Phase 2 constructs a multi-story secure operations building. Operations building includes operational and administrative spaces (Sensitive Compartmented Information Facility, shield room, data center, supply, armory, private and open offices, multi-purpose team room, conference, audio visual, sound booths, high density file storage, mail distribution, printers, shredders); training (indoor firing range, fitness, cardio mezzanine, aquatic training, exterior covered turf area); storage (warehouse, loading, arms vault, storage vault, caged storage, oxygen); personnel support spaces (kitchen/serving, medical aid station, physical therapy, nursing mother's room, break rooms, laundry, showers, restrooms), uninterruptible power supply, fire protection, electrical, mechanical mezzanine and penthouse, and telecommunications rooms. Select areas will have raised access flooring. Provide special foundations sized for complex; generators, elevators, lightning protection, fire suppression; fire alarm, mass notification and security measures. Install intrusion detection systems and cybersecurity measures. Cybersecurity measures include providing Identity Assurance of and Operational Resilience to Fire Life Safety Systems, Building Automation Energy Management Control System (EMCS)/ Utility Energy Management Control System (UEMCS), Electronic Security Systems Closed Circuit Television (CCTV), and Intrusion Detection System (IDS). Utility connection that meets all requirements of the utility system owner. Connection will enable utility system to be connected to the facility and the utility system will not be owned by the government. Connect to energy monitoring and control system. Department of Defense principles for high performance and sustainable building requirements will be

1. COMPONENT USSOCOM	FY 2019 MILITARY CO PROJECT DATA (C		2. DATE FEB 2018	REPORT CONTROL SYMBOL DD-A&T(A)1610	
3. INSTALLATION AND LO	CATION	4. PROJECT TITLE:			
CONUS CLASSIFIE	D	BATTALION COMPLEX, PHASE 2			
5. PROGRAM ELEMENT	6. CATEGORY CODE	7. PROJECT NUMBER	8. PROJECT (	COST (\$000)	
1140415BB	141	80775		49,222	

included in the design and construction of the project in accordance with federal laws and Executive Orders. Access for individuals with disabilities will be provided. Comprehensive building and furnishings related interior design services are required. Building will be fully conditioned. Heating and air conditioning will be provided by self-contained systems. Hangars will be constructed in follow on phase.

11. REQUIREMENT: 32,516 SM (350,000 SF)ADEQUATE: 1,536 SM (16,535 SF)SUBSTANDARD: 9,133 SM (98,303SF)

PROJECT: Construct Battalion Complex, Phase 2 (Current Mission).

<u>REQUIREMENT:</u> Unit requires adequate battalion complex space to support its mission. The identified need including support buildings is 350,000 SF. Current shortfall is 333,465 SF.

<u>CURRENT SITUATION:</u> Unit currently works out of a mix of existing facilities of various ages ranging from 10 years old to over 50 years old that have been modified over time to attempt to address mission requirements. Supporting utility and heating, ventilation, and air conditioning systems are old and failing. Unit has outgrown existing facilities, which no longer support the unit's mission. No space or facility exists to meet the unit's requirements. Unit has compressed into existing space increasing risk of accidents. Unit is projected to continue growing. Geo-technical soil borings indicate layer of soft clay in 23'-28' foot range at project site.

<u>IMPACT IF NOT PROVIDED:</u> Personnel will continue to work in substandard and deteriorated facilities to best ability. Working out of multiple buildings hurts operational efficiency and unit must duplicate and sustain facilities and information technology at each of these sites, creating additional inefficiencies and additional costs. Use of failing facilities reduces productivity, hurts unit's ability to hire and retain a quality work force, and has high operations and maintenance costs. Unit will be compelled to operate inefficiently with key staff elements scattered in dispersed, inadequate, or temporary facilities.

<u>ADDITIONAL</u>: Alternative methods of meeting this requirement have been explored during project development. This project is the only feasible option to satisfy the requirement. This project has been coordinated with the installation physical security plan, and all physical security measures are included. Storm water management Low Impact Development will be included in the project as appropriate. This project will provide anti-terrorism/force protection (AT/FP) features and comply with AT/FP regulations and physical security mitigation in accordance with Department of Defense (DOD) Minimum Anti-Terrorism Standards for Buildings. Project site is adjacent to an existing taxiway which is subject to river and coastal wetlands flooding during heavy storm events; appropriate flood mitigation measures will be applied.

<u>JOINT USE CERTIFICATION:</u> N/A. USSOCOM budgets only for those facilities specifically for SOF use. Common support facilities are budgeted by the military departments. Reference Title 10, Section 165.

# 12. SUPPLEMENTAL DATA:

A. Estimated Execution Data:

(1) Acquisition Strategy: Design-Bid-Build

(2) Design Data:

(a) Design or Request for Proposal (RFP) Started:

(b) Percent of Design Completed as of Jan 2018:
(c) Design or RFP Complete:
(d) Total Design Cost (\$000):

(a) Jan/2017

(b) Oct/2018
(c) Design or RFP Complete:
(d) Total Design Cost (\$000):

(e) Energy Study and/or Life Cycle Analysis performed:

1. COMPONENT USSOCOM	FY 2019 MILITARY CO PROJECT DATA (C		2. DATE FEB 2018	REPORT CONTROL SYMBOL DD-A&T(A)1610	
3. INSTALLATION AND LO	CATION				
CONUS CLASSIFIEI	)	BATTALION COMPLEX, PHASE 2			
5. PROGRAM ELEMENT	6. CATEGORY CODE	7. PROJECT NUMBER	8. PROJECT CO	OST (\$000)	
1140415BB	141	80775	4	19,222	

(f) Standard of definitive design used:

No

(3) Construction Data:

(a) Contract Award: Jul/2019
(b) Construction Start: Oct/2019

(c) Construction Complete:

May/2021

B. Equipment Associated With This Project Which Will be Provided From Other Appropriations:

Equipment	Procuring	FY Appropriated	Cost
Nomenclature	<u>Appropriation</u>	or Requested	<u>(\$000)</u>
C4I Equipment	PROC, D-W	2021	11,710
Collateral Equipment	O&M, D-W	2021	2,119
Collateral Equipment	PROC, D-W	2021	1,728

Joint Special Operations Command

Telephone: (910) 243-0550

1. COMPONEN  USSOC		FY	2019 M	IILITAI	RY CON	STRUC	TION P	ROGR	AM	2. DATE FEB 20	)18
						4. COMMAND SPECIAL OPERATIONS			5. AREA CONSTRUCTION COST INDEX		
MILITARY COMMUNITY, GERMANY COMMAND, EUROPE								1.07			
6. PERSONNE	EL	(1)	) PERMANE	NT	(2	2) STUDENT	ΓS	(	(3) SUPPORT	TED	(4) TOTAL
		OFFICER	ENLISTED	CIVILIAN	OFFICER	ENLISTED	CIVILIAN	OFFICER	ENLISTED	CIVILIAN	
a. AS OF SEP	XX	0	0	0	0	0	0	93	255	5	353
b. END FY XX	ζ	177	524	39	0	0	0	190	324	12	1,266
7. INVENTOR	Y DATA (\$000	0)							•		
a. TOTAL A	CREAGE										41
b. INVENTO	ORY TOTAL A	S OF SEP 17	7								0
c. AUTHOR	IZATION NO	Γ YET IN IN	VENTORY (	FY15-18)							0
d. AUTHOR	IZATION RE(	QUESTED IN	THIS PRO	GRAM (FY19	9)						11,504
e. AUTHOR	IZATION INC	LUDED IN I	FOLLOWING	G PROGRAN	1 (FY20)						35,386
f. PLANNEI	O IN NEXT TH	IREE PROGI	RAM YEARS	S (FY21-23)							6,438
g. REMAIN	ING DEFICIEN	NCY									0
h. GRAND T											53,328
8. PROJECTS I	REQUESTED	IN THIS PRO	OGRAM								
			a. CA	TEGORY					b. COST		SIGN STATUS
(1) CODE	COE IOIN		PROJECT T		CHITY	2 276 9	(3) SCOPE	4 CE)	(\$000)	(1) START	(2) COMPLETE
218	SOF JOIN	I PARAC.	HUIERI	JGING FA	CILII Y	2,370 8	SM (25,57	4 SF)	11,504	08/17	09/18
9. FUTURE PR	OJECTS							1	<u>'</u>		1
CATEGORY CODE				PRO.	JECT TITLE				SCOP	E	COST (\$000)
a. Included in I			) D III I					5.00	G) # / 6 0 5 5	. an	7.150
171 171	SOF BATT								SM (6,055 2 SM (13,3	,	7,152 16,958
144	SOF SUPP								7 SM (7,71:		11,276
b. Planned Nex	at Three Years (	(FY21-23)		TE TO A INI	INIC CENT	red					
	171 SOF HUMAN PERFORMANCE TRAINING CENTER 2,045 SM (22,000 SF) 6,438										
c. RPM Backlo	og. IN/A										
10. MISSION OR MAJOR FUNCTIONS  U.S. Army Garrison Baumholder plans and executes force protection operations, deployment support operations, garrison support operations and German-American relations to sustain soldier, civilian and family well-being and readiness.  Special Operations Command – Europe employs Special Operations Forces (SOF) across the European Command area of responsibility to strengthen European security capabilities and interoperability and counter transnational threats to protect U.S. personnel and interests.											
11. OUTSTANE N/A	DING POLLUT	TION AND S.	AFETY DEF	FICIENCIES							

DD FORM 1391C, JUL 1999

1. COMPONENT USSOCOM	FY 2019 MILITARY CO PROJECT D	DISTRUCTION	2. DATE FEB 2018	REPORT CONTROL SYMBOL DD-A&T(A)1610	
3. INSTALLATION AND LOG BAUMHOLDER, GE		4. PROJECT TITLE: SOF PARACHUTE RIGGING FACILITY			
5. PROGRAM ELEMENT 1140494BB	6. CATEGORY CODE 218	7. PROJECT NUMBER 91977	8. PROJECT CO	OST (\$000 11,504	

9.	COST ESTIMATES

ITEM	U/M	QUANTITY	UNIT COST	COST (\$000)
PRIMARY FACILITIES				8,444
PARACHUTE RIGGING FACILITY (CC 21881) (25,574 SF)	SM	2,376	3,000	(7,128)
ANTI-TERRORISM/FORCE PROTECTION	LS	-	-	(176)
SUSTAINABILITY AND ENERGY FEATURES	LS	-	-	(176)
BUILDING INFORMATION SYSTEMS	LS	-	-	(464)
CYBERSECURITY MEASURES	LS	-	-	(500)
SUPPORTING FACILITIES	LS	-	-	1,922
SPECIAL CONSTRUCTION FEATURES	LS	-	-	(288)
UTILITIES	LS	-	-	(576)
SITE PREPARATION	LS	-	-	(288)
ROADS, SIDEWALKS, AND PARKING	LS	-	-	(98)
SITE IMPROVEMENTS	LS	-	-	(288)
AT/FP PHYSICAL SECURITY MEASURES	LS	-	-	(288)
DEMOLITION	LS	-	-	(96)
ESTIMATED CONTRACT COST				10,366
CONTINGENCY (5%)				518
SUBTOTAL				10,884
SUPERVISION, INSPECTION AND OVERHEAD (5.7%)				620
TOTAL REQUEST				11,504
TOTAL REQUEST (ROUNDED)				11,504
EQUIPMENT FROM OTHER APPROPRIATIONS				(1,150)

10. DESCRIPTION OF PROPOSED CONSTRUCTION: Construct a consolidated Special Operations Forces (SOF) Parachute Rigging Facility with drying tower. Supporting facilities include all pertinent site preparations and site improvements, mechanical and electrical utilities, telecommunications, landscaping, drainage, parking and exterior lighting. Department of Defense principles for high performance and sustainable building requirements will be included in the design and construction of the project in accordance with federal laws and Executive Orders. Low Impact Development features will be included in the design and construction of this project as appropriate. This project will provide anti-terrorism/force protection (AT/FP) features and comply with AT/FP regulations and physical security mitigation in accordance with department of Defense Minimum Anti-Terrorism Standards for Buildings.

11. REQUIREMENT: 2,376 SM (25,574 SF) ADEQUATE: 0 SM SUBSTANDARD: 0 SM

PROJECT: Construct a Parachute Rigging Facility. (New Mission)

REQUIREMENT: Provides adequate support facilities for the relocation and consolidation of USSOCOM units from Stuttgart and CONUS to Baumholder. The facility will support the continual operations, training and deployment of forces for real world exercises and conventional and unconventional, special and irregular war scenarios.

1. COMPONENT USSOCOM	FY 2019 MILITARY CO PROJECT DATA (C	2. DATE FEB 2018	REPORT CONTROL SYMBOL DD-A&T(A)1610			
3. INSTALLATION AND LO BAUMHOLDER, GI		4. PROJECT TITLE: SOF PARACHUTE RIGGING FACILITY				
5. PROGRAM ELEMENT 1140494BB	6. CATEGORY CODE 218	7. PROJECT NUMBER 91977	8. PROJECT	COST (\$000 11,504		

CURRENT SITUATION: SOF units are operating at four different installations in Germany and CONUS. The current facilities at Stuttgart are undersized and poorly configured for operations mission support. Operational areas are severely inadequate, accommodating 20% of authorized space. Community support service of Stuttgart such as family housing, child development center, schools and utility infrastructure has exceeded capacity. Currently Baumholder has a surplus capacity, therefore the Secretary has decided to reposture SOF to Baumholder. There is no rigging facility at Smith Barracks. Personnel and cargo parachute pack and parachute maintenance operations are not able to be performed on site.

<u>IMPACT IF NOT PROVIDED:</u> It will directly impact the implementation of the current capital improvements plan that corrects the overcrowding at USAG Stuttgart. This plan has been approved by Office of the Secretary of Defense and Vice Chief of Staff of the Army.

If not provided, the units will remain severely hindered in conducting planning, operations, and training needed to optimize the unit's capability to meet urgent national security missions. Organizational effectiveness, operational efficiency, and unit morale will risk degradation by continued use of substandard, severely undersized and poorly configured buildings.

<u>ADDITIONAL</u>: Alternative methods of meeting this requirement have been explored during project development and this project is the only feasible option. This project will comply with International Building Code; Fire and Life Safety Codes and with U.S. Army's Military Construction Transformation Principles.

<u>JOINT USE CERTIFICATION:</u> N/A. USSOCOM budgets only for those facilities specifically for SOF use. Common support facilities are budgeted by the military departments. Reference Title 10, Section 165.

#### 12. SUPPLEMENTAL DATA:

A. Estimated Execution Data:

(1)	Acquisition Strategy:	Design Bid Build

(2) Design Data:

(a) Design o	r request for Proposal (RFP) Started:	Aug/2017
(b) Percent of	of Design Complete as of January 2018:	15%
(c) Design o	r RFP Completed:	Sep/2018
(d) Total De	sign Costs (\$000):	386
(e) Energy S	tudy and Life Cycle Analysis Performed:	No
(f) Standard	or definitive design used?	No

(3) Construction Data:

(a) Contract Award:	Jun/2019
(b) Construction Start:	Aug/2019
(c) Construction Complete:	Apr/2021

B. Equipment Associated with This Project Which Will be Provided From Other Appropriations:

Equipment	Procuring	FY Appropriated	Cost
<u>Nomenclature</u>	<u>Appropriation</u>	or Requested	<u>(\$000)</u>
Collateral Equipment	O&M, D-W	2021	300
C4I Equipment	O&M, D-W	2021	100
Collateral Equipment	PROC, D-W	2021	500
C4I Equipment	PROC, D-W	2021	250

1. COMPONENT USSOCOM	FY 2019 MILITARY CO PROJECT DATA (C	2. DATE FEB 2018	REPORT CONTROL SYMBOL DD-A&T(A)1610			
3. INSTALLATION AND LO BAUMHOLDER, GI		4. PROJECT TITLE: SOF PARACHUTE RIGGING FACILITY				
5. PROGRAM ELEMENT 1140494BB	6. CATEGORY CODE 218	7. PROJECT NUMBER 91977	8. PROJECT	г COST (\$000 11,504		
SOCEUR Telephone: DS	N 314-430-7814		·			

# Washington Headquarters Services FY 2019 Military Construction, Defense-Wide (\$in Thousands)

State/Installation/Project	Authorization Request	Approp <u>Request</u>	New/ Current <u>Mission</u>	Page <u>No.</u>
Virginia Pentagon North Village Secondary VACP and Fencing	12,200	12,200	C	206
Raven Rock Exterior Infrastructure and Security Improvements	23,650	23,650	С	211
Total	35,850	35,850		

1. COMPONENT									2. DATE		
Washington Headquart	ers F	FY 2019 MILITARY CONSTRUCTION PROGRAM February 2018									
3. INSTALLATION AND LO	CATION	4. COMMAND 5. AREA CONSTRUCTION COST INDEX									
Pentagon, Arlington VA					CMO/DA/W	/HS			1.07		
C DEDCONNE	(1	) PERMANE	NT	(2	2) STUDENT	s		(3) SUPPOR	TED	(1) ====1	
6. PERSONNEL	OFFICER	ENLISTED	CIVILIAN	OFFICER	ENLISTED	CIVILIAN	OFFICER	ENLISTED	CIVILIAN	(4) TOTAL	
a. AS OF 30 Sep 2017										27,488	
b. END FY 2022										27,488	
7. INVENTORY DATA (\$00	0)		•	•				•	•	•	
a. TOTAL ACREAGE											
b. INVENTORY TOTAL AS	OF 30 Sep 2014										
c. AUTHORIZATION NOT	YET IN INVENTORY	,									
d. AUTHORIZATION REQU	ESTED IN THIS PR	OGRAM (1,0	000)						12,2	00	
e. AUTHORIZATION INCLU	JDED IN FOLLOWIN	IG PROGRA	M						21,8	87	
f. PLANNED IN NEXT THRI	EE PROGRAM YEA	RS							19,94	11	
g. REMAINING DEFICIENC	CY								0		
h. GRAND TOTAL (1,00	0)								54,0	28	
8. PROJECTS REQUESTE	D IN THIS PROG a. CATE							1			
(1) CODE	(2) PROJE			(3) SCO	PE		OST (000)	DESIGN	START	STATUS COMPLETE	
14113	North Village VACP and	Seconda	ry	1,382 \$	SF	12,	200	10/2016		01/2018	
9. FUTURE PROJECTS (00	00)										
73010 Control Tower Fire			\$21,887	,							
81350 Replace Switch Ho	use 1		\$12,49	5							
81160 Backup Generator			\$7,446								
10. MISSION OR MAJOR FUNCTIONS  The Pentagon serves as the Nation's military command center providing critical command and control and support functions to the Department of Defense and its subordinate commands with 6.5 million square feet of office, support and quality of life space.											
11. OUTSTANDING POLLUTION AND SAFETY DEFICIENCIES											
<ul><li>A. Air Pollution</li><li>B. Water Pollution</li><li>C. Occupational Sa</li></ul>	fety and Health				(\$000) 0 0 0						

1. COMPONENT		2. DATE									
Washington Headquarte Services	ers F	FY 2019 MILITARY CONSTRUCTION PROGRAM February 2018									
3. INSTALLATION AND LO	CATION			4. COMN	MAND					5 ARFA CON	ISTRUCTION COST INDEX
Pentagon Reservation (Ray		ain Compl	ex)	OSD/DCMO/DA/WHS						1.07	IOTROOTION GOOT INDEX
6. PERSONNEL		) PERMANE ENLISTED			2) STUDENT ENLISTED		OFFICE		3) SUPPORT	CIVILIAN	(4) TOTAL
a. AS OF 30 Sep 2017	OTTIOEK	ENLIGIES	OIVILIAIV	OTTIOLK	LIVEIGTED	OIVILIAI	OTTIOL	-10	LINEIGTED	ONILIAN	27,488
b. END FY 2022											27,488
7. INVENTORY DATA (\$000	0)										
a. TOTAL ACREAGE	a. TOTAL ACREAGE										
b. INVENTORY TOTAL AS	OF 30 Sep 2014										
c. AUTHORIZATION NOT Y	ET IN INVENTORY	•									
d. AUTHORIZATION REQUI	ESTED IN THIS PR	OGRAM (1,0	00)							23,65	0
e. AUTHORIZATION INCLU	DED IN FOLLOWIN	IG PROGRA	М							0	
f. PLANNED IN NEXT THRE	E PROGRAM YEA	RS								29,58	0
g. REMAINING DEFICIENC	Y									0	
h. GRAND TOTAL (1,000	0)									53,23	0
8. PROJECTS REQUESTED	O IN THIS PROGI	RAM									
(4) 00PF	a. CATEG		1	(0) 000	<b>-</b>		OST (00)		DESIGN	OTABT	OTATUS COMPLETE
(1) CODE	(2) PROJEC			(3) SCOF			·		DESIGN		STATUS COMPLETE
85210	Exterior Infra Security Im			22,63	34 SY	2	23,650		09/2	017	09/2018
9. FUTURE PROJECTS											
			<u></u>	. 500							
14185 Consolidation Maint	enance Complex	X.	<b>⊅</b> ∠8	,580							
10. MISSION OR MAJOR FU	JNCTIONS										
Raven Rock Mountain Com		n endurina	platform fr	om where	DOD can	execute i	ts missi	ion e	ssential fu	nctions in su	oport of continuity of
operations.	.,										
•											
11. OUTSTANDING POLLU	TION AND SAFE	TY DEFICII	ENCIES								
				(	(\$000)						
<ul><li>A. Air Pollution</li><li>B. Water Pollution</li></ul>					0 0						
C. Occupational Saf	fety and Health				0						
•											

1. COMPONENT					2. DATE	
	FY 2019 MILITARY	CONSTRUCTION	ON PRO	JECT DATA		
WHS	Febr	uary 2018				
3. INSTALLATION AND LOCA	TION	4. PROJEC	T TITLE			
Pentagon						
Arlington, VA		North '	Villag	e Secondar	y VACP and	Fencing
5. PROGRAM ELEMENT	6. CATEGORY CODE	7. PROJEC	T NUMBER	8	B. PROJECT COST	(\$000)
	141 13		8764	15	12,	,200
	9.	COST ESTIMATES	3			
	ITEM		UM	QUANTITY	UNIT COST	COST(\$000)
PRIMARY FACILITY						5,90
	ntrol Point (14113)		EA	1	3,839	(3,839)
Visitor Control B	uilding (14113)		SF	1,382	1,491	(2,061)
SUPPORTING FACILI						4,69
Electric Servic			LS			(130)
Water, Sewer, G			LS			(18)
<del>-</del>	Curbs And Gutters		LS			(215)
Storm Drainage	- (1 500)		LS			(36)
Site Imp(2,493)	Demo(1,799)		LS			(4,292)
ESTIMATED CONTRAC	m. GOGM					10 50
-						10,59
CONTINGENCY (5.00	웅)					53
SUBTOTAL		7.00.				11,12
	ECTION & OVERHEAD (5.	/ひを)				63
DESIGN/ROILD - DE	SIGN COST (4.0000%)					44
TOTAL REQUEST (RO	UNDED)					12,20
TOTAL REQUEST						12,20
FOUTPMENT FROM OT	HER APPROPRIATIONS (NO	N ADD)	1			(750)

### 10. Description of Proposed Construction

Construct a new permanent Vehicle Access Control Point (VACP) with gate arms, Active Vehicle Barriers, under vehicle screening systems, License Plate Readers, passive vehicle barriers, paving for access roadways and installation of pedestrian turnstile. Includes installation of security equipment, intrusion detection system, closed circuit television, fire alarm system, information system, backup power, uninterruptible power supply canopy with pier footer foundation, precast limestone veneer exterior, and lighting.

Construct Visitor Control Building and guard house slab on grade foundation, ballistic rated structure, mechanical and electrical systems, precast limestone veneer exterior, installation of IT and electrical service,

Department of Defense principles for high performance and sustainable building requirements will be included in the design and construction of the project in accordance with federal laws and Executive Orders.

206

1. COMPONENT				2. DATE		
	FY 2019 MILITARY CONS	TRUCTION PROJECT DATA				
WHS	Februar					
3. INSTALLATION AND LOCATION		4. PROJECT TITLE				
Pentagon						
Arlington, VA		North Village Seconda:	cy VAC	CP and Fencing		
5. PROGRAM ELEMENT	6. CATEGORY CODE	7. PROJECT NUMBER	8. PROJ	FECT COST (\$000)		
	141 13	87645		12,200		

10. Description of Proposed Construction (Continued)...

Supporting facilities include the demolition of the North Village perimeter fence and installation of a crash-rated fence including infrastructure to support lighting and intrusion detection, removal and backfill of the south abandoned waste water basin, demolition of the existing temporary pedestrian access control point and guard post, duct banks for power, telecom, IT, and security, connections for water, sewer utility services, storm drainage with Low Impact Development (LID) measures, concrete walkway, paving, curbs, gutters, exterior lighting, and landscaping.

Includes Anti-Terrorism/Force Protection (AT/FP) features and complies with AT/FP regulations, and physical security mitigation in accordance with DoD Minimum Anti-Terrorism Standards for Buildings. Low Impact Development and Chesapeake Bay Preservation Act pollutant reduction features will be included in the design and construction of this project as appropriate.

Facilities will be designed to meet or exceed the useful service life specified in DoD Unified Facility Criteria. Facilities will incorporate features that provide the lowest practical life cycle cost solutions satisfying the facility requirements with the goal of maximizing energy efficiency.

11. REQ: 1,382 SF ADQT: NONE SUBSTD: NONE

#### PROJECT:

Construct a new permanent ACP and security fencing at the North Village compound.

#### REQUIREMENT:

The Pentagon operates a North Village compound adjacent to the North Parking Lot which houses various support functions comprised of GS and contract employees for Washington Headquarters Services and the Pentagon Force Protection Agency. The North Village compound requires an ACP capable of verifying the credentials of and screening both visitors and employees who arrive at the North Village as pedestrians or in a vehicle. In addition, the ACP must integrate with the capabilities at other new vehicle and pedestrian ACPs recently constructed and approved for construction at the Pentagon in order to maximize operational and maintenance efficiency and cost effectiveness. Replacement of the North Village perimeter fence is required in conjunction with the ACP upgrade to secure the compound in compliance with DoD antiterrorism policy.

1. COMPONENT				2. DATE
WHS	FY 2019 MILITARY CONS	February 2018		
3. INSTALLATION AND LOCATION		4. PROJECT TITLE		
Pentagon				
Arlington, VA		North Village Secondar	cy VAC	CP and Fencing
5. PROGRAM ELEMENT	6. CATEGORY CODE	7. PROJECT NUMBER	8. PROJ	FECT COST (\$000)
	141 13	87645		12,200

#### CURRENT SITUATION:

The current temporary ACP was installed after 9/11 to quickly address security protocols in place at the time similar to other original, temporary vehicle and pedestrian ACPs around the Pentagon. The current ACP configuration contains a noncrash rated, motorized vehicle gate for access control, which does not meet current DoD antiterrorism policy. Lack of vehicles barriers make the ACP vulnerable to breaching and lack of a reject lane does not allow the attending officers the ability to securely and efficiently reject a vehicle that will not be permitted access to the secure area. The current ACP is comprised of a prefabricated metal guard booth with room for a single officer. It lacks the space to install and utilize standard screening equipment, and therefore, the ability to screen visitors such as at the Pentagon's main facility or the ability to screen employees when conditions require it. The current perimeter fence at the North Village compound is not crash rated and does not conform to current DoD antiterrorism standards.

#### IMPACT IF NOT PROVIDED:

Efficient, safe and secure screening and control of vehicles and pedestrians entering the North Village will not be achieved and the compound will continue to lack protection from vehicles breaching the perimeter fence.

#### ADDITIONAL:

Alternative methods of meeting this requirement have been explored during project development. This project is the only feasible option to meet the requirement. Mission requirements, operational considerations, and location are incompatible for joint use potential.

Washington Headquarters Services/Facilities Services Directorate/703-697-7241

#### 12. SUPPLEMENTAL DATA:

- A. Estimated Execution Data:
  - (1) Acquisition Strategy: Design-build
  - (2) Design Data:

(a)	Design or Request for Proposal (RFP) Started	OCT 2016
(b)	Percent of Design Completed as of JAN 2018	35
(c)	Design or RFP Complete	JAN 2018
(d)	Total Design Cost	692,556
(e)	Energy Study and/or Life Cycle Cost Analysis performed?	NO
(f)	Standard or Definitive Design Used?	NO

- (3) Construction Data:

1. COMPONENT							2. DATE	
WHS		FY 2019 MILITAE	RY CONS	TRUCTION PROJE	CT DATA		Echan	ary 2018
3. INSTALLATION AND LOCA	TTON			4. PROJECT TITLE			repru	ary 2010
Pentagon				1. 1.00201 11122				
Arlington, VA				North Village	Secondar	ry VAC	CP and F	encing
5. PROGRAM ELEMENT		6. CATEGORY CODE		7. PROJECT NUMBER		8. PROJ	ECT COST (	\$000)
1.0		141 13		87645			12,2	00
12. SUPPLEMENTAL	DATA	A: (Continued)	•					
A. Estimated Ex	ecuti	ion Data:						
(b) Cons	truct	tion Start						JUL 2019
(c) Cons	truct	tion Complete						JUL 2021
B. Equipment as appropriations:	socia	ated with this p	roject	which will be	provide	d from	m other	
appropriacions.					Fiscal	Year		
Equipment			Procur	ring	Appropri			Cost
Nomenclature				riation	Or Requ			(\$000)
Security Equipmen	.t		PF	RMRF	202	0		\$750
								210

1. COMPONENT							2. DATE	
ran o		FY 2019 MILITARY CONS	TRUCTION	PROJE	CT DATA		T - 1	2010
WHS							Februa	ry 2018
3. INSTALLATION AND LOCAT	TION		4. PROJECT	TITLE				
Pentagon Reservat	ion		Exterio	r Inf	rastructu	re	and Secui	rity
(Raven Rock Mounta	ain C	omplex)	Improve	ments				
5. PROGRAM ELEMENT		6. CATEGORY CODE	7. PROJECT	NUMBER		8. P	ROJECT COST	(\$000)
		852 10		88790			23,6	550
		9. COST	ESTIMATES					
		ITEM		UM	QUANTITY		UNIT COST	COST(\$000)
PRIMARY FACILITY								8,388
Organizational Vel	hicle	Parking (85210)		SY	22,6	34	74.33	(1,682)
Visitor Control Bu		2		SF	9	60	733.36	(704)
		Point (VACP) East (14		EA		1	2,593	(2,593)
Vehicle Access Cor	ntrol	Point (VACP) West (14	113)	EA		1	3,409	(3,409)
SUPPORTING FACILIT								12,922
Electric Service	e			LS				(2,045)
Water, Sewer, Ga				LS				(1,449)
Paving, Walks, (	Curbs	And Gutters		LS				(1,889)
Storm Drainage				LS				(2,272)
Site Imp(3,739)		(604)		LS				(4,343)
Information Syst				LS				(348)
Post Construction	on Aw	ard Services (PCAS)		LS				(576)
ESTIMATED CONTRACT	T COS'							21,310
CONTINGENCY (5.00%)							1,066	
SUBTOTAL								22,376
SUPERVISION, INSPECTION & OVERHEAD (5.70%)							1,274	
TOTAL REQUEST (ROUNDED)								24,000
TOTAL REQUEST								23,650
EQUIPMENT FROM OTH	HER A	PPROPRIATIONS(NON ADD)						(8,500)

# 10. Description of Proposed Construction

Construct additional parking utilizing a mix of asphalt paving and stone areas.

Construct a concrete masonry unit building with a standing seam roof that contains a lobby, two offices, and restroom.

Construct a VACP at the east entrance of the facility that consists of a guard booth, canopy, barriers, paving, storm drain system, lighting, building information systems, and security fencing.

Construct a VACP at the west entrance of the facility that consists of a guard booth, canopy, barriers, paving, storm drain system, lighting, building information systems, and security fencing.

Department of Defense principles for high performance and sustainable building requirements will be included in the design and construction of the project in accordance with Federal laws and Executive Orders.

Electrical services will include underground distribution to include conduit, cabling, and manholes to support new barriers, buildings, and lighting. This also includes new transformers and connections to existing emergency power sources.

Construct a new sanitary sewer line to connect buildings along the roadway to the facility's current sanitary sewer system to include the line, excavation, pumps, and lift stations. Sewer connections to existing buildings will be included.

211

1. COMPONENT			2. DATE			
	FY 2019 MILITARY CONST	RUCTION PROJECT DATA	T 1 0010			
WHS			February 2018			
3. INSTALLATION AND LOCATION	N	4. PROJECT TITLE				
Pentagon Reservatio	n	Exterior Infrastructure and Security				
(Raven Rock Mountai	n Complex)	Improvements				
5. PROGRAM ELEMENT	6. CATEGORY CODE	7. PROJECT NUMBER	8. PROJECT COST (\$000)			
	852 10	88790	23,650			

10. Description of Proposed Construction (Continued)...

Paving in various locations includes resurfacing of existing pavement, new paving in the parking areas and access roads, and along the roadway. Construction of curb and gutter for storm water management and passive security barriers. Replacement and addition of sidewalks along parking areas are also included.

Storm drainage included to accommodate the increase in non-porous surfaces, structures, and grading. Storm water management will follow guidance from state standards and studies.

Site Improvements will include replacement of security fencing along site perimeter, excavation for parking area, and slope/retaining structures.

Demolition includes the removal of asphalt, canopies, guard booth, fencing, and building debris.

Information Systems are included to support new construction and consists of cabling, conduit, and manholes.

Antiterrorism Measures will include passive and active vehicle barriers with comprehensive control systems, fencing, and electronic security surveillance. Facilities designed to meet or exceed the useful service life specified in DoD Unified Facility Criteria. Facilities will incorporate features that provide the lowest practical life cycle solutions satisfying the facility requirements with the goal of maximizing energy efficiency.

11. REQ: 29,447 SY ADQT: 6,813 SY SUBSTD: 22,634 SY

#### PROJECT:

Construct a new VACP at East Gate and West Gate, construct parking areas, visitor control building, sanitary sewer line, storm water system and erosion control measures, and security measures.

#### REOUIREMENT:

Raven Rock Mountain Complex requires two VACPs with the ability to vet vehicle traffic as well as perimeter fencing that meets ATFP criteria to enhance perimeter security. Parking is required to be increased to meet the requirements of DoD Directive 3020.26 Department of Defense Continuity Programs. Visitor control is required at East VACP in order to provide the capability to screen personnel at both site entrances. Sanitary sewer modernization is required to connect facilities near the East and West Gates with the existing wastewater infrastructure, in order to eliminate regular, manual collection of waste. The storm water system must be modernized to eliminate constant erosion to the site perimeter.

#### CURRENT SITUATION:

The existing ACPs at the east and west entrances are deteriorated and not sufficient for personnel to perform daily functions. Existing parking at the site cannot accommodate mission essential functions per DoD Directive. The current sanitary sewer system utilizes holding tanks that do not connect all facilities to the existing waste water system and requires transfer of material by trailer to the wastewater treatment facility. Due to the antiquated design of the existing storm water system at the site, constant repair of erosion damage to fencing and roadways is required. Water leaving the site presents a risk of damage to private property below.

212

1. COMPONENT			2. DATE	
WHS	FY 2019 MILITARY	February 2018		
3. INSTALLATION AND LOCAL	FION	4. PROJECT TITLE	•	
Pentagon Reservat (Raven Rock Mount		Exterior Infrastructure and Security Improvements		
5. PROGRAM ELEMENT	6. CATEGORY CODE	7. PROJECT NUMBER	8. PROJECT COST (\$000)	
	852 10	88790	23,650	
TMDACT IF NOT DROV	AIDED:	_		

#### IMPACT IF NOT PROVIDED:

Force protection officers will continue to use security devices and facilities that are inadequate in meeting site security. In addition, the site will also continuously repair erosion damage to the fencing and roadways caused by an inadequate storm water system that will continue to deteriorate and discharge water onto neighboring private property causing damage. The sanitary sewer system will continue to require an inadequate work around to convey materials to the treatment plant. The site will remain deficient for parking available when called upon to perform its essential DoD mission.

#### ADDITIONAL:

(3)

Alternative methods of meeting this requirement have been explored and this project is the only feasible option to meet the requirement. Mission Requirements, operational considerations, and location are incompatible for joint use potential.

Washington Headquarters Services/Facilities Services Directorate/ 703-697-7241

#### 12. SUPPLEMENTAL DATA:

#### A. Estimated Execution Data:

- (1) Acquisition Strategy: Design-bid-build
- (2) Design Data:

(a)	Design or Request for Proposal (RFP) Started	SEP	2017
(b)	Percent of Design Completed as of JAN 2017		35%
(c)	Design or RFP Complete	SEP	2018
(d)	Total Design Cost		2,365
(e)	Energy Study and/or Life Cycle Cost Analysis performed?		NO
(f)	Standard or Definitive Design Used?		NO
Const	cruction Data:		
(a) Co	ontract Award	MAR	2019
(b) Co	onstruction Start	MAY	2019

B. Equipment associated with this project which will be provided from other appropriations:

(c) Construction Complete.....

Equipment	Procuring	Fiscal Year	Cost
Nomenclature	Appropriation	Appropriated Or Requested	(\$000)
Security Equipment	PRMRF	2019	1,645
Security Equipment	PRMRF	2020	2,990
Security Equipment	PRMRF	2021	650
Information Systems	PRMRF	2019	855
Information Systems	PRMRF	2020	1,985
Information Systems	PRMRF	2021	350
Loading Dock Equipment	PRMRF	2020	25

OCT 2021

# FY2019 Energy Resilience and Conservation Investment Program Project List

Project No.	Location	<u>State</u>	Project Description	Project Cost (\$000)	<u>SIR</u> <sup>1</sup>
Army	Fort Cill	OK	lustell Cohetation Interconnection	ć0 <b>7</b> 00	0.4
92569 82012	Fort Sill USAG Italy/Caserma Del Din	OK Italy	Install Substation Interconnection Upgrade Del Din Central Energy Plant with	\$8,700 \$4.450	0.4 2.9
82012	OSAG Italy/Casellila Del Dill	italy	Battery and Thermal Storage	Ş <del>4</del> ,450	2.5
88730	Camp Williams	UT	Install Microgrid, 800 kW Generator, and 1.7 MW Wind Turbine	\$6,800	1.8
89168	USAG Italy/Camp Ederle	Italy	Convert Steam Lines to Hot Water	\$3,600	2.1
87125	USAG Benelux/Chievres	Belgium	Convert Heating and Lighting Systems	\$4,050	1.7
92009	Ceiba Armed Forces Reserve Center / Puerto Rico	Puerto Rico	Install 650 kW PV Solar Array	\$3,600	1.4
Army Program Totals			6 Projects	\$31,200	1.5
<u>USN</u>					
P234	NSA South Potomac	MD	IH Water Project -North Production	\$15,188	2.5
P993	NSA Bahrain	Bahrain	Electrical Distribution System LSA/ FL (ISA)	\$27,330	2.1
P1003	NAVBASE Coronado / San Clemente Island Site	CA	SCI Wind Turbines	\$21,010	1.0
P-828	Great Lakes Naval Station	IL	NSGL Smart Energy	\$8,940	1.2
<b>USN Program Totals</b>			4 Projects	\$72,468	1.7
USAF					
GLEN191301	Schriever AFB	CO	Upgrade to Microgrid Part 2, Bldg 600	\$15,002	2.3
UHHZ120964	Robins AFB	GA	Repair/Upgrade Pamper Plant System	\$4,450	15.4
CURZ149601	Burlington ANGB	VT	Install Solar Panels	\$2,000	1.3
DJCF179390	Channel Islands ANGS	CA	Construct Energy Resilient System	\$3,500	1.0
BAEY1056834	Beale AFB	CA	Construct 2 MW Solar PV Array	\$4,957	0.7
WWCX173002	Thule AB	Greenland	Install EMCS	\$6,000	2.5
USAF Program Totals			6 Projects	\$35,909	3.6
<u>USMC</u>					
P-975	MCLB Albany	GA	Replace Hardness Treatment in Water	\$10,015	1.3
USMC Program Totals			1 Project	\$10,015	1.3
DHA					
P-1702	Navy Expeditionary Medical Support Command, Williamsburg - Cheatham Annex	- VA	Lighting Improvement at Cheatham Annex, Warehouse, Building CAD 565	\$408	2.1
DHA Program Totals			1 Project	\$408	2.1
<b>ERCIP Program Totals</b>			18 Projects	\$150,000	2.10
<sup>1</sup> SIR is Savings to Invest	tment Ratio (\$ est. discounted lifetin	ne savings / \$	invested)		
			Energy Resilience Projects (11 Projects)	\$ 113,387	2.26
			Energy Conservation Subtotal (7 Projects)	\$ 36,613	1.58

1. COMPONENT	F	Y 2019 MILITARY CON	STRUCTION	N PR	OCRAM		2. DATE	
	<u>k</u> r	1 2017 MILITARI COL	SIKUUII	J11 1 100	JGK/M1			2010
							rebrua	ary 2018
3. INSTALLATION AND LOCAT	TION	4. COMMAND						ONSTRUCTION
Various		Secretary of Defense	;				COST IN	
		-					Vario	ous
6. PERSONNEL STRENGTH	PFR	MANENT	STUDENTS		SLIDE	PORTEI	<b>1</b>	
			ENLIST	CIVIL		NLIST	CIVIL	TOTAL
A.	OITICER E	NLIST CIVIL OFFICER	LIVLID I	CIVIL	OTTICER E.	VLID I	CIVIL	TOTAL
В.								
		7. INVENTO	RY DATA (\$0	00)	<u> </u>			
A. TOTAL AREA.								
B. INVENTORY TOTAL AS OF								
C. AUTHORIZATION NOT YET								
D. AUTHORIZATION REQUEST			10,000					
E. AUTHORIZATION INCLUDE		VING PROGRAM						
F. PLANNED IN NEXT THREE	YEARS							
G. REMAINING DEFICIENCY								
H. GRAND TOTAL			10,000					
8. PROJECTS REQUESTED IN 7	THIS PROGR <i>I</i>	AM:						
CATEGORY PROJECT CODE NUMBER		PROJECT TITLE			COST (\$000)		DESIGN START	STATUS COMPLETE
	efense Level C	ontingency Construction			\$10,000		Various	Various
9. FUTURE PROJECTS								
CATEGORY CODE		PROJECT TITLE			COST (\$000)			
Various Defense Level Co	ontingency Cor				\$40,000			
10. MISSION OR MAJOR FUNCT	TION							
Various								
11. OUTSTANDING POLLUTIO Not Applicable	N AND SAFE	TY DEFICIENCIES			(\$000)			
A. AIR POLLUTION					(φυσυ)			
B. WATER POLLUTION								
C. OCCUPATIONAL SAFE	ETY AND HEA	LTH						

1. Component	FY 201	19 MILITARY CONS	TRUC	TION	PROJ	ECT	DATA	2. Date February 2018
3. Installation and Lo	cation/UIC:			4. P	roject	Title	:	
Various				C	ontingeno	y Con	struction	
5. Program Element		6. Category Code	7. Proj	ect Nur	nber	8. Pro	oject Cost (\$00	00)
01095111	)	N/A		N/A				
		9. COST 1	FSTIMA?	rec			Approp:	\$10,000
		Item	EST IIVIA	U/M	Quant	ity	Unit Cost	Cost (\$000)
Construction of facilit		of operations vital to the secured States	rity of the			•		\$10,000
10. Description of P	roposed Cor	nstruction						
The authority for the and Appropriations	deemed inches constructions Committee	ents. This amount is require consistent with national section of these facilities is proves of the House and Senate vectors to undertake constru	urity intervided by S will be no	ests. Section tified b	2804 of by the Sec	10 U.S	S.C. Both the	e Armed Services
1								
12. Supplemental I	Data:							

1. COMPONENT	F	Y 2019 MIL	ITARY CON	STRUCTI	ON PRO	OGRAM		2. DATE F	ebruary 2018
3. INSTALLATION AND LOCA	ATION	4. COMMA	AND						CONSTRUCTION
			Secretary	of Defense	e			COST INDEX	
Various								Vario	ous
6. PERSONNEL STRENGTH	DED	RMANENT		STUDENTS		C)	UPPORTE	D	
0. PERSONNEL STRENGTH			U OFFICER		CIVIL				TOTAL
A.	OFFICER 1	ENLIST CIV	IL OFFICER	ENLIST	CIVIL	OFFICER	ENLIST	CIVIL	TOTAL
B.									
		7	. INVENTORY	DATA (\$000	)				
A. TOTAL AREA.									
B. INVENTORY TOTAL AS C	)F								
C. AUTHORIZATION NOT YI	ET IN INVENTO	ORY							
D. AUTHORIZATION REQUE	ESTED IN THIS	PROGRAM							
E. AUTHORIZATION INCLUI	DED IN FOLLO	WING PROGRA	AM						
F. PLANNED IN NEXT THRE	E YEARS								
G. REMAINING DEFICIENCY	<i>Y</i>								
H. GRAND TOTAL									
8. PROJECTS REQUESTED IN	THIS PROGRA	M:							
CATEGORY PROJECT CODE NUMBER		PRO	JECT TITLE			COST (\$000)		DESIGN START	STATUS COMPLETE
Various	Minor Construc	etion				61,487		N/A	N/A
9. FUTURE PROJECTS									
CATEGORY						COST			
CODE Various Minor Constru	ction (FY 2020-2	PROJECT T	ITLE			(\$000) 201,922			
various winior constru	Ction (1 1 2020-2	2023)				201,722			
10. MISSION OR MAJOR FUNC	CTION								
Various	ION AND CAE	TV DEELCIENC	NIEC						
	ION AND SAFE	ETT DEFICIENC	IES						
None									
10. MISSION OR MAJOR FUNC Various 11. OUTSTANDING POLLUT None		ETY DEFICIENC	CIES						

1. Component	FY 2019 MILITARY CONSTRUCTION PROJECT DATA						2. Date February 2018				
3. Installation and Lo	3. Installation and Location/UIC:						4. Project Title				
Various					Minor Construction						
5. Program Element	5. Program Element 6. Category Code			7. Proj	ect Nun	nber	8. Pro	oject Cost (\$000	))		
N/A		N/A		N/A \$61,			\$61,4	,487			
9. COST ESTIMATES											
Item					U/M	Quant	ity	Unit Cost	Cost (\$000)		
Unspecified Minor (	Construction				LS				\$61,487		
Defense Health A	Agency		(5,0	000)							
Defense Logistic	s Agency		(17,3)	366)							
Missile Defense	Agency		(10,0	(000							
Joint Chiefs of St	taff		(12,4	479)							
U.S. Special Ope	rations Com	mand	(13,6	542)							
Defense Level Activities (3,				000)							

# 10. Description of Proposed Construction

Budget Subactivity: Unspecified Minor Construction

Unspecified minor military construction (UMC) projects authorized by Title 10 USC Wction 2805 and funded by Defense-wide appropriations.

# 11 Requirement:

New and expanded facilities supporting Defense-wide missions with a cost up to \$6,000,000 adjusted for location (not to exceed \$10,000,000) within the U.S. and territories, and up to \$6,000,000 elsewhere. The \$61,487,000 for FY 2019 is considered a reasonable estimate to provide the numerous Defense Agencies and Activities flexibility in managing their construction programs. A lump sum amount of \$12,479,000 is included to support exercise related construction projects for JCS sponsored exercises.

## 12. Supplemental Data:

- a. Estimated design data: Not applicable.
- b. Equipment provided from other appropriations: Not applicable.

. COMPONENT	FY 2019 MILIT	'ARY CONS'	TRUCTIO	ON PR	OGRAM			ebruary 2018
. INSTALLATION AND LOCATION	4. COMMAN	D					5. AREA C	CONSTRUCTION
Various			Vario					
C DEDGONNEL CEDENCELL D	EDA (A NIENTE	G	THEFNE			LIDDODÆE		
	ERMANENT		TUDENTS	CIVIII		UPPORTE		TOTAL
OFFICER A.	ENLIST CIVIL	OFFICER	ENLIST	CIVIL	OFFICER	ENLIST	CIVIL	TOTAL
B.								
		7. INVENTORY	Z DATA (\$0	00)				
A. TOTAL AREA.								
B. INVENTORY TOTAL AS OF								
C. AUTHORIZATION NOT YET IN INVEN	TORY							
D. AUTHORIZATION REQUESTED IN TH	IS PROGRAM							
E. AUTHORIZATION INCLUDED IN FOLI	OWING PROGRAM	I						
F. PLANNED IN NEXT THREE YEARS								
G. REMAINING DEFICIENCY								
H. GRAND TOTAL								
8. PROJECTS REQUESTED IN THIS PROC	GRAM:							
CATEGORY PROJECT CODE NUMBER Various Planning and		CT TITLE			COST (\$000) 195,345		DESIGN START N/A	STATUS COMPLETE N/A
9. FUTURE PROJECTS								
CATEGORY		. F			COST			
CODE Various Planning and Design (FY 20)	PROJECT TIT 20-2023)	LE			(\$000) 951,977			
0. MISSION OR MAJOR FUNCTION								
J/A								
11. OUTSTANDING POLLUTION AND SA	FETY DEFICIENCIE	ES						
N/A					(\$000)	ı		
A. AIR POLLUTION								
B. WATER POLLUTION  C. OCCUPATIONAL SAFETY AND I	IE A I TU							
C. OCCUPATIONAL SAFETY AND F	ILALIII							

	9 MILITARY CON	ISTRUC	TION	PROJ	ECT	DATA	2. Date February 2018
3. Installation and Location/UIC:						<u> </u>	
Various						and Desig	gn
	6. Category Code	7. Pro	ject Num	ber	8. Pro	ject Cost (\$00	0)
	N/A		N/A			\$195	,345
L	9. COS	Γ ESTIMA	TES		l .		
ncy Systems Age gency ncy ons Comman arters Service	(55,699) ency (496) (42,705) (14,184) d (55,925)			Quant	,		Cost (\$000) \$175,717
1	ncy Systems Ago gency ency ons Comman	6. Category Code  N/A  9. COST  Item  1. (55,699)  Systems Agency (496)  gency (42,705)  Incy (14,184)  Incompany (55,925)  Incy (2,036)  Incompany (2,036)  Incompany (14,300)	6. Category Code   7. Pro  N/A	6. Category Code	6. Category Code	6. Category Code	

# 10. Description of Proposed Construction

Funds are to be utilized for preparing plans and specifications for construction of the Defense Agencies and Secretary of Defense Activities.

# 11 Requirement:

The estimated costs for most projects do not include any amounts for feasibility studies, preliminary engineering or final plans and specifications. The accomplishment of the planning and design effort required to develop and execute the construction program for the Defense Activities is dependent on the provision of funds proposed by this item.

FY 2019 Defense Level funding covers planning and design for various defense activities, planning and design associated with exercise related construction, and covers efforts across the Department to standardize and distribute uniform design criteria.

The FY 2019 budget request continues to separately identify planning and design funding associated with the Energy Resilience and Conservation Investment Program (ERCIP). The FY 2019 ERCIP program is funded at \$150 million, and \$10 million is specifically requested for planning and design to cover the design activities necessary to support this program.

	State	Fiscal			TOA
Organization	Country	Year	Location Title	Line Item Title	Amount
DEFW	ZU	2019	Unspecified Worldwide Locations	Contingency Construction	10,000
DEFW	ZU	2019	Unspecified Worldwide Locations	Energy Resilience and Conserv. Invest. Prog.	150,000
DEFW	ZU	2020	Unspecified Worldwide Locations	Contingency Construction	10,000
DEFW	ZU	2020	Unspecified Worldwide Locations	Energy Resilience and Conserv. Invest. Prog.	150,000
DEFW	ZU	2021	Unspecified Worldwide Locations	Contingency Construction	10,000
DEFW	ZU	2021	Unspecified Worldwide Locations	Energy Resilience and Conserv. Invest. Prog.	150,000
DEFW	ZU	2022	Unspecified Worldwide Locations	Contingency Construction	10,000
DEFW	ZU	2022	Unspecified Worldwide Locations	Energy Resilience and Conserv. Invest. Prog.	150,000
DEFW	ZU	2023	Unspecified Worldwide Locations	Contingency Construction	10,000
DEFW	ZU	2023	Unspecified Worldwide Locations	Energy Resilience and Conserv. Invest. Prog.	150,000
DHA	GB	2019	Guantanamo Bay	Working Dog Treatment Facility Replacement	9,080
DHA	GY	2019	Rhine Ordnance Barracks	Medical Center Replacement Inc. 8	319,589
DHA	NC	2019	New River	Amb Care Center/Dental Clinic Replacement	32,580
DHA	UK	2019	Croughton RAF	Ambulatory Care Center Addition/Alteration	10,000
DHA	AZ	2020	Fort Huachuca	Ambulatory Care Center Replacement	89,220
DHA	CA	2020	Camp Pendleton	Ambulatory Care Center Replacement	22,250
DHA	GY	2020	Geilenkirchen AB	Ambulatory Care Center Replacement	27,620
DHA	HI	2020	Joint Base Pearl Harbor-Hickam	Veterinary Treatment Fac Clinic Replacement	18,140
DHA	HI	2020	Schofield Barracks	Ambulatory Care Center Alt & Parking Garage	138,060
DHA	MD	2020	Bethesda Naval Hospital	Education and Research Building Add/Alt	326,600
DHA	MD	2020	Bethesda Naval Hospital	MEDCEN Addtion/Alteration Incr 4	176,200
DHA	MD	2020	Frederick	Med Research Acquisition Blg Replacement	27,660
DHA	MD	2020	Patuxent River	Ambul Care Center/Dental Clinic Replacement	66,530
DHA	SC	2020	Charleston	Consolidated Storage & Distribution Center	26,450
DHA	UK	2020	Royal Air Force Lakenheath	Hospital Replacement	27,120
DHA	WA	2020	Joint Base Lewis-Mcchord	Ambulatory Care Center	15,900
DHA	CA	2021	Miramar	Dental Clinic Replacement	62,200
DHA	GB	2021	Guantanamo Bay	Hospital Replacement	268,600
DHA	MD	2021	Bethesda Naval Hospital	Education and Research Building Add/Alt	160,000
DHA	WA	2021	Oak Harbor	Hospital Replacement (Oak Harbor)	160,700
DHA	AZ	2022	Davis-Monthan AFB	Amb Care Center /Dental Clinic Replacement	91,700
DHA	CA	2022	Camp Pendleton	Ambulatory Care Center Replacement	28,700
DHA	MO	2022	Fort Leonard Wood	Hospital Replacement Phase 2	138,200
DHA	UK	2022	Royal Air Force Lakenheath	Hospital Replacement Phase 2	244,400
DHA	CA	2023	Camp Pendleton	Working Dog Clinic/Food Inspection Replaceme	14,700
DHA	CO	2023	Fort Carson	Ambulatory Care Center	13,680
DHA	HI	2023	Joint Base Pearl Harbor-Hickam	Ambulatory Care Center Replacement	256,700
DHA	NC	2023	Fort Bragg	Amb Care Center / Behavioral Health Clinic	20,800
DHA	SC	2023	Beaufort	Hospital Replacement	166,200

	State	Fiscal			TOA
Organization	Country	Year	Location Title	Line Item Title	Amount
DHA	TX	2023	Joint Base San Antonio	Cosolidated Med Training Center Repalcement	12,800
DHA	VA	2023	Portsmouth	Ambulatory Care Center Repalcement	26,200
DISA	ZU	2020	Unspecified Worldwide Locations	DISA Construction	33,174
DISA	ZU	2021	Unspecified Worldwide Locations	DISA Construction	2,642
DISA	ZU	2022	Unspecified Worldwide Locations	DISA Construction	2,642
DISA	ZU	2023	Unspecified Worldwide Locations	DISA Construction	2,708
DLA	AK	2019	Joint Base Elmendorf-Richardson	Operations Facility Replacement	14,000
DLA	AR	2019	Little Rock AFB	Hydrant Fuel System Alterations	14,000
DLA	CA	2019	Defense Distribution Depot-Tracy	Main Access Control Point Upgrades	18,800
DLA	JA	2019	Iwakuni	Fuel Pier	33,200
DLA	JA	2019	Kadena AB	Truck Unload Facilities	21,400
DLA	ME	2019	Kittery	Consolidated Warehouse Replacement	11,600
DLA	NJ	2019	Joint Base Mcguire-Dix-Lakehurst	Hot Cargo Hydrant System Replacement	10,200
DLA	OK	2019	Mcalester	Bulk Diesel System Replacement	7,000
DLA	TX	2019	Joint Base San Antonio	Energy Aerospace Operations Facility	10,200
DLA	TX	2019	Red River Army Depot	General Purpose Warehouse	71,500
DLA	VA	2019	Joint Base Langley-Eustis	Fuel Facilities Replacement	6,900
DLA	VA	2019	Joint Base Langley-Eustis	Ground Vehicle Fueling Facility Replacement	5,800
DLA	WA	2019	Joint Base Lewis-Mcchord	Refueling Facility	26,200
DLA	GU	2020	Def Fuel Support Point Guam	Construct Refueling Facility Xray Wharf	12,400
DLA	GY	2020	Ramstein AB	Construct Vehicle Fueling Facility	4,100
DLA	GY	2020	Stuttgart	Replace Retail Fuel Station	2,400
DLA	JA	2020	Iwakuni	Construct Bulk Storage Tanks (PH-2)	23,700
DLA	JA	2020	Yokosuka	Reconstruct Fuel Wharf	16,400
DLA	JA	2020	Yokota AB	Construct Bulk Storage Tanks	148,800
DLA	MS	2020	Columbus	Replace Fuel Facilities, B1918	12,600
DLA	ОН	2020	Wright-Patterson AFB	Replace Hydrant Fueling System	21,700
DLA	OK	2020	Tulsa lap	Construct Fuels Storage Complex	15,900
DLA	RI	2020	Quonset State Airport	Replace Fuels Storage Complex	8,100
DLA	SD	2020	Ellsworth AFB	Replace Hydrant Fuel System	19,500
DLA	TK	2020	Incirlik AB	Construct Hydrant Fuel System, "B" Ramp	25,000
DLA	VA	2020	Richmond	Operations Center (Phase 2)	98,800
DLA	AL	2021	Anniston Army Depot	Replace Demilitarization Facility	5,000
DLA	CA	2021	Beale AFB	Replace Hydrant Fueling System	25,100
DLA	PA	2021	Def Distribution Depot New Cumberland	General Purpose Warehouse (730)	56,000
DLA	SD	2021	Mitchell	Replace POL Facilities	54,750
DLA	SP	2021	Rota	Replace Bulk Tank Farm (PH-1 of 4)	65,000
DLA	TX	2021	Fort Hood	Replace Fueling Facility	28,500
DLA	WA	2021	Manchester	Replace Bulk Storage Tanks (Phase 1)	66,000

	State	Fiscal			TOA
Organization	Country	Year	Location Title	Line Item Title	Amount
DLA	AL	2022	Anniston Army Depot	Replace General Pupose Warehouse	21,000
DLA	CA	2022	Beale AFB	Construct Bulk Tank	8,000
DLA	HI	2022	Joint Base Pearl Harbor-Hickam	Construct General Purpose Warehouse	55,000
DLA	ID	2022	Mountain Home AFB	Replace Hydrant System	16,000
DLA	WA	2022	Joint Base Lewis-Mcchord	Replace Fuel Facilities (Lewis Main & North)	14,700
DLA	WK	2022	Wake Island	Replace Fuel OPS Bldg 1509	1,800
DLA	AK	2023	Eielson AFB	Replace Fuels Operation & Lab	4,200
DLA	CA	2023	Barstow	Construct Concrete Lot 490	4,000
DLA	CA	2023	Travis AFB	Construct Military Service Station	4,500
DLA	CA	2023	Twentynine Palms, California	Construct Fuel Facility Camp Wilson	10,900
DLA	CO	2023	Fort Carson	Construct General Purpose Warehouse	20,000
DLA	FL	2023	Macdill AFB	Construct Hydrant System	5,300
DLA	GY	2023	Ramstein AB	Consolidate Fuel Operations Facility	3,400
DLA	JA	2023	Atsugi	Construct Bulk StorageTank	17,600
DLA	JA	2023	Iwakuni	Construct Bulk Storage Tanks (PH-3)	15,000
DLA	JA	2023	Kadena AB	Upgrade Refuler Parking Area	5,600
DLA	JA	2023	Misawa AB	Construct Truck Offload Facility	6,400
DLA	JA	2023	Okinawa	Construct Truck Offload System	4,300
DLA	JA	2023	Yokosuka	Replace GV Fuel Facility	4,800
DLA	MO	2023	Whiteman AFB	Replace Flight Line Fill Station	12,200
DLA	MT	2023	Great Falls IAP	Replace Fuel Complex	16,500
DLA	SD	2023	Ellsworth AFB	Replace Hydrant System South Ramp	28,000
DLA	TX	2023	Corpus Christi	Construct General Purpose Warehouse	45,000
DLA	TX	2023	Dyess Air Force Base	Replace Pump Station	10,600
DLA	WA	2023	Manchester	Replace Bulk Storage Tanks, (PH-2)	56,271
DODEA	BE	2019	Chievres AB	Europe West District Superintendent's Office	14,305
DODEA	GY	2019	Kaiserlautern AB	Kaiserslautern Middle School	99,955
DODEA	GY	2019	Weisbaden	Clay Kaserne Elementary School	56,048
DODEA	JA	2019	Camp Mctureous	Bechtel Elementary School	94,851
DODEA	JA	2019	Yokosuka	Kinnick High School	170,386
DODEA	KY	2019	Fort Campbell	Ft Campbell Middle School	62,634
DODEA	GY	2020	Baumholder	Baumholder ES	50,000
DODEA	GY	2020	Kaiserlautern AB	Kaiserslautern DSO	12,000
DODEA	GY	2020	Landstuhl	Landstuhl ES/MS	55,472
DODEA	GY	2020	Ramstein AB	EIC Project-New School	64,000
DODEA	JA	2020	Yokota AB	Yokota DSO	12,000
DODEA	GY	2021	Ramstein AB	EIC Project-New School	64,000
DODEA	GY	2021	Ramstein AB	EIC Project-New School	64,000
DODEA	JA	2021	Kadena AB	Kadena HS	156,013

	State	Fiscal			TOA
Organization	Country	Year	Location Title	Line Item Title	Amount
DODEA	NC	2021	Fort Bragg	Albritton MS	42,000
DODEA	GA	2022	Fort Benning	Benning DSO	12,000
DODEA	GY	2022	Baumholder	Baumholder MS/HS	40,000
DODEA	JA	2022	Kadena AB	Stearley Heights Elementary School	116,000
DODEA	JA	2022	Yokota AB	Mendel ES	80,000
DODEA	NC	2022	Fort Bragg	Ft Bragg DSO	12,000
DODEA	GY	2023	Stuttgart	Patch MS	45,000
DODEA	JA	2023	Yokosuka	Sullivans ES	82,000
DODEA	JA	2023	Yokota AB	Yokota West ES	46,000
DODEA	PR	2023	Fort Buchanan	Antilles HS	66,000
DODEA	TK	2023	Ankara	Ankara EHS	20,000
DODEA	TK	2023	Incirlik AB	Incirlik EHS	53,000
MDA	AK	2019	Clear AFS	Long Range Discrim Radar Sys Complex Ph2	174,000
MDA	AK	2019	Fort Greely	Missile Field #1 Expansion	8,000
MDA	ZU	2021	Unspecified Worldwide Locations	Homeland Defense Radar (HDR) - Hawaii	138,000
MDA	ZU	2022	Unspecified Worldwide Locations	Homeland Defense Radar (HDR) - Hawaii	183,000
MDA	ZU	2022	Unspecified Worldwide Locations	MRDR System Complex, Phase 1	365,965
MDA	ZU	2022	Unspecified Worldwide Locations	Pacific IDT	90,000
MDA	AL	2023	Redstone Arsenal	Consolidated Test Center	181,260
NGA	MO	2019	St Louis	Next NGA West (N2W) Complex Phase 1 Inc. 2	213,600
NGA	MO	2019	St Louis	Next NGA West (N2W) Complex Phase 2 Inc. 1	110,000
NGA	MO	2020	St Louis	Next NGA West (N2W) Complex Phase 2 Inc. 2	337,800
NSA	MD	2019	Fort Meade	Mission Support Operations Warehouse Facility	30,000
NSA	MD	2019	Fort Meade	NSAW Recapitalize Building #2 Inc 4	218,000
NSA	MD	2019	Fort Meade	NSAW Recapitalize Building #3 Inc 1	99,000
NSA	MD	2020	Fort Meade	NSAW Recapitalize Building #3 Inc 2	426,000
NSA	MD	2021	Fort Meade	Archive	98,000
NSA	MD	2021	Fort Meade	NSAW Recapitalize Building #3 Inc 3	250,000
NSA	MD	2022	Fort Meade	CAO Mission	195,000
NSA	MD	2022	Fort Meade	NSAW Recap Building 3A	39,000
NSA	MD	2022	Fort Meade	NSAW Recap Building 4, Incr 1	154,000
NSA	MD	2023	Fort Meade	NSAW Recap Building 4, Incr 2	348,556
SOCOM	CA	2019	Camp Pendleton	SOF EOD Facility - West	3,547
SOCOM	CA	2019	Camp Pendleton	SOF Human Performance Training Center-West	9,049
SOCOM	CA	2019	Coronado	SOF ATC Applied Instruction Facility	14,819
SOCOM	CA	2019	Coronado	SOF ATC Training Facility	18,329
SOCOM	CA	2019	Coronado	SOF Close Quarters Combat Facility	12,768
SOCOM	CA	2019	Coronado	SOF NSWG-1 Operations Support Facility	25,172
SOCOM	CO	2019	Fort Carson	SOF Human Performance Training Center	15,297

	State	Fiscal			TOA
Organization	Country	Year	Location Title	Line Item Title	Amount
SOCOM	CO	2019	Fort Carson	SOF Mountaineering Facility	9,000
SOCOM	GY	2019	Baumholder	SOF Joint Parachute Rigging Facility	11,504
SOCOM	KY	2019	Fort Campbell	SOF Air/Ground Integ. Urban Live Fire Range	9,091
SOCOM	KY	2019	Fort Campbell	SOF Logistics Support Operations Facility	5,435
SOCOM	KY	2019	Fort Campbell	SOF Multi-Use Helicopter Training Facility	5,138
SOCOM	NC	2019	Fort Bragg	SOF Replace Training Maze and Tower	12,109
SOCOM	NC	2019	Fort Bragg	SOF SERE Resistance Training Lab. Complex	20,257
SOCOM	VA	2019	Dam Neck	SOF Magazines	8,959
SOCOM	VA	2019	Fort A.P. Hill	Training Campus	11,734
SOCOM	VA	2019	Fort Belvoir	Human Performance Training Center	6,127
SOCOM	VA	2019	Humphreys Engineer Center	Maintenance and Supply Facility	20,257
SOCOM	XC	2019	Classified Location	Battalion Complex, PH2	49,222
SOCOM	AZ	2020	Yuma	SOF Hangar	32,410
SOCOM	AZ	2020	Yuma	SOF Military Free Fall Advanced Training Comp	44,485
SOCOM	FL	2020	Eglin AFB	SOF Combined Squadron Operations Facility	15,935
SOCOM	FL	2020	Hurlburt Field	SOF AMU & Weapons Hangar	74,473
SOCOM	FL	2020	Hurlburt Field	SOF Combined Squadron Operations Facility	15,368
SOCOM	FL	2020	Hurlburt Field	SOF Maintenance Training Facility	16,754
SOCOM	GY	2020	Baumholder	SOF Battalion Annex	7,152
SOCOM	GY	2020	Baumholder	SOF Operations Annex	16,958
SOCOM	GY	2020	Baumholder	SOF Support Annex	11,276
SOCOM	HI	2020	Pearl City	SOF Undersea Operational Training Facility	47,898
SOCOM	NC	2020	Camp Lejeune	SOF Marine Special Operations Regiment HQ	13,306
SOCOM	NC	2020	Fort Bragg	SOF Assessment and Selection Training Complex	9,833
SOCOM	NC	2020	Fort Bragg	SOF Group Headquarters	19,859
SOCOM	NC	2020	Fort Bragg	SOF Human Performance Training Center	17,292
SOCOM	NC	2020	Fort Bragg	SOF Operations Building	5,000
SOCOM	NC	2020	Fort Bragg	SOF Operations Facility	3,475
SOCOM	NC	2020	Fort Bragg	SOF Operations Support Bldg.	12,908
SOCOM	VA	2020	Dam Neck	SOF Demolition Training Compound Expansion	11,618
SOCOM	VA	2020	Dam Neck	SOF Operations Building Addition	11,554
SOCOM	VA	2020	Joint Expeditionary Base Little Creek - Story	SOF Human Performance Training Center	14,288
SOCOM	VA	2020	Joint Expeditionary Base Little Creek - Story	SOF NSWG-10 Operations Facility	15,721
SOCOM	VA	2020	Joint Expeditionary Base Little Creek - Story	SOF NSWG-2 JSOTF Operations Facility	7,795
SOCOM	VA	2020	Joint Expeditionary Base Little Creek - Story	SOF NSWG-2 ST Operations Facility	1,442
SOCOM	WA	2020	Joint Base Lewis-Mcchord	SOF 22 STS Operations Facility	44,209
SOCOM	WA	2020	Joint Base Lewis-Mcchord	SOF Consolidated Rigging Facility	24,824
SOCOM	WA	2020	Keyport	SOF Coldwater Training/Austere Environment Fa	11,062
SOCOM	ZC	2020	Classified Location	Battalion Complex, Ph 3	71,890

	State	Fiscal			TOA
Organization	Country	Year	Location Title	Line Item Title	Amount
SOCOM	ZC	2020	Classified Location	SOF Operations Bldg.	70,000
SOCOM	AZ	2021	Yuma	SOF Ready Building	12,877
SOCOM	CA	2021	Coronado	SOF ATC Operations Support Facility	14,605
SOCOM	CA	2021	Coronado	SOF SERE Training Facility	15,193
SOCOM	CO	2021	Fort Carson	SOF Vehicle Maintenance Shop	10,020
SOCOM	FL	2021	Hurlburt Field	SOF Combat Aircraft Parking Apron-North	36,688
SOCOM	FL	2021	Hurlburt Field	SOF Special Tactics Operations Facility	42,572
SOCOM	GA	2021	Fort Benning	SOF Human Performance Training Center	10,005
SOCOM	GA	2021	Fort Benning	SOF RSTA Operations Facility	4,457
SOCOM	GA	2021	Fort Stewart	SOF Military Working Dog Facility	3,993
SOCOM	GA	2021	Hunter Army Airfield	SOF Indoor/Outdoor Range	11,886
SOCOM	GY	2021	Baumholder	SOF Human Performance Training Center	6,438
SOCOM	HI	2021	Pearl City	SOF Dry Combat Submersible Ops Facility	19,662
SOCOM	JA	2021	Kadena AB	SOF Human Performance Training Center	13,174
SOCOM	NC	2021	Camp Lejeune	SOF Paraloft Expansion	6,048
SOCOM	NC	2021	Camp Lejeune	SOF Training Tank Expansion	11,985
SOCOM	NC	2021	Fort Bragg	SOF Battalion Operations Facility	40,218
SOCOM	NC	2021	Fort Bragg	SOF Close Quarters Combat Range	7,033
SOCOM	NC	2021	Fort Bragg	SOF Military Working Dog Facility	9,658
SOCOM	NC	2021	Fort Bragg	SOF Operations Facility	39,621
SOCOM	NC	2021	Fort Bragg	SOF Tactical Equipment Maintenance Facility	7,936
SOCOM	VA	2021	Dam Neck	SOF Operations Facility Renovation	3,410
SOCOM	VA	2021	Fort Pickett	SOF SOUC Training Facility	30,189
SOCOM	VA	2021	Humphreys Engineer Center	Headquarters Expansion	34,668
SOCOM	VA	2021	Joint Expeditionary Base Little Creek - Story	SOF NSWG-2 NSWTG CS/CSS Facility	29,566
SOCOM	WA	2021	Joint Base Lewis-Mcchord	SOF Tactical Equipment Maintenance Facility	25,754
SOCOM	ZC	2021	Classified Location	Training Target Structure	5,151
SOCOM	CA	2022	Coronado	SOF Multi Purpose Canine Facility	5,339
SOCOM	CA	2022	Coronado	SOF NSWG-11 Headquarters	4,755
SOCOM	CA	2022	Coronado	SOF UAV Avionics Maintenance & Storage Facili	8,915
SOCOM	CO	2022	Fort Carson	SOF Group HQs Expansion	9,906
SOCOM	FL	2022	Eglin AFB	SOF Language Fac.	6,934
SOCOM	FL	2022	Eglin AUX9	SOF Operations and Maintenance Facilities	36,748
SOCOM	FL	2022	Hurlburt Field	SOF Small Arms Range	27,836
SOCOM	GA	2022	Fort Benning	SOF MI Battalion Headquarters	25,078
SOCOM	GA	2022	Hunter Army Airfield	SOF Consolidated Rigging Facility	24,765
SOCOM	GA	2022	Hunter Army Airfield	SOF Human Performance Training Center	12,754
SOCOM	HI	2022	Pearl City	SOF Indoor Dynamic Shooting Facility	10,798
SOCOM	KY	2022	Fort Campbell	SOF Operations Facility	3,467

	State	Fiscal			TOA
Organization	Country	Year	Location Title	Line Item Title	Amount
SOCOM	KY	2022	Fort Campbell	SOF Regiment and Battalion HQs	16,840
SOCOM	MS	2022	Stennis	SOF Human Performance Training Center	10,664
SOCOM	NC	2022	Fort Bragg	SOF Arms Room Addition	4,458
SOCOM	NC	2022	Fort Bragg	SOF Baffle Containment for Range 19C	6,948
SOCOM	NC	2022	Fort Bragg	SOF Command and Control Facility	58,811
SOCOM	NC	2022	Fort Bragg	SOF Deployment Readiness Center	8,915
SOCOM	NC	2022	Fort Bragg	SOF Joint Intelligence Center	56,100
SOCOM	NC	2022	Fort Bragg	SOF MI Battalion Operations Facility	11,271
SOCOM	NC	2022	Fort Bragg	SOF Supply Support Activity	7,925
SOCOM	NC	2022	Fort Bragg	SOF Training and Operations Facility	10,897
SOCOM	NC	2022	Fort Bragg	SOF USASOC HQ Secure Operations	48,540
SOCOM	NM	2022	Cannon AFB	SOF ADAL Simulator Facility For NSAV	6,449
SOCOM	NM	2022	Cannon AFB	SOF Mobility Aerial Delivery Facility	13,206
SOCOM	VA	2022	Dam Neck	Camp Pendleton Land Initiative (PH 1)	11,887
SOCOM	VA	2022	Dam Neck	SOF Multi-Purpose Range	31,700
SOCOM	VA	2022	Humphreys Engineer Center	D Squadron Headquarters	34,671
SOCOM	WA	2022	Joint Base Lewis-Mcchord	SOF Battalion Operations Facility	40,615
SOCOM	WA	2022	Joint Base Lewis-Mcchord	SOF Language Facility	13,870
SOCOM	CA	2023	Coronado	SOF Headquarters Facility (NSWCOM)	76,239
SOCOM	CA	2023	Coronado	SOF SEAL Team SEVENTEEN Ops Facility	18,020
SOCOM	FL	2023	Eglin AUX9	SOF Fuel Cell Hangar	8,463
SOCOM	FL	2023	Homestead AFS	SOF Controlled Humidity Warehouse	9,604
SOCOM	FL	2023	Homestead AFS	SOF Rigging and Drying Facility	3,960
SOCOM	FL	2023	Hurlburt Field	SOF ADD/ALTER Simulator Facility	5,667
SOCOM	FL	2023	Hurlburt Field	SOF Human Performance Training Center	7,822
SOCOM	FL	2023	Hurlburt Field	SOF Vehicle Shelter	10,297
SOCOM	KY	2023	Fort Campbell	SOF Advance Skills Company Facility	9,901
SOCOM	KY	2023	Fort Campbell	SOF Heavy Drop Rigging Facility	11,881
SOCOM	KY	2023	Fort Campbell	SOF Human Performance Training Center	15,327
SOCOM	KY	2023	Fort Campbell	SOF SOAT-B HQ	23,515
SOCOM	KY	2023	Fort Campbell	SOF Tactical Equipment Maintenance Facility	12,178
SOCOM	NC	2023	Fort Bragg	SOF Deployment Facility	8,911
SOCOM	NC	2023	Fort Bragg	SOF Mackall Company Operations Facilities	12,248
SOCOM	NC	2023	Fort Bragg	SOF Multi-Purpose Range Support Facility	7,426
SOCOM	NC	2023	Fort Bragg	SOF Renovate H-2639	6,355
SOCOM	NC	2023	Fort Bragg	SOF SERE Training Facility	13,168
SOCOM	NC	2023	Fort Bragg	SOF Vehicle Maintenance Facility	12,376
SOCOM	PA	2023	Harrisburg	SOF Simulator Facility	6,349
SOCOM	VA	2023	Dam Neck	SOF Training Facility Addition	12,178

	State	Fiscal			TOA
Organization	Country	Year	Location Title	Line Item Title	Amount
SOCOM	WA	2023	Joint Base Lewis-Mcchord	SOF Human Performance Training Center	15,327
SOCOM	WA	2023	Joint Base Lewis-Mcchord	SOF Tactical Unmanned Aerial Vehicle Hangar	3,437
WHS	VA	2019	Pentagon	Exterior Infrastruc. & Security Improvements	23,650
WHS	VA	2019	Pentagon	North Village VACP & Fencing	12,200
WHS	VA	2020	Pentagon	Control Tower & Fire Day Station	21,887
WHS	VA	2020	Pentagon	Replace Switch House 1	12,495
WHS	VA	2021	Pentagon	Consolidated Maintenance Complex (RRMC)	29,580
WHS	VA	2021	Pentagon	Pentagon Backup Generator	7,446
WHS	VA	2022	Pentagon	Indoor Firing Range	5,916
WHS	VA	2022	Pentagon	Parallel Condesing Water Outfall	8,753
WHS	VA	2022	Pentagon	Perimeter Security Fencing & Erosion Control	24,765
WHS	VA	2023	Pentagon	Pentagon Corridor 8 Bridge Canopy	6,500
WHS	VA	2023	Pentagon	Security Administrative Building	15,300
WHS	VA	2023	Pentagon	Stormwater Filtration	8,100
WHS	VA	2023	Pentagon	West End Safety Upgrade	7,560

1. COMPONENT USSOCOM	FY 2019 MILITARY CO PROJECT D		2. DATE FEB 2018	REPORT CONTROL SYMBOL DD-A&T(A)1610
3. INSTALLATION AND LO	CATION	4. PROJECT TITLE:		
UNSPECIFIED ESTONIA		EDI: SOF OPERATIONS FACILITY		
5. PROGRAM ELEMENT	6. CATEGORY CODE	7. PROJECT NUMBER	8. PROJECT CO	OST (\$000)
1140494BB	141	19-001S		6,100

7. INVENTORY DATA (\$000)

<sup>9.</sup> FUTURE PROJECTS9. COST ESTIMATES

ITEM	U/M	QUANTITY	UNIT COST	COST (\$000)
PRIMARY FACILITIES				5045
SOF OPERATIONS FACILITY (CC14145) (27,600 SF)	SM	2,560	1,549.10	(3,966)
CYBERSECURITY MEASURES	LS			(1,000)
SUSTAINABILITY AND ENERGY FEATURES	LS			(79)
SUPPORTING FACILITIES				378
UTILITIES (WATER, SEWER, ELECTRICAL)	LS			(237)
SITE IMPROVEMENTS	LS			(62)
AT/FP/PHYSICAL SECURITY MEASURES	LS			(79)
ESTIMATED CONTRACT COST				5,423
CONTINGENCY (5%)				271
SUBTOTAL				5,694
SUPERVISION, INSPECTION AND OVERHEAD (5.7%)				370
TOTAL REQUEST				6,064
TOTAL REQUEST (ROUNDED)				6,100
EQUIPMENT FROM OTHER APPROPRIATIONS				(875)

10. DESCRIPTION OF PROPOSED CONSTRUCTION: Construct four General Purpose Administrative Self-Contained Team Houses in support of the Special Operations Command Europe (SOCEUR). Project includes office spaces, conference room, classrooms, breakroom/kitchen area, shower room, bathrooms, barracks rooms, laundry room, humidity controlled multipurpose organizational storage, arms vault and weapons cleaning area. Supporting facilities include site work: landscaping, grubbing, grading and paving, all required utility systems: water, electric, sewer, storm water drainage, dehumidification systems, fire alarm systems, exterior security lighting and cameras and information systems connectivity. Heating and air conditioning will be provided by self-contained exterior mounted control units. The facility is intended to comply with applicable DOD, Army, and NATO design standards. In addition, local materials and construction techniques shall be used where cost-effective. Facilities will be designed in accordance with applicable standards for Host National Facilities in Support of military operations. This project will provide cybersecurity measures in accordance with Department of Defense (DOD) guidance. This project will provide anti-terrorism/force protection (AT/FP) features and comply with AT/FP regulations and physical security mitigation in accordance with Department of Defnese (DOD) Minimum Anti-Terrorism Standards for Buildings. Department of Defense principles for high performance and sustainable building requirements will be included in the design and construction of the project in accordance with federal laws and Executive

11. REQUIREMENT: 6,400 SM (68,900 SF) ADEQUATE: 3,840 SM (41,300 SF) SUBSTANDARD: 0 SM PROJECT: Construct a SOF Operations Facility to support the European Deterrence Initiative (EDI) requirements.

REQUIREMENT: This project supports Operation Atlantic Resolve, which includes military exercises and

1. COMPONENT USSOCOM	FY 2019 MILITARY CONSTRUCTION PROJECT DATA (Continuation)		2. DAT	ГЕ В 2018	REPORT CONTROL SYMBOL DD-A&T(A)1610
3. INSTALLATION AND LO	CATION	4. PROJECT TITLE:			
UNSPECIFIED ESTONIA		EDI: SOF OPERATIONS FACILITY			
5. PROGRAM ELEMENT	6. CATEGORY CODE	7. PROJECT NUMBER	. :	8. PROJECT CO	OST (\$000)
1140494BB	141	19-001S			6,100

training on land, in the air, and at sea while sustaining a rotational presence throughout Europe. Estonia is a NATO member state that actively participates in joint exercises with the U.S. military and other member nations and provides real estate and facilities for housing the weapons, gear and vehicles for the Operational Detachment Alpha (ODA) teams. These facilities, however, are not commensurate with similar host nation team facilities and do not meet DOD mandated physical security and anti-terrorism/force protection standards. This project will provide the facilities necessary for the teams to securely conduct operational planning and provide them with a secure area to store and maintain their weapons, gear and equipment while meeting the intent of the U.S. European Command's plan to increase and add to the bilateral and multilateral exercises and training events capabilities between U.S. allies and partners and provide infrastructure to allow for greater responsiveness across the theater of operations. Design and construction shall give due regard to Estonia operational and security concerns.

<u>CURRENT SITUATION</u>: At present, the ODA operations in Estonia are located in an unsecure area. The facility does not provide adequate areas for securing weapons, equipment and communications equipment and lacks a secure area for planning and operations. This facility would address these issues and provide ODA with facilities in which to operate and that are compatible with the host nation facilities of the same type.

<u>IMPACT IF NOT PROVIDED:</u> ODA teams would be required to continue to operate in substandard facilities that do not meet their operational needs; that do not meet physical security requirements and do not meet anti-terrorism/force protection (AT/FP) standards.

<u>ADDITIONAL</u>: This project has been coordinated with the installation physical security plan and all physical security measure are included. Alternative methods of meeting this requirement have been explored during the project development. This project is the only feasible option to meet the requirement. The facilities to be erected as part of this project are hardened, self-contained structures that will be constructed based on the existing facility design implemented by the host nation in order to maintain a standard of the facility type between the host nation and U.S. forces. In addition, local materials and construction techniques shall be used when cost effective. Storm water management Low Impact Development features will be included in the project as appropriate. This project does not construct facilities within the 100-year flood plain.

<u>JOINT USE CERTIFICATION:</u> USSOCOM budgets only for those facilities specifically for SOF use. Common support facilities are budgeted by the military departments. Reference Title 10, Section 165. These facilities are intended for use by both US SOF and Partner Nation SOF Forces.

# 12. SUPPLEMENTAL DATA:

			-
Α	Estimated	Execution	Data:

(1) Acquisition Strategy: Design Bid Build

(2) Design Data:

(a) Design or Request for Proposal (RFP) Started:

(b) Percent of Design Complete as of January 2018:

(c) Design or RFP Complete:
(d) Total Design Costs (\$000):
(e) Energy Study and Life Cycle Analysis Performed:
(f) Standard or definitive design used:

Aug/2017

15%

Feb/2019
No
No

No

(3) Construction Data:

(a) Contract Award: Apr/2019

1. COMPONENT USSOCOM	FY 2019 MILITARY CONSTRUCTION PROJECT DATA (Continuation)		2. DATE FEB 2018	REPORT CONTROL SYMBOL DD-A&T(A)1610
3. INSTALLATION AND LOCATION 4. PROJECT TITLE:				
UNSPECIFIED ESTONIA		EDI: SOF OPERATIONS FACILITY		
5. PROGRAM ELEMENT 6. CATEGORY CODE		7. PROJECT NUMBER	8. PROJECT CO	OST (\$000)
1140494BB 141		19-001S		6,100
(b) Construction Start:		l		/2019
(c) Const	ruction Complete:		Jul/2020	

# B. Equipment Associated With This Project Which Will be Provided From Other Appropriations:

Equipment	Procuring	FY Appropriated	Cost
<u>Nomenclature</u>	<u>Appropriation</u>	or Requested	<u>(\$000)</u>
Collateral Equipment	O&M, D-W	2021	225
C4I Equipment	O&M, D-W	2021	100
Collateral Equipment	PROC, D-W	2021	250
C4I Equipment	PROC, D-W	2021	300

SOCEUR

Telephone: DSN 314-430-7814

1. COMPONENT USSOCOM	FY 2019 MILITARY CO PROJECT D		2. DATE FEB 2018	REPORT CONTROL SYMBOL DD-A&T(A)1610
3. INSTALLATION AND LO	CATION	4. PROJECT TITLE:		•
UNSPECIFIED ESTONIA		EDI: SOF TRAINING FACILITY		
5. PROGRAM ELEMENT	6. CATEGORY CODE	7. PROJECT NUMBER	8. PROJECT CO	OST (\$000)
1140494BB	171	19-002S		9,600

9. COST ESTIMATES

ITEM	U/M	QUANTITY	UNIT COST	COST (\$000)
PRIMARY FACILITIES				7,452
SOF TRAINING FACILITY (CC 17138) (34,400 SF)	SM	3,200	1,819	(5,821)
PARACHUTE DRYING/RAPPEL TOWER (CC 21881) (484 SF)	SM	45	11,422	(514)
CYBERSECURITY MEASURES	LS			(1,000)
SUSTAINABILITY AND ENERGY FEATURES	LS			(117)
SUPPORTING FACILITIES				(1,122)
UTILITIES (WATER, SEWER, ELECTRICAL)	LS			(356)
SITE IMPROVEMENTS (EARTHWORK, PARKING, ROADS)	LS			(649)
AT/FP/PHYSICAL SECURITY MEASURES	LS			(117)
ESTIMATED CONTRACT COST				8,574
CONTINGENCY (5%)				429
SUBTOTAL				9,003
SUPERVISION, INSPECTION AND OVERHEAD (5.7%)				585
TOTAL REQUEST				9,588
TOTAL REQUEST (ROUNDED)				9,600
EQUIPMENT FROM OTHER APPROPRIATIONS				1,235

10. DESCRIPTION OF PROPOSED CONSTRUCTION: This project will construct consolidated multi-functional training facility for close quarter combat in support of the Special Operations Command Europe (SOCEUR). Project includes classrooms, an indoor range (30m and interactive), weapons storage, a multipurpose organizational training room that includes a briefing room, FX ammo, smoke observation room, and parachute maintenance spaces. Facility will include a vertical operations tower that provides options for indoor rappelling and fast rope training, elevator shaft, breaching options for doors and windows, training room for hand to hand combat training, restrooms, and shower facilities. Supporting facilities include site work: landscaping, grubbing, grading and paving for parking areas and roadway upgrades for access and egress to and from the site, all required utility systems: water, electric, sewer, storm water drainage, fire alarm systems, exterior security lighting and cameras and information systems connectivity. Heating and air conditioning will be provided by self-contained exterior mounted control units. The facility is intended to comply with applicable Department of Defense (DOD), Air Force, and NATO design standards. In addition, local materials and construction techniques shall be used where cost effective. Facilities will be designed in accordance with applicable standards for Host Nation Facilities in Support of Military Operations. This project will provide cybersecurity measures in accordance with DOD guidance. This project will provide anti-terrorism/force protection (AT/FP) features and comply with AT/FP regulations and physical security mitigation in accordance with DOD Minimum Anti-Terrorism Standards for Buildings. DOD principles for high performance and sustainable building requirements will be included in the design and construction of the project in accordance with federal laws and Executive Orders.

1. COMPONENT USSOCOM	FY 2019 MILITARY CONSTRUCTION PROJECT DATA (Continuation)		2. DATE FEB 2018	REPORT CONTROL SYMBOL DD-A&T(A)1610
3. INSTALLATION AND LO	CATION	4. PROJECT TITLE:		_
UNSPECIFIED ESTONIA		EDI: SOF TRAINING FACILITY		
5. PROGRAM ELEMENT 1140494BB	6. CATEGORY CODE 171	7. PROJECT NUMBER 19-002S	8. PROJECT	COST (\$000) 9,600

11. REQUIREMENT: 3,245 SM (34,900 SF) ADEQUATE: 0 SM SUBSTANDARD: 0 SM

<u>PROJECT:</u> Construct a SOF Multi-Functional Training Facility to support European Deterrence Initiative (EDI) requirements.

REQUIREMENT: This project supports Operation Atlantic Resolve, which includes military exercises and training on land, in the air, and at sea while sustaining a rotational presence throughout Europe. Estonia is a NATO member state that actively participates in joint exercises with the U.S. military and other member nations and provides real estate and facilities for housing the weapons, gear and vehicles for the Operational Detachment Alpha (ODA) teams but lack the training facilities necessary to conduct the specialized team training in a secure environment. This project will provide the facilities necessary for the teams to securely conduct rappelling, breaching operations, range operations, practice hand to hand combat tactics and provide them with training rooms for classes, restrooms, and shower facilities. Additionally, this will be a joint use facility and will meet the intent of the U.S. European Command's plan to increase and add to the bilateral and multilateral exercises and training events capabilities between U.S. allies and partners and provide a specialized training infrastructure to allow teams to perform a full mission profiles that are necessary for maintaining combat readiness. Design and construction shall give due regard to Estonia operational and security concerns.

<u>CURRENT SITUATION</u>: The ability to perform a full mission profile is essential to maintaining combat readiness and at present, the ODA operations in Estonia are located in an unsecure area and lack the training facilities necessary to adequately maintain their skill sets in a secure environment.

<u>IMPACT IF NOT PROVIDED:</u> Teams would be required to continue to operate without facilities to meet their operational needs, and will require them to continue to devise work arounds to meet some but not all of their training needs.

<u>ADDITIONAL</u>: This project has been coordinated with the installation physical security plan and all physical security measure are included. All required anti-terrorism protection measures are included. Alternative methods of meeting this requirement have been explored during the project development. This project is the only feasible option to meet the requirement. The facilities are to be erected outside of the secure compound and will be accessible for other units and activities to utilize when they are training at this location. Local materials and construction techniques shall be used when cost effective. Storm water management Low Impact Development features will be included in the project as appropriate. This project does not construct facilities within the 100-year flood plain.

<u>JOINT USE CERTIFICATION:</u> USSOCOM budgets only for those facilities specifically for SOF use. Common support facilities are budgeted by the military departments. Reference Title 10, Section 165. These facilities are intended for use by both US SOF and Partner Nation SOF Forces.

## 12. SUPPLEMENTAL DATA:

A. Estimated Execution Data:

(1) Acquisition Strategy: Design Bid Build
 (2) Design Data:

 (a) Design or request for Proposal (RFP) Started: Aug/2017

(a) Design of Tequest for Troposal (RT) Started:

(b) Percent of Design Complete as of January 2018:

(c) Design or RFP Completed:

(d) Total Design Costs (\$000):

(e) Energy Study and Life Cycle Analysis Performed:

No

(f) Standard or definitive design used?

1. COMPONENT USSOCOM	FY 2019 MILITARY CONSTRUCTION PROJECT DATA (Continuation)		2. DATE FEB 2018	REPORT CONTROL SYMBOL DD-A&T(A)1610
3. INSTALLATION AND LO		4. PROJECT TITLE:		
UNSPECIFIED ESTONIA		EDI: SOF TRAINING FACILITY		
5. PROGRAM ELEMENT 1140494BB	6. CATEGORY CODE 171	7. PROJECT NUMBER 19-002S		OST (\$000) 9,600

(3) Construction Data:

(a) Contract Award:

Apr/2019

(b) Construction Start:

Jul/2019

(c) Construction Complete:

Jul/2020

# B. Equipment Associated with This Project Which Will be Provided From Other Appropriations:

Equipment	Procuring	FY Appropriated	Cost
Nomenclature Nomenclature	<b>Appropriation</b>	or Requested	<u>(\$000)</u>
Collateral Equipment	O&M, D-W	2021	210
C4I Equipment	O&M, D-W	2021	175
Collateral Equipment	PROC, D-W	2021	500
C4I Equipment	PROC, D-W	2021	350

SOCEUR

Telephone: DSN 314-430-7814

. COMPONENT	FY 2019 MILITARY	CONSTRUCTION PR	ROGRAM	2. DATE Fe	ebruary 2018
. INSTALLATION AND LOCAT	TION 4. COMMAND			5. AREA C COST IN	ONSTRUCTION IDEX
Various				Various	
6. PERSONNEL STRENGTH	PERMANENT	STUDENTS	SUPPO		TOTAL
A. B.	OFFICER ENLIST CIVIL OF	FFICER ENLIST CIVIL	OFFICER ENL	IST CIVIL	TOTAL
	7. IN	VENTORY DATA (\$000)			
A. TOTAL AREA.					
B. INVENTORY TOTAL AS OF					
C. AUTHORIZATION NOT YET	Γ IN INVENTORY				
D. AUTHORIZATION REQUES					
	ED IN FOLLOWING PROGRAM				
F. PLANNED IN NEXT THREE	YEARS				
G. REMAINING DEFICIENCY					
H. GRAND TOTAL					
8. PROJECTS REQUESTED IN	THIS PROGRAM:				
CATEGORY PROJECT CODE NUMBER Various E	PROJECT TO	TLE	COST (\$000) 11,350	DESIGN START N/A	STATUS COMPLETE N/A
9. FUTURE PROJECTS					
CATEGORY CODE	PROJECT TITLE		COST (\$000)		
0. MISSION OR MAJOR FUNC	TION				
J/A					
<b>,,,</b>					
	ON AND SAFETY DEFICIENCIES				
N/A			(\$000)		
A. AIR POLLUTION B. WATER POLLUTION					
C. OCCUPATIONAL SAFI	ETY AND HEALTH				

1. Component	FY 2019 MILITARY CONSTRUCTION PROJECT DATA							2. Date February 2018		
3. Installation and Location/UIC:				4. Project Title						
				EDI: Planning and Design						
Various										
5. Program Element	rogram Element 6. Category Code		7. Project Number			8. Project Cost (\$000)				
N/A	N/A N/A			N/A			\$11,350			
9. COST ESTIN					ates					
									Cost (\$000)	
EDI: Planning and Design				.,_	Quuin	10)	cint cost		\$11,350	
Defense Logistics Agency (7,100)										
U.S. Special Operations Command (4,250)										
cisi special operat										
design. Engineerin  11 Requirement:  All projects funded available. For this Congress. Based of	ng investigat I in a militar reason, desi on this prelin	Title 10 U.S.C. Section 280 ions, such as field surveys a construction program must gen is initiated to establish prinary design, final plans an ervices and deconstruction design.	and foundationst be based or oject estimated specifications.	n so ites ons	xploration  ound enginin advantare then	neerince of p	g and the best program submed. These co	st co	as necessary.  st data l to for	