Department of Defense Fiscal Year (FY) 2018 Budget Estimates

May 2017



United States Special Operations Command

Defense-Wide Justification Book Volume 1 of 2

Procurement, Defense-Wide

UNCLASSIFIED

UNCLASSIFIED
THIS PAGE INTENTIONALLY LEFT BLANK

United States Special Operations Command • Budget Estimates FY 2018 • Procurement

Table of Volumes

Chemical and Biological Defense Program	Volume 1
Defense Contract Audit Agency	
Defense Contract Management Agency	Volume 1
DoD Human Resources Activity	Volume 1
Defense Information Systems Agency	Volume 1
Defense Logistics Agency	Volume 1
Defense Media Activity	Volume 1
Defense Production Act Purchases	Volume 1
Defense Security Cooperation Agency	Volume 1
Defense Security Service	Volume 1
Defense Threat Reduction Agency	Volume 1
Department of Defense Education Activity	Volume 1
Office of the Secretary Of Defense	Volume 1
The Joint Staff	
United States Special Operations Command	Volume 1
Washington Headquarters Service	

United States Special Operations Command • Budget Estimates FY 2018 • Procurement

Joint Urgent Operational Needs Fund	Volume
Missile Defense Agency	Volume

United States Special Operations Command • Budget Estimates FY 2018 • Procurement

Volume 1 Table of Contents

Comptroller Exhibit P-1	Volume 1 - v
Line Item Table of Contents (by Appropriation then Line Number)	Volume 1 - xxv
Line Item Table of Contents (Alphabetically by Line Item Title)	Volume 1 - xxvii
Organizations	Volume 1 - xxix
Acronyms	Volume 1 - xxxi
Exhibit P-40s	Volume 1 - 1



Defense-Wide FY 2018 President's Budget Request Exhibit P-1 FY 2018 President's Budget Request Total Obligational Authority (Dollars in Thousands)

24 May 2017

Appropriation	FY 2016 Base + OCO	FY 2017 PB Request with CR Adj Base	FY 2017 Total PB Requests* with CR Adj Base
Procurement, Defense-Wide	1,861,887	1,594,054	1,759,404
Total Defense-Wide	1,861,887	1,594,054	1,759,404

Defense-Wide FY 2018 President's Budget Request Exhibit P-1 FY 2018 President's Budget Request Total Obligational Authority (Dollars in Thousands)

24 May 2017

Appropriation	FY 2017 PB Request with CR Adj OCO	FY 2017 Total PB Requests* with CR Adj OCO	FY 2017 Less Enacted Div B P.L.114-254** OCO	FY 2017 Remaining Req with CR Adj OCO
Procurement, Defense-Wide	200,052	335,887		335,887
Total Defense-Wide	200,052	335,887		335,887

Defense-Wide FY 2018 President's Budget Request Exhibit P-1 FY 2018 President's Budget Request Total Obligational Authority

(Dollars in Thousands)

Appropriation	FY 2017 Total PB Requests** with CR Adj Base+OCO+SAA	FY 2017 Total PB Requests* with CR Adj Base + OCO	FY 2017 Less Enacted Div B P.L.114-254** OCO	FY 2017 Remaining Req with CR Adj Base + OCO
Procurement, Defense-Wide	1,794,106	2,095,291		2,095,291
Total Defense-Wide	1,794,106	2,095,291		2,095,291

Defense-Wide FY 2018 President's Budget Request Exhibit P-1 FY 2018 President's Budget Request Total Obligational Authority (Dollars in Thousands)

24 May 2017

Appropriation	FY 2018 Base	FY 2018 OCO	FY 2018 Total
Procurement, Defense-Wide	1,762,197	460,394	2,222,591
Total Defense-Wide	1,762,197	460,394	2,222,591

Defense-Wide FY 2018 President's Budget Request Exhibit P-1 FY 2018 President's Budget Request Total Obligational Authority (Dollars in Thousands)

24 May 2017

		FY 2017	FY 2017 Total
Organization: Procurement, Defense-Wide	FY 2016 Base + OCO	PB Request with CR Adj Base	PB Requests* with CR Adj Base
U.S., Special Operations Command, SOCOM	1,861,887	1,594,054	1,759,404
Total	1,861,887	1,594,054	1,759,404

Defense-Wide FY 2018 President's Budget Request Exhibit P-1 FY 2018 President's Budget Request Total Obligational Authority (Dollars in Thousands)

Organization: Procurement, Defense-Wide	FY 2017 PB Request with CR Adj OCO	FY 2017 Total PB Requests* with CR Adj OCO	FY 2017 Less Enacted Div B P.L.114-254** OCO	FY 2017 Remaining Req with CR Adj OCO
U.S., Special Operations Command, SOCOM	200,052	335,887		335,887
Total	200,052	335,887		335,887

Defense-Wide FY 2018 President's Budget Request Exhibit P-1 FY 2018 President's Budget Request Total Obligational Authority (Dollars in Thousands)

Organization: Procurement, Defense-Wide	FY 2017 Total PB Requests** with CR Adj Base+OCO+SAA	FY 2017 Total PB Requests* with CR Adj Base + OCO	FY 2017 Less Enacted Div B P.L.114-254** OCO	FY 2017 Remaining Req with CR Adj Base + OCO
U.S., Special Operations Command, SOCOM	1,794,106	2,095,291		2,095,291
Total	1,794,106	2,095,291		2,095,291

Defense-Wide FY 2018 President's Budget Request Exhibit P-1 FY 2018 President's Budget Request Total Obligational Authority (Dollars in Thousands)

24 May 2017

Organization: Procurement, Defense-Wide	FY 2018 Base	FY 2018 OCO	FY 2018 Total
U.S., Special Operations Command, SOCOM	1,762,197	460,394	2,222,591
Total	1,762,197	460,394	2,222,591

Defense-Wide FY 2018 President's Budget Request Exhibit P-1 FY 2018 President's Budget Request Total Obligational Authority (Dollars in Thousands)

24 May 2017

Appropriation: Procurement, Defense-Wide

Budget Activity	FY 2016 Base + OCO	FY 2017 PB Request with CR Adj Base	FY 2017 Total PB Requests* with CR Adj Base
02. Special Operations Command	1,861,887	1,594,054	1,759,404
Total Procurement, Defense-Wide	1,861,887	1,594,054	1,759,404

Defense-Wide FY 2018 President's Budget Request Exhibit P-1 FY 2018 President's Budget Request Total Obligational Authority

(Dollars in Thousands)

24 May 2017

Appropriation: Procurement, Defense-Wide

Budget Activity	FY 2017 PB Request with CR Adj OCO	FY 2017 Total PB Requests* with CR Adj OCO	FY 2017 Less Enacted Div B P.L.114-254** OCO	FY 2017 Remaining Req with CR Adj OCO
02. Special Operations Command	200,052	335,887		335,887
Total Procurement, Defense-Wide	200,052	335,887		335,887

Defense-Wide FY 2018 President's Budget Request Exhibit P-1 FY 2018 President's Budget Request Total Obligational Authority

(Dollars in Thousands)

Appropriation: Procurement, Defense-Wide

	FY 2017	FY 2017	FY 2017	
	Total	Total	Less Enacted	FY 2017
	PB Requests**	PB Requests*	Div B	Remaining Req
Budget Activity	with CR Adj	with CR Adj	P.L.114-254**	with CR Adj
	Base+OCO+SAA	Base + OCO	oco	Base + OCO
02. Special Operations Command	1,794,106	2,095,291		2,095,291
Total Procurement, Defense-Wide	1,794,106	2,095,291		2,095,291

Defense-Wide FY 2018 President's Budget Request Exhibit P-1 FY 2018 President's Budget Request Total Obligational Authority (Dollars in Thousands)

24 May 2017

Appropriation: Procurement, Defense-Wide

Budget Activity	FY 2018 Base	FY 2018 OCO	FY 2018 Total	
02. Special Operations Command	1,762,197	460,394	2,222,591	
Total Procurement, Defense-Wide	1,762,197	460,394	2,222,591	

Defense-Wide FY 2018 President's Budget Request Exhibit P-1 FY 2018 President's Budget Request Total Obligational Authority (Dollars in Thousands)

24 May 2017

Appropriation: 0300D Procurement, Defense-Wide

Line No Item Nomenclature	Ident Code	FY 2016 Base + OCO Quantity Cost	FY 2017 PB Request with CR Adj Base Quantity Cost	FY 2017 Total PB Requests* with CR Adj Base Quantity Cost	S e c
					-
Budget Activity 02: Special Operations Command					
Aviation Programs					
46 Manned ISR					U
47 MC-12		4,723			U
48 MH-60 Blackhawk	А				U
49 Rotary Wing Upgrades and Sustainment		124,520	150,396	154,396	U
50 Unmanned ISR	А		21,190	62,740	U
51 Non-Standard Aviation		48,271	4,905	4,905	U
52 U-28		60,600	3,970	30,270	U
53 MH-47 Chinook			25,022	25,022	U
54 RQ-11 Unmanned Aerial Vehicle		21,298			U
55 CV-22 Modification		33,582	19,008	24,708	U
56 MQ-1 Unmanned Aerial Vehicle		1,934			U
57 MQ-9 Unmanned Aerial Vehicle		17,226	10,598	10,598	U
58 STUASLO		1,392			U
59 Precision Strike Package		217,779	213,122	243,622	U
60 AC/MC-130J		49,669	73,548	80,048	U
61 C-130 Modifications		25,940	32,970	32,970	U

Defense-Wide FY 2018 President's Budget Request Exhibit P-1 FY 2018 President's Budget Request Total Obligational Authority

(Dollars in Thousands)

Appropriation: 0300D Procurement, Defense-Wide

Line	Ident	FY 2017 PB Request with CR Adj OCO		FY 2017 Total PB Requests* with CR Adj OCO		FY 2017 Less Enacted Div B P.L.114-254**		FY 2017 Remaining Req with CR Adj OCO		S e	
No Item Nomenclature	Code	Quantity	Cost	Quantity	Cost	Quantity	Cost	Quantity Cost		С	
Budget Activity 02: Special Operations Command										_	
Aviation Programs											
46 Manned ISR					4,800				4,800	U	
47 MC-12			5,000		20,000				20,000	U	
48 MH-60 Blackhawk	А				18,600				18,600	U	
49 Rotary Wing Upgrades and Sustainment										U	
50 Unmanned ISR	А	1	1,880		18,080				18,080	U	
51 Non-Standard Aviation										U	
52 U-28		3	8,283	!	56,283				56,283	U	
53 MH-47 Chinook										U	
54 RQ-11 Unmanned Aerial Vehicle										U	
55 CV-22 Modification										U	
56 MQ-1 Unmanned Aerial Vehicle										U	
57 MQ-9 Unmanned Aerial Vehicle					13,435				43,435	U	
58 STUASLO										U	
59 Precision Strike Package										U	
60 AC/MC-130J										U	
61 C-130 Modifications										U	

P-1C1F: FY 2018 President's Budget Request (Published Version), as of May 24, 2017 at 08:48:42

Defense-Wide FY 2018 President's Budget Request Exhibit P-1 FY 2018 President's Budget Request Total Obligational Authority

Total Obligational Authority 24 May 2017 (Dollars in Thousands)

			FY 2017 Total	FY 2017 Total	FY 2017 Less Enacted	FY 2017	
			PB Requests**	PB Requests*	Div B	Remaining Reg	
Line	/200 2 -0-0-0	with CR Adj	with CR Adj	P.L.114-254**	with CR Adj	S	
Mo	Thom Nomenal - to	Ident	Base+OCO+SAA	Base + OCO	oco	Base + OCO	е

Line	Ident	with CR Adj Base+OCO+SAA	PB Requests* with CR Adj Base + OCO	Div B P.L.114-254** OCO	Remaining Req with CR Adj Base + OCO	S e
No Item Nomenclature	Code	Quantity Cost	Quantity Cost	Quantity Cost	Quantity Cost	C
Budget Activity 02: Special Operations Command						ā
Aviation Programs						
46 Manned ISR			4,800		4,800	U
47 MC-12		5,000	20,000		20,000	U
48 MH-60 Blackhawk	A		18,600		18,600	U
49 Rotary Wing Upgrades and Sustainment		150,396	154,396		154,396	U
50 Unmanned ISR	A	33,070	80,820		80,820	U
51 Non-Standard Aviation		4,905	4,905		4,905	U
52 U-28		42,253	86,553		86,553	U
53 MH-47 Chinook		25,022	25,022		25,022	U
54 RQ-11 Unmanned Aerial Vehicle						U
55 CV-22 Modification		19,008	24,708	×	24,708	U
56 MQ-1 Unmanned Aerial Vehicle						U
57 MQ-9 Unmanned Aerial Vehicle		10,598	54,033		54,033	U
58 STUASLO						U
59 Precision Strike Package		213,122	243,622		243,622	U
60 AC/MC-130J		73,548	80,048		80,048	U
61 C-130 Modifications		32,970	32,970		32,970	U

P-1C1F: FY 2018 President's Budget Request (Published Version), as of May 24, 2017 at 08:48:42

Appropriation: 0300D Procurement, Defense-Wide

Defense-Wide FY 2018 President's Budget Request Exhibit P-1 FY 2018 President's Budget Request Total Obligational Authority (Dollars in Thousands)

24 May 2017

Appropriation: 0300D Procurement, Defense-Wide

Line	Ident	FY 2018 Base		FY 2018 OCO		FY 2018 Total		s e
No Item Nomenclature	Code	Quantity	Cost	Quantity	Cost		Cost	
Budget Activity 02: Special Operations Command								
Aviation Programs								
46 Manned ISR					15,900	15	5,900	U
47 MC-12					20,000	20	0,000	U
48 MH-60 Blackhawk	А							U
49 Rotary Wing Upgrades and Sustainment		1	58,988			158	3,988	U
50 Unmanned ISR	A		13,295		38,933	52	2,228	U
51 Non-Standard Aviation			4,892		9,600	14	,492	U
52 U-28			5,769		8,100	13	8,869	U
53 MH-47 Chinook		į.	87,345		10,270	97	,615	U
54 RQ-11 Unmanned Aerial Vehicle								U
55 CV-22 Modification			42,178			42	,178	U
56 MQ-1 Unmanned Aerial Vehicle								U
57 MQ-9 Unmanned Aerial Vehicle		:	21,660		19,780	41	,440	U
58 STUASLO								U
59 Precision Strike Package		22	29,728			229	,728	U
60 AC/MC-130J		1	79,934			179	,934	U
61 C-130 Modifications		2	28,059		3,750		,809	
					20		9	

Defense-Wide FY 2018 President's Budget Request Exhibit P-1 FY 2018 President's Budget Request Total Obligational Authority (Dollars in Thousands)

24 May 2017

Appropriation: 0300D Procurement, Defense-Wide

Line No Item Nomenclature	Ident Code	FY 2016 Base + OCO Quantity Cost	FY 2017 PB Request with CR Adj Base Quantity Cost	FY 2017 Total PB Requests* with CR Adj Base	S e	
			Quantity Cost	Quantity Cost	-	
Shipbuilding						
62 Underwater Systems		29,021	37,098	37,098	U	
Ammunition Programs						
63 Ordnance Items <\$5M		195,079	105,267	105,267	U	
Other Procurement Programs						
64 Intelligence Systems		105,554	79,963	82,163	U	
65 Distributed Common Ground/Surface Systems		16,333	13,432	13,432	U	
66 Other Items <\$5M		76,709	66,436	66,436	U	
67 Combatant Craft Systems		63,287	55,820	55,820	U	
68 Special Programs		132,060	107,432	107,432	U	
69 Tactical Vehicles		74,145	67,849	67,849	U	
70 Warrior Systems <\$5M		233,629	245,781	246,381	U	
71 Combat Mission Requirements		23,612	19,566	59,566	U	
72 Global Video Surveillance Activities		3,964	3,437	3,437	U	
73 Operational Enhancements Intelligence		19,209	17,299	17,299	U	
74 Drug Interdiction		6,510			U	
75 Operational Enhancements		275,841	219,945	227,945	U	
Total Special Operations Command		1,861,887	1,594,054	1,759,404		
Total Procurement, Defense-Wide		1,861,887	1,594,054	1,759,404		

Defense-Wide FY 2018 President's Budget Request Exhibit P-1 FY 2018 President's Budget Request Total Obligational Authority

(Dollars in Thousands)

Appropriation: 0300D Procurement, Defense-Wide

Line No Item Nomenclature	Ident	FY 2017 PB Request with CR Adj OCO		FY 2017 Total PB Requests* with CR Adj OCO		FY 2017 Less Enacted Div B P.L.114-254** OCO		FY 2017 Remaining Req with CR Adj .OCO		S e c	
NO Item Nomenciature	Code 	Quantity	Cost	Quantity	Cost	Quantity	Cost	Quantity	Cost	C -	
Shipbuilding											
62 Underwater Systems										U	
Ammunition Programs											
63 Ordnance Items <\$5M			52,504		61,504				61,504	U	
Other Procurement Programs											
64 Intelligence Systems			22,000		22,000				22,000	U	
65 Distributed Common Ground/Surface Systems					1,800				1,800	U	
66 Other Items <\$5M			11,580		11,580				11,580	U	
67 Combatant Craft Systems										U	
68 Special Programs		ing.	13,549		13,549				13,549	U	
69 Tactical Vehicles			3,200		3,200				3,200	U	
70 Warrior Systems <\$5M										U	
71 Combat Mission Requirements										U	
72 Global Video Surveillance Activities										U	
73 Operational Enhancements Intelligence										U	
74 Drug Interdiction										U	
75 Operational Enhancements			12,056	9	61,056				61,056	U	
Total Special Operations Command		20	00,052		35,887				35,887		
Total Procurement, Defense-Wide			00,052		35,887	- Total			35,887		

P-1C1F: FY 2018 President's Budget Request (Published Version), as of May 24, 2017 at 08:48:42

Defense-Wide FY 2018 President's Budget Request Exhibit P-1 FY 2018 President's Budget Request Total Obligational Authority

(Dollars in Thousands)

Appropriation: 0300D Procurement, Defense-Wide

Tina		FY 20 Tota PB Reque with CR	FY 20 Tota PB Requ with CR	ıl ıests*	FY 2017 Less Enacted Div B P.L.114-254**		FY Remain with	S		
Line No Item Nomenclature	Ident	Base+OC		Base +		000		Base + OCO		е
	Code	Quantity	Cost	Quantity	Cost	Quantity	Cost	Quantity		C
Shipbuilding										
62 Underwater Systems	37,098		37,098		37,098				37,098	U
Ammunition Programs										
63 Ordnance Items <\$5M	157,771			1	66,771				166,771	U
Other Procurement Programs									335493.270 * 7490.470-273	
64 Intelligence Systems	101,963			1	104,163				104,163	U
65 Distributed Common Ground/Surface Systems			13,432		15,232				15,232	U
66 Other Items <\$5M	78,016				78,016				78,016	U
67 Combatant Craft Systems			55,820		55,820				55,820	U
68 Special Programs		1.	20,981	1	20,981				120,981	U
69 Tactical Vehicles		8	71,049		71,049				71,049	U
70 Warrior Systems <\$5M		2	45,781	2	46,381				246,381	U
71 Combat Mission Requirements			19,566		59,566				59,566	U
72 Global Video Surveillance Activities			3,437		3,437				3,437	U
73 Operational Enhancements Intelligence			17,299		17,299				17,299	U
74 Drug Interdiction										U
75 Operational Enhancements			62,001		89,001				289,001	U
Total Special Operations Command		1,79	94,106		95,291				,095,291	
Total Procurement, Defense-Wide			94,106		95 , 291				,095,291	

P-1C1F: FY 2018 President's Budget Request (Published Version), as of May 24, 2017 at 08:48:42

Defense-Wide FY 2018 President's Budget Request Exhibit P-1 FY 2018 President's Budget Request Total Obligational Authority

(Dollars in Thousands)

Appropriation: 0300D Procurement, Defense-Wide

Line No	Item Nomenclature	Ident	FY 2018 Base		FY 2018 OCO		FY 2018 Total		S e
		Code	Quantity	Cost	Quantity	Cost	1000 M 1000 M 1000 M 1000 M	st	C
Ship	building								
62 Uı	nderwater Systems			92,606			92,6	06	U
Ammur	nition Programs								
63 Oı	rdnance Items <\$5M		1	12,331		62,643	174,9	74	U
Other	Procurement Programs								
64 Ir	ntelligence Systems			82,538		12,000	94,5	38	U
65 Di	stributed Common Ground/Surface Systems			11,042			11,0	42	U
66 Ot	ther Items <\$5M			54,592			54,5	92	U
67 Cc	ombatant Craft Systems		3	23,272			23,2	72	U
68 Sp	pecial Programs		ŝ	16,053			16,0	53	U
69 Ta	ectical Vehicles		,	63,304		38,527	101,8	31	U
70 Wa	rrior Systems <\$5M		25	52,070	9	20,215	272,2	85	U
71 Co	embat Mission Requirements		1	19,570			19,5	70	U
72 G1	obal Video Surveillance Activities			3,589			3,5	89	U
73 Op	erational Enhancements Intelligence		j	17,953		7,134	25,0	87	U
74 Dr	ug Interdiction								U
75 Op	erational Enhancements			11,429		93,542	434,9		U
Total	Special Operations Command		1,76	52 , 197	4	 60,394	2,222,5	91	
Total	Procurement, Defense-Wide			52,197		60,394	2,222,5		

P-1C1F: FY 2018 President's Budget Request (Published Version), as of May 24, 2017 at 08:48:42

Page D-5 Volume 1 - xxiv

United States Special Operations Command • Budget Estimates FY 2018 • Procurement

Line Item Table of Contents (by Appropriation then Line Number)

Appropriation 0300D: Procurement, Defense-Wide

Line #	ВА	BSA	Line Item Number	Line Item Title	Page
46	02	01	0201MANISR	MANNED ISR	Volume 1 - 1
47	02	01	0201MC12	MC-12	Volume 1 - 3
48	02	01	0201MH60	MH-60 BLACKHAWK	Volume 1 - 7
49	02	01	0201RWUPGR	ROTARY WING UPGRADES AND SUSTAINMENT	Volume 1 - 9
50	02	01	0201UMNISR	UNMANNED ISR	Volume 1 - 43
51	02	01	0207NSAV	NON-STANDARD AVIATION	Volume 1 - 49
52	02	01	0607U28	U-28	Volume 1 - 51
53	02	01	0610MH47	MH-47 CHINOOK	Volume 1 - 53
54	02	01	0809RQ11	RQ-11 UNMANNED AERIAL VEHICLE	Volume 1 - 63
55	02	01	1000CV2200	CV-22 MODIFICATION	Volume 1 - 65
56	02	01	1108MQ1	MQ-1 UNMANNED AERIAL VEHICLE	Volume 1 - 87
57	02	01	1108MQ9	MQ-9 UNMANNED AERIAL VEHICLE	Volume 1 - 89
58	02	01	1108STU	SMALL TACTICAL UNMANNED AERIAL SYSTEMS	Volume 1 - 93
59	02	01	1202PSP	PRECISION STRIKE PACKAGE	
60	02	01	2012C130J	AC/MC-130J	Volume 1 - 101
61	02	01	5000C13000	C-130 MODIFICATIONS	Volume 1 - 115

United States Special Operations Command • Budget Estimates FY 2018 • Procurement

Appropriation 0300D: Procurement, Defense-Wide

					_
Line #	ВА	BSA	Line Item Number	Line Item Title	Page
62	02	02	2010US	UNDERWATER SYSTEMS	Volume 1 - 121
63	02	03	0203ORDN	ORDNANCE ITEMS <\$5M	Volume 1 - 125
64	02	04	020400INTL	INTELLIGENCE SYSTEMS	Volume 1 - 131
65	02	04	020401INTL	DISTRIBUTED COMMON GROUND/SURFACE SYSTEM	Volume 1 - 139
66	02	04	0204OTHER	OTHER ITEMS <\$5M	Volume 1 - 141
67	02	04	0204SCCS	COMBATANT CRAFT SYSTEMS	Volume 1 - 149
68	02	04	0204SPCPRG	SPECIAL PROGRAMS	
69	02	04	0204TACVEH	TACTICAL VEHICLES	Volume 1 - 157
70	02	04	0204WARSYS	WARRIOR SYSTEMS <\$5M	Volume 1 - 161
71	02	04	0206CMR	COMBAT MISSION REQUIREMENTS	
72	02	04	0607GVSA	GLOBAL VIDEO SURVEILLANCE ACTIVITIES	Volume 1 - 173
73	02	04	0607OEI	OPERATIONAL ENHANCEMENTS INTELLIGENCE	Volume 1 - 175
74	02	04	2000DRUGID	DRUG INTERDICTION	Volume 1 - 177
75	02	04	2143369000	OPERATIONAL ENHANCEMENTS	Volume 1 - 179

United States Special Operations Command • Budget Estimates FY 2018 • Procurement

Line Item Table of Contents (Alphabetically by Line Item Title)

Line Item Title	Line Item Number	Line #	ВА	BSA Page
AC/MC-130J	2012C130J	60	02	01 Volume 1 - 101
C-130 MODIFICATIONS	5000C13000	61	02	01 Volume 1 - 115
COMBAT MISSION REQUIREMENTS	0206CMR	71	02	04Volume 1 - 171
COMBATANT CRAFT SYSTEMS	0204SCCS	67	02	04Volume 1 - 149
CV-22 MODIFICATION	1000CV2200	55	02	01Volume 1 - 65
DISTRIBUTED COMMON GROUND/SURFACE SYSTEM	020401INTL	65	02	04Volume 1 - 139
DRUG INTERDICTION	2000DRUGID	74	02	04Volume 1 - 177
GLOBAL VIDEO SURVEILLANCE ACTIVITIES	0607GVSA	72	02	04Volume 1 - 173
INTELLIGENCE SYSTEMS	020400INTL	64	02	04Volume 1 - 131
MANNED ISR	0201MANISR	46	02	01Volume 1 - 1
MC-12	0201MC12	47	02	01Volume 1 - 3
MH-47 CHINOOK	0610MH47	53	02	01Volume 1 - 53
MH-60 BLACKHAWK	0201MH60	48	02	01Volume 1 - 7
MQ-1 UNMANNED AERIAL VEHICLE	1108MQ1	56	02	01Volume 1 - 87
MQ-9 UNMANNED AERIAL VEHICLE	1108MQ9	57	02	01Volume 1 - 89
NON-STANDARD AVIATION	0207NSAV	51	02	01Volume 1 - 49
OPERATIONAL ENHANCEMENTS	2143369000	75	02	04Volume 1 - 179

UNCLASSIFIED

UNCLASSIFIED
United States Special Operations Command • Budget Estimates FY 2018 • Procurement

Line Item Title	Line Item Number	Line #	ВА	BSA Page
OPERATIONAL ENHANCEMENTS INTELLIGENCE	06070EI	73	02	04 Volume 1 - 175
ORDNANCE ITEMS <\$5M	0203ORDN	63	02	03 Volume 1 - 125
OTHER ITEMS <\$5M	0204OTHER	66	02	04 Volume 1 - 141
PRECISION STRIKE PACKAGE	1202PSP	59	02	01Volume 1 - 95
ROTARY WING UPGRADES AND SUSTAINMENT	0201RWUPGR	49	02	01Volume 1 - 9
RQ-11 UNMANNED AERIAL VEHICLE	0809RQ11	54	02	01Volume 1 - 63
SMALL TACTICAL UNMANNED AERIAL SYSTEMS	1108STU	58	02	01Volume 1 - 93
SPECIAL PROGRAMS	0204SPCPRG	68	02	04 Volume 1 - 155
TACTICAL VEHICLES	0204TACVEH	69	02	04 Volume 1 - 157
U-28	0607U28	52	02	01Volume 1 - 51
UNDERWATER SYSTEMS	2010US	62	02	02 Volume 1 - 121
UNMANNED ISR	0201UMNISR	50	02	01Volume 1 - 43
WARRIOR SYSTEMS <\$5M	0204WARSYS	70	02	04 Volume 1 - 161

ORGANIZATIONS

1 SOW 1st Special Operations Wing

160th SOAR 160th Special Operations Aviation Regiment

AAC Air Armament Center
AFRICOM Africa Command

AFSOC Air Force Special Operations Command

ARDEC U.S. Army Armament Research, Development and Engineering Center

ARSOA Army Special Operations Aviation
ATEC Army Test and Evaluation Command
CACI California Analysis Center, Incorporated

CENTCOM Central Command

DARPA Defense Advanced Research Projects Agency

DOD Department of Defense

DTRA
Defense Threat Reduction Agency
EACS
Exploitation Analysis Centers
FDA
Food and Drug Administration
JITC
Joint Interoperability Test Center
JSOTF
Joint Special Operations Task Force

JTF Joint Task Force

MARSOC Marine Special Operations Command NATC Nevada Automotive Test Center

NAVAIRSYSCOM PMA-275 Naval Air Systems Command V-22 Joint Program Office

NAVSEA Naval Systems Engineering Command NGA National Geospatial--Intelligence Agency

NPS Naval Postgraduate School
NSA National Security Agency

NSWC Naval Special Warfare Command

OUSD(I) Office of the Secretary of Defense, Intelligence SOAR(A) Special Operations Aviation Regiment (Airborne)

SOFSA Special Operations Forces Support Activity

SPAWAR Space and Naval Warfare Systems

TAPO Technology Applications Program Office

TARDEC Tank Automotive Research, Development and Engineering Center

USMC United States Marine Corps

USSOCOM United States Special Operations Command



Acronym	Full Naming Convention
ADS-B	Automatic Dependent Surveillance-Broadcast
AECV	All Environment Capable Variant
AFSOC	Air Force Special Operations Command
ALGL	Advanced Lightweight Grenade Launcher
AM	Amplitude Modulation
AMN	Airborne Mission Network
APAS	Active Parallel Actuator System
ASE	Aircraft Survivability Equipment
ASIF	All Source Information Fusion
ASOM	Aerial Search Optimization Model
ATD	Advanced Technology Demonstration
ATPIALS	Advanced Tactical Precision Illuminator Aiming Laser System
ATW	Advanced Threat Warning
AvFID	Aviation Foreign Internal Defense
AVS	Air Variant System
BFT	Blue Force Tracking
BLOS	Beyond Line of Site
BNVD	Binocular Night Vision Device
BOI	Basis of Issue
C/CPAF	Cost/Cost Plus Award Fee
C/F&DR	Conditional Fielding and Deployment Release
C/FFP	Cost Plus Firm-Fixed Price
C/PIF	Cost Plus Incentive Fee
C2	Command and Control
C3	Command, Control, and Communications
C4	Command, Control, Communications, and Computer
C4I	Command, Control, Communications, Computers, and Intelligence
CA	Civil Affairs
CAAS	Common Avionics Architecture Systems
CAR	Combat Assault Rifle
CAS	Close Air Support

CASEVAC Casualty Evacuation

CCFLIR Combatant Craft Forward Looking Infrared Radar

CCH Combatant Craft - Heavy CCM Combatant Craft - Medium

CCME Combatant Craft Mission Equipment
CDAS Cognitive Decision Aiding System
CDD Capability Development Document

CDU Control Display Units

CERP Capital Equipment Replacement Program
CESE Civil Engineering Support Equipment
CFE Contractor Furnished Equipment

CI Civil Information

CIED Counter-Improvised Explosive Device

CIM Civil Information Management

CIMDPS Civil Information Management Data Processing System

CMNS Combat Mission Needs Statement

CMS Combat Mission Simulators
CNVD Clip-On Night Vision Device
COP Common Operational Picture
COTI Clip-On Thermal Imagers
COTS Commercial-Off-The-Shelf

CP Counter-Proliferation

CPD Capabilities Production Document

CQC Close Quarter Combat CSP Common Sensor Payload

CT Counter-Terrorism

DAP Defensive Armed Penetrator

DCGS-SOF Data Common Ground/Surface System--Special Operations Forces

DCS Dry Combat Submersible
DCU Data Concentrator Unit

DDP Detachment Deployment Packages

DDS Dry Deck Shelter

DRWG Data Common Ground/Surface System Working Group

DT&E Development Test and Evaluation
DVE Degraded Visual Environment

DVEPS Degraded Visual Environment Piloted System

EA Evolutionary Acquisition
ECM Electronic Countermeasures
ECOS Enhanced Combat Optical Sights
ECP Engineering Change Proposal
EDM Engineering Development Model
EGLM Enhanced Grenade Launcher Module

EMD Engineering and Manufacturing Development

EO/IR Electro-Optical Infrared

ESA Enhanced Situational Awareness ETI Evolutionary Technology Insertion

EW Electronic Warfare

F&DR Fielding and Deployment Release FABS Fly-Away Broadcast System FCD Field Computing Devices FFT Friendly Force Trackers

FLIR Forward Looking Infrared Radar

FM Frequency Modulation

FMBS Family of Muzzle Brake Suppressors

FMV Full Motion Video

FMV VDH-L Full Motion Video Distribution Hub-Light

FOC Full Operational Capability

FoS Family of Systems
FRP Full Rate Production

FSOV Family of Special Operations Vehicles FSWS Family of Sniper Weapon System

FVL Future Vertical Lift

FW Fixed Wing

FY Fiscal Year

GATM Global Air Traffic Management GCC Geographical Combatant Commander

GEOINT Geological Intelligence

GFE Government Furnished Equipment

GIG Global Information Grid GMV Ground Mobility Vehicle GOTS Government-Off-The-Shelf

GPPU General Purpose Processing Units

GPS Global Positioning System
GPU Graphics Processing Unit

GSK Ground Signals Intelligence Kit

HF High Frequency

HFIS Hostile Fire Indicator System

HFTTL Hostile Forces Tagging, Tracking, and Locating

HHI Hand Held Imager
HLM Handheld Laser Marker
HSAC High Speed Assault Craft
IC Intelligence Community

IDIQ Indefinite Delivery/Indefinite Quantity

IDSIntrusion Detection SystemIEDImprovised Explosive DevicesILSIntegrated Logistics Support

IM Insensitive Munitions

INOD Improved Night/Day Observation/Fire Control Device

IOC Initial Operational Capability

IR Infrared

IRCM Infrared Countermeasures
ISP Integrated Survey Plan

ISR Intelligence Surveillance and Reconnaissance

ISR&T Intelligence, Surveillance, Reconnaissance, and Targeting

IT Information Technology

JBS Joint Base Station

JCID Joint Capabilities Integration and Development JCTD Joint Concept Technology Demonstration

JOS Joint Operational Stocks

JTCITS Joint Tactical C4I Information Transceiver System

JTWS Joint Threat Warning System
JUON Joint Urgent Operational Need
LAM Laser Acquisition Marker
LCM Low Cost Modification
LCS Load Carriage System

LFT&E Live Fire Test and Evaluation LIDAR Light Detection and Ranging

LOS Line of Sight

LPI/LPD Low Probability of Intercept/Low Probably of Detection

LRBS Long Range Broadcast System
LRIP Low Rate Initial Production
LRU Line Replaceable Unit

LSDB Laser--Small Diameter Bomb

LTATV Lightweight Tactical All Terrain Vehicle

MAAWS Multi-Purpose Anti-Armor/Anti-Personnel Weapons System

MALET Medium Altitude Long Endurance Tactical MCE Military Construction Collateral Equipment

MDAP Major Defense Acquisition Program

MEDVAC Medical Evacuation

MELB Mission Enhancement Little Bird

MFD Multi-Function Display MFP-11 Major Force Program-11

MG Machine Gun

MGS Modular Glove System

MICH Modular Integrated Communications Helmet

MIP Military Intelligence Program

MIPR Military Interdepartmental Purchase Request

MISO Military Information Support Operations

MISOB Military Information Support Operations Broadcast

MLE Military Liaison Element
MOC Media Operations Center
MPC Media Production Center
MPK Mission Planning Kits
MPU Mission Processor Unit

MRAP Mine Resistant Ambush Protected

MS Milestone

MSSEP Mobile SOF Strategic Entry Points

MTPS Mission Training and Preparation System

MTS-B Multi-Spectral Targeting System--B

MTUAS Medium Tactical Unmanned Aerial System

MWS Missile Warning System

NDAA National Defense Authorization Act

NDI Non-Developmental Item

NGFLIR Next Generation Forward Looking Infrared Radar

NRE Non-Recurring Engineering NSAV Non-Standard Aviation

NSCV Non-Standard Commercial Vehicle

NSM Non-Standard Materiel

NSSS National Systems Support to SOF

NTM National Technical Means NVD Night Vision Devices

OCO Overseas Contingency Operations OEM Original Equipment Manufacturer

OFP Operational Flight Program

OT Operational Test

OT&E Operational Test and Evaluation
P3I Pre-Planned Product Improvement

PCU Protective Combat Uniform PDS Product Distribution System

PE Program Element

PED Processing, Exploitation, and Dissemination

PGL Precision Geo Location
PGM Precision Guided Munitions
PME Primary Mission Equipment
PMP Prime Mission Product
PMT Program Management

PN Partner Nation

PRT Predator Receiver Terminal
PSP Precision Strike Package
PSR Precision Sniper Rifle

QL-CBA Quick-Look Capabilities-Based Assessment

RAMS Removeable Airborne Military Information Support Operations System

RAV Restricted Availability

RC-IED Radio Counter-Improvised Explosive Device RDT&E Research, Development, Test, and Evaluation

RF Radio Frequency

RFCM Radio Frequency Countermeasures

RIS Radio Integration System
RIS Rail Interface Systems
ROH Routine Overhaul

ROIC Read Out Integrated Circuit

ROSES Reduced Optical Signature Emissions Solution

RPG Rocket Propelled Grenade RRT Rapid Reliable Targeting

RSTA Reconnaissance, Surveillance, and Targeting Acquisition

RW Rotary Wing

RWR Radar Warning Receiver S&T Science & Technology SAAF Stuggart Army Air Field

SAFC Special Applications for Contingencies

SAFEAIR Safe Aircraft Recovery

SAM Surface-to-Air Missiles

SAPNET Special Access Program Network

SATCOM Satellite Communications

SBIR Small Business Innovative Research

SBUD Simulator Block Updates

SCE Special Communications Enterprise

SCO SOF Cryptoligic Operator SDB Small Diameter Bomb SDN SOF Deployable Node

SDN-EP SOF Deployable Node--Extension Packages SDV Sea, Air, Land (SEAL) Delivery Vehicle

SEAL Sea, Air, Land

SEALION Sea, Air, Land, Insertion Observation Neutralization

SFA Security Forces Assistance
SFAC Security Forces Assistance Craft

SGM Small Glide Munition

SIE SOF Information Environment

SIGINT Signals Intelligence

SIRFC Suite of Integrated Radar Frequency Countermeasures

SKR Silent Knight Radar SO Special Operations

SOCRATES Special Operations Command, Research, Analysis and Threat Evaluation System

SOF Special Operations Forces

SOFPREP Special Operations Forces Planning, Rehearsal, and Execution Preparation

SOMPE Special Operations Mission Planning Environment

SOPGM Standoff Precision Guided Munitions

SoS System of Systems

SOTVS Special Operations Tactical Video System

SOW Special Operations Wing

SPCOM Special Communications Field Segment - Enterprise SPEAR SOF Personal Equipment Advanced Requirements

SR Special Reconnaissance

SRTV Secure Real-Time Video
SSE Sensitive Site Exploitation
SSR Sniper Support Rifle

STC SOF Tactical Communications
STLD Small Target Location Devices
STOL Short Take-Off and Landing

STTR Small Business Technology Transfer STUAS Small Tactical Unmanned Aerial Systems

SUAS Small Unmanned Aircraft System

SW Shortwave

SWCS Shallow Water Combat Submersible

SWIR Short Wave Infared

TACLAN Tactical Local Area Network
TAS Threat Awareness System
TCCC Tactical Combat Casualty Care

TF/TA Terrain Following/Terrain Avoidance

TMF Theater Mission Force TT Team Transportable

TTL Tagging, Tracking and Locating

TV Television

UAS Unmanned Aerial System UAV Unmanned Aerial Vehicle

UBA Underwater Breathing Apparatus

UHF Ultra High Frequency

UI User Interface

VAS-BM Visual Augmentation-Binocular-Monocular

VASWA Visual Augmentation System-Weapons Accessories

VBL Visible Bright Light
VHF Very High Frequency
VTC Video Teleconferencing
WPNAC Weapons Accessories
WST Weapons System Trainer



Exhibit P-40, Budget Line Item Justification: FY 2018 United States Special Opera	ations Command	Date: May 2017
Appropriation / Budget Activity / Budget Sub Activity:	P-1 Line Item Number / Title:	
0300D: Procurement, Defense-Wide / BA 02: Special Operations Command / BSA	0201MANISR / MANNED ISR	
1: Aviation Programs		

ID Code (A=Service Ready, B=Not Service Ready): Program Elements for Code B Items: 1160433BB Other Related Program Elements: N/A

Line Item MDAP/MAIS Code: 0000

Ellic Relli MDAI /MAIO CCCC. 0000		Ι						1	I	T	T	1
	Prior			FY 2018	FY 2018	FY 2018					То	
Resource Summary	Years	FY 2016	FY 2017	Base	oco	Total	FY 2019	FY 2020	FY 2021	FY 2022	Complete	Total
Procurement Quantity (Units in Each)	-	-	-	-	-	-	-	-	-	-	-	-
Gross/Weapon System Cost (\$ in Millions)	-	-	4.800	-	15.900	15.900	-	-	-	-	Continuing	Continuing
Less PY Advance Procurement (\$ in Millions)	-	-	-	-	-	-	-	-	-	-	-	-
Net Procurement (P-1) (\$ in Millions)	-	-	4.800	-	15.900	15.900	-	-	-	-	Continuing	Continuing
Plus CY Advance Procurement (\$ in Millions)	-	-	-	-	-	-	-	-	-	-	-	-
Total Obligation Authority (\$ in Millions)	-	-	4.800	-	15.900	15.900	-	-	-	-	Continuing	Continuing
(The following	Resource Sum	mary rows are fo	or informational p	urposes only. Th	ne corresponding	budget request	s are documente	ed elsewhere.)	1			
Initial Spares (\$ in Millions)	-	-	-	-	-	-	-	-	-	-	-	-
Flyaway Unit Cost (\$ in Millions)	-	-	-	-	-	-	-	-	-	-	-	-
Gross/Weapon System Unit Cost (\$ in Millions)	-	-	-	-	-	-	-	-	-	-	-	-

Description:

This P1 Line Item is part of the Military Intelligence Program. It includes programs which provide for Intelligence, Surveillance, and Reconnaissance (ISR) in support of irregular warfare operations. Primary mission emphasis is on signals intelligence, imagery, target acquisition, threat warning, threat identification, and surveillance missions. Includes avionics, and sensor maintenance, peculiar and support equipment, communication systems, common datalink systems, training, trainers, and the associated ground processing, exploitation and dissemination system.

Justification:

FY 2018 OVERSEAS CONTINGENCY OPERATIONS PROGRAM JUSTIFICATION: Procures SOF-unique mission kits, mission payloads, weaponization, and modifications.



Exhibit P-40, Budget Line Item Justification: FY 2018 United States Special Operations Command Dat	ate: May 2017
---	---------------

Appropriation / Budget Activity / Budget Sub Activity:

P-1 Line Item Number / Title:

0300D: Procurement, Defense-Wide / BA 02: Special Operations Command / BSA

0201MC12 / MC-12

1: Aviation Programs

ID Code (A=Service Ready, B=Not Service Ready):

Program Elements for Code B Items: N/A

Other Related Program Elements: N/A

Line Item MDAP/MAIS Code: N/A

Ellie Relli MDAI /MAIO Gode: 14// (
Resource Summary	Prior Years	FY 2016	FY 2017	FY 2018 Base	FY 2018 OCO	FY 2018 Total	FY 2019	FY 2020	FY 2021	FY 2022	To Complete	Total
Procurement Quantity (Units in Each)	-	-	-	-	-	-	-	-	-	-	-	-
Gross/Weapon System Cost (\$ in Millions)	53.992	4.723	20.000	-	20.000	20.000	-	-	-	-	-	98.715
Less PY Advance Procurement (\$ in Millions)	-	-	-	-	-	-	-	-	-	-	-	-
Net Procurement (P-1) (\$ in Millions)	53.992	4.723	20.000	-	20.000	20.000	-	-	-	-	-	98.715
Plus CY Advance Procurement (\$ in Millions)	-	-	-	-	-	-	-	-	-	-	-	-
Total Obligation Authority (\$ in Millions)	53.992	4.723	20.000	-	20.000	20.000	-	-	-	-	-	98.715
(The following	g Resource Sum	mary rows are fo	or informational p	urposes only. T	he corresponding	g budget requests	s are document	ed elsewhere.)	·	*		
Initial Spares (\$ in Millions)	-	-	-	-	-	-	-	-	-	-	-	-
Flyaway Unit Cost (\$ in Millions)	-	-	-	-	-	-	-	-	-	-	-	-
Gross/Weapon System Unit Cost (\$ in Millions)	_	_	-	-	_	-	-	_	_	_	_	_

Description:

This P-1 Line Item is part of the Military Intelligence Program. The mission of the MC-12W/Javaman III is to provide a manned fixed wing capability for improved tactical airborne Intelligence, Surveillance, Reconnaissance, and Targeting in support of Theater Special Operations Forces. This line funds SOF peculiar modifications to manned ISR aircraft and the procurement and associated modifications of training systems to meet evolving SOF mission requirements. There is no associated RDT&E. This program received Overseas Contingency Operations funding in FY 2016 and FY2017.

Based on the results of a congressionally mandated Analysis of Alternatives, USSOCOM requested and Congress approved FY 2016 funding be moved into the U-28 line.

LI 0201MC12 - MC-12 United States Special Operations Command

Exhibit P-40, Budget Line Item Justification: FY 2018 United States Special Opera	ations Command	Date: May 2017
Appropriation / Budget Activity / Budget Sub Activity:	P-1 Line Item Number / Title:	
0300D: Procurement, Defense-Wide / BA 02: Special Operations Command / BSA	0201MC12 / MC-12	
1: Aviation Programs		

ID Code (A=Service Ready, B=Not Service Ready):

Program Elements for Code B Items: N/A

Other Related Program Elements: N/A

Line Item MDAP/MAIS Code: N/A

	Exhibits Schedule				Prior Years	FY 2016	FY 2017	FY 2018 Base	FY 2018 OCO	FY 2018 Total
Exhibit Type	Title*	Subexhibits	ID CD	MDAP/ MAIS Code	Quantity / Total Cost (Each) / (\$ M)					
P-40a	MC-12				- / 53.992	- /4.723	- /20.000	- / -	- /20.000	- /20.000
P-40	Total Gross/Weapon System Cost				- / 53.992	- / 4.723	- / 20.000	- 1 -	- / 20.000	- / 20.000

^{*}Title represents 1) the Number / Title for Items; 2) the Number / Title [DODIC] for Ammunition; and/or 3) the Number / Title (Modification Type) for Modifications. Title represents the P-40a Title when only the P-40a Summary/Total is shown.

Note: Totals in this Exhibit P-40 set may not be exact or sum exactly due to rounding.

Justification:

FY 2018 OVERSEAS CONTINGENCY OPERATIONS (OCO) PROGRAM JUSTIFICATION: Procures low cost modifications of USSOCOM's Government Owned Contractor Operated Javaman aircraft. Procures and installs Global Positioning System (GPS) improvements to provide the ability to operate in a GPS degraded environment.

LI 0201MC12 - MC-12 United States Special Operations Command UNCLASSIFIED Page 2 of 3

Exhibit P-40a, Budget Item Justification For Aggregated Items: FY 2018 United States Special Operations Command

Appropriation / Budget Activity / Budget Sub Activity:

0300D / 02 / 1

P-1 Line Item Number / Title:
0201MC12 / MC-12

Aggregated Items Title:
MC-12

			F	Prior Year	's		FY 2016			FY 2017		FY 2018 Base		se	F	Y 2018 OC	ю	FY	/ 2018 Tot	tal
Item Number / Title [DODIC]	ID CD	MDAP/ MAIS Code	Unit Cost	Qty (Each)	Total Cost (\$ M)	Unit Cost	Qty (Each)	Total Cost (\$ M)	Unit Cost	Qty (Each)	Total Cost (\$ M)	Unit Cost	Qty (Each)	Total Cost (\$ M)	Unit Cost	Qty (Each)	Total Cost (\$ M)	Unit Cost	Qty (Each)	Total Cost (\$ M)
Low Cost Modification																				
1 / MC-12 Modification			-	-	53.992	-	-	-	-	-	-	-	-	-	-	-	-	-	-	-
2 / GPS Improvements (OCO)			-	-	-	-	-	-	-	-	15.000	-	-	-	-	-	15.000	-	-	15.000
3 / Low Cost Modification - Overseas Contingency Operatoins			-	-	-	-	-	4.723	-	-	5.000	-	-	-	-	-	5.000	-	-	5.000
Subtotal: Low Cost Modit	ficatio	on	-	-	53.992	-	-	4.723	-	-	20.000	-	-	-	-	-	20.000	-	-	20.00
Total			-	-	53.992	-	-	4.723	-	-	20.000	-	-	-	-	-	20.000	-	-	20.000

Note: Subtotals or Totals in this Exhibit P-40a may not be exact or sum exactly, due to rounding.



Exhibit P-40, Budget Line Item Justification: FY 2018 United States Special Operations Command

Appropriation / Budget Activity / Budget Sub Activity:

0300D: Procurement, Defense-Wide / BA 02: Special Operations Command / BSA

P-1 Line Item Number / Title:
0201MH60 / MH-60 BLACKHAWK

1: Aviation Programs

Program Elements for Code B Items: N/A

Other Related Program Elements: 1160482BB

Line Item MDAP/MAIS Code: 0000

ID Code (A=Service Ready, B=Not Service Ready):

	Prior			FY 2018	FY 2018	FY 2018					То	
Resource Summary	Years	FY 2016	FY 2017	Base	oco	Total	FY 2019	FY 2020	FY 2021	FY 2022	Complete	Total
Procurement Quantity (Units in Each)	-	-	-	-	-	-	-	-	-	-	-	-
Gross/Weapon System Cost (\$ in Millions)	906.613	-	18.600	-	-	-	-	-	-	-	-	925.213
Less PY Advance Procurement (\$ in Millions)	-	-	-	-	-	-	-	-	-	-	-	-
Net Procurement (P-1) (\$ in Millions)	906.613	-	18.600	-	-	-	-	-	-	-	-	925.213
Plus CY Advance Procurement (\$ in Millions)	-	-	-	-	-	-	-	-	-	-	-	-
Total Obligation Authority (\$ in Millions)	906.613	-	18.600	-	-	-	-	-	-	-	-	925.213
(The following	Resource Sumi	mary rows are fo	or informational p	urposes only. Th	ne corresponding	budget request	s are documente	ed elsewhere.)	!			
Initial Spares (\$ in Millions)	32.910	-	-	-	-	-	-	-	-	-	-	32.910
Flyaway Unit Cost (\$ in Millions)	-	-	-	-	-	-	-	-	-	-	-	-
Gross/Weapon System Unit Cost (\$ in Millions)	-	-	-	-	-	-	-	-	-	-	-	-

Description:

This P-1 Line Item was previously named MH-60 Modernization Program. Army Special Operations Aviation (ARSOA) provides organic aviation support to Special Operations Forces (SOF) for world-wide contingency operations and low-intensity conflicts. ARSOA utilizes 72 highly specialized MH-60 aircraft capable of world-wide rapid deployment operations and penetration of hostile areas for these missions. The aircraft are capable of operating at extended ranges under adverse weather conditions and harsh environments deep in enemy territory. The aircraft are used to infiltrate, provide logistics for, reinforce, provide close air support, and extract SOF. The MH-60M program provides ARSOA with a single model aircraft prepared to support the SOF ground force commander into the foreseeable future.



Exhibit P-40, Budget Line Item Justification: FY 2018 United States Special Operations Command

Date: May 2017

Appropriation / Budget Activity / Budget Sub Activity:

P-1 Line Item Number / Title:

0300D: Procurement, Defense-Wide / BA 02: Special Operations Command / BSA

0201RWUPGR / ROTARY WING UPGRADES AND SUSTAINMENT

1: Aviation Programs

Program Elements for Code B Items: N/A

Other Related Program Elements: 1160482BB, 1160403BB,

1160427BB

Line Item MDAP/MAIS Code: 0000

ID Code (A=Service Ready, B=Not Service Ready):

	Prior			FY 2018	FY 2018	FY 2018					То	
Resource Summary	Years	FY 2016	FY 2017	Base	oco	Total	FY 2019	FY 2020	FY 2021	FY 2022	Complete	Total
Procurement Quantity (Units in Each)	-	-	-	-	-	-	-	-	-	-	-	-
Gross/Weapon System Cost (\$ in Millions)	2,408.638	124.520	154.396	158.988	-	158.988	146.705	138.578	143.338	147.415	Continuing	Continuing
Less PY Advance Procurement (\$ in Millions)	-	-	-	-	-	-	-	-	-	-	-	-
Net Procurement (P-1) (\$ in Millions)	2,408.638	124.520	154.396	158.988	-	158.988	146.705	138.578	143.338	147.415	Continuing	Continuing
Plus CY Advance Procurement (\$ in Millions)	-	-	-	-	-	-	-	-	-	-	-	-
Total Obligation Authority (\$ in Millions)	2,408.638	124.520	154.396	158.988	-	158.988	146.705	138.578	143.338	147.415	Continuing	Continuing
(The following	Resource Sumi	mary rows are fo	r informational p	urposes only. Th	ne corresponding	budget request	s are documente	d elsewhere.)				
Initial Spares (\$ in Millions)	52.653	8.189	10.011	11.486	-	11.486	11.962	13.004	13.086	-	-	120.391
Flyaway Unit Cost (\$ in Millions)	-	-	-	-	-	-	-	-	-	-	-	-
Gross/Weapon System Unit Cost (\$ in Millions)	-	-	-	-	-	-	-	-	-	-	-	-

Description:

Special Operations Forces (SOF) provides organic aviation support for world-wide contingency operations and low-intensity conflicts. The specialized aircraft for these missions must be capable of world-wide rapid deployment, operations, and undetected penetration of hostile areas. These aircraft must also be capable of operating at extended ranges under adverse weather conditions to infiltrate, provide logistics for, reinforce, and extract SOF. This P-1 line item provides for on-going survivability, reliability, maintainability, spares, equipment, aircraft survivability equipment (ASE) and weapons upgrades, as-well-as, costs for fielded rotary wing aircraft and subsystems. These include: A/MH-6 Low Cost Modifications (LCM), A/MH-6 Block Upgrades, MH-47 Block Upgrades, MH-47 LCM, MH-60 LCM, Next Generation Forward Looking Infrared (NGFLIR), Secure Real Time Video (SRTV), Simulator Block Upgrades (SBUD), Hostile Fire Indicator System (HFIS), Commercial Spares, Aircraft Survivability Equipment (ASE), Silent Knight Terrain Following/Terrain Avoidance (TF/TA) Radar, Mission Processor Upgrades (MPU), MH-60M Block Upgrades, and Degraded Visual Environment (DVE).

Exhibit P-40, Budget Line Item Justification: FY 2018 United States Special Operations Command

Date: May 2017

Appropriation / Budget Activity / Budget Sub Activity:

P-1 Line Item Number / Title:

0300D: Procurement, Defense-Wide / BA 02: Special Operations Command / BSA

0201RWUPGR / ROTARY WING UPGRADES AND SUSTAINMENT

1: Aviation Programs

Program Elements for Code B Items: N/A

Other Related Program Elements: 1160482BB, 1160403BB,

1160427BB

Line Item MDAP/MAIS Code: 0000

ID Code (A=Service Ready, B=Not Service Ready):

	Exhibits Schedule		Prior Years	FY 2016	FY 2017	FY 2018 Base	FY 2018 OCO	FY 2018 Total		
Exhibit Type	Title*	Subexhibits	ID CD	MDAP/ MAIS Code	Quantity / Total Cost (Each) / (\$ M)					
P-40a	ROTARY WING UPGRADES/SUSTAINMENT				- / 1,840.282	- / 50.155	- / 32.219	- / 26.748	- / -	- / 26.748
P-3a	10 / Silent Knight TF/TA Radar (Added Capability)				- / 62.124	- / 35.754	- / 38.709	- / 44.089	- / -	- / 44.089
P-3a	11 / Mission Processor Upgrades (MPU) (Added Capability)				- / 43.732	- / 13.637	- / 35.195	- / 21.658	- / -	- / 21.658
P-3a	12 / MH-60M Block Upgrades (Added Capability)				- / -	- /7.280	- / 6.409	- / 6.527	- / -	- / 6.527
P-3a	13 / Degraded Visual Environment Pilotage System (Added Capability)				- / -	- / -	- /7.739	- / 26.739	- / -	- / 26.739
P-3a	14 / Aircraft Survivability Equipment (Survivability)				- / 462.486	- / 17.694	- / 34.125	- / 21.829	- / -	- / 21.829
P-3a	15 / A/MH-6 Block Upgrades (Added Capability)				- / -	- / -	- / -	- / 11.398	- / -	- / 11.398
P-40	Total Gross/Weapon System Cost	,			- / 2,408.638	- / 124.520	- / 154.396	- / 158.988	- 1 -	- / 158.988

^{*}Title represents 1) the Number / Title for Items; 2) the Number / Title [DODIC] for Ammunition; and/or 3) the Number / Title (Modification Type) for Modifications. Title represents the P-40a Title when only the P-40a Summary/Total is shown.

Note: Totals in this Exhibit P-40 set may not be exact or sum exactly due to rounding.

Justification:

1. A/MH-6M Low Cost Modifications (LCM) include modifications to the A/MH-6 Mission Enhanced Little Bird (MELB), component miniaturizations, SOF-peculiar Engineering Change Proposals (ECP), spares, and minor modifications to SOF-unique equipment to improve reliability and maintainability, correct deficiencies, address obsolescence, and incorporate mission enhancements.

FY 2018 PROGRAM JUSTIFICATION: Procures various hardware and software solutions to improve reliability and maintainability, correct deficiencies, addresses obsolescence, and incorporates mission enhancements.

2. MH-47 Block Upgrades program funds increased capabilities, addresses obsolescence issues, and incorporates new and maturing emerging technologies into the MH-47 aircraft. This project also includes modifications to ASE and weapons systems to counter rapidly emerging threats, improve lethality and enhance aircraft survivability.

FY 2018 PROGRAM JUSTIFICATION: Procures three A Kits, three B Kits, government furnished equipment, integration, publications, and logistics support.

3. MH-47 LCM include Army ECP modifications due to the unique configuration of SOF aircraft, SOF-peculiar ECPs, spares, and minor modifications to SOF-unique equipment to improve reliability and maintainability, correct deficiencies, address obsolescence, and incorporate mission enhancements.

FY 2018 PROGRAM JUSTIFICATION: Procures various hardware and software solutions to improve reliability and maintainability, correct deficiencies, addresses obsolescence, and incorporates mission enhancements.

4. MH-60 LCM include modifications to the MH-60, component miniaturizations, SOF-peculiar ECPs, spares, and minor modifications to SOF-unique equipment to improve reliability and maintainability, correct deficiencies, address obsolescence, and incorporate mission enhancements including improvements over the existing MH-60M fleet.

FY 2018 PROGRAM JUSTIFICATION: Procures various hardware and software solutions to improve reliability and maintainability, correct deficiencies, addresses obsolescence, and incorporates mission enhancements

UNCLASSIFIED
Page 2 of 33

Exhibit P-40, Budget Line Item Justification: FY 2018 United States Special Opera	Date: May 2017	
Appropriation / Budget Activity / Budget Sub Activity:	P-1 Line Item Number / Title:	
0300D: Procurement, Defense-Wide / BA 02: Special Operations Command / BSA	0201RWUPGR / ROTARY WING UPGRA	DES AND SUSTAINMENT
1: Aviation Programs		

ID Code (A=Service Ready, B=Not Service Ready):

Program Elements for Code B Items: N/A
1160427BB

Other Related Program Elements: 1160482BB, 1160403BB, 1160427BB

Line Item MDAP/MAIS Code: 0000

- 5. The NGFLIR program consists of non-recurring engineering (NRE), procurement, and installation of FLIR Pre-Planned Product Improvements (P3I). The P3I will improve targeting, tracking and aircrew situational awareness on ARSOA light and heavy weight platforms.
- FY 2018 PROGRAM JUSTIFICATION: Modifies and installs Army-Common Sensor Payload sensor onto MH-60M Defensive Armed Penetrator (DAP) platforms.
- 6. SRTV provides full motion video from ground or air assets to enable real time threat assessment and to maximize mission effectiveness and survivability. SRTV will increase mission success and crew/platform survivability by confirming or denying that the assault plan is viable and that offensive maneuver force is sufficient to overwhelm the enemy.
- 7. The SBUD program procures concurrency, obsolescence, and fidelity upgrades to special mission aircraft combat mission simulators ensuring realistic full-spectrum training and mission rehearsal capabilities. Rotary wing training systems include, but are not limited to, Combat Mission Simulators (CMS) for the MH-47, MH-60, A/MH-6, and peripheral devices. These CMS have the highest utilization rates across the Army Aviation Enterprise; thereby, reducing risk for complex mission sets and reducing overall costs and safety stresses of live training. This suite of training devices ensures the SOAR(A) meets its aviator throughput requirement by maximizing resources required to attain aircraft and mission proficiency.
- FY 2018 PROGRAM JUSTIFICATION: Continues to procure modifications to aircrew training devices and production support.
- 8. HFIS detects anti-aircraft artillery, rocket propelled grenade launches, and other small arms fire. By providing detection and angle of arrival information, the HFIS will allow the aircrew to perform evasive and counter-fire actions significantly increasing the aircraft's probability of survival.
- 9. Commercial Spares provides replenishment and sparing of SOF peculiar mission equipment components for Army Special Operations Aviation Command aviation spare parts greater than the \$250K O&M individual item purchase threshold. Provides for in-service replacement of items damaged beyond economical repair.
- FY 2018 PROGRAM JUSTIFICATION: Procures commercial spare parts.
- 10. The Silent Knight TF/TA Radar program will procure and install the AN/APQ-187, a SOF-common TF/TA Multi-Mode Radar, spares, and ECPs. The AN/APQ-187 is characterized by a Low Probability of Intercept/Low Probability of Detection capability, and will be installed on the MH-47G, MH-60M, CV-22, and MC-130J. This new radar provides mission essential capabilities while addressing obsolescence issues associated with today's legacy radar systems: the AN/APQ-174B and AN/APQ-186. The FY 2017 funding request was reduced by \$4.000 million to account for the availability of prior year execution balances
- FY 2018 PROGRAM JUSTIFICATION: Procures MH-47 A Kits, eleven APQ-187 B Kits, and two spares.
- 11. The MPU replaces the current Mission Processor (to include the Multi-Function Displays and Control Display Units) within all ARSOA aircraft. This upgrade increases software processor performance margins and enables the Operational Flight Program (OFP) to accommodate planned future updates, which include: Federal Aviation Agency Global Air Traffic Management (GATM), Situational Awareness For Safe Aircraft Recovery (SAFEAIR), Cognitive Decision Aiding System (CDAS), and Airborne Mission Networking (AbMN). SAFEAIR uses inertial navigation systems and onboard data to generate a 3-dimensional representation of the Earth's surface to increase battlespace awareness. CDAS uses information on threat, route, weather, terrain, and friendly forces to rapidly adjust an aircraft's route to and from an objective. This program also includes upgrades to the Common Avionics Architecture System (CAAS) and CMS, which are the software backbone to the OFPs, and upgrades the current embedded Global Positioning System (GPS)/Inertial Navigation System with an all-in-view GPS card in accordance with Global Area Navigation System/GATM requirements. AbMN will install ground force compatible radios to digitally exchange tactical information among participating forces culminating in an accurate, composite, and correlated picture of the entire battle space. AbMN provides Army Special Operations Aviation airborne platforms and on-board supported forces digital connectivity with ground elements and other airborne assets to include a Common Operational Picture (COP) of hostile and friendly forces.

FY 2018 PROGRAM JUSTIFICATION: Procures 206 Auto Dependent Surveillance-Broadcast (ADS-B) B Kits, 39 General Purpose Processing Units B Kits, 8 AbMN A Kits, 30 AbMN B Kits, software integration, spares, non-recurring engineering, and system integration/testing.

UNCLASSIFIED
Page 3 of 33

	UNCLA	SSIFIED					
Exhibit P-40, Budget Line Item Justification: FY 2018	United States Special Oper	ations Command	Date : May 2017				
Appropriation / Budget Activity / Budget Sub Activity 0300D: Procurement, Defense-Wide / BA 02: Special Op 1: Aviation Programs		P-1 Line Item Number / Title: 0201RWUPGR / ROTARY WING UPGRADES AND SUSTAINMENT					
D Code (A=Service Ready, B=Not Service Ready):	Program Elements for Code B It	ems: N/A	Other Related Program Elements: 1160482BB, 1160403BB, 1160427BB				
Line Item MDAP/MAIS Code: 0000							
12. The MH-60M Block Upgrades program funds increased capabilitie includes modifications to ASE and weapons systems to counter rapidle	ly emerging threats, improve lethalit	y and enhance aircraft survivability	y.				
FY 2018 PROGRAM JUSTIFICATION: Procures one A Kit, ten install	llation Kits, system engineering, inte	gration, logistical support, and pro	gram support.				
	the aviator. The DVE solution will p		merging sensor technology and digital terrain elevation data to display s with visual cues for obstacle avoidance and aircraft control during al				
FY 2018 PROGRAM JUSTIFICATION: Procures and fields 21 DVEPS	S A Kits and B Kits, spares, fielding,	integration and program support.					
is a fully integrated, modular and adaptable suite of active aircraft surv	ents/upgrades of fielded ASE, addrestram includes the Suite of Integrated vivability equipment that increases of ivers and technologically advanced and Power capability suitable for the	ses obsolescence issues through Radio Frequency Countermeasur combat effectiveness and potential radar-jamming capabilities for incr A/MH-6 MELB with potential use	n production based engineering change proposals, provides technical res (SIRFC) and Infrared Countermeasures (IRCM) programs. SIRFC I for mission accomplishment for Army Special Operations Aviation reased threat detection, enhanced situational awareness, and defensive on the MH-60 and MH-47 aircraft. The IRCM program will develop,				
FY 2018 PROGRAM JUSTIFICATION: Procures three IRCM A Kits a planned product improvements/upgrades, addresses obsolescence is			ures and installs SIRFC LRU-2C A Kit upgrades, continues LRU-1 pre				
15. A/MH-6M Block Upgrades. This modification will restore structural accommodations for rapid integration of future capabilities. This proje lethality and enhance aircraft.							
FY 2018 PROGRAM JUSTIFICATION: Procures and fields two A Kits	s and B Kits, spares, initial integration	on support, and publications.					

Exhibit P-40a, Budget Item Justification For Aggregated Items: FY 2018 United States Special Operations Command Date: May 2017

Appropriation / Budget Activity / Budget Sub Activity: 0300D / 02 / 1

P-1 Line Item Number / Title:

0201RWUPGR / ROTARY WING UPGRADES AND

SUSTAINMENT

Aggregated Items Title:
ROTARY WING UPGRADES/
SUSTAINMENT

							303 I AII	AIVILIA I						30	USTAIN	IVILIVI			
			Prior Ye	ars		FY 2016			FY 2017		FY	/ 2018 Bas	se	FY	2018 OC	ю:	FY	′ 2018 Tot	tal
Item Number / ID Title [DODIC] CD	MDA MA Co	Unit Cos	t Qty (Each)	Total Cost (\$ M)	Unit Cost	Qty (Each)	Total Cost (\$ M)	Unit Cost	Qty (Each)	Total Cost (\$ M)	Unit Cost	Qty (Each)	Total Cost (\$ M)	Unit Cost	Qty (Each)	Total Cost (\$ M)	Unit Cost	Qty (Each)	Total Cost (\$ M)
1 - A/MH-6M Low Cost Modific	atio	ns (LCM)		<u>'</u>				'											
A / Low Cost Modifications (LCM)		-		- 5.071	-	-	1.540	-	-	2.588	-	-	2.637	-	-	-	-	-	2.63
Subtotal: 1 - A/MH-6M Low Co Modifications (LCM)	st	-		- 5.071	-	-	1.540	-	-	2.588	-	-	2.637	-	-	-	-	-	2.6
2 - MH-47 Block Upgrades																			
A / A/B Kits		0.68	5	37 25.331	0.466	5	2.329	0.822	1	0.822	0.425	3	1.274	-	-	-	0.425	3	1.2
B / Non Recurring Engineering (NRE)		-		- 12.060	-	-	26.252	-	-	-	-	-	-	-	-	-	-	-	
C / Government Furnished Equipment/ Integration, Logistics Support, Publications		-		- 36.540	-	-	0.936	-	-	3.482	-	-	3.130	-	-	-	-	-	3.1
Subtotal: 2 - MH-47 Block Upg	ırade	s -		- 73.931	-	-	29.517	-	-	4.304	-	-	4.404	-	-	-	-	-	4.4
3 - MH-47 LCM																			
A / LCM		-		- 8.132	-	-	1.634	-	-	3.195	-	-	3.254	-	-	-	-	-	3.25
Subtotal: 3 - MH-47 LCM		-		- 8.132	-	-	1.634	-	-	3.195	-	-	3.254	-	-	-	-	-	3.2
4 - MH-60 LCM																			
A / LCM		-		- 4.720	-	-	2.422	-	-	2.444	-	-	2.489	-	-	-	-	-	2.48
Subtotal: 4 - MH-60 LCM		-		- 4.720	-		2.422	-	-	2.444	-	-	2.489	-	-	-	-	-	2.48
5 - Next Generation Forward L	.ooki	ng Infrared (NC	FLIR)																
A / Sensor Payload Modification		-			-	-	-	-	-	2.298	-	-	2.312	-	-	-	-	-	2.3
Subtotal: 5 - Next Generation Forward Looking Infrared (NG	FLIR	, -			-	•	-	-	•	2.298	-	-	2.312	-		-	-	•	2.3
6 - Secure Real Time Video (S	RTV)																		
A / A/B Kits		-		- 8.502	-	-	0.119	-	-	1.440	-	-	-	-	-	-	-	-	-
B / NRE		-		- 3.862	-	-	3.278	-	-	1.871	-	-	-	-	-	-	-	-	-
C / Other Support		-		- 6.353	-	-	0.356	-	-	-	-	-	-	-	-	-	-	-	-
Subtotal: 6 - Secure Real Time (SRTV)	e Vid	-		- 18.717	-	-	3.753	-	-	3.311	-	-	-	-	-	-	-	-	-
7- Simulator Block (SBUD)																			
A / Updates		-		- 14.056	-	-	10.150	-	-	8.368	-	-	8.870	-	-	-	-	-	8.8
B / Production Support		-		- 3.140	-	-	0.949	-	-	1.406	-	-	1.432	-	-	-	-	-	1.4
Subtotal: 7- Simulator Block (SBU	D) -		- 17.196	-	-	11.099	-	-	9.774	-	-	10.302	-	-	-	-	-	10.3
8 - Hostile Fire Indicator Syste	m (H	IFIS)																	
A / A/B Kits		0.24	2	11 2.665	-	-	-	0.250	8	1.999	-	-	-	-	-	-	-	-	-
B / Spares		0.38	1	2 0.768	_	_	_	_	_	-		_		_	-	_	_	-	

Exhibit P-40a, Budget Item Justification For Aggregated Items: FY 2018 United States Special Operations Command

Appropriation / Budget Activity / Budget Sub Activity:

0300D / 02 / 1

P-1 Line Item Number / Title:

0201RWUPGR / ROTARY WING UPGRADES AND
SUSTAINMENT

Aggregated Items Title:
ROTARY WING UPGRADES/
SUSTAINMENT

			P	rior Year	s		FY 2016			FY 2017		FY	2018 Ba	se	F١	2018 OC	0	FY	/ 2018 Tot	al
Item Number / Title [DODIC]	ID CD	MDAP/ MAIS Code	Unit Cost	Qty (Each)	Total Cost (\$ M)															
C / NRE			-	-	5.040	-	-	-	-	-	0.500	-	-	-	-	-	-	-	-	-
D / Other			-	-	2.511	-	-	0.190	-	-	0.273	-	-	-	-	-	-	-	-	-
Subtotal: 8 - Hostile Fire I System (HFIS)	Indica	ator	-	-	10.984		-	0.190	-	-	2.772	-	-	-	-		-	-	-	
9 - Commercial Spares							·													
Commercial Spares			-	-	2.123	-	-	-	-	-	1.533	-	-	1.350	-	-	-	-	-	1.350
Subtotal: 9 - Commercial	Spar	es	-	-	2.123	-	-	-	-	-	1.533	-	-	1.350	-	-	-	-	-	1.350
Prior Years Funding																				
A / Prior Years - Overseas Contingency Operations			-	-	11.350	-	-	-	-	-	-	-	-	-	-	-	-	-	-	-
B / Prior Year Programs - Baseline			-	-	1,688.072	-	-	-	-	-	-	-	-	-	-	-	-	-	-	-
Subtotal: Prior Years Fun	ding		-	-	1,699.422	-	-	-	-	-	-	-	-	-	-	-	-	-	-	-
Total			-	-	1,840.282	-	-	50.155	-	-	32.219	-	-	26.748	-	-	-	-	-	26.748

Note: Subtotals or Totals in this Exhibit P-40a may not be exact or sum exactly, due to rounding.

Exhibit P-3a, Individual Modification: FY 2018 United States	Special Operations Command	Date: May 2017
Appropriation / Budget Activity / Budget Sub Activity: 0300D / 02 / 1	P-1 Line Item Number / Title: 0201RWUPGR / ROTARY WING UPGRADES AND	Modification Number / Title: 10 / Silent Knight TF/TA Radar
030007 027 1	SUSTAINMENT	107 Silett Kriight 1771A Kadai

ID Code (A=Service Ready, B=Not Service Ready):		ME	AP/MAIS Code:			
Resource Summary	Prior Years	FY 2016	FY 2017	FY 2018 Base	FY 2018 OCO	FY 2018 Total
Procurement Quantity (Units in Each)	-	-	-	-	-	-
Gross/Weapon System Cost (\$ in Millions)	62.124	35.754	38.709	44.089	-	44.089
Less PY Advance Procurement (\$ in Millions)	-	-	-	-	-	-
Net Procurement (P-1) (\$ in Millions)	62.124	35.754	38.709	44.089	-	44.089
Plus CY Advance Procurement (\$ in Millions)	-	-	-	-	-	-
Total Obligation Authority (\$ in Millions)	62.124	35.754	38.709	44.089	-	44.089
(The following Resource Summary rows are for information	onal purposes only. The corr	responding budget requests	are documented elsewher	re.)		
Initial Spares (\$ in Millions)	3.676	7.821	7.963	8.165	-	8.165
Gross/Weapon System Unit Cost (\$ in Millions)	-	-	-	-	-	-

Description:

This program procures a Special Operations Forces (SOF)-common Silent Knight Radar (SKR) Terrain Following/Terrain Avoidance (TF/TA). The SKR TF/TA system provides SOF common low-probability of intercept/low-probability of detection radar to defeat advanced passive detection threats while maintaining ability to fly safe TF. This radar is targeted for use on all MH-47G Chinook heavy assault helicopters, MH-60M medium assault helicopters, CV-22 Tilt-Rotor aircraft, and MC-130J aircraft. This new radar provides mission essential capabilities while addressing obsolescence issues associated with today's legacy radar systems: the AN/APQ-174B and AN/APQ-186.

Development	Status/Major Development Milestones	
Date	Title	Description
Jul 2013	Low-Rate Initial Production	Purchased four low-rate initial production units in FY 2013 that delivered in FY 2015
Sep 2016	MH-47G/MH-60M Qualification Test	Qualification Testing Completed

Exhibit P-3a, Individual Modification: FY	2018 United Sta	tes Special Operations Con	mmand		Date: May 2017		
Appropriation / Budget Activity / Budge 0300D / 02 / 1	t Sub Activity:	P-1 Line Item Number 0201RWUPGR / ROTA SUSTAINMENT		ES AND	Modification Number / Title: 10 / Silent Knight TF/TA Radar		
ID Code (A=Service Ready, B=Not Service Ready):		1	MDAP/MAIS Cod	le:			
Models of Systems Affected: MH-47G/M MC-130/CV-22	IH-60M/ M c	odification Type: Added Ca	apability	Related RDT	&E PEs: 1160403BB		
	Prior Years	FY 2016	FY 2017	FY 2018 Base	FY 2018 OCO	FY 2018 Total	
Financial Plan	Qty <i>(Each) I</i> Total Cost <i>(\$ M)</i>	Qty (Each) I Total Cost (\$ M)	Qty (Each) I Total Cost (\$ M)	Qty (Each) I Total Cost (\$ M)	Qty (Each) I Total Cost (\$ M)	Qty (Each) I Total Cost (\$ M)	
RDT&E PE #							
1160403BB	- /26	7.680 - /1.846	- 1 -	- 1 -	- 1 -	- 1	
Procurement							
Modification Item 1 of 1: SKR TF/TA							
A Kits					_		
Recurring							
AN/APQ-187 (MH-47)	- 1	1.027 - / 0.378	- 10.072	- /0.600	- 1 -	- /0.6	
AN/APQ-187 (MH-60)	- 1	0.000	- 1 -	- 1 -	- 1 -	- 1	
Subtotal: Recurring	- /	1.027 - /0.378	- /0.072	- /0.600	- / -	- /0.6	
B Kits							
Recurring							
AN/APQ-187 ⁽¹⁾	11 / 4	7.287 9 / 27.329	10 / 30.346	11 / 35.324	- 1 -	11 <i>l</i> 35.3	
Initial Spares	3/1	2.876 2 / 7.821	2 / 7.963	2 / 8.165	- 1 -	2/8.1	
Subtotal: Recurring	14 / 6	0.163 11 / 35.150	12 / 38.309	13 / 43.489	- / -	13 / 43.4	
Subtotal: SKR TF/TA	14 / 6	1.190 11 / 35.528	12 / 38.381	13 / 44.089	- / -	13 / 44.0	
Subtotal: Procurement, All Modification Items	- /6	1.190 - / 35.528	- /38.381	- /44.089	- / -	- /44.0	
Support (All Modification Items)							
Engineering Change Proposals (ECPs)	-	1 /0.226	- /0.328	- 1 -	- 1 -	- 1	
Other	- 1	0.934 - / -	- 1 -	- 1 -	- 1 -	- 1	
Subtotal: Support	- /	0.934 - /0.226	- /0.328	- / -	- / -	- /	
Installation							
Subtotal: Installation	- /	0.000 - / -	- / -	- / -	- / -	- /	
Total							

Exhibit P-3a, Individual Modification: FY 2018 United St	ates Special Opera	ations Command	Date : May 2017
Appropriation / Budget Activity / Budget Sub Activity: 0300D / 02 / 1		n Number / Title: GR / ROTARY WING UPGRADES AND NT	Modification Number / Title: 10 / Silent Knight TF/TA Radar
ID Code (A=Service Ready, B=Not Service Ready):		MDAP/MAIS Code:	
Modification Item 1 of 1: SKR TF/TA		·	
Manufacturer Information			
Manufacturer Name: Raytheon		Manufacturer Location: Forest, MS	
Administrative Leadtime (in Months): 2		Production Leadtime (in Months): 14	
Dates	FY 2016	FY 2017	FY 2018
Contract Dates	May 2016	Jan 2017	Jan 2018
Delivery Dates	Jul 2017	Mar 2018	Mar 2019

Installation Information

Method of Implementation (Organic): Contractor

Footnotes:

⁽¹⁾ Procures 13 LRIP II systems; previously procured 6 LRIP I systems.

Exhibit P-3a, Individual Modification: FY 2018 United States	Special Operations Command	Date: May 2017
Appropriation / Budget Activity / Budget Sub Activity: 0300D / 02 / 1	P-1 Line Item Number / Title: 0201RWUPGR / ROTARY WING UPGRADES AND	Modification Number / Title: 11 / Mission Processor Upgrades (MPU)
030007 027 1	SUSTAINMENT	117 Mission Frocessor Opgrades (MFO)

ID Code (A=Service Ready, B=Not Service Ready):		ME	DAP/MAIS Code:			
Resource Summary	Prior Years	FY 2016	FY 2017	FY 2018 Base	FY 2018 OCO	FY 2018 Total
Procurement Quantity (Units in Each)	-	-	-	-	-	-
Gross/Weapon System Cost (\$ in Millions)	43.732	13.637	35.195	21.658	-	21.658
Less PY Advance Procurement (\$ in Millions)	-	-	-	-	-	-
Net Procurement (P-1) (\$ in Millions)	43.732	13.637	35.195	21.658	-	21.658
Plus CY Advance Procurement (\$ in Millions)	-	-	-	-	-	-
Total Obligation Authority (\$ in Millions)	43.732	13.637	35.195	21.658	-	21.658
(The following Resource Summary rows are for information	onal purposes only. The con	responding budget request	s are documented elsewher	re.)		
Initial Spares (\$ in Millions)	-	0.368	0.548	1.842	-	1.842
Gross/Weapon System Unit Cost (\$ in Millions)	-	-	-	-	-	-

Description:

The Mission Processor Upgrade (MPU) program provides for the technology refreshment/upgrade of the current mission and video processors for all Army Special Operations Aviation (ARSOA) Multi-Function Displays (MFD) and Control Display Units (CDU) as well as display modernization. Upgrading all internal processors increases the processing power to support critical functionality and emerging technologies that will be integrated into the Common Avionics Architecture System (CAAS). This mission processor upgrade provides the processing and memory resources required to incorporate the following functions into the General Purpose Processing Unit (GPPU): Global Air Traffic Management (GATM), replaces ground-based navigation aids with an international requirement that all aircraft be compliant with digital and space-based navigation systems; Situational Awareness for Safe Aircraft Recovery (SAFEAIR), provides passive survivability for flight operations in all-weather conditions by displaying three-dimensional displays with flight path guidance to increase battlespace awareness in zero-visibility conditions; Cognitive Decision Aiding System (CDAS), fuses information on threat, route, weather, terrain, friendly forces, and instantaneously adjusts an aircraft's route to protect the flight crew in hazardous low levels, night, and weather. Automatic Dependent Surveillance-Broadcast (ADS-B) equipment allows Global Positioning System equipped aircraft to transmit their location and altitude to other aircraft and air traffic control. This capability has become more and more critical as the Federal Aviation Agency begins shutting down many of their existing surveillance radars. Airborne Mission Network (AbMN) will install ground force compatible radios to digitally exchange tactical information among participating forces culminating in an accurate, composite, and correlated picture of the entire battlespace. It provides critical, real-time battlefield data to ground forces and aircrew while en route to the objective. AbMN provi

Development	Status/Major Development Milestones	
Date	Title	Description
Feb 2011	Mission Processor System Integration/Testing	

		UNULAGO) IEB				
Exhibit P-3a, Individual Modification: FY	7 2018 United States	Special Operations Com	nmand		Date : May 2017		
Appropriation / Budget Activity / Budge 0300D / 02 / 1	t Sub Activity:	P-1 Line Item Number 0201RWUPGR / ROTA SUSTAINMENT		ES AND	Modification Number / Title: 11 / Mission Processor Upgrades (MPU)		
ID Code (A=Service Ready, B=Not Service Ready):			MDAP/MAIS Cod	e:			
Models of Systems Affected: MH-47G/M	IH-60M/MH-6 Modif	ication Type: Added Ca	pability	Related RDT	&E PEs: 1160403BB		
	Prior Years	FY 2016	FY 2017	FY 2018 Base	FY 2018 OCO	FY 2018 Total	
Financial Plan	Qty (Each) I Total Cost (\$ M)	Qty (Each) I Total Cost (\$ M)	Qty (Each) I Total Cost (\$ M)	Qty (Each) I Total Cost (\$ M)	Qty (Each) I Total Cost (\$ M)	Qty (Each) I Total Cost (\$ M)	
RDT&E PE#					1		
1160403BB	- 1 -	- /0.232	- /1.074	- /5.087	- 1 -	- /5.087	
Procurement							
Modification Item 1 of 6: MPU							
B Kits							
Recurring							
A/MH-6 B Kits	51 / 0.700	- 1 -	- 1 -	- / -	- 1 -	- 1 -	
MH-60 B Kits ⁽²⁾	31 / 8.600	- 1 -	- 1 -	- 1 -	- 1 -	- 1 -	
CDU Retrofits	- /2.053	- 1 -	- 1 -	- 1 -	- 1 -	- 1 -	
MH-47G B Kits ⁽³⁾	113 / 9.075	- 1 -	- 1 -	- 1 -	- 1 -	- 1 -	
Subtotal: Recurring	195 / 20.428	- / -	- / -	- / -	- / -	- / -	
Non-Recurring			'				
Mission Processor Non-Recurring Engineering	- /2.239	- 1 -	- 1 -	- 1 -	- 1 -	- 1 -	
Initial Spares	- 1 -	- / 0.176	- / 0.548	- / -	- 1 -	- 1 -	
Subtotal: Non-Recurring	- /2.239	- /0.176	- /0.548	- / -	- / -	- / -	
Subtotal: MPU	195 / 22.667	- /0.176	- /0.548	- / -	- / -	- / -	
Modification Item 2 of 6: ADS-B							
B Kits							
Recurring							
ADS-B Kits	- 1 -	- 1 -	5 / 0.050	206 / 2.060	- 1 -	206 / 2.060	
Subtotal: Recurring	- / -	- / -	5 / 0.050	206 / 2.060	- / -	206 / 2.060	
Subtotal: ADS-B	- / -	- / -	5 / 0.050	206 / 2.060	- / -	206 / 2.060	
Modification Item 3 of 6: CAAS Block Upgrades							
B Kits							
Recurring							
GATM Software	- / 3.845	- /4.780	- 12.940	- 1 -	- 1 -	- 1 -	
CDAS Software	- / 1.645		- /5.017	- 1 -	- 1 -	- 1 -	
SAFEAIR Software	- 1 -	- 1 -	- /2.644	- 1 -	- 1 -	- 1 -	
Subtotal: Recurring	- /5.490	- /12.140	- /10.601	- / -	- / -	- / -	
Non-Recurring							
CAAS Block Upgrade Non-Recurring Engineering	- /3.296	- 1 -	- 1 -	- 1 -	- 1 -	- 1 -	

UNCLASSIFIED
Page 11 of 33

Date: May 2017 Exhibit P-3a, Individual Modification: FY 2018 United States Special Operations Command

Appropriation / Budget Activity / Budget Sub Activity: P-1 Line Item Number / Title: Modification Number / Title: 0300D / 02 / 1

0201RWUPGR / ROTARY WING UPGRADES AND

SUSTAINMENT

11 / Mission Processor Upgrades (MPU)

Volume 1 - 20

MDAP/MAIS Code: ID Code (A=Service Ready, B=Not Service Ready):

Mandaland Contains Affacts de Mill 470/Mill 00M/Mill 0 Bland Contains To

Models of Systems Affected: MH-47G/I	VIH-60IM/IMH-6 Modifica	tion Type: Added Ca	pability	Related RD1&	E PEs: 1160403BB	
	Prior Years	FY 2016	FY 2017	FY 2018 Base	FY 2018 OCO	FY 2018 Total
Financial Plan	Qty (Each) I Total Cost (\$ M)					
Subtotal: Non-Recurring	- /3.296	- / -	- / -	- / -	- / -	- / -
Subtotal: CAAS Block Upgrades	- /8.786	- /12.140	- /10.601	- / -	- / -	- / -
Modification Item 4 of 6: GPPU		,	1	'	,	
B Kits						
Recurring						
MH-47G B Kits	- 1 -	- 1 -	41 / 1.927	19 / 3.365	- 1 -	19 / 3.36
MH-60M B Kits	- 1 -	- 1 -	43 / 2.021	20 / 3.540	- 1 -	20 / 3.54
Subtotal: Recurring	- / -	- / -	84 / 3.948	39 / 6.905	- / -	39 / 6.90
Non-Recurring			•		,	
GPPU Non-Recurring Engineering	- 17.900	- 1 -	- 1 -	- / 0.688	- 1 -	- /0.68
Subtotal: Non-Recurring	- /7.900	- / -	- / -	- /0.688	- / -	- /0.68
Subtotal: GPPU	- /7.900	- / -	84 / 3.948	39 / 7.593	- / -	39 / 7.59
Modification Item 5 of 6: AbMN			1	<u>'</u>	-	
A Kits						
Recurring						
A Kits	- 1 -	- 1 -	17 / 0.990	8 / 0.360	- 1 -	8 / 0.36
Subtotal: Recurring	- / -	- / -	17 / 0.990	8 / 0.360	- / -	8 / 0.3
B Kits			<u>'</u>	<u>'</u>	,	
Recurring						
B Kits	5 / 0.975	- 1 -	11 / 2.036	30 / 3.153	- 1 -	30 / 3.15
Multi-Band Networking Radios	- 1 -	- 1 -	- / 0.875	- /2.400	- 1 -	- /2.40
Subtotal: Recurring	5/0.975	- / -	11 / 2.911	30 / 5.553	- / -	30 / 5.55
Non-Recurring					,	
Software Integration	- /2.150	- 1 -	- /3.273	- /1.205	- 1 -	- /1.20
Spares	- 1 -	- 1 -	- 1 -	- / 0.600	- 1 -	- / 0.60
Non-Recurring Engineering	- 1 -	- 1 -	- 16.000	- /3.301	- 1 -	- /3.30
Subtotal: Non-Recurring	- /2.150	- / -	- /9.273	- /5.106	- / -	- /5.10
Subtotal: AbMN	- /3.125	- / -	- /13.174	- /11.019	- / -	- /11.0
Modification Item 6 of 6: DCU Modernization			·	·	,	
B Kits						
Recurring						
DCU B Kits	- 1 -	- 1 -	16 / 1.200	- 1 -	- / -	- 1 -

Exhibit P-3a, Individual Modification: FY 2018 United States Special Operations Command Date: May 2017				
Appropriation / Budget Activity / Budget Sub Activity: 0300D / 02 / 1	P-1 Line Item Number / Title: 0201RWUPGR / ROTARY WING UPGRADES AND	Modification Number / Title: 11 / Mission Processor Upgrades (MPU)		
030007 027 1	SUSTAINMENT	117 Mission Flocessor Opgrades (MFO)		

ID Code (A=Service Ready, B=Not Service Ready):	MDAP/MAIS Code:
---	-----------------

ID Code (A=Service Ready, B=Not Service Ready):			MIDAP/MAIS Cod					
Models of Systems Affected: MH-47G/N	1H-60M/MH-6 Modifica	ation Type: Added Ca	Pability Related RDT&E PEs: 1160403BB					
	Prior Years	FY 2016	FY 2017	FY 2018 Base	FY 2018 OCO	FY 2018 Total		
Financial Plan	Qty (Each) I Total Cost (\$ M)	Qty (Each) I Total Cost (\$ M)	Qty (Each) I Total Cost (\$ M)	Qty (Each) I Total Cost (\$ M)	Qty (Each) I Total Cost (\$ M)	Qty (Each) I Total Cost (\$ M)		
Subtotal: Recurring	- / -	- / -	16 / 1.200	- / -	- / -	- / -		
Subtotal: DCU Modernization	- / -	- / -	16 / 1.200	- / -	- / -	- / -		
Subtotal: Procurement, All Modification Items	- /42.478	- /12.316	- /29.521	- /20.672	- / -	- /20.672		
Support (All Modification Items)								
ADS-B System Integration/Testing	- 1 -	- 1 -	- /1.400	- / 0.986	- 1 -	- /0.98		
GPPU Integrated Logistics Support	- 1 -	- 1 -	- / 0.622	- 1 -	- 1 -	- 1 -		
AbMN Integration Assets/Support	- /1.254	- /1.321	- / 0.600	- 1 -	- 1 -	- 1 -		
AbMN Flight Test Support	- 1 -	- 1 -	- / 0.332	- 1 -	- 1 -	- 1 -		
AbMN Fielding Support	- 1 -	- 1 -	- / 0.120	- 1 -	- 1 -	- 1 -		
DCU Modernization Integration/Testing	- 1 -	- 1 -	- /2.600	- 1 -	- 1 -	- 1 -		
Subtotal: Support	- /1.254	- /1.321	- /5.674	- /0.986	- / -	- /0.98		
Installation								
Subtotal: Installation	- / -	- / -	- / -	- / -	- / -	- / -		
Total		·	<u> </u>	<u> </u>				
Total Cost (Procurement + Support + Installation)	43.732	13.637	35.195	21.658	-	21.658		

Installation						
Subtotal: Installation	- / -	- / -	- / -	- / -	- / -	- / -
Total						
Total Cost (Procurement + Support + Installation)	43.732	13.637	35.195	21.658	-	21.658
	-					

P-1 Line #49

Exhibit P-3a, Individual Modification: FY	Exhibit P-3a, Individual Modification: FY 2018 United States Special Operations Command					
Appropriation / Budget Activity / Budget Sub Activity: 0300D / 02 / 1		P-1 Line Item Number / Title: 0201RWUPGR / ROTARY WING UPGRADES AND SUSTAINMENT			Modification Number / Title: 11 / Mission Processor Upgrades (MPU)	
ID Code (A=Service Ready, B=Not Service Ready):		MDAP/MAIS Code:				
Modification Item 1 of 6: MPU			·			
Manufacturer Information						
Manufacturer Name: Various			Manufacturer Location: Various			
Administrative Leadtime (in Months): 0			Production Leadtime (in Months): 7			
Dates	FY	2016	FY 2017		FY 2018	
Contract Dates	Oc	t 2016	Mar 2017			
Delivery Dates	Ма	y 2017	Oct 2018			
In-A-H-4! Information						
Installation Information						
Method of Implementation (Organic): Depot Installati	on		lr	nstallation Quai	ntity: 195	

: FY 2018 United Stat	tes Special Opera	tions Command	Date : May 2017	
0300D / 02 / 1 0201R		R / ROTARY WING UPGRADES AND	Modification Number / Title: 11 / Mission Processor Upgrades (MPI	
	1	MDAP/MAIS Code:	-	
		Manufacturer Location: Cedar Rapids, IA		
		Production Leadtime (in Months): 9		
	FY 2016	FY 2017	FY 2018	
		Aug 2017	Aug 2018	
		May 2018	May 2019	
		0201RWUPG SUSTAINMEI	0201RWUPGR / ROTARY WING UPGRADES AND SUSTAINMENT MDAP/MAIS Code: Manufacturer Location: Cedar Rapids, IA Production Leadtime (in Months): 9 FY 2016 FY 2017 Aug 2017 May 2018	

	U	INCLASSIFIED		
Exhibit P-3a, Individual Modification: FY 2018 United Sta	ates Special Oper	ations Command	Date: May 2017	
Appropriation / Budget Activity / Budget Sub Activity: 0300D / 02 / 1		m Number / Title: GR / ROTARY WING UPGRADES AND ENT	Modification Number / Title: 11 / Mission Processor Upgrades (MP	
D Code (A=Service Ready, B=Not Service Ready):	1	MDAP/MAIS Code:	-	
Modification Item 3 of 6: CAAS Block Upgrades				
Manufacturer Information				
Manufacturer Name: Rockwell Collins		Manufacturer Location: Cedar Rapids, IA		
Administrative Leadtime (in Months): 0		Production Leadtime (in Months): 23		
Dates	FY 2016	FY 2017	FY 2018	
Contract Dates	Aug 2016	Aug 2017		
Delivery Dates	Jul 2018	Jul 2019		
Installation Information				
Method of Implementation (Organic): Depot Installation		Installati	on Quantity: 0	

		Ur	NCLASSIFIED			
Exhibit P-3a, Individual Modification: FY 2018 Un	nited State	es Special Opera	tions Command		Date: May 2017	
Appropriation / Budget Activity / Budget Sub Activity: 0300D / 02 / 1		P-1 Line Item Number / Title: 0201RWUPGR / ROTARY WING UPGRADES AND SUSTAINMENT			Modification Number / Title:	
D Code (A=Service Ready, B=Not Service Ready):			ME	AP/MAIS Code:		
Modification Item 4 of 6: GPPU			L			
Manufacturer Information						
Manufacturer Name: Rockwell Collins			Manufactur	er Location: Cedar Rapids, IA		
Administrative Leadtime (in Months): 0			Production	Leadtime (in Months): 9		
Dates	F	Y 2016		FY 2017	FY 2018	
Contract Dates				Jul 2017	Jul 2018	
Delivery Dates				Apr 2018	Apr 2019	
Installation Information						
Method of Implementation (Organic): Depot Installation				Installatio	on Quantity: 233	

Exhibit P-3a, Individual Modification: FY 2018 United Star	tes Special Opera	ations Command	Date : May 2017	
Appropriation / Budget Activity / Budget Sub Activity: 0300D / 02 / 1		m Number / Title: GR / ROTARY WING UPGRADES AND ENT	Modification Number / Title: 11 / Mission Processor Upgrades (MPL)	
D Code (A=Service Ready, B=Not Service Ready):	,	MDAP/MAIS Code:		
Modification Item 5 of 6: AbMN		,		
Manufacturer Information				
Manufacturer Name: Various		Manufacturer Location: Various		
Administrative Leadtime (in Months): 0		Production Leadtime (in Months): 12		
Dates	FY 2016	FY 2017	FY 2018	
Contract Dates		May 2017	May 2018	
Delivery Dates		May 2018	May 2019	
nstallation Information				
Method of Implementation (Organic): Depot Installation/Contractor		1	on Quantity: 102	
iethod of implementation (Organic). Depot installation/Contractor		motanatic	on educations. 102	

Exhibit P-3a, Individual Modification: FY 2018 United States Special Operations Command					Date: May 2017
Appropriation / Budget Activity / Budge 0300D / 02 / 1	t Sub Activity:	P-1 Line Item Number / Title: 0201RWUPGR / ROTARY WING UPGRADES AND SUSTAINMENT			Modification Number / Title: 11 / Mission Processor Upgrades (MPU)
ID Code (A=Service Ready, B=Not Service Ready):				MDAP/MAIS Code:	
Modification Item 6 of 6: DCU Modernization					
Manufacturer Information					
Manufacturer Name: Samina SCI			Manuf	acturer Location: Huntsville, AL	
Administrative Leadtime (in Months): 0		Produc	Production Leadtime (in Months): 15		
Dates FY		FY 2016		FY 2017	FY 2018
Contract Dates				Apr 2017	
Delivery Dates				Jul 2018	

Installation Information

Method of Implementation (Organic): Depot Installation Installation Quantity: 16

Footnotes:

^{(2) 41} MH-60 B Kits shipsets funded within MH-60 Modernization program to meet fielding schedule.

 $^{^{(3)}}$ 8 MH-47 B Kit shipsets funded within MH-47 Chinook Plus-8 program.

Exhibit P-3a, Individual Modification: FY 2018 United States	Date: May 2017	
Appropriation / Budget Activity / Budget Sub Activity: 0300D / 02 / 1	P-1 Line Item Number / Title: 0201RWUPGR / ROTARY WING UPGRADES AND	Modification Number / Title: 12 / MH-60M Block Upgrades
0000070271	SUSTAINMENT	127 Will down Block opgraded

ID Code (A=Service Ready, B=Not Service Ready):		M	DAP/MAIS Code:			
Resource Summary	Prior Years	FY 2016	FY 2017	FY 2018 Base	FY 2018 OCO	FY 2018 Total
Procurement Quantity (Units in Each)	-	-	-	-	-	-
Gross/Weapon System Cost (\$ in Millions)	-	7.280	6.409	6.527	-	6.527
Less PY Advance Procurement (\$ in Millions)	-	-	-	-	-	-
Net Procurement (P-1) (\$ in Millions)	-	7.280	6.409	6.527	-	6.527
Plus CY Advance Procurement (\$ in Millions)	-	-	-	-	-	-
Total Obligation Authority (\$ in Millions)	-	7.280	6.409	6.527	-	6.527
(The following Resource Summary rows are for information	onal purposes only. The cor	responding budget reques	ts are documented elsewher	re.)		
Initial Spares (\$ in Millions)	-	-	-	-	-	-
Gross/Weapon System Unit Cost (\$ in Millions)	-	-	-	-	-	-

Description:

This modification incorporates emerging Army and Army Special Operations Aviation technologies that combat experience has shown are needed for effective operational maneuver, survivability, and safety into MH-60M aircraft, a low density/high demand asset that is critical to executing operational missions. These SOF-peculiar modifications to the MH-60M base aircraft improve performance and safety of the MH-60M. The MH-60M configuration improvements will include but not limited to Dual Digital Automatic Flight Controls improvements, Common Avionics Architecture System upgrades, main rotor speed increases which address Directional Control Margin issues encountered at certain high/hot environmental conditions, and mission equipment technology insertions. The MH-60M provides the critically needed performance for high, hot, heavy missions commonly required to support operational missions. The SOF upgrade converts 72 baseline MH-60M helicopters as the first scheduled upgrade ensuring operational relevance throughout its lifespan. This project also includes modifications to aircraft survivability equipment (ASE) and weapons systems to counter rapidly emerging threats, improve lethality and enhance aircraft survivability.

Exhibit P-3a, Individual Modification: FY	Special Operations Command			Date: May 2017		
Appropriation / Budget Activity / Budget 0300D / 02 / 1	-	P-1 Line Item Numbe 0201RWUPGR / ROTASUSTAINMENT		ES AND	Modification Numbe 12 / MH-60M Block U	
ID Code (A=Service Ready, B=Not Service Ready):			MDAP/MAIS Cod	de:		
Models of Systems Affected: MH-60M	Modifi	cation Type: Added Ca	apability	Related RDT	&E PEs: 1160403BB	
	Prior Years	FY 2016	FY 2017	FY 2018 Base	FY 2018 OCO	FY 2018 Total
Financial Plan	Qty (Each) I Total Cost (\$ M)	Qty (Each) I Total Cost (\$ M)	Qty (Each) I Total Cost (\$ M)	Qty (Each) I Total Cost (\$ M)	Qty (Each) I Total Cost (\$ M)	Qty (Each) I Total Cost (\$ M)
RDT&E PE #		'			,	
1160403BB	- / 12.380	- 17.152	- /0.677	- /3.479	- 1 -	- /3.47
Procurement						
Modification Item 1 of 1: MH-60M Block Upgrades						
A Kits					_	
Recurring						
A Kits	- 1 -	10 / 2.463	12 <i>l</i> 1.234	1 / 0.288	- 1 -	1 / 0.28
Systems Engineering	- 1 -	- / 0.700	- / 0.925	- / 0.804	- 1 -	- /0.80
Program Support	- 1 -	- / 0.089	- <i>I</i> 1.000	- / 0.411	- 1 -	- / 0.41
Subtotal: Recurring	- / -	10 / 3.252	12/3.159	1 / 1.503	- / -	1 / 1.50
B Kits						
Recurring						
Install Kits	- 1 -	5 / 1.897	12 <i>l</i> 2.976	10 / 4.562	- 1 -	10 / 4.56
Production Engineering	- 1 -	- /0.834	- 1 -	- 1 -	- 1 -	- 1 -
Integrated Logistical Support	- 1 -	- <i>I</i> 1.297	- 10.274	- / 0.462	- 1 -	- / 0.46
Subtotal: Recurring	- / -	5 / 4.028	12 / 3.250	10 / 5.024	- / -	10 / 5.02
Subtotal: MH-60M Block Upgrades	- / -	- /7.280	- /6.409	- /6.527	- / -	- /6.52
Subtotal: Procurement, All Modification Items	- / -	- /7.280	- /6.409	- /6.527	- / -	- /6.52
Installation						
Subtotal: Installation	- / -	- / -	- / -	- / -	- / -	- / -
Total						
Total Cost (Procurement + Support + Installation)	-	7.280	6,409	6.527	_	6.52

	ι	JNCLASSIFIED			
Exhibit P-3a, Individual Modification: FY 2018 United Sta	Date : May 2017				
Appropriation / Budget Activity / Budget Sub Activity: 0300D / 02 / 1		em Number / Title: GR / ROTARY WING UPGRADES AND ENT	Modification Number / Title: 12 / MH-60M Block Upgrades		
D Code (A=Service Ready, B=Not Service Ready):	-	MDAP/MAIS Code:			
Modification Item 1 of 1: MH-60M Block Upgrades		<u> </u>			
Manufacturer Information					
Manufacturer Name: Bluegrass Army Depot		Manufacturer Location: Lexington, KY			
Administrative Leadtime (in Months): 3		Production Leadtime (in Months): 6			
	FY 2016	FY 2017	FY 2018		
	Apr 2016	Jan 2018	Jan 2019		
livery Dates	Oct 2016	Jul 2018	Jul 2019		
stallation Information					
Method of Implementation (Organic): Contractor		Installation	n Quantity: 72		

Exhibit P-3a, Individual Modification: FY 2018 United States	Date: May 2017	
	P-1 Line Item Number / Title: 0201RWUPGR / ROTARY WING UPGRADES AND SUSTAINMENT	Modification Number / Title: 13 / Degraded Visual Environment Pilotage System

ID Code (A=Service Ready, B=Not Service Ready):		N	IDAP/MAIS Code:			
Resource Summary	Prior Years	FY 2016	FY 2017	FY 2018 Base	FY 2018 OCO	FY 2018 Total
Procurement Quantity (Units in Each)	-	-	-	-	-	-
Gross/Weapon System Cost (\$ in Millions)	-	-	7.739	26.739	-	26.739
Less PY Advance Procurement (\$ in Millions)	-	-	-	-	-	-
Net Procurement (P-1) (\$ in Millions)	-	-	7.739	26.739	-	26.739
Plus CY Advance Procurement (\$ in Millions)	-	-	-	-	-	-
Total Obligation Authority (\$ in Millions)	-	-	7.739	26.739	-	26.739
(The following Resource Summary rows are for information						
Initial Spares (\$ in Millions)	-	-	0.750	4.500	-	4.500
Gross/Weapon System Unit Cost (\$ in Millions)	-	-	-	-	-	-

Description:

The Degraded Visual Environment Pilotage System DVEPS solution will fuse information from currently fielded aircraft sensors with emerging sensor technology and digital terrain elevation data to display real-time reference points, obstacles, and landing zone information to the aviator. The DVE solution will provide MH-47 and MH-60 aircrews with visual cues for obstacle avoidance and aircraft control during all phases of flight and significantly increase crew and passenger survivability in DVE.

		ONOLAGO				
Exhibit P-3a, Individual Modification: FY 2	Special Operations Con	nmand		Date: May 2017		
Appropriation / Budget Activity / Budget \$ 0300D / 02 / 1	P-1 Line Item Number 0201RWUPGR / ROTA SUSTAINMENT			Modification Number / Title: 13 / Degraded Visual Environment Pilotage System		
ID Code (A=Service Ready, B=Not Service Ready):			MDAP/MAIS Code	e:		
Models of Systems Affected: MH-47G/MH	-60M Modif	fication Type: Added Ca	pability	Related RDT	&E PEs: 1160403BB	
	Prior Years	FY 2016	FY 2017	FY 2018 Base	FY 2018 OCO	FY 2018 Total
Financial Plan	Qty (Each) I Total Cost (\$ M)	Qty (Each) I Total Cost (\$ M)	Qty (Each) I Total Cost (\$ M)	Qty (Each) I Total Cost (\$ M)	Qty (Each) I Total Cost (\$ M)	Qty (Each) I Total Cost (\$ M)
RDT&E PE #					'	
1160403BB	- /34.033	- /8.965	- /9.462	- 1 -	- 1 -	- 1 -
Procurement						
Modification Item 1 of 1: Degraded Visual Equipment						
A Kits		_				
Recurring						
A Kits	- 1 -	- 1 -	2/0.700	21 / 7.350	- 1 -	21 / 7.3
Subtotal: Recurring	- / -	- / -	2/0.700	21 / 7.350	- / -	21 / 7.3
B Kits						
Recurring						
B Kits	- 1 -	- 1 -	2 / 1.500	21 <i>l</i> 11.697	- 1 -	21 <i>l</i> 11.6
Subtotal: Recurring	- / -	- / -	2 / 1.500	21 / 11.697	- / -	21 / 11.6
Non-Recurring						
Spares	- 1 -	- 1 -	- /0.750	- /4.500	- 1 -	- 14.5
Subtotal: Non-Recurring	- / -	- / -	- /0.750	- /4.500	- / -	- /4.5
Subtotal: Degraded Visual Equipment	- / -	- / -	- /2.950	- /23.547	- / -	- /23.5
Subtotal: Procurement, All Modification Items	- / -	- / -	- /2.950	- /23.547	- / -	- /23.5
Support (All Modification Items)						
Program Support	- 1 -	- 1 -	- /1.559	- /1.600	- 1 -	- /1.6
Fielding Support	- 1 -	- 1 -	- /1.750	- /1.350	- 1 -	- /1.3
Integration Support	- 1 -	- 1 -	- /1.480	- /0.242	- 1 -	- /0.2
Subtotal: Support	- / -	- / -	- /4.789	- /3.192	- / -	- /3.1
Installation						
Subtotal: Installation	- / -	- / -	- / -	- / -	- / -	- /
Total						
Total Cost (Procurement + Support + Installation)	=	-	7.739	26.739	-	26.7

Exhibit P-3a, Individual Modification: FY 2018 կ	United States	Special Operation	ons Command	Date: May 2017	
Appropriation / Budget Activity / Budget Sub Activity: 0300D / 02 / 1		P-1 Line Item N 0201RWUPGR SUSTAINMENT	/ ROTARY WING UPGRADES AND	Modification Number / Title: 13 / Degraded Visual Environment Pilotage System	
Code (A=Service Ready, B=Not Service Ready):			MDAP/MAIS Code:		
fodification Item 1 of 1: Degraded Visual Equipment					
anufacturer Information					
lanufacturer Name: Degraded Visual Environment Pilotage S	ystem		Manufacturer Location: Sierra Nevada Corpor	ration	
dministrative Leadtime (in Months): 0			Production Leadtime (in Months): 6		
Dates	FY 2	2016	FY 2017	FY 2018	
contract Dates			Apr 2017	Apr 2018	
elivery Dates			Oct 2017	Oct 2018	
nstallation Information					
lethod of Implementation (Organic): Contractor			14-11-41	on Quantity: 141	
, , ,			Į.		

Exhibit P-3a, Individual Modification: FY 2018 United States	Date: May 2017	
The character and the control of the		Modification Number / Title:
0300D / 02 / 1	0201RWUPGR / ROTARY WING UPGRADES AND SUSTAINMENT	14 / Aircraft Survivability Equipment

	M	DAP/MAIS Code:				
Prior Years	FY 2016	FY 2017	FY 2018 Base	FY 2018 OCO	FY 2018 Total	
-	-	-	-	-	-	
462.486	17.694	34.125	21.829	-	21.829	
-	-	-	-	-	-	
462.486	17.694	34.125	21.829	-	21.829	
-	-	-	-	-	-	
462.486	17.694	34.125	21.829	-	21.829	
(The following Resource Summary rows are for informational purposes only. The corresponding budget requests are documented elsewhere.)						
-	-	0.900	-	-	-	
-	-	-	-	-	-	
	- 462.486 - 462.486 - 462.486	Prior Years FY 2016		Prior Years FY 2016 FY 2017 FY 2018 Base - - - - 462.486 17.694 34.125 21.829 - - - - 462.486 17.694 34.125 21.829 - - - - 462.486 17.694 34.125 21.829	Prior Years FY 2016 FY 2017 FY 2018 Base FY 2018 OCO - - - - - - 462.486 17.694 34.125 21.829 - 462.486 17.694 34.125 21.829 - - - - - - 462.486 17.694 34.125 21.829 - anal purposes only. The corresponding budget requests are documented elsewhere.)	

Description:

The Aircraft Survivability Equipment (ASE) program procures and fields critical active and passive SOF-unique aircraft survivability equipment to counter rapidly evolving surface-to-air (SA) threat systems for the A/MH-6, MH-60, and MH-47. These SA threat systems are evolving at an unprecedented rate, requiring rapid procurement of mission equipment that will reduce the probability of engagement, increase the probability of detecting and countering threat systems, and improve the aircraft's ability to continue operating after sustained battle damage. This program includes fielding of new systems and pre-planned product improvements/upgrades of fielded aircraft survivability equipment, addresses obsolescence issues through production-based engineering change proposals, and provides technical data and fielding support and testing.

The Infrared Countermeasures (IRCM) program provides a new mission-configurable Missile Warning System, IRCM capability and exhaust suppressor at a weight suitable for the A/MH-6 Mission Enhanced Little Bird with potential use on the MH-60 and MH-47 aircraft. Army Special Operations Aviation (ARSOA) requires the addition of IRCM to protect against increasingly proliferated and sophisticated Man-Portable Air-Defense Weapons.

The Suite of Integrated Radio Frequency Countermeasures (SIRFC) is the next generation of Radio Frequency (RF) detection and countermeasures for ARSOA MH-47 and MH-60 aircraft. SIRFC passively detects and actively counters radar-guided missile systems. SIRFC is a critical component of deep, clandestine penetration capabilities, as the state-of-the-art Radar Warning Receiver (RWR) provides enhanced situational awareness and the advanced radar-jamming components provide the defensive capabilities required to defeat RF threats. Jammers consist of both Line Replaceable Unit (LRU)-2, High Power Remote Transmitter, and LRU-3 Electronic countermeasures. Digital RF Memory, Fast Acquisition Receiver, and pre-planned product improvements provide state-of-the-art capability against advanced RF threats. Direction Finding/Intermediate Frequency & Swept Receiver upgrades ensure Silent Knight Radar compatibility. This P-3A reflects updated negotiated prices, new contract terms allowing individual LRU purchases, and Economic Order Quantity procurements. Pricing is heavily affected by order quantity.

		UNCLASE) ILD			
Exhibit P-3a, Individual Modification: FY	2018 United States	Special Operations Com	nmand		Date: May 2017	
Appropriation / Budget Activity / Budget 0300D / 02 / 1	P-1 Line Item Number / Title: 0201RWUPGR / ROTARY WING UPGRADES AND SUSTAINMENT			Modification Number / Title: 14 / Aircraft Survivability Equipment		
ID Code (A=Service Ready, B=Not Service Ready):			MDAP/MAIS Cod	le:		
Models of Systems Affected: MH-47/MH-	-60/CV-22 Modif	ication Type: Survivabil	ity	Related RDT	&E PEs : 1160403BB	
-	Prior Years	FY 2016	FY 2017	FY 2018 Base	FY 2018 OCO	FY 2018 Total
Financial Plan	Qty (Each) I Total Cost (\$ M)	Qty (Each) I Total Cost (\$ M)	Qty (Each) I Total Cost (\$ M)	Qty (Each) I Total Cost (\$ M)	Qty (Each) I Total Cost (\$ M)	Qty (Each) I Total Cost (\$ M)
RDT&E PE #						
1160403BB	- /2.586	- /4.940	- /2.498	- /4.466	- 1 -	- /4.466
Procurement						
Modification Item 1 of 2: ASE IRCM						
A Kits					_	
Recurring					_	
A/MH-6 A Kits 2.2 (Missile Warning and Countermeasures)	- 1 -	- 1 -	10 / 0.640	3 / 0.310	- 1 -	3/0.310
Subtotal: Recurring	- /0.000	- / -	10 / 0.640	3/0.310	- / -	3/0.310
B Kits					,	
Recurring						
B Kits (Missile Warning and Countermeasures)	- /0.000	2 / 3.226	3 / 3.600	3 / 5.000	- 1 -	3 / 5.000
Subtotal: Recurring	- /0.000	2/3.226	3/3.600	3 / 5.000	- / -	3 / 5.000
Non-Recurring						
Initial Spares (Missile Warning and Countermeasures)	- /0.000	- 1 -	- /0.900	- 1 -	- 1 -	- 1 -
Subtotal: Non-Recurring	- /0.000	- / -	- /0.900	- / -	- / -	- / -
Subtotal: ASE IRCM	- /0.000	- /3.226	- /5.140	- /5.310	- / -	- /5.31
Modification Item 2 of 2: ASE SIRFC						
B Kits						
Recurring					_	
LRU-2	91 / 28.880	- 1 -	18 / 5.814	- 1 -	- 1 -	- 1 -
Prior Years	515 / 251.391	- 1 -	- 1 -	- 1 -	- 1 -	- 1 -
Subtotal: Recurring	606 / 280.271	- / -	18 / 5.814	- / -	- / -	- / -
Non-Recurring						
LRU-1 Upgrades	- /20.292	- /11.008	- /9.906	- /4.608	- 1 -	- /4.60
LRU-2C A-Kit Upgrades	- 1 -	- 1 -	- 1 -	- 17.416	- 1 -	- 17.416
Subtotal: Non-Recurring	- /20.292		- /9.906	- /12.024	- / -	- /12.024
Subtotal: ASE SIRFC	- /300.563		- /15.720	- /12.024	- / -	- /12.02
Subtotal: Procurement, All Modification Items	- /300.563	- /14.234	- /20.860	- /17.334	- / -	- /17.33
Support (All Modification Items)						
IRCM - Integration Support (Missile Warning and Countermeasures)	- 1 -	- 1 -	- / 0.440	- /0.232	- 1 -	- / 0.232

UNCLASSIFIED
Page 27 of 33

Exhibit P-3a, Individual Modification: FY 2018 United States	Date: May 2017	
		Modification Number / Title: 14 / Aircraft Survivability Equipment
030007 027 1	SUSTAINMENT	14 / All Gall Survivability Equipment

ID Code (A=Service Ready, B=Not Service Ready):			MDAP/MAIS Co	ode:			
Models of Systems Affected: MH-47/MH	I-60/CV-22 Modi	fication Type: Survivat	oility	Related RDT8	E PEs: 1160403BB		
	Prior Years	FY 2016	FY 2017	FY 2018 Base	FY 2018 OCO	FY 2018 Total	
Financial Plan	Qty (Each) I Total Cost (\$ M)						
IRCM - Integrated Logistical Support (Missile Warning and Countermeasures)	- 1 -	- 1 -	- / 0.382	- /1.506	- 1 -	- /1.50	
IRCM - Test Support Equipment	- 1 -	- 1 -	- /4.000	- 1 -	- 1 -	- 1 -	
SIRFC - Qualification Flight Test Support	- 19.77	2 - /2.683	- /2.370	- /1.449	- 1 -	- /1.4	
SIRFC - Obsolescence/Engineering Change Proposals	- / 15.73	9 - / 0.385	- /3.339	- /1.096	- 1 -	- /1.09	
SIRFC - Fielding Support (4)	- / 14.46	- /0.392	- 12.734	- /0.212	- 1 -	- 10.2	
SIRFC - Prior Year Funding	- / 121.95	2 - 1 -	- 1 -	- 1 -	- 1 -	- 1 -	
Subtotal: Support	- /161.92	- /3.460	- /13.265	- /4.495	- / -	- /4.4	
Installation							
Subtotal: Installation	- / -	- / -	- / -	- / -	- / -	- / -	
Total							
Total Cost (Procurement + Support + Installation)	462.48	6 17.694	34.125	21.829	-	21.82	

		UNCLASSIFIED	
xhibit P-3a, Individual Modification: FY 2018 Ur	Date: May 2017		
ppropriation / Budget Activity / Budget Sub Ac 300D / 02 / 1	0201RV	e Item Number / Title: VUPGR / ROTARY WING UPGRADES AND INMENT	Modification Number / Title: 14 / Aircraft Survivability Equipment
Code (A=Service Ready, B=Not Service Ready):	•	MDAP/MAIS Code:	
odification Item 1 of 2: ASE IRCM		'	
anufacturer Information			
anufacturer Name: TBD		Manufacturer Location: TBD	
dministrative Leadtime (in Months): 0		Production Leadtime (in Months): 11	
Dates	FY 2016	FY 2017	FY 2018
ontract Dates	Dec 2016	Jan 2017	Jan 2018
elivery Dates	Nov 2017	Dec 2017	Dec 2018
stallation Information			
ethod of Implementation (Organic): TBD		Installati	on Quantity: 0

Exhibit P-3a, Individual Modification: FY 2018 Unite	Date: May 2017					
Appropriation / Budget Activity / Budget Sub Activ 0300D / 02 / 1	·	t em Number / Title: PGR / ROTARY WIN MENT	Modification Number / Title: 14 / Aircraft Survivability Equipment			
ID Code (A=Service Ready, B=Not Service Ready):		MD	AP/MAIS Code:			
Modification Item 2 of 2: ASE SIRFC						
Manufacturer Information						
Manufacturer Name: Various		Manufacture	Manufacturer Location: Various			
Administrative Leadtime (in Months): 0		Production L	Production Leadtime (in Months): 20			
Dates	FY 2016		FY 2017	FY 2018		
Contract Dates	Jun 2016		Apr 2017	Apr 2018		
Delivery Dates	Feb 2018		Dec 2019	Dec 2020		

Installation Information

Method of Implementation (Organic): Various Installation Quantity: 624

Footnotes:

⁽⁴⁾ SIRFC fielding support funds test equipment (PLM-4, USM-670), aircraft adapter kits, fully representative diagnostic maintenance bench, initial Depot/Aviation Unit Maintenance sparing, training, publications, and deployment support kits.

Exhibit P-3a, Individual Modification: FY 2018 United State	Date: May 2017	
Appropriation / Budget Activity / Budget Sub Activity: 0300D / 02 / 1	P-1 Line Item Number / Title: 0201RWUPGR / ROTARY WING UPGRAD SUSTAINMENT	Modification Number / Title: 15 / A/MH-6 Block Upgrades
ID Code (A=Service Ready, B=Not Service Ready):	MDAP/MAIS Co	le:

Resource Summary	Prior Years	FY 2016	FY 2017	FY 2018 Base	FY 2018 OCO	FY 2018 Total
Procurement Quantity (Units in Each)	-	-	-	-	-	-
Gross/Weapon System Cost (\$ in Millions)	-	-	-	11.398	-	11.398
Less PY Advance Procurement (\$ in Millions)	-	-	-	-	-	-
Net Procurement (P-1) (\$ in Millions)	-	-	-	11.398	-	11.398
Plus CY Advance Procurement (\$ in Millions)	-	-	-	-	-	-
Total Obligation Authority (\$ in Millions)	-	-	-	11.398	-	11.398
(The following Resource Summary rows are for informati	onal purposes only. The co	responding budget request	s are documented elsewhe	re.)		
Initial Spares (\$ in Millions)	-	-	-	-	-	-
Gross/Weapon System Unit Cost /\$ in Millions)	_	_	_	_		_

Description:

A/MH-6M Block Upgrades consist of modifications that will restore structural, performance, and safety margins for aircrews while providing an acceptable level of situational awareness in the cockpit and accommodations for rapid integration of future capabilities. This project also includes modifications to aircraft survivability equipment (ASE) and weapons systems to counter rapidly emerging threats, improve lethality and enhance aircraft survivability.

Exhibit P-3a, Individual Modification: FY	2018 United States	Special Operations Cor	mmand		Date: May 2017				
Appropriation / Budget Activity / Budget 0300D / 02 / 1	Sub Activity:	P-1 Line Item Numbe 0201RWUPGR / ROTA SUSTAINMENT		ES AND	Modification Number / Title: 15 / A/MH-6 Block Upgrades				
ID Code (A=Service Ready, B=Not Service Ready):			MDAP/MAIS Cod	le:					
Models of Systems Affected: A/MH-6	Modif	fication Type: Added Ca	apability	Related RDT	&E PEs: 1160403BB				
	Prior Years	FY 2016	FY 2017	FY 2018 Base	FY 2018 OCO	FY 2018 Total			
Financial Plan	Qty (Each) I Total Cost (\$ M)	Qty (Each) I Total Cost (\$ M)	Qty (Each) I Total Cost (\$ M)	Qty (Each) I Total Cost (\$ M)	Qty (Each) I Total Cost (\$ M)	Qty (Each) I Total Cost (\$ M)			
RDT&E PE #			'		,				
1160403BB	- /48.183	- /20.254	- / 12.890	- / 11.284	- 1 -	- /11.284			
Procurement									
Modification Item 1 of 1: A/MH-6M Block Upgrades									
A Kits									
Recurring									
A Kits Cockpit	- 1 -	- 1 -	- 1 -	2 / 1.480	- 1 -	2 / 1.48			
Subtotal: Recurring	- / -	- / -	- / -	2 / 1.480	- / -	2 / 1.48			
B Kits									
Recurring									
B Kits Airframe	- 1 -	- 1 -	- 1 -	2 / 0.814	- 1 -	2/0.81			
Subtotal: Recurring	- / -	- / -	- / -	2/0.814	- / -	2/0.81			
Non-Recurring									
Spares	- 1 -	- 1 -	- 1 -	- 15.736	- 1 -	- /5.73			
Subtotal: Non-Recurring	- / -	- / -	- / -	- /5.736	- / -	- /5.73			
Subtotal: A/MH-6M Block Upgrades	- / -	- / -	- / -	- /8.030	- / -	- /8.03			
Subtotal: Procurement, All Modification Items	- / -	- / -	- / -	- /8.030	- / -	- /8.03			
Support (All Modification Items)									
Integration Support	- 1 -	- 1 -	- 1 -	- / 0.349	- 1 -	- /0.34			
Publications	- 1 -	- 1 -	- 1 -	- /3.019	- 1 -	- /3.01			
Subtotal: Support	- / -	- / -	- / -	- /3.368	- / -	- /3.36			
Installation									
Subtotal: Installation	- /0.000	- / -	- / -	- / -	- / -	- / -			
Total									
Total Cost (Procurement + Support + Installation)	=	-	-	11.398	-	11.39			

Exhibit P-3a, Individual Modification: FY	2018 United State	es Special Operations C	Command		Date: May 2017
Appropriation / Budget Activity / Budge 0300D / 02 / 1	t Sub Activity:	P-1 Line Item Numb 0201RWUPGR / RO SUSTAINMENT	ber / Title: TARY WING UPGRADES AN	ND	Modification Number / Title: 15 / A/MH-6 Block Upgrades
ID Code (A=Service Ready, B=Not Service Ready):			MDAP/MAIS Code:		
Modification Item 1 of 1: A/MH-6M Block Upgrades					
Manufacturer Information					
Manufacturer Name: Boeing Helicopter			Manufacturer Location: Meza, AZ		
Administrative Leadtime (in Months): 9			Production Leadtime (in Months): 1	1	
Dates	F	Y 2016	FY 2017		FY 2018
Contract Dates					Jan 2018
Delivery Dates					Dec 2019
Installation Information					
Method of Implementation (Organic): TBD				Installation Out	anditus 2
method of implementation (Organic): TBD				Installation Qua	anuty: 2

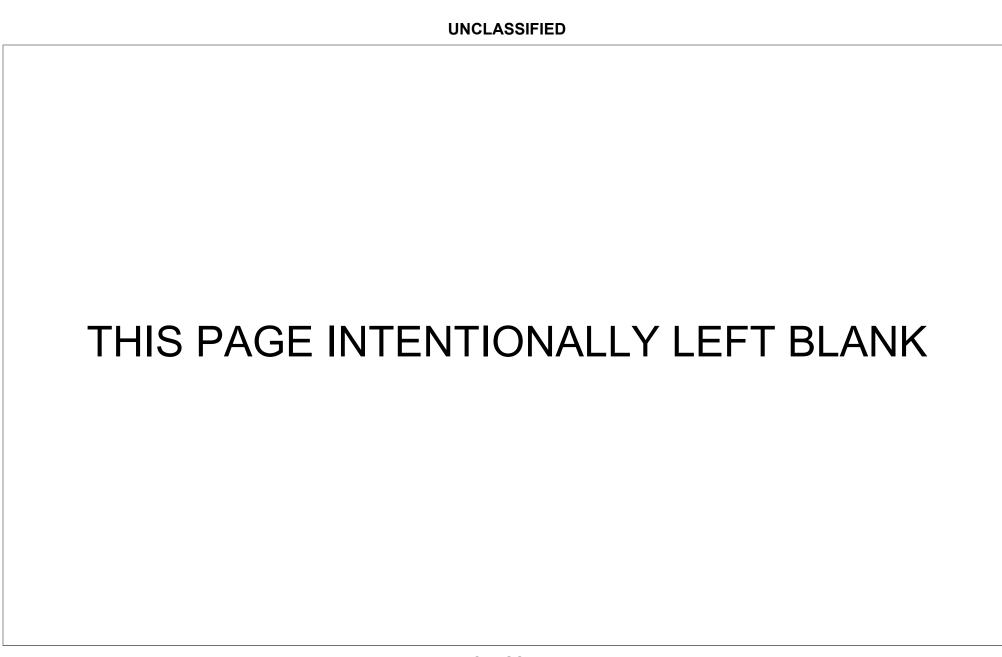


Exhibit P-40, Budget Line Item Justification: FY 2018 United States Special Operations Command

Date: May 2017

Appropriation / Budget Activity / Budget Sub Activity:

0300D: Procurement, Defense-Wide / BA 02: Special Operations Command / BSA

1: Aviation Programs

P-1 Line Item Number / Title: 0201UMNISR / UNMANNED ISR

ID Code (A=Service Ready, B=Not Service Ready):

Program Elements for Code B Items: N/A

Other Related Program Elements: 1105232BB

Line Item MDAP/MAIS Code: N/A

	Prior			FY 2018	FY 2018	FY 2018					То	
Resource Summary	Years	FY 2016	FY 2017	Base	ОСО	Total	FY 2019	FY 2020	FY 2021	FY 2022	Complete	Total
Procurement Quantity (Units in Each)	-	-	-	-	-	-	-	-	-	-	-	-
Gross/Weapon System Cost (\$ in Millions)	-	-	80.820	13.295	38.933	52.228	6.103	5.343	10.940	11.163	Continuing	Continuing
Less PY Advance Procurement (\$ in Millions)	-	-	-	-	-	-	-	-	-	-	-	-
Net Procurement (P-1) (\$ in Millions)	-	-	80.820	13.295	38.933	52.228	6.103	5.343	10.940	11.163	Continuing	Continuing
Plus CY Advance Procurement (\$ in Millions)	-	-	-	-	-	-	-	-	-	-	-	-
Total Obligation Authority (\$ in Millions)	-	-	80.820	13.295	38.933	52.228	6.103	5.343	10.940	11.163	Continuing	Continuing
(The following	Resource Sum	mary rows are fo	or informational p	urposes only. Th	e corresponding	budget requests	are documente	d elsewhere.)				
Initial Spares (\$ in Millions)	-	-	-	0.071	-	0.071	-	-	-	-	-	0.071
Flyaway Unit Cost (\$ in Millions)	-	-	-	-	-	-	-	-	-	-	-	-
Gross/Weapon System Unit Cost (\$ in Millions)	-	-	-	-	-	-	-	-	-	-	-	-

Description:

NOTE: Beginning in FY 2017, this line item represents the approved consolidation of Small Tactical Unmanned Aerial Vehicle; RQ-11 Unmanned Aerial Vehicle (UAV); and MQ-1 UAV line items.

This P-1 Line Item is part of the Military Intelligence Program. USSOCOM has been designated as the DOD lead for planning, synchronizing, and as directed, executing global operations against terrorist networks and targets. USSOCOM requires the capability to find, fix, and finish time-sensitive high-value fixed and fleeting targets at the unit and team level without placing personnel and units in harm's way. These targets can often only be identified with patient collection of information and require rapid, decisive action during the short periods in which they present themselves. This line item addresses the primary areas of Intelligence, Surveillance, Reconnaissance, and Targeting capabilities for Special Operations Forces (SOF). This program received Overseas Contingency Operations (OCO) funding in FY 2017.

This line item procures various expendable unmanned aerial systems (UAS) and related sensor payloads for intelligence, surveillance, and reconnaissance, which allows for remotely controlled system emplacement and data exfiltration. It also funds the acquisition and support of SOF-unique mission kits, mission payloads, weaponization, and modifications of UAVs, ground control stations, and training systems. As the combatant command executing operations, USSOCOM requires the capability to find, fix, finish, exploit, and analyze time-sensitive high-value targets.

Exhibit P-40, Budget Line Item Justification: FY 2018 United States Special Operations Command

Date: May 2017

Appropriation / Budget Activity / Budget Sub Activity:

0300D: Procurement, Defense-Wide / BA 02: Special Operations Command / BSA

1: Aviation Programs

0201UMNISR / UNMANNED ISR

P-1 Line Item Number / Title:

ID Code (A=Service Ready, B=Not Service Ready):

Program Elements for Code B Items: N/A

Other Related Program Elements: 1105232BB

Line Item MDAP/MAIS Code: N/A

	Exhibits Schedule				Prior Years	FY 2016	FY 2017	FY 2018 Base	FY 2018 OCO	FY 2018 Total
Exhibit Type	Title*	Subexhibits	ID CD	MDAP/ MAIS Code	Quantity / Total Cost (Each) / (\$ M)					
P-40a	Unmanned Aircraft System				- / -	- / -	- /80.820	- / 13.295	- / 38.933	- / 52.228
P-40	Total Gross/Weapon System Cost				- 1 -	- 1 -	- / 80.820	- / 13.295	- / 38.933	- / 52.228

^{*}Title represents 1) the Number / Title for Items; 2) the Number / Title [DODIC] for Ammunition; and/or 3) the Number / Title (Modification Type) for Modifications. Title represents the P-40a Title when only the P-40a Summary/Total is shown.

Note: Totals in this Exhibit P-40 set may not be exact or sum exactly due to rounding.

Justification:

Group 1 Unmanned Aerial System (UAS) (previously justified as Small Unmanned Aerial System). Group 1 UAS are small systems, less than 20 pounds in weight. This program procures SOF-unique mission kits, mission payloads, air vehicle enhancements, and modifications on UAS and related ground control stations. There are a family of small UAS that add unique capabilities. The current fixed-wing material solution is the RQ-20A Puma.

FY 2018 PROGRAM JUSTIFICATION: Procures four RQ-20 Pumas, associated ancillary equipment, and payloads.

FY 2018 OVERSEAS CONTINGENCY OPERATIONS (OCO) PROGRAM JUSTIFICATION: Upgrade of payloads from I25 to I45 on Puma UAS will provide SOF with a higher resolution and increased zoom power to allow collection farther from target, optional onboard storage of HD video, and a low light camera. Six SOF Peculiar Payloads for Small Tactical Unmanned Aircraft System (STUAS) will deploy to fill critical tactical ISR gaps in austere locations.

Group 2 UAS (previously justified as Multi-mission Tactical Unmanned Aerial System). Group 2 UAS are medium systems, between 21 pounds and 55 pounds in weight. This program procures SOF-unique mission kits, mission payloads, air vehicle enhancements, and ground control station modifications. Ancillary equipment will provide base-lined versions of the payload, Skyhook recovery system, Mark IV Launcher and Ground Control station components. SOF Enhancement kits will be further modified to upgrade the system to v2.0 to include power plant and electrical components. Ancillary equipment will provide base-lined versions of the payload, vehicle-specific launcher and recovery elements and Ground Control station components. GPS hardening to provide SOF with an organic Group 2 capability to support three areas of responsibility simultaneously and continuously.

FY 2018 PROGRAM JUSTIFICATION: Procures six MTUAS Component Kits to include data link, and navigation components to baseline the Group 2 configuration at v1.0.

FY 2018 OVERSEAS CONTINGENCY OPERATIONS (OCO) PROGRAM JUSTIFICATION: Procures combat-loss replacements for Standard Load-Out Kits for special payloads. Expeditionary launch and recovery system will improve MTUAS operational agility and expand employment for critical ISR requirement i.e. rooftops versus fixed FOBs. Current launch and recovery systems for Scan Eagle require too large of support footprints for the seven deployed sites in OCO theaters. Maritime Scan Eagle funds will procure two systems to employ in support of maritime operations. Current Scan Eagle systems are not shipboard compliant and cannot provide real-time awareness to SOF and C2 elements during mission execution.

Group 4 UAS (previously justified as MQ-1). Group 4 UAS are large systems, greater than 1,340 pounds in weight flying less than Flight Level 180. The MQ-1 Unmanned Aerial Vehicle (UAV) funds the acquisition and support of SOF-unique mission kits, mission payloads, weaponization, and modifications on MQ-1 UAVs, ground control stations, and training systems as part of the Medium Altitude Long Endurance Tactical Program.

Special Applications for Contingencies (SAFC). Procures various expendable and related sensor payloads for intelligence, surveillance, and reconnaissance.

FY 2018 PROGRAM JUSTIFICATION: Procures two RQ-20 Puma UAS, ancillary equipment, and spares.

LI 0201UMNISR - UNMANNED ISR United States Special Operations Command UNCLASSIFIED
Page 2 of 5

P-1 Line #50

Volume 1 - 44

	011027	10011 123						
Exhibit P-40, Budget Line Item Justification: FY 20	018 United States Special Oper	ations Command	Date: May 2017					
Appropriation / Budget Activity / Budget Sub Activity / Budget Sub Activity / BA 02: Special 1: Aviation Programs								
ID Code (A=Service Ready, B=Not Service Ready):	Program Elements for Code B	ems: N/A	Other Related Program Elements: 1105232B	В				
Line Item MDAP/MAIS Code: N/A								
Standardization of payload interfaces for SOF Group 1-3 UASs wi swap payloads on same platform and reduce time between sorties		field, and sustain SOF Group 1-3	3 UAV future payload enhancements. Will also allow	user in field to hot				

LI 0201UMNISR - UNMANNED ISR United States Special Operations Command

Exhibit P-40a, Budget Item Justification For Aggregated Items: FY 2018 United States Special Operations Command

Appropriation / Budget Activity / Budget Sub Activity:

0300D / 02 / 1

P-1 Line Item Number / Title:
0201UMNISR / UNMANNED ISR

Aggregated Items Title:
Unmanned Aircraft System

0300D / 02 / 1							U	20 I U IVI	NISR / U	INIVIAININ	בט ואל				U	ппаппе	u Alicia	lt Systen	ı	
			Р	rior Years	S		FY 2016			FY 2017		FY	2018 Ba	se	FY	/ 2018 OC	:0	FY	2018 Tot	al
Item Number / Title [DODIC]	ID CD	MDAP/ MAIS Code	Unit Cost	Qty (Each)	Total Cost (\$ M)	Unit Cost	Qty (Each)	Total Cost (\$ M)	Unit Cost	Qty (Each)	Total Cost (\$ M)	Unit Cost	Qty (Each)	Total Cost (\$ M)	Unit Cost	Qty (Each)	Total Cost (\$ M)	Unit Cost	Qty (Each)	Total Cost (\$ M)
Group 1 Unmanned Aeria	al Sys	tem (UA	AS)		'				<u>'</u>	·		,								
1 / Puma II Air System			-	-	-	-	-	-	0.450	9	4.050	0.450	4	1.800	-	-	-	0.450	4	1.8
2 / Puma II Air System - OCO			-	-	-	-	-	-	0.450	25	11.250	-	-	-	-	-	-	-	-	-
3 / Ancillary Equipment			-	-	-	-	-	-	-	-	2.155	-	-	0.165	-	-	-	-	-	0.1
4 / Ancillary Equipment - OCO			-	-	-	-	-	-	-	-	0.630	-	-	-	-	-	-	-	-	
5 / Payload			-	-	-	-	-	-	-	-	4.999	-	-	0.625	-	-	-	-	-	0.6
6 / Payload - OCO			-	-	-	-	-	-	-	-	6.200	-	-	-	-	-	7.433	-	-	7.4
Subtotal: Group 1 Unmai System (UAS)	nned i	Aerial	-	-	-	-	-	-	-	-	29.284	-	-	2.590	-	-	7.433	-	-	10.0
Group 2 Unmanned Aeria	al Sys	tem (UA	AS)		,															
1 / MTUAS Components			-	-	-	-	-	-	0.988	8	7.900	0.993	6	5.958	-	-	-	0.993	6	5.9
2 / Ancillary Equipment			-	-	-	-	-	-	-	-	2.541	-	-	3.286	-	-	-	-	-	3.2
3 / MTUAS Components - OCO			-	-	-	-	-	-	-	-	-	-	-	-	13.100	2	26.200	13.100	2	26.2
4 / Stalker UAS			-	-	-	-	-	-	1.375	4	5.500	-	-	-	-	-	-	-	-	
5 / Scan Eagle UAS			-	-	-	-	-	-	0.150	25	3.750	-	-	-	-	-	-	-	-	
6 / Scan Eagle UAS Digital Upgrade			-	-	-	-	-	-	1.767	15	26.500	-	-	-	-	-	-	-	-	
7 / UAS Payload Battle Loss OCO			-	-	-	-	-	-	-	-	-	-	-	-	-	-	5.300	-	-	5.3
Subtotal: Group 2 Unmai System (UAS)	nned /	Aerial	-	-	-	-	-	-	-	-	46.191	-	-	9.244	-	-	31.500	-	-	40.7
Group 4 Unmanned Aeria	al Sys	tem (UA	AS)																	
MQ-1 SOF Unique Mission Kits and Mission Payloads			-	-	-	-	-	-	-	-	2.471	-	-	-	-	-	-	-	-	
Subtotal: Group 4 Unmai System (UAS)	nned i	Aerial	-	-	-	-	-	-	-	-	2.471	-	-	-	-	-	-	-	-	
Special Applications For	Conti	ngenci	es (SAFC)						,	•										
1 / Puma II Air Systems			-	-	-	-	-	-	0.450	3	1.350	0.450	2	0.900	-	-	-	0.450	2	0.9
2 / Ancillary Equipment			-	-	-	-	-	-	-	-	0.024	-	-	0.441	-	-	-	-	-	0.4
3 / Initial Spares			-	-	-	-	-	-	-	-	-	-	-	0.120	-	-	-	-	-	0.1
4 / Scan Eagle, Skyhook, and Launcher			-	-	-	-	-	-	1.500	1	1.500	-	-	-	-	-	-	-	-	

LI 0201UMNISR - UNMANNED ISR United States Special Operations Command UNCLASSIFIED
Page 4 of 5

P-1 Line #50

Exhibit P-40a, Budget Item Justification For Aggregated It	ibit P-40a, Budget Item Justification For Aggregated Items: FY 2018 United States Special Operations Command									
Appropriation / Budget Activity / Budget Sub Activity: 0300D / 02 / 1	P-1 Line Item Number / Title: 0201UMNISR / UNMANNED ISR	Aggregated Items Title: Unmanned Aircraft System								

								1								,				
	MDAP/		P	rior Year	s		FY 2016			FY 2017		FY	2018 Ba	se	FY	/ 2018 OC	0	F١	/ 2018 Tot	tal
Item Number / Title [DODIC]	ID CD	MDAP/ MAIS Code	Unit Cost	Qty (Each)	Total Cost (\$ M)	Unit Cost	Qty (Each)	Total Cost (\$ M)												
Subtotal: Special Applica Contingencies (SAFC)	ations	For	-	-	-	-	-	-	-	•	2.874	-	-	1.461			-	-	-	1.461
Total			-	-	-	-	-	-	-	-	80.820	-	-	13.295	-	-	38.933	-	-	52.228

Note: Subtotals or Totals in this Exhibit P-40a may not be exact or sum exactly, due to rounding.

Remarks:

NOTE: Ancillary Equipment payload cost and quantities vary based upon mission profiles and operational requirements.



Exhibit P-40, Budget Line Item Justification: FY 2018 United States Special Operations Command

Date: May 2017

Appropriation / Budget Activity / Budget Sub Activity:

0300D: Procurement, Defense-Wide / BA 02: Special Operations Command / BSA

1: Aviation Programs

P-1 Line Item Number / Title:

0207NSAV / NON-STANDARD AVIATION

ID Code (A=Service Ready, B=Not Service Ready):

Program Elements for Code B Items: N/A

Other Related Program Elements: 1160403BB

Line Item MDAP/MAIS Code: 0000

Resource Summary	Prior Years	FY 2016	FY 2017	FY 2018 Base	FY 2018 OCO	FY 2018 Total	FY 2019	FY 2020	FY 2021	FY 2022	To Complete	Total
Procurement Quantity (Units in Each)	-	-	-	-	-	-	-	-	-	-	-	-
Gross/Weapon System Cost (\$ in Millions)	750.806	48.271	4.905	4.892	9.600	14.492	18.894	4.993	5.094	6.996	Continuing	Continuing
Less PY Advance Procurement (\$ in Millions)	-	-	-	-	-	-	-	-	-	-	-	-
Net Procurement (P-1) (\$ in Millions)	750.806	48.271	4.905	4.892	9.600	14.492	18.894	4.993	5.094	6.996	Continuing	Continuing
Plus CY Advance Procurement (\$ in Millions)	-	-	-	-	-	-	-	-	-	-	-	-
Total Obligation Authority (\$ in Millions)	750.806	48.271	4.905	4.892	9.600	14.492	18.894	4.993	5.094	6.996	Continuing	Continuing
(The following	Resource Sumi	mary rows are fo	r informational p	urposes only. Th	e corresponding	budget requests	s are documente	d elsewhere.)				
Initial Spares (\$ in Millions)	96.739	-	-	-	-	-	-	-	-	-	0.000	96.739
Flyaway Unit Cost (\$ in Millions)	-	-	-	-	-	-	-	-	-	-	-	-
Gross/Weapon System Unit Cost (\$ in Millions)	-	-	-	-	-	-	-	-	-	-	-	-

Description:

The Non-Standard Aviation (NSAV) line provides funding to purchase, modify and equip Special Operations Forces (SOF) NSAV and Aviation Foreign Internal Defense (AvFID) aircraft to provide the required capabilities outlined below. This line also funds low cost modifications of NSAV assets to support world-wide SOF mobility and priority Partner Nation (PN) training.

Justification:

1. NSAV. Program supports worldwide SOF missions and must have flexible capabilities to facilitate Theater Special Operations Command (TSOC) tactical and strategic objectives. The NSAV program provides Short Take-Off and Landing (STOL), flexible, rapid, responsive operational support of special operations teams. Support to TSOCs and operational mission objectives include: SOF team mobility in austere and remote locations, casualty evacuation, non-combatant evacuation operations, and humanitarian assistance.

FY 2018 PROGRAM JUSTIFICATION: Funds low cost modifications.

FY 2018 OVERSEAS CONTINGENCY OPERATIONS (OCO) PROGRAM JUSTIFICATION: Fund Global Positioning System (GPS) Improvements on C-146 aircraft providing aircraft the ability to operate in a GPS degraded environment.

2. Aviation Foreign Internal Defense (AvFID). Conduct training of fixed wing (FW) aircraft with priority PNs in support of U.S. strategic objectives. AvFID aircraft must have flexible capabilities to support objective mission sets including, but not limited to, train, advise, and assist PNs in the areas of day and night operations in low-level navigation, airdrop, air land resupply, leaflet drop, MEDVAC, personnel recovery, visual meteorological condition formation, aerial ISR, airborne command and control, convoy escort, close air support, strike, border patrol, counternarcotics, and humanitarian relief.

FY 2018 OCO PROGRAM JUSTIFICATION: Funds GPS Improvements on MC-12 Air National Guard aircraft providing aircraft the ability to operate in a GPS degraded environment.

UNCLASSIFIED

P-1 Line #51



Exhibit P-40, Budget Line Item Justification: FY 2018 United States Special Operations Command

Date: May 2017

Appropriation / Budget Activity / Budget Sub Activity:

ivitv: P-1 Line Item Number / Title:

0300D: Procurement, Defense-Wide / BA 02: Special Operations Command / BSA

0607U28 / U-28

1: Aviation Programs

Program Elements for Code B Items: N/A

Other Related Program Elements: N/A

ID Code (A=Service Ready, B=Not Service Ready):
Line Item MDAP/MAIS Code: 0000

Resource Summary	Prior Years	FY 2016	FY 2017	FY 2018 Base	FY 2018 OCO	FY 2018 Total	FY 2019	FY 2020	FY 2021	FY 2022	To Complete	Total
Procurement Quantity (Units in Each)	-	-	-	-	-	-	-	-	-	-	-	-
Gross/Weapon System Cost (\$ in Millions)	64.037	60.600	86.553	5.769	8.100	13.869	3.807	3.831	6.832	6.895	Continuing	Continuing
Less PY Advance Procurement (\$ in Millions)	-	-	-	-	-	-	-	-	-	-	-	-
Net Procurement (P-1) (\$ in Millions)	64.037	60.600	86.553	5.769	8.100	13.869	3.807	3.831	6.832	6.895	Continuing	Continuing
Plus CY Advance Procurement (\$ in Millions)	-	-	-	-	-	-	-	-	-	-	-	
Total Obligation Authority (\$ in Millions)	64.037	60.600	86.553	5.769	8.100	13.869	3.807	3.831	6.832	6.895	Continuing	Continuing
(The following	Resource Sumr	mary rows are fo	r informational p	urposes only. Th	he corresponding	budget request	s are documente	d elsewhere.)				
Initial Spares (\$ in Millions)	-	-	11.025	-	-	-	-	-	-	-	-	
Flyaway Unit Cost (\$ in Millions)	-	-	-	-	-	-	-	-	-	-	-	
Gross/Weapon System Unit Cost (\$ in Millions)	-	-	-	-	-	-	-	-	-	-	-	

Description:

This P-1 Line Item is part of the Military Intelligence Program. The mission of the U-28 is to provide a manned fixed wing capability for improved tactical airborne Intelligence, Surveillance, Reconnaissance, and Targeting in support of Theater Special Operations Forces. This line funds SOF-peculiar modifications to U-28 aircraft and low cost modifications for the Mission Training Device (MTD), and support equipment to meet evolving mission requirements. This program received a congressional transfer in FY 2016 and Overseas Contingency Operations (OCO) funding in FY 2017. There is no associated RDT&E.

Justification:

1. Mission Systems: Provides SOF-unique modifications to include: avionics; communication systems; Intelligence, Surveillance, and Reconnaissance systems; mission workstations; and mission software.

FY 2018 PROGRAM JUSTIFICATION: Procures and installs low cost modifications to U-28 mission systems.

2. Mission Training Device (MTD): Program procures concurrency, obsolescence, and fidelity low cost modifications to the U-28 MTD ensuring realistic full-spectrum training and mission rehearsal capabilities. The MTD reduces risk for complex mission sets, reduces overall costs and safety stresses of live training required to attain aircraft and mission proficiency.

FY 2018 PROGRAM JUSTIFICATION: Procures and installs MTD simulator low cost modifications to mission systems.

- 3. Multi-Spectral Targeting System (MTS) Sensor. A full motion video sensor that provides electro-optical and infrared real-time video. The system also houses a laser designator that is co-aligned with the video. The MTS Sensor program received Overseas Contingency Operations (OCO) funding in FY2017.
- 4. Advanced Threat Warning (ATW) System. A sensor that provides threat warning of missiles, hostile fire, and lasers that are engaging an aircraft. The ATW System program received OCO funding in FY 2017.
- 5. U-28 Infrared Suppression. Continues Joint Urgent Operational Need S0-0010 solution which began in FY 2016. Modification lowers U-28 infrared signature that reduces engagement risk and makes flares more effective.

FY 2018 OCO PROGRAM JUSTIFICATION: Completes the infrared suppression project that was initiated in FY 2017.

LI 0607U28 - U-28 United States Special Operations Command UNCLASSIFIED
Page 1 of 2

P-1 Line #52

Volume 1 - 51

	ONGE	CON ILB	
Exhibit P-40, Budget Line Item Justification: FY	2018 United States Special Oper	ations Command	Date: May 2017
Appropriation / Budget Activity / Budget Sub Ac 0300D: Procurement, Defense-Wide / BA 02: Speci 1: Aviation Programs		P-1 Line Item Number / 7 0607U28 / U-28	Title:
D Code (A=Service Ready, B=Not Service Ready):	Program Elements for Code B	ems: N/A	Other Related Program Elements: N/A
Line Item MDAP/MAIS Code: 0000			
6. U-28 Global Positioning System (GPS) Improvements. Prov	rides ability to operate in a GPS degraded	environment improving survivabil	lity/readiness of aircraft supporting ongoing operations.
7. U-28 Automatic Dependent Surveillance – Broadcast (ADS–allows aircraft to conduct unrestricted training, transit and ISR of		FAA) mandate to improve safety a	nd efficiency enabling unrestricted flight profiles in FAA airspace. This
U-28 EQ+ Modification. Follow-on effort to CMNS 210 to dir System B Sensors OCONUS providing both extended stand-off			aft with 20" High Definition Full Motion Video Multi-Spectral Targeting

LI 0607U28 - U-28 United States Special Operations Command

Exhibit P-40, Budget Line Item Justification: FY 2018 United States Special Operations Command

Date: May 2017

Appropriation / Budget Activity / Budget Sub Activity:

0300D: Procurement, Defense-Wide / BA 02: Special Operations Command / BSA

1: Aviation Programs

P-1 Line Item Number / Title: 0610MH47 / MH-47 CHINOOK

ID Code (A=Service Ready, B=Not Service Ready): Program Elements for Code B Items: N/A Other Related Program Elements: 1160403BB

Line Item MDAP/MAIS Code: N/A

Line item widar/wais code. N/A												
Resource Summary	Prior Years	FY 2016	FY 2017	FY 2018 Base	FY 2018 OCO	FY 2018 Total	FY 2019	FY 2020	FY 2021	FY 2022	To Complete	Total
Procurement Quantity (Units in Each)	-	-	-	-	-	-	-	-	-	-	-	-
Gross/Weapon System Cost (\$ in Millions)	395.263	-	25.022	87.345	10.270	97.615	131.033	174.617	175.266	178.771	Continuing	Continuing
Less PY Advance Procurement (\$ in Millions)	-	-	-	-	-	-	-	-	-	-	-	-
Net Procurement (P-1) (\$ in Millions)	395.263	-	25.022	87.345	10.270	97.615	131.033	174.617	175.266	178.771	Continuing	Continuing
Plus CY Advance Procurement (\$ in Millions)	-	-	-	-	-	-	-	-	-	-	-	-
Total Obligation Authority (\$ in Millions)	395.263	-	25.022	87.345	10.270	97.615	131.033	174.617	175.266	178.771	Continuing	Continuing
(The following	Resource Sumi	mary rows are fo	or informational p	urposes only. Th	e corresponding	budget request	s are documente	d elsewhere.)				
Initial Spares (\$ in Millions)	-	-	-	-	-	-	-	-	-	-	-	-
Flyaway Unit Cost (\$ in Millions)	-	-	-	-	-	-	-	-	-	-	-	-
Gross/Weapon System Unit Cost (\$ in Millions)	-	-	-	-	-	-	-	-	-	-	-	-

Description:

This P-1 line item funds the MH-47 program. ARSOA requires a long-term, capable, and reliable SOF heavy assault fleet in order to provide organic world-wide strategic rotary-winged operations capable of rapid deployment and penetration of hostile tactical areas. ARSOA is authorized 69 highly specialized MH-47G Chinook aircraft, which currently includes 61 MH-47G sheet-metal constructed airframes. This program will replace 61 MH-47G legacy sheet metal constructed airframes with newly built machined airframes incorporating emerging technologies to maintain mission effectiveness. These 61 sheet-metal airframes are, on average, 45 years-old with an average of over 8,000 cumulative flight hours each. The continuous engagement in combat operations since fielding, while operating in the high demand Special Operations Aviation flight spectrum, coupled with the aging airframe structural fatigue and corrosion, and diminishing manufacturing sources of supply, continue to increase the maintenance actions and costs required to meet operational availability. MFP-2 funds are provided by Army to cover common production, labor, and long lead material costs.

Exhibit P-40, Budget Line Item Justification: FY 2018 United States Special Operations Command

Date: May 2017

Appropriation / Budget Activity / Budget Sub Activity:

0300D: Procurement, Defense-Wide / BA 02: Special Operations Command / BSA

1: Aviation Programs

P-1 Line Item Number / Title: 0610MH47 / MH-47 CHINOOK

ID Code (A=Service Ready, B=Not Service Ready):

Program Elements for Code B Items: N/A

Other Related Program Elements: 1160403BB

Line Item MDAP/MAIS Code: N/A

	Exhibits Schedule				Prior Years	FY 2016	FY 2017	FY 2018 Base	FY 2018 OCO	FY 2018 Total
Exhibit Type	Title*	Subexhibits	ID CD	MDAP/ MAIS Code	Quantity / Total Cost (Each) / (\$ M)					
P-40a	Modifications Prior Year				- / 395.263	- / -	- / -	- / -	- / -	- / -
P-5	1 / MH-47 RENEW	P-5a, P-21			- / -	- / -	- / 25.022	- / 87.345	- / 10.270	- / 97.615
P-40	Total Gross/Weapon System Cost				- / 395.263	- 1 -	- / 25.022	- / 87.345	- / 10.270	- / 97.615

^{*}Title represents 1) the Number / Title for Items; 2) the Number / Title [DODIC] for Ammunition; and/or 3) the Number / Title (Modification Type) for Modifications. Title represents the P-40a Title when only the P-40a Summary/Total is shown. Note: Totals in this Exhibit P-40 set may not be exact or sum exactly due to rounding.

Justification:

FY 2018 PROGRAM JUSTIFICATION: Funds the manufacture of four newly built machined airframes incorporating emerging technologies to maintain mission effectiveness and address aging airframe structural fatigue and corrosion issues. Also funds SOF-unique mission kits, initial spares, and publications; as well as program office, engineering and logistics support. Funds modifications to address emerging threats, safety concerns, reliability and maintainability issues, and improved capabilities.

FY 2018 OVERSEAS CONTINGENCY OPERATIONS PROGRAM JUSTIFICATION: USSOCOM experienced a battle loss in September 2016 of one MH-47G helicopter. Procures and installs special mission equipment.

> UNCLASSIFIED Page 2 of 10

Volume 1 - 54

Exhibit P-40a, Budget Item Justification For Aggregated Modification Items: FY 2018 United States Special Operations Command

Date: May 2017

Appropriation / Budget Activity / Budget Sub Activity: 0300D / 02 / 1

P-1 Line Item Number / Title: 0610MH47 / MH-47 CHINOOK

Aggregated Modification Items Title:
Modifications Prior Year

							-	-		_										
			F	rior Year	's		FY 2016			FY 2017		FY	′ 2018 Ba	se	FY	/ 2018 OC	0	FY	' 2018 Tot	al
Item Number / Title	ID	MDAP/ MAIS Code	Unit Cost	Qty (Each)	Total Cost (\$ M)	Unit Cost	Qty (Each)	Total Cost (\$ M)	Unit Cost	Qty (Each)	Total Cost (\$ M)									
Prior Year Funding					,												,	,		
1 / Modifications Prior Year			-	-	395.263	-	-	-	-	-	-	-	-	-	-	-	-	-	-	-
Subtotal: Prior Year Fund	ling		-	-	395.263 ⁽¹⁾	-	-	-	-	-	-	-	-	-	-	-	-	-	-	-
Total			-	-	395.263	-	-	-	-	-	-	-	-	-	-	-	-	-	-	-

Note: Subtotals or Totals in this Exhibit P-40a may not be exact or sum exactly, due to rounding.

Modification Information:

Item Number / Title	Models of Systems Affected	Modification Type
Prior Year Funding		
1 / Modifications Prior Year	MH-47G	NRE

Footnotes:

⁽¹⁾ Prior Year Funding supported the MH-47 Plus 8 program

Exhibit P-5, Cost Analysis: FY 2018 United States Special Operations Command **Date:** May 2017 Appropriation / Budget Activity / Budget Sub Activity: Item Number / Title [DODIC]: P-1 Line Item Number / Title: 0300D / 02 / 1 1 / MH-47 RENEW 0610MH47 / MH-47 CHINOOK MDAP/MAIS Code: ID Code (A=Service Ready, B=Not Service Ready): FY 2018 Total **Prior Years FY 2016** FY 2017 **FY 2018 Base FY 2018 OCO** Resource Summary Procurement Quantity (Units in Each) Gross/Weapon System Cost (\$ in Millions) 25.022 10.270 97.615 87.345 Less PY Advance Procurement (\$ in Millions) Net Procurement (P-1) (\$ in Millions) 25.022 87.345 10.270 97.615 _ Plus CY Advance Procurement (\$ in Millions) _ _ Total Obligation Authority (\$ in Millions) 25.022 87.345 10.270 97.615 (The following Resource Summary rows are for informational purposes only. The corresponding budget requests are documented elsewhere.) Initial Spares (\$ in Millions) _ Gross/Weapon System Unit Cost (\$ in Millions) _ Note: Subtotals or Totals in this Exhibit P-5 may not be exact or sum exactly due to rounding. **Prior Years** FY 2016 FY 2017 **FY 2018 Base FY 2018 OCO** FY 2018 Total Total Total Total Total Total Total **Unit Cost Unit Cost Unit Cost** Qty **Unit Cost** Qty **Unit Cost** Qty **Unit Cost** Qty Qty Qty Cost Cost Cost Cost Cost Cost **Cost Elements** (\$ M) (Each) (\$ M) (\$ M) (Each) (Each) (Each) (Each) (\$ M) (Each) (\$ M) Flyaway Cost Recurring Cost Airframe(†) (2) 16.500 4 66.000 16.500 66.000 Subtotal: Recurring Cost ---_ _ -_ -66.000 --_ -66.000 Subtotal: Flyaway Cost 0.000 66.000 66.000 Hardware Cost Recurring Cost GFE 10.773 12.912 12.912 GFE (OCO) 10.270 10.270 Subtotal: Recurring Cost _ -10.773 _ 12.912 -10.270 23.182 Subtotal: Hardware Cost 10.773 12.912 10.270 23.182 Support Cost **Block Modifications** 0.200 4.300 4.300 Production Engineering -12.899 -1.433 -1.433 Publication/Tech Data 1.400 1.400 -1.150 Program Management 1.300 1.300 Subtotal: Support Cost _ -14.249 -8.433 _ _ 8.433 Gross/Weapon System 25.022 87.345 10.270 97.615 (†) indicates the presence of a P-5a

LI 0610MH47 - MH-47 CHINOOK United States Special Operations Command **UNCLASSIFIED**

P-1 Line #53

Exhibit P-5, Cost Analysis: FY 2018 United States Spe	ecial Operations Command	Date: May 2017
Appropriation / Budget Activity / Budget Sub Activity / 300D / 02 / 1		Item Number / Title [DODIC]: 1 / MH-47 RENEW
D Code (A=Service Ready, B=Not Service Ready):	MDAP/MAIS Code:	<u>'</u>
Footnotes:	<u> </u>	
(2) Boeing: Sole Source Original Equipment Manufacturer		

LI 0610MH47 - MH-47 CHINOOK United States Special Operations Command

Exhibit P-5a, Procurement History and Planning: FY 2018 U	Inited States Special Operat	ons Command	Date: May 2017	
Appropriation / Budget Activity / Budget Sub Activity: 0300D / 02 / 1	P-1 Line Item Number / T 0610MH47 / MH-47 CHING		Item Number / Title [DO 1 / MH-47 RENEW	ODIC]:
	Made address	D-4-	0	D-4-

Cost Elements	0 C 0	EV	Contractor and Location	Method/Type or Funding Vehicle	Location of PCO	Award Date	Date of First Delivery	Qty	Unit Cost	Specs Avail	Date Revision Available	RFP Issue Date
Cost Elements	U	ГТ	Contractor and Location	runding venicle	Location of PCO	Date	Delivery	(Each)	(\$ M)	Now?	Available	Date
Airframe ^(†)		2018	Boeing / Philadelphia, PA	SS / CPFF	Fort Eustis, VA	May 2018	Jul 2020	4	16.500	Υ		Nov 2016

^(†) indicates the presence of a P-21

Ξx	hibit l	P-21, Pr	oduct	ion Sc	hedu	le: F۱	/ 201	8 Uni	ted St	ates 9	Speci	al Op	eratio	ns Co	mma	nd							Date	: May	/ 201	7			
	propi 00D /	riation / 02 / 1	Budg	et Acti	vity /	Budç	get Si	ub Ac	tivity	' :		Line 10MH		-										Num 1H-47			[DOI	DIC]:	
	,		lements in Each)		,						Fiscal \	ear 2018	3										Fiscal Y	ear 2019					
Π.				ACCEPT									C	Calendar	Year 201	8								Calen	dar Year	r 2019			
1 1		SERVICE	PROC QTY	PRIOR TO 1 OCT 2017	BAL DUE AS OF 1 OCT	O C T	N O V	D E C	J A N	F E B	M A R	A P R	M A Y	N N	J J	A U G	S E P	0 C T	N O V	D E C	J A N	F E B	M A R	A P R	M A Y	N N J	J J	O U >	S E P
irfr	ame (2)																												
T	1 2018	SOCOM	4	0	4								Α -	-	-	-	-	-	-	-	-	-	-	-	-	-	-	-	-
	·					O C T	N O V	D E C	J A N	F E B	M A R	A P R	M A Y	J U	J U L	A U G	S E P	O C T	N O V	D E C	J A N	F E B	M A R	A P R	M A Y	N N	J J	A U G	S E P

Ex	hib	it P	-21, Pr	oduct	ion Sc	hedul	le: F	/ 201	8 Unit	ted St	ates \$	Speci	al Op	eratio	ns Co	mma	nd							Date	: May	y 201	7				
-	-	-	ation / 2 / 1	Budg	et Acti	vity /	Budç	get Sı	ub Ac	tivity	:			I tem 47 / M										1	Num 1H-47			[DOE	OIC]:		
				lements in Each)						,		Fiscal Y	ear 2020											Fiscal Y	ear 2021						E
T					ACCEPT			-	_		_			C	alendar	Year 202	0								Calen	dar Year	2021] i
5	F R	FY	SERVICE	PROC QTY	PRIOR TO 1 OCT 2019	BAL DUE AS OF 1 OCT	O C T	N O V	D E C	J A N	F E B	M A R	A P R	M A Y	N N	J U	A U G	S E P	0 C T	N O V	D E C	J A N	F E B	M A R	A P R	M A Y	J U	JUL	A U G	S E P	
۱irf	ame	(2)																													
T	1 2	2018	SOCOM	4	0	4	-	-	-	-	-	-	-	-	-	1	-	-	-	-	-	-	-	-	-	-	-	-	-	-	Т
	'	,				,	O C T	N O V	D E C	J A N	F E B	M A R	A P R	M A Y	N N	J J	A U G	S E P	O C T	N O V	D E C	J A N	F E B	M A R	A P R	M A Y	J U	n 1	A U G	S E P	

E	khi	bit P	-21, Pr	oduct	ion Sc	hedu	le: FY	/ 201	8 Unit	ted St	ates S	Speci	ial Op	eratio	ns Co	mma	nd							Date	e: Ma	y 201	7				
-	-	-	ation / 02 / 1	Budg	et Acti	vity /	Budg	get Sı	ıb Ac	tivity	:		l Line 10MH		-											nber / REN		[DOI	DIC]:		
				lements in Each)								Fiscal \	Year 2022	!				,			,			Fiscal Y	ear 2023						В
					ACCEPT									(Calendar	Year 202	22								Caler	ıdar Yeaı	2023				L
0 C 0	R	FY	SERVICE	PROC QTY	PRIOR TO 1 OCT 2021	BAL DUE AS OF 1 OCT	O C T	N O V	D E C	J A N	F E B	M A R	A P R	M A Y	N N	J J	A U G	S E P	0 C T	N O V	D E C	J A N	F E B	M A R	A P R	M A Y	J U	J U	A U G	S E P	N C E
Air	fram	e ⁽²⁾		<u>'</u>									,								,										
	1	2018	SOCOM	4	1	3	1	-	1	-	1																				
						,	O C T	N O V	D E C	J A N	F E B	M A R	A P R	M A Y	J U	U U	A U G	S E P	0 C T	N O V	D E C	J A N	F E B	M A R	A P R	M A Y	J U	U U	A U G	S E P	

Exhibit P-21, Production Schedule: FY 2018 United States S	pecial Operations Command	Date: May 2017
Appropriation / Budget Activity / Budget Sub Activity:	P-1 Line Item Number / Title:	Item Number / Title [DODIC]:
0300D / 02 / 1	0610MH47 / MH-47 CHINOOK	1 / MH-47 RENEW

r			Produc	tion Rates (Each /	Month)				Procurement Le	adtime (Months)			
	/IFR						In	nitial			Red	order	
	Ref	Manufacturer Name - Location	MSR For 2018	1-8-5 For 2018	MAX For 2018	ALT Prior to Oct 1	ALT After Oct 1	Manufacturing PLT	Total After Oct 1	ALT Prior to Oct 1	ALT After Oct 1	Manufacturing PLT	Total After Oct 1
L	#	Name - Location	WISK FOI 2010	1-0-3 1-01 2010	WAX FUI 2010	FIIOI to Oct 1	Aiter Oct 1	FLI	Ailei Oct i	FIIOI to Oct 1	Ailei Oct i	FLI	Ailei Oct i
	1	Boeing - Philadelphia, PA	24	24	72	12	3	3 25	33	0	0	0	0

[&]quot;A" in the Delivery Schedule indicates the Contract Award Date.

Note: Due to space limitations, quantities in the Exhibit P-21 delivery calendar are truncated and rounded based on the maximum quantity in the calendar as follows. If the maximum quantity is less than or equal to than 9,999, all quantities are shown as each. If the maximum quantity is between 1,000,000 and 999,999,999 all quantities are shown in millions (rounded to the nearest thousand). If the maximum quantity is equal or greater than 1,000,000,000 all quantities are shown in billions (rounded to the nearest million).

Exhibit P-40, Budget Line Item Justification: FY 2018 United States Special Operations Command

Appropriation / Budget Activity / Budget Sub Activity:

0300D: Procurement, Defense-Wide / BA 02: Special Operations Command / BSA

1: Aviation Programs

Date: May 2017

P-1 Line Item Number / Title:

0809RQ11 / RQ-11 UNMANNED AERIAL VEHICLE

ID Code (A=Service Ready, B=Not Service Ready): Program Elements for Code B Items: N/A Other Related Program Elements: 1105232BB

Line Item MDAP/MAIS Code: 0000

	Prior			FY 2018	FY 2018	FY 2018					То	
Resource Summary	Years	FY 2016	FY 2017	Base	oco	Total	FY 2019	FY 2020	FY 2021	FY 2022	Complete	Total
Procurement Quantity (Units in Each)	-	-	-	-	-	-	-	-	-	-	-	-
Gross/Weapon System Cost (\$ in Millions)	11.708	21.298	-	-	-	-	-	-	-	-	-	33.006
Less PY Advance Procurement (\$ in Millions)	-	-	-	-	-	-	-	-	-	-	-	-
Net Procurement (P-1) (\$ in Millions)	11.708	21.298	-	-	-	-	-	-	-	-	-	33.006
Plus CY Advance Procurement (\$ in Millions)	-	-	-	-	-	-	-	-	-	-	-	-
Total Obligation Authority (\$ in Millions)	11.708	21.298	-	-	-	-	-	-	-	-	-	33.006
(The following	g Resource Sum	mary rows are fo	r informational p	ourposes only. Ti	ne corresponding	g budget request	s are documente	ed elsewhere.)	1			
Initial Spares (\$ in Millions)	-	-	-	-	-	-	-	-	-	-	-	-
Flyaway Unit Cost (\$ in Millions)	-	-	-	-	-	-	-	-	-	-	-	-
Gross/Weapon System Unit Cost (\$ in Millions)	-	-	-	-	-	-	-	-	-	-	-	-

Description:

NOTE: Beginning in FY2017 this line item was consolidated into SOCOM line item Unmanned ISR.

This P-1 Line Item is part of the Military Intelligence Program. This Line Item is comprised of two programs: the Small Unmanned Aerial System (SUAS) and the Multi-mission Tactical Unmanned Aerial System (MTUAS).

USSOCOM has been designated as the DOD lead for planning, synchronizing, and as directed, executing global operations against terrorist networks and targets. USSOCOM requires the capability to find, fix, and finish time-sensitive, high-value fixed and fleeting targets at the unit and team level without placing personnel and units in harm's way. These targets can often only be identified with patient collection of information and require rapid, decisive action during the short periods in which they present themselves. This line item addresses the primary areas of Intelligence, Surveillance, Reconnaissance, and Targeting capabilities for Special Operations Forces (SOF).



Exhibit P-40, Budget Line Item Justification: FY 2018 United States Special Operations Command

Date: May 2017

Appropriation / Budget Activity / Budget Sub Activity:

0300D: Procurement, Defense-Wide / BA 02: Special Operations Command / BSA

1: Aviation Programs

P-1 Line Item Number / Title:

1000CV2200 / CV-22 MODIFICATION

Program Elements for Code B Items: N/A Other Related Program Elements: 1160421BB, 1160403BB ID Code (A=Service Ready, B=Not Service Ready): A

Line Item MDAP/MAIS Code: 212

Resource Summary	Prior Years	FY 2016	FY 2017	FY 2018 Base	FY 2018 OCO	FY 2018 Total	FY 2019	FY 2020	FY 2021	FY 2022	To Complete	Total
Procurement Quantity (Units in Each)	50	1	-	-	-	-	-	-	-	-	Continuing	Continuing
Gross/Weapon System Cost (\$ in Millions)	1,650.036	33.582	24.708	42.178	-	42.178	22.724	27.736	31.563	47.210	Continuing	Continuing
Less PY Advance Procurement (\$ in Millions)	-	-	-	-	-	-	-	-	-	-	-	-
Net Procurement (P-1) (\$ in Millions)	1,650.036	33.582	24.708	42.178	-	42.178	22.724	27.736	31.563	47.210	Continuing	Continuing
Plus CY Advance Procurement (\$ in Millions)	-	-	-	-	-	-	-	-	-	-	-	-
Total Obligation Authority (\$ in Millions)	1,650.036	33.582	24.708	42.178	-	42.178	22.724	27.736	31.563	47.210	Continuing	Continuing
(The following Resource Summary rows are for informational purposes only. The corresponding budget requests are documented elsewhere.)												
Initial Spares (\$ in Millions)	232.226	-	-	-	-	-	-	-	-	-	-	232.226
Flyaway Unit Cost (\$ in Millions)	-	-	-	-	-	-	-	-	-	-	-	-
Gross/Weapon System Unit Cost (\$ in Millions)	-	-	-	-	-	-	-	-	-	-	-	-

Description:

The CV-22 Special Operations Forces (SOF) Modification line item funds the SOF variant of the V-22 vertical medium lift, multi-mission aircraft and associated training systems. The CV-22 provides long-range, high-speed infiltration, exfiltration, and resupply to Special Forces teams in hostile, denied, and politically sensitive areas. The Navy is the lead service for the joint V-22 program and is responsible for managing and funding the development of the MV-22, as well as the Block 0 portion of the CV-22. USSOCOM is responsible for funding the development of the SOF-peculiar portions of the Block 10, 20, and subsequent increments of the CV-22. The Air Force will procure and field 51 CV-22 aircraft, support equipment, and most training systems for USSOCOM, USSOCOM funds the procurement of SOF peculiar systems (e.g., terrain following radar, electronic and infrared warfare suite) modifications to fielded aircraft, and updates to training systems. Modifications will upgrade the aircraft to full Block 20 capability, improve capabilities, upgrade equipment, and address obsolescence issues. Budgeted modification programs include but are not limited to defensive/survivability systems, situational awareness systems, terrain following/terrain avoidance radar, SOF Communications, the flight director, weapons integration, and Intelligence, Surveillance and Reconnaissance systems. The CV-22 Simulator Block Update (SBUD) program upgrades legacy CV-22 aircrew training device capabilities by addressing concurrency, obsolescence, and fidelity training issues. This program received a FY 2016 Congressional add.

Volume 1 - 65

Exhibit P-40, Budget Line Item Justification: FY 2018 United States Special Operations Command

Date: May 2017

Appropriation / Budget Activity / Budget Sub Activity:

0300D: Procurement, Defense-Wide / BA 02: Special Operations Command / BSA

1: Aviation Programs

P-1 Line Item Number / Title:

1000CV2200 / CV-22 MODIFICATION

ID Code (A=Service Ready, B=Not Service Ready): A

Program Elements for Code B Items: N/A

Other Related Program Elements: 1160421BB, 1160403BB

Line Item MDAP/MAIS Code: 212

	Exhibits Schedule		Prior Years	FY 2016	FY 2017	FY 2018 Base	FY 2018 OCO	FY 2018 Total		
Exhibit Type	Title* Subo	exhibits	ID CD	MDAP/ MAIS Code	Quantity / Total Cost (Each) / (\$ M)					
P-40a	AVIATION				- /41.542	- / 5.454	- / 8.987	- /7.661	- / -	- / 7.661
P-5	AVIATION P-5a,	, P-21			50 / 1,500.001	1 / 18.000	- / -	- / -	- / -	- / -
P-3a	1 / CV-22 Block 20 Upgrades (Added Capability)				- / 108.493	- / 10.128	- / 15.721	- / 34.517	- / -	- / 34.517
P-40	Total Gross/Weapon System Cost	50 / 1,650.036	1 / 33.582	- / 24.708	- / 42.178	- 1 -	- / 42.178			
Exhibits Schedule					FY 2019	FY 2020	FY 2021	FY 2022	To Complete	Total
Exhibit Type	Title* Subo	exhibits	ID CD	MDAP/ MAIS Code	Quantity / Total Cost (Each) / (\$ M)					
P-40a	AVIATION				- / -	- / -	- / -	- / -	- / -	- / -
P-5	AVIATION P-5a,	, P-21			- / -	- / -	- / -	- / -	- / -	- / -
P-3a	1 / CV-22 Block 20 Upgrades (Added Capability)				- / -	- / -	- / -	- / -	- / -	- / -
P-40	7-40 Total Gross/Weapon System Cost					- / 27.736	- / 31.563	- / 47.210	Continuing	Continuing

^{*}Title represents 1) the Number / Title for Items; 2) the Number / Title [DODIC] for Ammunition; and/or 3) the Number / Title (Modification Type) for Modifications. Title represents the P-40a Title when only the P-40a Summary/Total is shown. Note: Totals in this Exhibit P-40 set may not be exact or sum exactly due to rounding.

Justification:

FY 2018 PROGRAM JUSTIFICATION: Funds low cost modifications and simulator block upgrades to address fielded deficiencies, obsolescence, and reliability and maintainability issues. Funds Block 20 upgrades of required retrofits to bring delivered CV-22 aircraft up to the full Block 20 production configuration (8 Color Helmet Mounted Displays and Installation, 41 Suite of Integrated Radio Frequency Countermeasures (SIRFC) Correction of Deficiencies, Training and Support Equipment, Technical Support, and Flight Test). Continues funding upgrades to address concurrency, obsolescence and fidelity issues for SOF-unique CV-22 training devices.

Volume 1 - 66

Exhibit P-40a, Budget Item Justification For Aggregated Items: FY 2018 United States Special Operations CommandDate: May 2017Appropriation / Budget Activity / Budget Sub Activity:P-1 Line Item Number / Title:
1000CV2200 / CV-22 MODIFICATIONAggregated Items Title:
AVIATION

030007 027 1								100000 02	20070	v ZZ IVIC	יווטיי	11011			, ,	VIATIO	•			
			Р	rior Year	s		FY 2016	;		FY 2017		FY	/ 2018 Ba	se	F	/ 2018 OC	o	FY	′ 2018 To	tal
Item Number / Title [DODIC]	ID CD	MDAP/ MAIS Code	Unit Cost	Qty (Each)	Total Cost (\$ M)															
Modifications					,						,					,				
1 / CV-22 Low Cost Modifications			-	-	2.987	-	-	-	-	-	1.892	-	-	1.926	-	-	-	-	-	1.92
3 / Prior Year Funding			-	-	28.005	-	-	-	-	-	-	-	-	-	-	-	-	-	-	-
Subtotal: Modifications			-	-	30.992	-	-	-	-	-	1.892	-	-	1.926	-	-	-	-	-	1.92
Mission Training and Prep	parati	ion Syst	tems																	
1 / CV-22 Simulator Block Upgrades			-	-	10.550	-	-	5.454	-	-	7.095	-	-	5.735	-	-	-	-	-	5.73
Subtotal: Mission Training Preparation Systems	g and	1	-	-	10.550	-	-	5.454	-	-	7.095	-	-	5.735	-	-	-	-	-	5.73
Total			-	-	41.542	-	-	5.454	-	-	8.987	-	-	7.661	-	-	-	-	-	7.66

Note: Subtotals or Totals in this Exhibit P-40a may not be exact or sum exactly, due to rounding.

Exhibit P-5, Cost Analysis: FY 2018 United States Special Operations Command

Appropriation / Budget Activity / Budget Sub Activity:

0300D / 02 / 1

P-1 Line Item Number / Title:
1000CV2200 / CV-22 MODIFICATION

Item Number / Title [DODIC]:
- / AVIATION

ID Code (A=Service Ready, B=Not Service Ready):		N	DAP/MAIS Code:			
Resource Summary	Prior Years	FY 2016	FY 2017	FY 2018 Base	FY 2018 OCO	FY 2018 Total
Procurement Quantity (Units in Each)	50		-	-	-	-
Gross/Weapon System Cost (\$ in Millions)	1,500.001	18.00	-	-	-	-
Less PY Advance Procurement (\$ in Millions)	-	-	-	-	-	-
Net Procurement (P-1) (\$ in Millions)	1,500.001	18.00	-	-	-	-
Plus CY Advance Procurement (\$ in Millions)	-	-	-	-	-	-
Total Obligation Authority (\$ in Millions)	1,500.001	18.00	-	-	-	-
(The following Resource Summary rows are for informati	onal purposes only. The corr	esponding budget reque	sts are documented elsewhe	re.)		
Initial Spares (\$ in Millions)	232.226	-	-	-	-	-
Gross/Weapon System Unit Cost (\$ in Millions)	-	-	_	-	-	-

Note: Subtotals or Totals in this Exhibit P-5 may not be exact or sum exactly due to rounding.

	P	Prior Years	;		FY 2016			FY 2017		FY	' 2018 Bas	se	FY	/ 2018 OC	0	F	2018 Tot	al
Cost Elements	Unit Cost	Qty (Each)	Total Cost (\$ M)	Unit Cost	Qty (Each)	Total Cost (\$ M)	Unit Cost	Qty (Each)	Total Cost (\$ M)	Unit Cost	Qty (Each)	Total Cost (\$ M)	Unit Cost	Qty (Each)	Total Cost (\$ M)	Unit Cost	Qty (Each)	Total Cost (\$ M)
Flyaway Cost		'		'	·					'		'	'			<u>'</u>		
Recurring Cost																		
Airframe / CFE	16.793	42	705.292	-	-	-	-	-	-	-	-	-	-	-	-	-	-	
GFE Electronics	-	-	79.871	-	-	-	-	-	-	-	-	-	-	-	-	-	-	
Airframe/CFE Overseas Contingency Operations (OCO)	15.993	8	127.943	-	-	-	-	-	-	-	-	-	-	-	-	-	-	
Airframe/CFE Congressional Add ^(†)	-	-	-	18.000	1	18.000	-	-	-	-	-	-	-	-	-	-	-	
GFE Electronics OCO	-	-	2.969	-	-	-	-	-	-	-	-	-	-	-	-	-	-	
Subtotal: Recurring Cost	-	-	916.075	-	-	18.000	-	-	-	-	-	-	-	-	-	-	-	
Non Recurring Cost																		
Initial Spares	-	-	232.226	-	-	-	-	-	-	-	-	-	-	-	-	-	-	
Subtotal: Non Recurring Cost	-	-	232.226	-	-	-	-	-	-	-	-	-	-	-	-	-	-	
Subtotal: Flyaway Cost	-	-	1,148.301	-	-	18.000	-	-	-	-	-	-	-	-	-	-	-	
Support Cost				,			,											
Other ILS / Program Management	-	-	206.878	-	-	-	-	-	-	-	-	-	-	-	-	-	-	
Interim Contractor Support	-	-	79.515	-	-	-	-	-	-	-	-	-	-	-	-	-	-	
000	-	-	10.255	-	-	-	-	-	-	-	-	-	-	-	-	-	-	
Peculiar Training Equipment	-	-	55.052	-	-	-	-	-	-	-	-	-	-	-	-	-	-	

Exhibit P-5, Cost Analysis: FY 2018 United States Special Operations Command

Date: May 2017

Appropriation / Budget Activity / Budget Sub Activity:

P-1 Line Item Number / Title:

Item Number / Title [DODIC]:

0300D / 02 / 1

1000CV2200 / CV-22 MODIFICATION

- / AVIATION

ID Code (A=Service Ready, B=Not Service Ready):

MDAP/MAIS Code:

Note: Subtotals or Totals in this Exhibit P-5 may not be exact or sum exactly due to rounding.

					,													
	F	Prior Years	S		FY 2016			FY 2017		FY	1 2018 Ba	se	F	Y 2018 OC	0	F'	Y 2018 Tot	tal
Cost Elements	Unit Cost	Qty (Each)	Total Cost (\$ M)															
 Subtotal: Support Cost	-	-	351.700	-	-	-	-	-	-	-	-	-	-	-	-	-	-	-
Gross/Weapon System Cost	-	50	1,500.001	-	1	18.000	-	-	-	-	-	-	-	-	-	-	-	-

^(†) indicates the presence of a P-5a

Exhibit P-5a, Procurement History and Planning: FY 2018	United States Special Operations Com	mand	Date: May 2017	
Appropriation / Budget Activity / Budget Sub Activity: 0300D / 02 / 1	P-1 Line Item Number / Title: 1000CV2200 / CV-22 MODIFICATIO	N	Item Number / Title [DODIC]: - / AVIATION	
0	Method/Type	Date Award of First	Specs Date Avail Revision REP Is	AII22

Cost Elements	0 C 0	FY	Contractor and Location	Method/Type or Funding Vehicle	Location of PCO	Award Date	Date of First Delivery	Qty (Each)	Unit Cost	Specs Avail Now?	Date Revision Available	RFP Issue Date
Airframe/CFE Congressional Add ^(†)		2016	Bell Boeing / Amarillo, TX	SS / FPIF	Patuxent River, MD	Jun 2016	Feb 2020	1	18.000	Y		

^(†) indicates the presence of a P-21

E	xhi	ibi	t P	-21, Pr	oduct	ion Sc	hedu	le: Fነ	/ 201	8 Uni	ted S	tates	Spec	ial Op	eratio	ns Co	mma	nd							Date	e: Ma	y 201	7				
			-	ation / 2 / 1	Budg	et Acti	vity /	Budç	get S	ub A	ctivity	/ :		1 Line 00CV		-				NC					1	Num VIATI	nber / ON	Title	[DOI)IC]:		
					lements in Each)								Fiscal '	Year 2016	1										Fiscal Y	ear 2017						ВА
						ACCEPT									(Calendar	Year 201	6								Caler	ndar Year	2017				L
0 0	R	F	Y	SERVICE	PROC QTY	PRIOR TO 1 OCT 2015	BAL DUE AS OF 1 OCT	O C T	N O V	D E C	J A N	F E B	M A R	A P R	M A Y	N U	n n	A U G	S E P	0 C T	N O V	D E C	J A N	F E B	M A R	A P R	M A Y	J U N	J U L	A U G	S E P	A N C E
Ai	rfran	ne/C	FE C	Congression	al Add																											
	1	20	16	SOCOM	1	0	1									Α -	-	-	-	-	-	-	-	-	-	-	-	-	-	-	-	1
								O C T	N O V	D E C	J A N	F E B	M A R	A P R	M A Y	J U N	J L	A U G	S E P	O C T	N O V	D E C	J A N	F E B	M A R	A P R	M A Y	J U N	J U L	A U G	S E P	

hil	bit	P-	-21, Pro	oduct	ion Sc	hedu	le: F`	Y 201	8 Unit	ted St	ates	Speci	al Op	eratio	ns Co	mma	nd							Date	e: Ma	y 201	7				
-	-			Budg	et Acti	vity /	Bud	get Sı	ub Ac	tivity	:		_		-				N								Title	[DOI	DIC]:		
												Fiscal Y	ear 2018											Fiscal Y	ear 2019						ВА
					ACCEPT									C	Calendar	Year 20	18								Caler	ndar Year	2019				L
F	FY	,	SERVICE	PROC QTY	PRIOR TO 1 OCT 2017	BAL DUE AS OF 1 OCT	O C T	N O V	D E C	J A N	F E B	M A R	A P R	M A Y	J U N	J J	A U G	S E P	O C T	N O V	D E C	J A N	F E B	M A R	A P R	M A Y	J U	J U L	A U G	S E P	A N C E
rame	ne/CF	FE C	ongression	al Add				<u>'</u>																							
1	201	16	SOCOM	1	0	1	-	-	-	-	-	-	-	-	-	-	-	-	-	-	-	-	-	-	-	-	-	-	-	-	
				,	,		O C T	N O V	D E C	J A N	F E B	M A R	A P R	M A Y	J U N	U J	A U G	S E P	O C T	N O V	D E C	J A N	F E B	M A R	A P R	M A Y	J U N	U U	A U G	S E P	
	M F R #	M F R # F)	propria 00D / 0.	propriation / 00D / 02 / 1 Cost E (Units)	propriation / Budge 00D / 02 / 1 Cost Elements (Units in Each) M F R FY SERVICE PROC QTY rame/CFE Congressional Add	Cost Elements (Units in Each) M F FY SERVICE PROC QTY 2017 ACCEPT PRIOR TO 1 OCT QTY 2017 PROC QTY 2017	Cost Elements (Units in Each)	P-1	P-1 Line 1000	P-1 Line Item	P-1 Line Item Num 1000CV2200 / CV-2	P-1 Line Item Number / 100D / 02 / 1	Cost Elements (Units in Each) Fiscal Year 2018 Calendar Year 2018 Calendar Year	P-1 Line Item Number / Title: 1000CV2200 / CV-22 MODIFICATIO 1000CV220 / CV-22 MODIFICATIO 1000CV2200 / CV-22 MODIFICATIO 1000CV2	P-1 Line Item Number / Title: 1000C V 2 2 0 0 / CV - 2 2 MODIFICATION	P-1 Line Item Number / Title: 1000CV2200 / CV-22 MODIFICATION 1000CV2200 / CV-22 MODIFICATION	P-1 Line Item Number / Title: 1000CV2200 / CV-22 MODIFICATION 1000CV2200 / CV-22 MODIFICATION	P-1 Line Item Number / Title: 1000C V 2 2 0 0 / CV - 2 2 MODIFICATION 1000C V 2 2 0 / CV - 2 2 MODIFICATION 1000C V 2 2 0 / CV - 2 2 MODIFICATION 1000C V 2 2 0 / CV - 2 0	P-1 Line Item Number / Title: 1000CV2200 / CV-22 MODIFICATION 1000CV	P-1 Line Item Number / Title: 1000CV2200 / CV-22 MODIFICATION - / A	P-1 Line Item Number / Title: 1000C / 2200 / CV-22 MODIFICATION 1000C / 2019 10	P-1 Line Item Number / Title: 1000CV2200 / CV-22 MODIFICATION 1000CV	P-1 Line Item Number / Title: 1000CV2200 / CV-22 MODIFICATION 1000CV220 / CV-22 MODIFICATION 1000CV2200 / CV-22 MODIFICATION 1000CV2	P-1 Line Item Number / Title: 1000CV2200 / CV-22 MODIFICATION 1000CV2200 / CV-22 MODIFICATION 1000CV2200 / CV-22 MODIFICATION 1000CV22018 1000CV220018 1000CV22018 1000CV22018 1000CV22018 1000CV22018 1000C	P-1 Line Item Number / Title Title Title Title Total Tot	P-1 Line Item Number / Title: 1000CV2200 / CV-22 MODIFICATION 1000CV					

Volume 1 - 72

Εx	hik	bit P	-21, Pro	oduct	ion Sc	hedu	le: F۱	2 01	8 Unit	ed St	ates \$	Speci	al Ope	eratio	ns Co	mma	ınd							Date	e: Ma	y 201	7				
-	-	-	i ation /)2 / 1	Budg	et Acti	vity /	Budç	get Sı	ub Ac	tivity	:		Line 00CV2		-				NC						Nun VIAT	n ber /	Title	[DOI	DIC]:		
				lements in Each)								Fiscal Y	ear 2020											Fiscal Y	ear 2021						
Т					ACCEPT			_	_		_			(Calendar	Year 20	20				_				Cale	ndar Yea	r 2021				7
)	M F R #	FY	SERVICE	PROC QTY	PRIOR TO 1 OCT 2019	BAL DUE AS OF 1 OCT	O C T	N O V	D E C	J A N	F E B	M A R	A P R	M A Y	J U	J U L	A U G	S E P	O C T	N O V	D E C	J A N	F E B	M A R	A P R	M A Y	J U N	J U L	A U G	S E P	
۱rfr	ame	e/CFE	Congression	al Add							,			,										,							
	1 :	2016	SOCOM	1	0	1	-	-	-	-	1		_																		T
				,	1		0 C T	N O V	D E C	J A N	F E B	M A R	A P R	M A Y	N N	J J	A U G	S E P	0 C T	N O V	D E C	J A N	F E B	M A R	A P R	M A	N N	J	A U G	S E P	

Exhibit P-21, Production Schedule: FY 2018 United States S	pecial Operations Command	Date: May 2017
Appropriation / Budget Activity / Budget Sub Activity:	P-1 Line Item Number / Title:	Item Number / Title [DODIC]:
0300D / 02 / 1	1000CV2200 / CV-22 MODIFICATION	- / AVIATION

		Product	tion Rates (Each /	Month)				Procurement Lea	adtime (Months)			
MFR						Ini	tial			Reo	rder	
Ref #		MSR For 2018	1-8-5 For 2018	MAX For 2018	ALT Prior to Oct 1	ALT After Oct 1	Manufacturing PLT	Total After Oct 1	ALT Prior to Oct 1	ALT After Oct 1	Manufacturing PLT	Total After Oct 1
1	Bell Boeing - Amarillo, TX	16	25	44	19	2	24	26	0	2	24	26

Remarks:

- 1. Production rates (minimum sustaining rate, economic, and maximum) include production of both USMC MV-22s and USAF CV-22s. The maximum production rate would require two shifts.
- 2. The aircraft procured in FY2016 will deliver in Feb 2020 and complete the production of CV-22 aircraft to a final fleet size of 51.

"A" in the Delivery Schedule indicates the Contract Award Date.

Note: Due to space limitations, quantities in the Exhibit P-21 delivery calendar are truncated and rounded based on the maximum quantity in the calendar as follows. If the maximum quantity is less than or equal to than 9,999, all quantities are shown as each. If the maximum quantity is between 1,000,000 and 999,999,999 all quantities are shown in millions (rounded to the nearest thousand). If the maximum quantity is equal or greater than 1,000,000,000 all quantities are shown in billions (rounded to the nearest million).

Exhibit P-3a, Individual Modification: FY 2018 United States	Special Operations Command	Date: May 2017
Appropriation / Budget Activity / Budget Sub Activity: 0300D / 02 / 1	P-1 Line Item Number / Title: 1000CV2200 / CV-22 MODIFICATION	Modification Number / Title:
0300070271	1000CV22007 CV-22 MODIFICATION	1 / CV-22 Block 20 Upgrades

ID Code (A=Service Ready, B=Not Service Ready)	:					MDAP/MA	IS Code:					
Resource Summary	Prior Years	FY 2016	FY 2017	FY 2018 Base	FY 2018 OCO	FY 2018 Total	FY 2019	FY 2020	FY 2021	FY 2022	To Complete	Total
Procurement Quantity (Units in Each)	-	-	-	-	-	-	-	-	-	-	-	-
Gross/Weapon System Cost (\$ in Millions)	108.493	10.128	15.721	34.517	-	34.517	-	-	-	-	-	-
Less PY Advance Procurement (\$ in Millions)	-	-	-	-	-	-	-	-	-	-	-	-
Net Procurement (P-1) (\$ in Millions)	108.493	10.128	15.721	34.517	-	34.517	-	-	-	-	-	-
Plus CY Advance Procurement (\$ in Millions)	-	-	-	-	-	-	-	-	-	-	-	-
Total Obligation Authority (\$ in Millions)	108.493	10.128	15.721	34.517	-	34.517	-	-	-	-	-	-
(The following	Resource Sumi	mary rows are fo	or informational p	urposes only. Th	ne corresponding	budget request	s are documente	ed elsewhere.)				
Initial Spares (\$ in Millions)	-	-	-	-	-	-	-	-	-	-	-	-
Gross/Weapon System Unit Cost (\$ in Millions)	-	-	-	-	-	-	-	-	-	-	-	-

Description:

This modification funds the retrofit of fielded CV-22 aircraft and related equipment. The CV-22 modification program includes, but is not limited to, efforts that (1) improve operational safety, suitability, and effectiveness, 2) correct deficiencies identified during operational testing and/or field operations, (3) improve reliability/maintainability of the aircraft, (4) enhance defensive systems and self-deployment capabilities, and (4) modify aircraft to common configuration. Block 20 modifications include, but are not limited to the following systems; Cabin Lighting, Color Helmet Mounted Displays, Airborne Mission Networking & Enhanced Situational Awareness, and Electronic Warfare upgrades. The USAF MFP-4 and USSOCOM MFP-11 modification budgets fund CV-22 modifications. USSOCOM MFP-11 funds Special Operations Forces (SOF) specific modifications, and USAF MFP-4 funds modifications that are common with other USAF platforms and/or with the joint V-22 program. This budget line item also includes funds to upgrade CV-22 support equipment, training equipment, and weapon system software with changes driven by aircraft Engineering Change Proposals (ECPs).

Volume 1 - 75

Exhibit P-3a, Individual Modification: FY 2018 United States Special Operations Command **Date: May 2017** Appropriation / Budget Activity / Budget Sub Activity: P-1 Line Item Number / Title: **Modification Number / Title:** 0300D / 02 / 1 1000CV2200 / CV-22 MODIFICATION 1 / CV-22 Block 20 Upgrades ID Code (A=Service Ready, B=Not Service Ready): MDAP/MAIS Code: Related RDT&E PEs: 1160403BB Models of Systems Affected: CV-22 **Modification Type:** Added Capability FY 2018 FY 2018 FY 2018 То **Prior Years** FY 2016 FY 2017 oco FY 2019 FY 2020 FY 2021 FY 2022 Base Total Complete Total Qtv (Each) I **Financial Plan** Total Cost (\$ M) | Total Cost (\$ Total Cost (\$ M) | Total Cost (\$ M) Total Cost (\$ M) Total Cost (\$ M) Total Cost (\$ M) **Procurement** Modification Item 1 of 7: Suite of Integrated Radio Frequency Countermeasures (SIRFC) Radome and LRU-2B improvements A Kits Recurring Suite of Integrated Radio Countermeasures Installs 39 / 26.949 - 1 -- 1 -- 1 -39 / 26.949 - / -- / -- / -- / -- / -- / -- / -- / -- / -- / -- / -Subtotal: Recurring Subtotal: Suite of Integrated Radio Frequency - /26.949 - / -- / -- / -- / -- / -- / -- / -- / -- / -- / -- / -Countermeasures (SIRFC) Radome and LRU-2B improvements Modification Item 2 of 7: AFT Cabin Lighting A Kits Recurring AFT Cabin Installs 42 / 0.835 - 1 -- 1 -- 1 -- 1 -- 1 -- 1 -- 1 -- 1 -- 1 -- 1 -- 1 -Subtotal: Recurring 42 / 0.835 - / -- / -- / -- / -- / -- / -- / -- / -- / -- / -- / -Subtotal: AFT Cabin Lighting - /0.835 - / -- / -- / -- / -- / -- / -- / -- / -- / -- / -- / -Modification Item 3 of 7: Color Helmet Mounted Display A Kits Recurring Color Helmet Mounted Display 24 / 7.658 - 1 -8 / 2.664 8 / 1.149 - 1 -8 / 1.149 - 1 -- 1 -- 1 -- 1 -- 1 -- 1 -- / -- / -- / -24 / 7.658 8/2.664 8/1.149 8/1.149 - / -- / -- / -- / -- / -Subtotal: Recurring 24 / 7.658 - / -8/2.664 8/1.149 - / -8/1.149 - / -- / -- / -- / -- / -- / -Subtotal: Color Helmet Mounted Display Modification Item 4 of 7: Cottonmouth Antenna A Kits Recurring - 1 -- 1 -- 1 -- 1 -Cottonmouth Antenna - 1 -- 1 -51 / 0.500 - 1 -- 1 -- 1 -- 1 -- 1 -- / -- / -51 / 0.500 - / -- / -- / -- / -- / -- / -- / -- / -- / -Subtotal: Recurring - / -- / -Subtotal: Cottonmouth Antenna - / -- / -51 / 0.500 - / -- / -- / -- / -- / -- / -- / -Modification Item 5 of 7: SIRFC Correction of Deficiencies

LI 1000CV2200 - CV-22 MODIFICATION
United States Special Operations Command

A Kits

UNCLASSIFIED
Page 12 of 21

P-1 Line #55

Exhibit P-3a, Individual Modification: FY 2018 United States Special Operations Command

Date: May 2017

Appropriation / Budget Activity / Budget Sub Activity:

P-1 Line Item Number / Title:

0300D / 02 / 1

1000CV2200 / CV-22 MODIFICATION

Modification Number / Title: 1 / CV-22 Block 20 Upgrades

ID Code (A=Service Ready, B=Not Service Ready):

MDAP/MAIS Code:

M 11 60 1 Aff 1 1 0 1 0 0		3.4 11.61	·	A 1 1 1 4	2 1 1111				05.05.4	40040000		
Models of Systems Affected: CV-22		Modifi	ication Typ	e: Added (Capability		Re	lated RDT	&E PEs: 1	160403BB		
	Prior Years	FY 2016	FY 2017	FY 2018 Base	FY 2018 OCO	FY 2018 Total	FY 2019	FY 2020	FY 2021	FY 2022	To Complete	Total
Financial Plan	Qty (Each) I Total Cost (\$ M)	Qty (Each) Total Cost (\$										
Recurring												
SIRFC Correction of Deficiencies	- 1 -	- 1 -	10 / 7.309	41 / 28.113	- 1 -	41 / 28.113	- 1 -	- 1 -	- 1 -	- 1 -	- 1 -	- 1
Subtotal: Recurring	- / -	- / -	10 / 7.309	41 / 28.113	- / -	41 / 28.113	- / -	- / -	- / -	- / -	- / -	- /
Subtotal: SIRFC Correction of Deficiencies	- / -	- / -	10 / 7.309	41 / 28.113	- / -	41 / 28.113	- / -	- / -	- / -	- / -	- / -	- /
Modification Item 6 of 7: GPS Improvements			'									
A Kits												
Recurring												
GPS Improvements	- 1 -	- 1 -	- /2.000	- 1 -	- 1 -	- 1 -	- 1 -	- 1 -	- 1 -	- 1 -	- 1 -	- 1
Subtotal: Recurring	- / -	- / -	- /2.000	- / -	- / -	- / -	- / -	- / -	- / -	- / -	- / -	- /
Subtotal: GPS Improvements	- / -	- / -	- /2.000	- / -	- / -	- / -	- / -	- / -	- / -	- / -	- / -	- /
Modification Item 7 of 7: Prior Year Funding			•					1	1	1		
A Kits												
Recurring												
Prior Year Funding	194 / 37.892	- 1 -	- 1 -	- 1 -	- 1 -	- 1 -	- 1 -	- 1 -	- 1 -	- 1 -	- 1 -	- 1
Subtotal: Recurring	194 / 37.892	- / -	- / -	- / -	- / -	- / -	- / -	- / -	- / -	- / -	- / -	- /
Subtotal: Prior Year Funding	- /37.892	- / -	- / -	- / -	- / -	- / -	- / -	- / -	- / -	- / -	- / -	- /
Subtotal: Procurement, All Modification Items	- /73.334	- / -	- /12.473	- /29.262	- / -	- /29.262	- / -	- / -	- / -	- / -	- / -	- /
Support (All Modification Items)			·					·	·	·		
ECP Nonrecurring Engineering	- / 19.732	- /7.215	- 1 -	- 1 -	- 1 -	- 1 -	- 1 -	- 1 -	- 1 -	- 1 -	- 1 -	- 1
Data	- /0.006	- 1 -	- 1 -	- 1 -	- 1 -	- 1 -	- 1 -	- 1 -	- 1 -	- 1 -	- 1 -	- 1
Training Equipment	- /6.322	- / 0.436	- 1 -	- /1.200	- 1 -	- /1.200	- 1 -	- 1 -	- 1 -	- 1 -	- 1 -	- 1
Support Equipment	- /3.410	- 1 -	- 1 -	- /1.202	- 1 -	- /1.202	- 1 -	- / -	- / -	- 1 -	- / -	- 1
Technical Support	- / 0.252	- / 1.800	- /1.638	- / 1.873	- 1 -	- /1.873	- 1 -	- 1 -	- 1 -	- 1 -	- 1 -	- 1
Flight Test	- / 0.135	- 1 -	- / 0.198	- / 0.500	- 1 -	- / 0.500	- 1 -	- 1 -	- 1 -	- 1 -	- 1 -	- 1
Subtotal: Support	- /29.857	- /9.451	- /1.836	- /4.775	- / -	- /4.775	- / -	- / -	- / -	- / -	- / -	- /
Installation												
Modification Item 1 of 7: Suite of Integrated Radio Frequency Countermeasures (SIRFC) Radome and LRU-2B improvements	23 / 1.955	6 / 0.677	10 / 0.850	- / -	- 1 -	- 1 -	- / -	- 1 -	- / -	- 1 -	- 1 -	- 1
Modification Item 2 of 7: AFT Cabin Lighting	38 / 0.575	- 1 -	4 ⁽¹⁾ / 0.110	- 1 -	- / -	- 1 -	- 1 -	- 1 -	- 1 -	- 1 -	- 1 -	- 1
Modification Item 3 of 7: Color Helmet Mounted Display	8 / 0.480	- 1 -	8 / 0.452	8 / 0.480	- 1 -	8 / 0.480	- 1 -	- 1 -	- 1 -	- 1 -	- 1 -	- 1
Modification Item 7 of 7: Prior Year Funding	92 / 2.292	- 1 -	- 1 -	- 1 -	- 1 -	- 1 -	- 1 -	- 1 -	- 1 -	- 1 -	- 1 -	- 1

Exhibit P-3a, Individual Modification: FY 2018 United States	Special Operations Command	Date: May 2017
Appropriation / Budget Activity / Budget Sub Activity: 0300D / 02 / 1	P-1 Line Item Number / Title: 1000CV2200 / CV-22 MODIFICATION	Modification Number / Title: 1 / CV-22 Block 20 Upgrades

ID Code (A=Service Ready, B=Not Service Ready):					MD	AP/MAIS Co	ode:					
Models of Systems Affected: CV-22		Modifi	cation Typ	oe: Added	Capability		Re	lated RDT	&E PEs : 1	160403BB		
	Prior Years	FY 2016	FY 2017	FY 2018 Base	FY 2018 OCO	FY 2018 Total	FY 2019	FY 2020	FY 2021	FY 2022	To Complete	Total
Financial Plan	Qty (Each) I Total Cost (\$ M)											
Subtotal: Installation	- /5.302	- /0.677	- /1.412	- /0.480	- / -	- /0.480	- / -	- / -	- / -	- / -	- / -	- / -
Total												
Total Cost (Procurement + Support + Installation)	108.493	10.128	15.721	34.517	-	34.517	-	-	-	-	-	-

Exhibit P-3a, Individual Modification: FY 2018 United States Special Operations Command

Date: May 2017

Appropriation / Budget Activity / Budget Sub Activity:
0300D / 02 / 1

P-1 Line Item Number / Title:
1000CV2200 / CV-22 MODIFICATION

Modification Number / Title:
1 / CV-22 Block 20 Upgrades

ID Code (A=Service Ready, B=Not Service Ready):

Modification Item 1 of 7: Suite of Integrated Radio Frequency Countermeasures (SIRFC) Radome and LRU-2B improvements

Manufacturer Information

Manufacturer Name: Bell-BoeingManufacturer Location: Amarillo TXAdministrative Leadtime (in Months): 7Production Leadtime (in Months): 13

/ tarriii iloti ati 10 20aatii ilo (/				· · · · · · · · · · · · · · · · · · ·	16111116/1 16		
Dates	FY 2016	FY 2017	FY 2018	FY 2019	FY 2020	FY 2021	FY 2022
Contract Dates	Nov 2016						
Delivery Dates			Dec 2017				

Installation Information

Method of Implementation: Contractor

memera en imprementation contraction	5.											
	Prior Years	FY 2016	FY 2017	FY 2018 Base	FY 2018 OCO	FY 2018 Total	FY 2019	FY 2020	FY 2021	FY 2022	To Complete	Total
Installation Cost	Qty (Each) I Total Cost (\$ M)											
Prior Years	23 / 1.955	6 / 0.677	10 / 0.850	- 1 -	- / -	- 1 -	- 1 -	- 1 -	- 1 -	- 1 -	- 1 -	- 1 -
FY 2016	- 1 -	- 1 -	- 1 -	- 1 -	- 1 -	- 1 -	- 1 -	- 1 -	- 1 -	- 1 -	- 1 -	- 1 -
FY 2017	- 1 -	- 1 -	- 1 -	- 1 -	- 1 -	- 1 -	- 1 -	- 1 -	- 1 -	- 1 -	- 1 -	- 1 -
FY 2018	- 1 -	- 1 -	- 1 -	- 1 -	- 1 -	- 1 -	- 1 -	- 1 -	- 1 -	- 1 -	- 1 -	- 1 -
FY 2019	- 1 -	- 1 -	- 1 -	- 1 -	- 1 -	- 1 -	- 1 -	- 1 -	- 1 -	- 1 -	- 1 -	- 1 -
FY 2020	- 1 -	- 1 -	- 1 -	- 1 -	- 1 -	- 1 -	- 1 -	- 1 -	- 1 -	- 1 -	- 1 -	- 1 -
FY 2021	- 1 -	- 1 -	- 1 -	- 1 -	- 1 -	- 1 -	- 1 -	- 1 -	- 1 -	- 1 -	- 1 -	- 1 -
FY 2022	- 1 -	- 1 -	- 1 -	- 1 -	- 1 -	- 1 -	- 1 -	- 1 -	- 1 -	- 1 -	- 1 -	- 1 -
To Complete	- 1 -	- 1 -	- 1 -	- 1 -	- 1 -	- 1 -	- 1 -	- 1 -	- 1 -	- 1 -	- 1 -	- 1 -
Total	23 / 1.955	6 / 0.677	10 / 0.850	- 1 -	- 1 -	- 1 -	- 1 -	- 1 -	- 1 -	- 1 -	- 1 -	- 1 -

Installation Schedule

			FY 2	2016			FY 2	2017			FY 2	2018			FY 2	2019			FY 2	2020			FY 2	2021			FY 2	2022			
	PYS	Q1	Q2	Q3	Q4	тс	Tot																								
In	23	-	-	-	-	-	1	2	1	2	3	2	3	2	-	-	-	-	-	-	-	-	-	-	-	-	-	-	-	-	39
Out	23	-	-	-	-	-	-	1	2	1	2	3	2	3	2	-	-	-	-	-	-	-	-	-	-	-	-	-	-	-	39

Exhibit P-3a, Individual Modification: FY 2018 United States Special Operations Command

Appropriation / Budget Activity / Budget Sub Activity:

0300D / 02 / 1

Description:

1000CV2200 / CV-22 MODIFICATION

Description:

1000CV2200 / CV-22 MODIFICATION

Description:

1000CV2200 / CV-22 MODIFICATION

MDAP/MAIS Code:

Modification Item 2 of 7: AFT Cabin Lighting

Manufacturer Information

Manufacturer Name: Bell-Boeing

Administrative Leadtime (in Months): 1

Manufacturer Location: Amarillo TX

Production Leadtime (in Months): 6

Dates	FY 2016	FY 2017	FY 2018	FY 2019	FY 2020	FY 2021	FY 2022
Contract Dates		Nov 2016					
Delivery Dates		May 2017					

Installation Information

Method of Implementation: Contractor

motriod of impromontation contract	,,											
	Prior Years	FY 2016	FY 2017	FY 2018 Base	FY 2018 OCO	FY 2018 Total	FY 2019	FY 2020	FY 2021	FY 2022	To Complete	Total
Installation Cost	Qty (Each) I Total Cost (\$ M)											
Prior Years	38 / 0.575	- 1 -	- 1 -	- 1 -	- / -	- 1 -	- 1 -	- 1 -	- 1 -	- 1 -	- 1 -	- / -
FY 2016	- 1 -	- 1 -	- 1 -	- 1 -	- 1 -	- 1 -	- 1 -	- 1 -	- 1 -	- 1 -	- 1 -	- 1 -
FY 2017	- 1 -	- 1 -	4 / 0.110	- 1 -	- 1 -	- 1 -	- 1 -	- 1 -	- 1 -	- 1 -	- 1 -	- 1 -
FY 2018	- 1 -	- 1 -	- 1 -	- 1 -	- 1 -	- 1 -	- 1 -	- 1 -	- 1 -	- 1 -	- 1 -	- 1 -
FY 2019	- 1 -	- 1 -	- 1 -	- 1 -	- 1 -	- 1 -	- 1 -	- 1 -	- 1 -	- 1 -	- 1 -	- 1 -
FY 2020	- 1 -	- 1 -	- 1 -	- 1 -	- 1 -	- 1 -	- 1 -	- 1 -	- 1 -	- 1 -	- 1 -	- 1 -
FY 2021	- 1 -	- 1 -	- 1 -	- 1 -	- 1 -	- 1 -	- 1 -	- 1 -	- 1 -	- 1 -	- 1 -	- 1 -
FY 2022	- 1 -	- 1 -	- 1 -	- 1 -	- 1 -	- 1 -	- 1 -	- 1 -	- 1 -	- 1 -	- 1 -	- 1 -
To Complete	- 1 -	- 1 -	- 1 -	- 1 -	- 1 -	- 1 -	- 1 -	- 1 -	- 1 -	- 1 -	- 1 -	- 1 -
Total	38 / 0.575	- 1 -	4 / 0.110	- 1 -	- 1 -	- 1 -	- 1 -	- 1 -	- 1 -	- 1 -	- 1 -	- 1 -

Installation Schedule

			FY 2	2016			FY 2	2017			FY 2	2018			FY 2	2019	_		FY 2	2020	_		FY 2	2021			FY 2	2022	_		
	PYS	Q1	Q2	Q3	Q4	TC	Tot																								
In	38	-	-	-	-	-	-	2	2	-	-	-	-	-	-	-	-	-	-	-	-	-	-	-	-	-	-	-	-	-	42
Out	38	-	-	-	-	-	-	-	2	2	-	-	-	-	-	-	-	-	-	-	-	-	-	-	-	-	-	-	-	-	42

Exhibit P-3a, Individual Modification: FY 2018 United States Special Operations CommandDate: May 2017Appropriation / Budget Activity / Budget Sub Activity:P-1 Line Item Number / Title:
1000CV2200 / CV-22 MODIFICATIONModification Number / Title:
1 / CV-22 Block 20 Upgrades

ID Code (A=Service Ready, B=Not Service Ready):

MDAP/MAIS Code:

Modification Item 3 of 7: Color Helmet Mounted Display

Manufacturer Information

Manufacturer Name: Bell-Boeing	Manufacturer Location: Amarillo TX
Administrative Leadtime (in Months): 1	Production Leadtime (in Months): 7

1				1	The state of the s		
Dates	FY 2016	FY 2017	FY 2018	FY 2019	FY 2020	FY 2021	FY 2022
Contract Dates		Nov 2016	Nov 2017				
Delivery Dates		Jun 2017	Jun 2018				

Installation Information

Method of Implementation: Contractor

mountain or majoremonitation or made												
	Prior Years	FY 2016	FY 2017	FY 2018 Base	FY 2018 OCO	FY 2018 Total	FY 2019	FY 2020	FY 2021	FY 2022	To Complete	Total
Installation Cost	Qty (Each) I Total Cost (\$ M)											
Prior Years	8 / 0.480	- 1 -	- / -	- 1 -	- / -	- 1 -	- / -	- 1 -	- 1 -	- 1 -	- 1 -	- 1 -
FY 2016	- 1 -	- 1 -	- 1 -	- 1 -	- 1 -	- 1 -	- 1 -	- 1 -	- 1 -	- 1 -	- 1 -	- 1 -
FY 2017	- 1 -	- 1 -	8 / 0.452	- 1 -	- 1 -	- 1 -	- 1 -	- 1 -	- 1 -	- 1 -	- 1 -	- 1 -
FY 2018	- 1 -	- 1 -	- 1 -	8 / 0.480	- 1 -	8 / 0.480	- 1 -	- 1 -	- 1 -	- 1 -	- 1 -	- 1 -
FY 2019	- 1 -	- 1 -	- 1 -	- 1 -	- 1 -	- 1 -	- 1 -	- 1 -	- 1 -	- 1 -	- 1 -	- 1 -
FY 2020	- 1 -	- 1 -	- 1 -	- 1 -	- 1 -	- 1 -	- 1 -	- 1 -	- 1 -	- 1 -	- 1 -	- 1 -
FY 2021	- 1 -	- 1 -	- 1 -	- 1 -	- 1 -	- 1 -	- 1 -	- 1 -	- 1 -	- 1 -	- 1 -	- 1 -
FY 2022	- 1 -	- 1 -	- / -	- 1 -	- 1 -	- 1 -	- 1 -	- 1 -	- 1 -	- 1 -	- 1 -	- 1 -
To Complete	- 1 -	- 1 -	- 1 -	- 1 -	- 1 -	- 1 -	- 1 -	- 1 -	- 1 -	- 1 -	- 1 -	- 1 -
Total	8 / 0.480	- 1 -	8 / 0.452	8 / 0.480	- 1 -	8 / 0.480	- 1 -	- 1 -	- 1 -	- 1 -	- 1 -	- 1 -

Installation Schedule

			FY 2	2016			FY 2	2017			FY 2	2018			FY 2	2019			FY 2	2020			FY 2	2021			FY 2	2022	_		
	PYS	Q1	Q2	Q3	Q4	тс	Tot																								
In	8	-	-	-	-	-	-	4	4	2	2	2	2	2	2	2	2	2	2	2	2	2	2	2	2	-	-	-	-	-	48
Out	8	-	-	-	-	-	-	-	4	4	2	2	2	2	2	2	2	2	2	2	2	2	2	2	2	2	-	-	-	-	48

			UNC	LASSIFIED			
Exhibit P-3a, Individ	dual Modification: F	Y 2018 United Stat	tes Special Operation	s Command		Date: May 2017	
Appropriation / Bud 0300D / 02 / 1	dget Activity / Budg	et Sub Activity:	P-1 Line Item Nu 1000CV2200 / CV	mber / Title: /-22 MODIFICATION		Modification Numb	
ID Code (A=Service Ready, E	B=Not Service Ready):			MDAP/MAIS Co	ode:	1	
Modification Item 4 of 7:	: Cottonmouth Antenna						
Manufacturer Information	on						
Manufacturer Name: Rayt	theon			Manufacturer Location: Mo	Kinney, TX		
Administrative Leadtime ((in Months): 5			Production Leadtime (in M	lonths): 12		
Dates	FY 2016	FY 2017	FY 2018	FY 2019	FY 2020	FY 2021	FY 2022
Contract Dates		Mar 2017					
Delivery Dates		Mar 2018					
Installation Information							
Method of Implementation	on (Organia): Organizatio	on (O Loval)			Installation	Quantitu 61	

Evhihit D_3a Indiv	ridual Modification: F	V 2018 United Stat	es Special Operations	Command		Date : May 2017	
							/ T :41
Appropriation / Bt 0300D / 02 / 1	udget Activity / Budge	et Sub Activity:	P-1 Line Item Nu	mber / Title: /-22 MODIFICATION		Modification Numb 1 / CV-22 Block 20 U	
D Code (A=Service Ready	D.W. (0 D)		10000 72200 7 0 7	MDAP/MAIS Co	odo:	17 GV-22 Block 20 G	pgrades
	7: SIRFC Correction of Defi	-::-		WIDAP/WAIS CO	oue:		
Manufacturer Informat		ciencies					
				Manufast was Lasstian Cl	Effer N. I.		
Manufacturer Name: Ha				Manufacturer Location: CI			
Administrative Leadtime Dates	FY 2016	FY 2017	FY 2018	Production Leadtime (in M	FY 2020	FY 2021	FY 2022
Contract Dates	F1 2010	Dec 2016	Dec 2017	F1 2019	F1 2020	F1 2021	F1 2022
Delivery Dates		Aug 2018	Aug 2019				
					l.		I.
	tion (Organic): Organizatio	(0 _0.0,			Installation	addinity. 01	
	non (Organic). Organizatio				instantion	guanny. 01	
	tion (Organic). Organizatio				instantion	eduniny. 01	
	tion (Organic). Organizatio				instantion	eduniny. O1	
	tion (Organic). Organizatio				instantation	guanny. OT	
	tion (Organic). Organizatio				instantion	eduniny. O1	
	tion (Organic). Organizatio				instantation	guanny. or	
	tion (Organic). Organizatio				instantion	eduminy. OT	
	tion (Organic). Organizatio				instantion	edumny. OT	
	tion (Organic). Organization				instantation	guanny. O1	
	tion (Organic). Organization				instantion		
	tion (Organic). Organization				instantation		

			UNCL	.ASSIFIED			
xhibit P-3a, Indivi	dual Modification: F	Y 2018 United Stat	es Special Operations	Command		Date: May 2017	
appropriation / Bud 300D / 02 / 1	lget Activity / Budge	et Sub Activity:	P-1 Line Item Nu 1000CV2200 / CV	mber / Title: '-22 MODIFICATION		Modification Number 1 / CV-22 Block 20 U	
Code (A=Service Ready, E	B=Not Service Ready):		'	MDAP/MAIS Co	ode:	1	
lodification Item 6 of 7:	GPS Improvements						
anufacturer Informatio	n						
anufacturer Name: TBD				Manufacturer Location: TE	BD		
dministrative Leadtime (in Months):			Production Leadtime (in M	fonths):		
Dates	FY 2016	FY 2017	FY 2018	FY 2019	FY 2020	FY 2021	FY 2022
ontract Dates		Jul 2017					
elivery Dates		Jun 2018					
stallation Information							
41	on (Organic): Organizatio	. (0.11)			Installation	2	

Exhibit P-3a, Individual Modification: FY 2018 United States Special Operations Command **Date:** May 2017 Appropriation / Budget Activity / Budget Sub Activity: P-1 Line Item Number / Title: Modification Number / Title: 0300D / 02 / 1 1000CV2200 / CV-22 MODIFICATION 1 / CV-22 Block 20 Upgrades MDAP/MAIS Code: ID Code (A=Service Ready, B=Not Service Ready): Modification Item 7 of 7: Prior Year Funding Manufacturer Information Manufacturer Name: Various Manufacturer Location: Various Administrative Leadtime (in Months): Production Leadtime (in Months): **Dates** FY 2016 FY 2017 FY 2018 FY 2019 FY 2020 FY 2021 FY 2022 Contract Dates

Installation Information

Delivery Dates

Method of Implementation: Contractor

motriod of impromontations contract	31											
	Prior Years	FY 2016	FY 2017	FY 2018 Base	FY 2018 OCO	FY 2018 Total	FY 2019	FY 2020	FY 2021	FY 2022	To Complete	Total
Installation Cost	Qty (Each) I Total Cost (\$ M)											
Prior Years	92 / 2.292	- 1 -	- 1 -	- 1 -	- 1 -	- 1 -	- / -	- 1 -	- 1 -	- 1 -	- 1 -	- 1 -
FY 2016	- 1 -	- 1 -	- 1 -	- 1 -	- 1 -	- 1 -	- 1 -	- 1 -	- 1 -	- 1 -	- 1 -	- 1 -
FY 2017	- 1 -	- 1 -	- 1 -	- 1 -	- 1 -	- 1 -	- 1 -	- 1 -	- 1 -	- 1 -	- 1 -	- 1 -
FY 2018	- 1 -	- 1 -	- 1 -	- 1 -	- 1 -	- 1 -	- 1 -	- 1 -	- 1 -	- 1 -	- 1 -	- 1 -
FY 2019	- 1 -	- 1 -	- 1 -	- 1 -	- 1 -	- 1 -	- 1 -	- 1 -	- 1 -	- 1 -	- 1 -	- 1 -
FY 2020	- 1 -	- 1 -	- 1 -	- 1 -	- 1 -	- 1 -	- 1 -	- 1 -	- 1 -	- 1 -	- 1 -	- 1 -
FY 2021	- 1 -	- 1 -	- 1 -	- 1 -	- 1 -	- 1 -	- 1 -	- 1 -	- 1 -	- 1 -	- 1 -	- 1 -
FY 2022	- 1 -	- 1 -	- 1 -	- 1 -	- 1 -	- 1 -	- 1 -	- 1 -	- 1 -	- 1 -	- 1 -	- 1 -
To Complete	- 1 -	- 1 -	- 1 -	- 1 -	- 1 -	- 1 -	- 1 -	- 1 -	- 1 -	- 1 -	- 1 -	- 1 -
Total	92 / 2.292	- 1 -	- 1 -	- 1 -	- 1 -	- 1 -	- 1 -	- 1 -	- 1 -	- 1 -	- 1 -	- 1 -

Installation Schedule

			FY 2	2016			FY 2	2017			FY 2	2018			FY 2	2019	-		FY 2	2020			FY 2	2021			FY 2	2022			
	PYS	Q1	Q2	Q3	Q4	TC	Tot																								
In	92	-	-	-	-	-	-	-	-	-	-	-	-	-	-	-	-	-	-	-	-	-	-	-	-	-	-	-	-	-	92
Out	92	-	-	-	-	-	-	-	-	-	-	-	-	-	-	-	-	-	-	-	-	-	-	-	-	-	-	-	-	-	92

Footnotes:

⁽¹⁾ Final four installs for AFT Cabin Lighting delayed due to a modification to the installation brackets



Exhibit P-40, Budget Line Item Justification: FY 2018 United States Special Operations Command

Date: May 2017

Appropriation / Budget Activity / Budget Sub Activity:

P-1 Line Item Number / Title:

0300D: Procurement, Defense-Wide / BA 02: Special Operations Command / BSA

1108MQ1 / MQ-1 UNMANNED AERIAL VEHICLE

1: Aviation Programs

Program Elements for Code B Items: N/A Other Related Program Elements: 0305219BB

ID Code (A=Service Ready, B=Not Service Ready):
Line Item MDAP/MAIS Code: 0000

	Prior			FY 2018	FY 2018	FY 2018					То	
Resource Summary	Years	FY 2016	FY 2017	Base	oco	Total	FY 2019	FY 2020	FY 2021	FY 2022	Complete	Total
Procurement Quantity (Units in Each)	-	-	-	-	-	-	-	-	-	-	-	-
Gross/Weapon System Cost (\$ in Millions)	62.125	1.934	-	-	-	-	-	-	-	-	-	64.059
Less PY Advance Procurement (\$ in Millions)	-	-	-	-	-	-	-	-	-	-	-	-
Net Procurement (P-1) (\$ in Millions)	62.125	1.934	-	-	-	-	-	-	-	-	-	64.059
Plus CY Advance Procurement (\$ in Millions)	-	-	-	-	-	-	-	-	-	-	-	-
Total Obligation Authority (\$ in Millions)	62.125	1.934	-	-	-	-	-	-	-	-	-	64.059
(The followin	g Resource Sum	mary rows are fo	r informational p	urposes only. Ti	ne corresponding	g budget request	s are documente	ed elsewhere.)	1			
Initial Spares (\$ in Millions)	-	-	-	-	-	-	-	-	-	-	-	-
Flyaway Unit Cost (\$ in Millions)	-	-	-	-	-	-	-	-	-	-	-	-
Gross/Weapon System Unit Cost (\$ in Millions)	-	-	-	-	-	-	-	-	-	-	-	-

Description:

NOTE: Beginning in FY2017 this line item was consolidated into SOCOM line item Unmanned ISR.

This P1 line item is part of the Military Intelligence Program. The MQ-1 Unmanned Aerial Vehicle (UAV) line item funds the acquisition and support of Special Operations Forces (SOF)-unique mission kits, mission payloads, weaponization, and modifications on MQ-1 UAVs, ground control stations, and training systems as part of the Medium Altitude Long Endurance Tactical Program. USSOCOM is designated as the DOD lead for planning, synchronizing, and as directed, executing operations against terrorist networks. As the combatant command executing these operations, USSOCOM requires the capability to find, fix, finish, exploit, and analyze time-sensitive high-value targets. These targets can often only be identified with patient collection of information and require rapid, decisive action during the short periods in which they present themselves. This line item addresses the primary areas of Intelligence, Surveillance, Reconnaissance, Target Acquisition, and Strike.



Exhibit P-40, Budget Line Item Justification: FY 2018 United States Special Operations Command

Date: May 2017

Appropriation / Budget Activity / Budget Sub Activity:

0300D: Procurement, Defense-Wide / BA 02: Special Operations Command / BSA

1108MQ9 / MQ-9 UNMANNED AERIAL VEHICLE

P-1 Line Item Number / Title:

1: Aviation Programs

Program Elements for Code B Items: N/A

Other Related Program Elements: 1105219BB

Line Item MDAP/MAIS Code: N/A

ID Code (A=Service Ready, B=Not Service Ready):

	Prior			FY 2018	FY 2018	FY 2018					То	
Resource Summary	Years	FY 2016	FY 2017	Base	oco	Total	FY 2019	FY 2020	FY 2021	FY 2022	Complete	Total
Procurement Quantity (Units in Each)	-	-	-	-	-	-	-	-	-	-	-	-
Gross/Weapon System Cost (\$ in Millions)	134.508	17.226	54.033	21.660	19.780	41.440	24.835	5.411	5.519	5.629	Continuing	Continuing
Less PY Advance Procurement (\$ in Millions)	-	-	-	-	-	-	-	-	-	-	-	-
Net Procurement (P-1) (\$ in Millions)	134.508	17.226	54.033	21.660	19.780	41.440	24.835	5.411	5.519	5.629	Continuing	Continuing
Plus CY Advance Procurement (\$ in Millions)	-	-	-	-	-	-	-	-	-	-	-	-
Total Obligation Authority (\$ in Millions)	134.508	17.226	54.033	21.660	19.780	41.440	24.835	5.411	5.519	5.629	Continuing	Continuing
(The following	Resource Sumi	mary rows are fo	r informational p	ourposes only. Th	ne corresponding	budget request	s are documente	d elsewhere.)				
Initial Spares (\$ in Millions)	-	-	-	-	-	-	-	-	-	-	-	-
Flyaway Unit Cost (\$ in Millions)	-	-	-	-	-	-	-	-	-	-	-	-
Gross/Weapon System Unit Cost (\$ in Millions)	-	-	-	-	-	-	-	-	-	-	-	-

Description:

The MQ-9 Unmanned Aerial Vehicle (UAV) line item funds the acquisition of Special Operations Forces (SOF)-unique mission kits, mission payloads, weaponization, modifications, and production support for MQ-9 UAVs and ground control stations, and training systems as part of the Medium Altitude Long Endurance Tactical program. USSOCOM is designated as the DoD lead for planning, synchronizing, and as directed, executing operations against terrorist networks. As the combatant command executing these operations, USSOCOM requires the capability to find, fix, finish, exploit, and analyze time-sensitive highvalue targets. These targets can often only be identified with patient collection of information and require rapid, decisive action during the short periods in which they present themselves. This line item addresses the primary areas of Intelligence, Surveillance, Reconnaissance, Target Acquisition, and Strike. This program received a congressional add in FY 2016.

Exhibit P-40, Budget Line Item Justification: FY 2018 United States Special Operations Command

Date: May 2017

Appropriation / Budget Activity / Budget Sub Activity:

0300D: Procurement, Defense-Wide / BA 02: Special Operations Command / BSA

1108MQ9 / MQ-9 UNMANNED AERIAL VEHICLE

P-1 Line Item Number / Title:

1: Aviation Programs

ID Code (A=Service Ready, B=Not Service Ready):

Program Elements for Code B Items: N/A

Other Related Program Elements: 1105219BB

Line Item MDAP/MAIS Code: N/A

	Exhibits Schedule				Prior Years	FY 2016	FY 2017	FY 2018 Base	FY 2018 OCO	FY 2018 Total
Exhibit Type	Title*	Subexhibits	ID CD	MDAP/ MAIS Code	Quantity / Total Cost (Each) / (\$ M)					
P-5	AVIATION				- / 134.508	- / 17.226	- / 54.033	- / 21.660	- / 19.780	- /41.440
P-40	Total Gross/Weapon System Cost				- / 134.508	- / 17.226	- / 54.033	- / 21.660	- / 19.780	- / 41.440

^{*}Title represents 1) the Number / Title for Items; 2) the Number / Title [DODIC] for Ammunition; and/or 3) the Number / Title (Modification Type) for Modifications.

Note: Totals in this Exhibit P-40 set may not be exact or sum exactly due to rounding.

Justification:

FY 2018 PROGRAM JUSTIFICATION: Procures SOF-unique mission kits, mission payloads, weaponization, modifications, and production support.

FY 2018 OVERSEAS CONTINGENCY OPERATION (OCO) PROGRAM JUSTIFICATION: Procures two TONTO Pods and one Sante Fe Pod and modifications.

Exhibit P-5, Cost Analysis: FY 2018 United States Special Operations Command

Appropriation / Budget Activity / Budget Sub Activity:

0300D / 02 / 1

P-1 Line Item Number / Title:
1108MQ9 / MQ-9 UNMANNED AERIAL VEHICLE

- / AVIATION

ID Code (A=Service Ready, B=Not Service Ready):		N	DAP/MAIS Code:			
Resource Summary	Prior Years	FY 2016	FY 2017	FY 2018 Base	FY 2018 OCO	FY 2018 Total
Procurement Quantity (Units in Each)	-	-	-	-	-	-
Gross/Weapon System Cost (\$ in Millions)	134.508	17.22	54.033	21.660	19.780	41.440
Less PY Advance Procurement (\$ in Millions)	-	-	-	-	-	-
Net Procurement (P-1) (\$ in Millions)	134.508	17.22	54.033	21.660	19.780	41.440
Plus CY Advance Procurement (\$ in Millions)	-	-	-	-	-	-
Total Obligation Authority (\$ in Millions)	134.508	17.22	54.033	21.660	19.780	41.440
(The following Resource Summary rows are for informati	onal purposes only. The cori	responding budget reques	sts are documented elsewher	re.)		
Initial Spares (\$ in Millions)	-	-	_	-	-	-

Note: Subtotals or Totals in this Exhibit P-5 may not be exact or sum exactly due to rounding.

Gross/Weapon System Unit Cost (\$ in Millions)

	F	Prior Years	s		FY 2016			FY 2017		F	/ 2018 Ba	se	F	Y 2018 OC	0	F	Y 2018 Tot	al
Cost Elements	Unit Cost	Qty (Each)	Total Cost (\$ M)	Unit Cost	Qty (Each)	Total Cost (\$ M)	Unit Cost	Qty (Each)	Total Cost (\$ M)	Unit Cost	Qty (Each)	Total Cost (\$ M)	Unit Cost	Qty (Each)	Total Cost (\$ M)	Unit Cost	Qty (Each)	Total Cost (\$ M)
Hardware - MQ-9 Unmanned	Aerial Vehicle	(UAV) Cost																
Recurring Cost	_																	
Production Support	-	-	4.034	-	-	0.490	-	-	0.418	-	-	0.416	-	-	-	-	-	0.416
Mission Kits, Mission Payloads, Weaponization and Modification	-	-	40.444	-	-	9.236	-	-	10.180	-	-	21.244	-	-	-	-	-	21.244
Mission Kits, Mission Payloads, Weaponization and Modification Congressional Add	-	-	-	-	-	7.500	-	-	-	-	-	-	-	-	-	-	-	-
Mission Kits Overseas Contingency Operations (OCO) - TONTO Pods	-	-	-	-	-	-	-	-	-	-	-	-	7.000	2	14.000	7.000	2	14.000
MIssion Kits OCO - Sante Fe Pod and Modifications	-	-	-	-	-	-	-	-	-	-	-	-	5.780	1	5.780	5.780	1	5.780
PISA - Signals Intelligence Line Replaceable Unit Components (OCO)	-	-	-	-	-	-	-	-	22.230	-	-	-	-	-	-	-	-	-
Full Motion Video Camera - MTS-B Turrent (OCO)	-	-	-	-	-	-	-	-	21.205	-	-	-	-	-	-	-	-	-
Mission Kits OCO - Prior Year Funding	-	-	52.248	-	-	-	-	-	-	-	-	-	-	-	-	-	-	-

Exhibit P-5, Cost Analysis: FY 2018 United States Special Operations Command

Date: May 2017

Appropriation / Budget Activity / Budget Sub Activity: 0300D / 02 / 1

P-1 Line Item Number / Title:

1108MQ9 / MQ-9 UNMANNED AERIAL VEHICLE

Item Number / Title [DODIC]:
- / AVIATION

ID Code (A=Service Ready, B=Not Service Ready):

MDAP/MAIS Code:

Note: Subtotals or Totals in this Exhibit P-5 may not be exact or sum exactly due to rounding.

	F	Prior Years	5		FY 2016			FY 2017		FY	′ 2018 Ba	se	F١	/ 2018 OC	0	FY	2018 Tot	.al
Cost Elements	Unit Cost	Qty (Each)	Total Cost (\$ M)	Unit Cost	Qty (Each)	Total Cost (\$ M)	Unit Cost	Qty (Each)	Total Cost (\$ M)									
Subtotal: Recurring Cost	-	-	96.726	-	-	17.226	-	-	54.033	-	-	21.660	-	-	19.780	-	-	41.440
Non Recurring Cost			•						•						,			
Prior Year Funding	-	-	37.782	-	-	-	-	-	-	-	-	-	-	-	-	-	-	-
Subtotal: Non Recurring Cost	-	-	37.782	-	-	-	-	-	-	-	-	-	-	-	-	-	-	-
Subtotal: Hardware - MQ-9 Unmanned Aerial Vehicle (UAV) Cost	-	-	134.508	-	-	17.226	-	-	54.033	-	-	21.660	-	-	19.780	-	-	41.440
Gross/Weapon System Cost	-	-	134.508	-	-	17.226	-	-	54.033	-	-	21.660	-	-	19.780	-	-	41.440

Remarks:

Quantities and unit costs vary based on mission requirements established by the operational community within the year of execution.

Exhibit P-40, Budget Line Item Justification: FY 2018 United States Special Operations Command

Date: May 2017

Appropriation / Budget Activity / Budget Sub Activity:

P-1 Line Item Number / Title:

0300D: Procurement, Defense-Wide / BA 02: Special Operations Command / BSA

1108STU / SMALL TACTICAL UNMANNED AERIAL SYSTEMS

1: Aviation Programs

Program Elements for Code B Items: N/A

Other Related Program Elements: 0304210BB

Line Item MDAP/MAIS Code: 0000

ID Code (A=Service Ready, B=Not Service Ready):

	Prior			FY 2018	FY 2018	FY 2018					То	
Resource Summary	Years	FY 2016	FY 2017	Base	oco	Total	FY 2019	FY 2020	FY 2021	FY 2022	Complete	Total
Procurement Quantity (Units in Each)	-	-	-	-	-	-	-	-	-	-	-	-
Gross/Weapon System Cost (\$ in Millions)	46.234	1.392	-	-	-	-	-	-	-	-	-	47.626
Less PY Advance Procurement (\$ in Millions)	-	-	-	-	-	-	-	-	-	-	-	-
Net Procurement (P-1) (\$ in Millions)	46.234	1.392	-	-	-	-	-	-	-	-	-	47.626
Plus CY Advance Procurement (\$ in Millions)	-	-	-	-	-	-	-	-	-	-	-	-
Total Obligation Authority (\$ in Millions)	46.234	1.392	-	-	-	-	-	-	-	-	-	47.626
(The following	Resource Sumi	mary rows are fo	or informational p	ourposes only. Th	ne corresponding	g budget request	s are documente	ed elsewhere.)	!			
Initial Spares (\$ in Millions)	1.803	0.160	-	-	-	-	-	-	-	-	-	1.963
Flyaway Unit Cost (\$ in Millions)	-	-	-	-	-	-	-	-	-	-	-	-
Gross/Weapon System Unit Cost (\$ in Millions)	-	-	-	-	-	-	-	-	-	-	-	-

Description:

NOTE: Beginning in FY2017 this line item was consolidated into SOCOM line item Unmanned ISR.

This P-1 Line Item is part of the Military Intelligence Program. The Small Tactical Unmanned Aerial Systems (UAS) line item procures various expendable UAS and related sensor payloads for intelligence, surveillance, and reconnaissance, which allows for remotely controlled system emplacement and data exfiltration.



Exhibit P-40, Budget Line Item Justification: FY 2018 United States Special Operations Command

Date: May 2017

Appropriation / Budget Activity / Budget Sub Activity:

0300D: Procurement, Defense-Wide / BA 02: Special Operations Command / BSA

1202PSP / PRECISION STRIKE PACKAGE

P-1 Line Item Number / Title:

1: Aviation Programs

ID Code (A=Service Ready, B=Not Service Ready):

Program Elements for Code B Items: N/A

Other Related Program Elements: 1160429BB, 1160403BB

Line Item MDAP/MAIS Code: N/A

Resource Summary	Prior Years	FY 2016	FY 2017	FY 2018 Base	FY 2018 OCO	FY 2018 Total	FY 2019	FY 2020	FY 2021	FY 2022	To Complete	Total
Procurement Quantity (Units in Each)	-	-	-	-	-	-	-	-	-	-	-	-
Gross/Weapon System Cost (\$ in Millions)	295.267	217.779	243.622	229.728	-	229.728	236.937	240.043	244.477	203.249	Continuing	Continuing
Less PY Advance Procurement (\$ in Millions)	-	-	-	-	-	-	-	-	-	-	-	-
Net Procurement (P-1) (\$ in Millions)	295.267	217.779	243.622	229.728	-	229.728	236.937	240.043	244.477	203.249	Continuing	Continuing
Plus CY Advance Procurement (\$ in Millions)	-	-	-	-	-	-	-	-	-	-	-	-
Total Obligation Authority (\$ in Millions)	295.267	217.779	243.622	229.728	-	229.728	236.937	240.043	244.477	203.249	Continuing	Continuing
(The following	Resource Sumi	mary rows are fo	r informational p	urposes only. Th	e corresponding	budget requests	are documente	d elsewhere.)				
Initial Spares (\$ in Millions)	23.918	3.040	14.763	6.595	-	6.595	6.681	6.736	6.869	6.844	Continuing	Continuing
Flyaway Unit Cost (\$ in Millions)	21.740	24.444	25.556	26.067	-	26.067	26.880	27.418	27.966	28.246	-	-
Gross/Weapon System Unit Cost (\$ in Millions)	-	-	-	-	-	-	-	-	-	-	-	-

Description:

The Precision Strike Package (PSP) for Special Operations Forces (SOF) funds the procurement and installation of the PSP onto various SOF platforms and training devices to provide a close air support, air interdiction and armed reconnaissance capability including sensors, communications systems, precision guided munition systems, and gun systems. The recapitalization of the AC-130H, AC-130W, and AC-130U aircraft will be accomplished by installing PSP kits onto MC-130J donor aircraft. The PSP kit is modular, scalable, and platform agnostic.

Exhibit P-40, Budget Line Item Justification: FY 2018 United States Special Operations Command

Date: May 2017

Appropriation / Budget Activity / Budget Sub Activity:

0300D: Procurement, Defense-Wide / BA 02: Special Operations Command / BSA

1: Aviation Programs

1202PSP / PRECISION STRIKE PACKAGE

P-1 Line Item Number / Title:

ID Code (A=Service Ready, B=Not Service Ready):

Program Elements for Code B Items: N/A

Other Related Program Elements: 1160429BB, 1160403BB

Line Item MDAP/MAIS Code: N/A

	Exhibits Schedule				Prior Years	FY 2016	FY 2017	FY 2018 Base	FY 2018 OCO	FY 2018 Total
Exhibit Type	Title*	Subexhibits	ID CD	MDAP/ MAIS Code	Quantity / Total Cost (Each) / (\$ M)					
P-5	1 / Precision Strike Package	P-5a			- / 295.267	- / 217.779	- / 243.622	- / 229.728	- / -	- / 229.728
P-40	Total Gross/Weapon System Cost				- / 295.267	- / 217.779	- / 243.622	- / 229.728	- 1 -	- / 229.728

^{*}Title represents 1) the Number / Title for Items; 2) the Number / Title [DODIC] for Ammunition; and/or 3) the Number / Title (Modification Type) for Modifications.

Note: Totals in this Exhibit P-40 set may not be exact or sum exactly due to rounding.

Justification:

FY 2018 PROGRAM JUSTIFICATION: Procures five PSP kits (including the large caliber gun capability), initial spares, system integration lab and test, training systems, software integration, technology insertions, technical data, other government costs, and associated support equipment (includes installation hardware & special test equipment) for integration and test onto donor MC-130J aircraft.

Exhibit P-5, Cost Analysis: FY 2018 United States Special Operations Command

Date: May 2017

Appropriation / Budget Activity / Budget Sub Activity:

0300D / 02 / 1

P-1 Line Item Number / Title:

1202PSP / PRECISION STRIKE PACKAGE

Item Number / Title [DODIC]:

1 / Precision Strike Package

ID Code (A=Service Ready, B=Not Service Ready) : MDAP/MAIS Code:

ID Codo (A-Dervice Ready, B-Not Dervice Ready) .			Al Alliano Godo.			
Resource Summary	Prior Years	FY 2016	FY 2017	FY 2018 Base	FY 2018 OCO	FY 2018 Total
Procurement Quantity (Units in Each)	-	-	-	-	-	-
Gross/Weapon System Cost (\$ in Millions)	295.267	217.779	243.622	229.728	-	229.728
Less PY Advance Procurement (\$ in Millions)	-	-	-	-	-	-
Net Procurement (P-1) (\$ in Millions)	295.267	217.779	243.622	229.728	-	229.728
Plus CY Advance Procurement (\$ in Millions)	-	-	-	-	-	-
Total Obligation Authority (\$ in Millions)	295.267	217.779	243.622	229.728	-	229.728
(The following Resource Summany rows are for inform	mational nurnoses only. The core	responding hudget request	s are documented elsewher	~)		

(The following Resource Summary rows are for information	onal purposes only. The cor	responding budget requests	s are documented elsewhe	re.)		
Initial Spares (\$ in Millions)	23.918	3.040	14.763	6.595	-	6.595
Gross/Weapon System Unit Cost (\$ in Millions)	-	-	-	-	-	-

Note: Subtotals or Totals in this Exhibit P-5 may not be exact or sum exactly due to rounding.

	Prior Years				FY 2016			FY 2017		F۱	/ 2018 Bas	se	F`	Y 2018 OC	0	F	 2018 Tot	al
Cost Elements	Unit Cost	Qty (Each)	Total Cost (\$ M)	Unit Cost	Qty (Each)	Total Cost (\$ M)	Unit Cost	Qty (Each)	Total Cost (\$ M)	Unit Cost	Qty (Each)	Total Cost (\$ M)	Unit Cost	Qty (Each)	Total Cost (\$ M)	Unit Cost	Qty (Each)	Total Cost (\$ M)
lardware Cost			'				'	'								· · · · · · · · · · · · · · · · · · ·		·
Recurring Cost																		
PSP Kit ^(†)	21.740	6	130.440	24.444	4	97.776	25.556	5	127.780	26.067	5	130.335	-	-	-	26.067	5	130.33
Support Systems - System Integration Lab	-	-	9.550	-	-	1.500	-	-	6.498	-	-	2.545	-	-	-	-	-	2.54
Support Systems - Peculiar Support Equipment	-	-	8.334	-	-	3.007	-	-	4.378	-	-	3.200	-	-	-	-	-	3.20
Support Systems - Training Systems	-	-	4.300	-	-	4.590	-	-	6.916	-	-	4.397	-	-	-	-	-	4.3
Subsystem Integration and Test (1)	-	-	36.886	-	-	28.644	-	-	33.552	-	-	36.800	-	-	-	-	-	36.8
Software Integration	-	-	18.352	-	-	7.762	-	-	10.569	-	-	8.104	-	-	-	-	-	8.1
Large Caliber Gun Retrofit	-	-	31.537	-	-	26.852	-	-	-	-	-	-	-	-	-	-	-	-
Technology Insertions - Aircraft Integration (2)	-	-	3.326	-	-	6.100	-	-	8.348	-	-	2.501	-	-	-	-	-	2.50
Technology Insertions - Mission Kit (2)	-	-	-	-	-	18.005	-	-	4.901	-	-	1.700	-	-	-	-	-	1.70
Technology Insertions - Weapons Integration (2)	-	-	0.500	-	-	1.487	-	-	2.816	-	-	0.500	-	-	-	-	-	0.50

Exhibit P-5, Cost Analysis: FY 2018 United States Special Operations Command

Date: May 2017

Appropriation / Budget Activity / Budget Sub Activity: 0300D / 02 / 1

P-1 Line Item Number / Title:

1202PSP / PRECISION STRIKE PACKAGE

Item Number / Title [DODIC]:
1 / Precision Strike Package

ID Code (A=Service Ready, B=Not Service Ready):

MDAP/MAIS Code:

Note: Subtotals or Totals in this Exhibit P-5 may not be exact or sum exactly due to rounding.

	F	Prior Years	S		FY 2016			FY 2017		F	1 2018 Ba	se	F	Y 2018 OC	0	FY	/ 2018 Tot	.al
Cost Elements	Unit Cost	Qty (Each)	Total Cost (\$ M)	Unit Cost	Qty (Each)	Total Cost (\$ M)												
Technology Insertions - Deficiency Corrections (2)	-	-	6.615	-	-	3.403	-	-	6.510	-	-	10.050	-	-	-	-	-	10.05
Subtotal: Recurring Cost	-	-	249.840	-	-	199.126	-	-	212.268	-	-	200.132	-	-	-	-	-	200.13
Non Recurring Cost	•			,		•			,							•		
PSP Kit Initial Spares	-	-	19.879	-	-	1.400	-	-	13.857	-	-	12.172	-	-	-	-	-	12.172
PSP Large Caliber Gun Kit Initial Spares	-	-	4.039	-	-	1.640	-	-	-	-	-	-	-	-	-	-	-	-
Subtotal: Non Recurring Cost	-	-	23.918	-	-	3.040	-	-	13.857	-	-	12.172	-	-	-	-	-	12.17
Subtotal: Hardware Cost	-	-	273.758	-	-	202.166	-	-	226.125	-	-	212.304	-	-	-	-	-	212.304
Support Cost																		
Support Documents, Provisioning, and Technical Data	-	-	11.786	-	-	4.600	-	-	10.068	-	-	5.775	-	-	-	-	-	5.775
Other Government Costs	-	-	9.723	-	-	11.013	-	-	7.429	-	-	11.649	-	-	-	-	-	11.649
Subtotal: Support Cost	-	-	21.509	-	-	15.613	-	-	17.497	-	-	17.424	-	-	-	-	-	17.42
Gross/Weapon System Cost	-	-	295.267	-	-	217.779	-	-	243.622	-	-	229.728	-	-	-	-	-	229.728

Remarks:

- (1) Subsystem Integration and Test includes post production verification tests, installation, post installation checkout and test.
- (2) Technology Insertions include costs to maintain technology currency in computers, network, sensors, weapon systems, displays, and communication and data link systems.
- (†) indicates the presence of a P-5a

Exhibit P-5a, Procurement History and Planning: FY 2018 U	nited States Special Operations Command	Date: May 2017
	P-1 Line Item Number / Title:	Item Number / Title [DODIC]:
0300D / 02 / 1	1202PSP / PRECISION STRIKE PACKAGE	1 / Precision Strike Package

Cost Elements	0 0	FY	Contractor and Location	Method/Type or Funding Vehicle	Location of PCO	Award Date	Date of First Delivery	Qty (Each)	Unit Cost	Specs Avail Now?	Date Revision Available	RFP Issue Date
PSP Kit		2016	VARIOUS / VARIOUS	Various	Various	Apr 2016	Jun 2017	4	24.444	Υ		
PSP Kit		2017	VARIOUS / VARIOUS	Various	Various	Apr 2017	Jun 2018	5	25.556	Y		
PSP Kit		2018	VARIOUS / VARIOUS	Various	Various	Apr 2018	Jun 2019	5	26.067	Y		



Exhibit P-40, Budget Line Item Justification: FY 2018 United States Special Operations Command

Date: May 2017

Appropriation / Budget Activity / Budget Sub Activity:

0300D: Procurement, Defense-Wide / BA 02: Special Operations Command / BSA

2012C130J / AC/MC-130J

P-1 Line Item Number / Title:

1: Aviation Programs

Program Elements for Code B Items: N/A

Other Related Program Elements: 1160403BB

ID Code (A=Service Ready, B=Not Service Ready): Line Item MDAP/MAIS Code: 0000

	Prior			FY 2018	FY 2018	FY 2018					То	
Resource Summary	Years	FY 2016	FY 2017	Base	oco	Total	FY 2019	FY 2020	FY 2021	FY 2022	Complete	Total
Procurement Quantity (Units in Each)	-	-	-	-	-	-	-	-	-	-	-	-
Gross/Weapon System Cost (\$ in Millions)	202.851	49.669	80.048	179.934	-	179.934	182.288	203.006	192.047	188.916	Continuing	Continuing
Less PY Advance Procurement (\$ in Millions)	-	-	-	-	-	-	-	-	-	-	-	-
Net Procurement (P-1) (\$ in Millions)	202.851	49.669	80.048	179.934	-	179.934	182.288	203.006	192.047	188.916	Continuing	Continuing
Plus CY Advance Procurement (\$ in Millions)	-	-	-	-	-	-	-	-	-	-	-	-
Total Obligation Authority (\$ in Millions)	202.851	49.669	80.048	179.934	-	179.934	182.288	203.006	192.047	188.916	Continuing	Continuing
(The following	g Resource Sumi	mary rows are fo	r informational p	urposes only. Th	ne corresponding	g budget request	s are documente	d elsewhere.)	•			1
Initial Spares (\$ in Millions)	-	-	0.768	7.996	-	7.996	10.914	7.146	8.185	8.616	Continuing	Continuing
Flyaway Unit Cost (\$ in Millions)	-	-	-	-	-	-	-	-	-	-	-	-
Gross/Weapon System Unit Cost (\$ in Millions)	-	-	-	-	-	-	-	-	-	-	-	-

Description:

The AC/MC-130J line funds the replacement of aging airframes: 14 MC-130E Combat Talon I, 23 MC-130P Combat Shadow, 20 MC-130H Talon II, 12 AC-130W Stinger II, 8 AC-130H Spectre and 17 AC-130U Spooky aircraft. These platforms perform clandestine or low visibility, single, or multi-ship low-level missions intruding politically-sensitive or hostile territory. The platforms provide air refueling for special operations helicopters and CV-22 aircraft; airdrop of leaflets, small special operations teams, resupply bundles and combat rubber raiding craft; and close air support, air interdiction, and armed reconnaissance. Additional capabilities include low-light navigation and in-flight refueling as a receiver. The Air Force will procure and field basic aircraft, common support equipment, and trainers for USSOCOM. Designated MC-130J aircraft will be modified with kits required for Precision Strike Package (PSP) integration to achieve the AC-130J Gunship configuration. USSOCOM funds the procurement of Special Operations Forces (SOF)-peculiar systems such as terrain following radar, electronic warfare and survivability systems, cargo handling provisions, variable speed refueling drogues, situational awareness systems, navigation systems, mission processors, communication systems, beacons, electro-optical systems, low cost modifications, unique publications, and associated modifications to training devices. Future upgrades include, but are not limited to, intelligence, surveillance, and reconnaissance systems and weapons to the AC/MC-130J fleet. Crew stations will be modified to aid aircrew members operating the SOF-unique systems. The SOF-peculiar systems will be procured in increments, with non-recurring engineering as required for each baseline. SOF-unique aircrew training devices for the AC/MC-130J weapons systems are also included in this program.

Exhibit P-40, Budget Line Item Justification: FY 2018 United States Special Operations Command

Date: May 2017

Appropriation / Budget Activity / Budget Sub Activity:

P-1 Line Item Number / Title:

0300D: Procurement, Defense-Wide / BA 02: Special Operations Command / BSA

2012C130J / AC/MC-130J

1: Aviation Programs

ID Code (A=Service Ready, B=Not Service Ready):

Program Elements for Code B Items: N/A

Other Related Program Elements: 1160403BB

Line Item MDAP/MAIS Code: 0000

	Exhibits Schedule				Prior Years	FY 2016	FY 2017	FY 2018 Base	FY 2018 OCO	FY 2018 Total
Exhibit Type	Title*	Subexhibits	ID CD	MDAP/ MAIS Code	Quantity / Total Cost (Each) / (\$ M)					
P-40a	1 / AC/MC-130J Systems				- / 54.643	- /5.471	- / 19.042	- / 46.781	- / -	- / 46.781
	2 / MC-130J (Auxillary Flight Deck Station); AC/MC-130J Special Mission System (SMS) (System Upgrade)				- /73.069	- / 9.550	- / 39.084	- /41.577	- / -	- /41.577
P-3a	3 / AC/MC-130J (RF Countermeasures) (System Upgrade)				- / -	- / -	- / -	- / 55.244	- / -	- / 55.244
P-3a	4 / AC-130J (PSP Retrofit) (System Upgrade)				- / 75.139	- / 34.648	- /21.922	- / 36.332	- / -	- / 36.332
P-40	Total Gross/Weapon System Cost				- / 202.851	- / 49.669	- / 80.048	- / 179.934	- 1 -	- / 179.934

^{*}Title represents 1) the Number / Title for Items; 2) the Number / Title [DODIC] for Ammunition; and/or 3) the Number / Title (Modification Type) for Modifications. Title represents the P-40a Title when only the P-40a Summary/Total is shown. Note: Totals in this Exhibit P-40 set may not be exact or sum exactly due to rounding.

Justification:

FY 2018 PROGRAM JUSTIFICATION: Procures one AC-130J simulator, integration for various SOF-unique modifications on MC-130J Commando II aircraft. Procures hardware, spares, non-recurring engineering, training and program support for Airborne Mission Networking (AbMN) on the MC-130J. Procures four Auxiliary Flight Deck Station (AFDS) kits for the MC-130J and eight Special Mission System (SMS) kits plus installs for AC/MC-130J aircraft. Procures Electronic Warfare (EW) Radio Frequency Countermeasures (RFCM) four A Kits, four B Kits, other government costs, training systems, and initial spares for installation on the AC/MC-130J aircraft. Funds integration of five MC-130J aircraft PSP retrofit modifications in FY18-21 and other government costs to the AC-130J configuration.

Exhibit P-40a, Budget Item Justification For Aggregated Items: FY 2018 United States Special Operations Command

Appropriation / Budget Activity / Budget Sub Activity:

0300D / 02 / 1

P-1 Line Item Number / Title:
2012C130J / AC/MC-130J

Aggregated Items Title:
1 / AC/MC-130J Systems

000007 027 1							-	.012010	00 1 1 101		U				'	, , (0,111)	, 1000 0) y O t O i i i O		
			F	Prior Years	\$		FY 2016			FY 2017		F	′ 2018 Ba	se	FY	/ 2018 OC	:0	FY	′ 2018 To	tal
Item Number / Title [DODIC]	ID CD	MDAP/ MAIS Code	Unit Cost	Qty (Each)	Total Cost (\$ M)	Unit Cost	Qty (Each)	Total Cost (\$ M)	Unit Cost	Qty (Each)	Total Cost (\$ M)	Unit Cost	Qty (Each)	Total Cost (\$ M)	Unit Cost	Qty (Each)	Total Cost (\$ M)	Unit Cost	Qty (Each)	Total Cost (\$ M)
Mission Training Preparat	tion S	Systems	(MTPS)	'							ļ.	'		'		'		'		,
1 / AC-130J Simulator Prime Mission Product			7.996	1	7.996	-	-	-	-	-	-	35.408	1	35.408	-	-	-	35.408	1	35.408
2 / Simulator Block Upgrades			-	-	4.436	-	-	-	-	-	-	-	-	-	-	-	-	-	-	-
Subtotal: Mission Training Preparation Systems (MT			-	-	12.432	-	-	-	-	-	-	-	-	35.408	-	-	-	-	-	35.408
MC-130J Airborne Mission	n Net	working	g (AbMN)																	
1 / Hardware			-	-	-	-	-	-	-	-	-	-	-	2.300	-	-	-	-	-	2.300
2 / Spares			-	-	-	-	-	-	-	-	-	-	-	0.820	-	-	-	-	-	0.820
3 / Non-Recurring Engineering, Training and Program Support			-	-	-	-	-	-	-	-	-	-	-	0.209	-	-	-	-	-	0.209
Subtotal: MC-130J Airbor Networking (AbMN)	ne Mi	ission	-	-	-	-	-	-	-	-	-	-	-	3.329	-	-	-	-	-	3.329
MC-130J Commando (Var	ious)																			
1 / Recurring Hardware			-	-	19.245	-	-	3.931	-	-	18.274	-	-	8.044	-	-	-	-	-	8.044
2 / Initial Spares			-	-	-	-	-	-	-	-	0.768	-	-	-	-	-	-	-	-	-
3 / Program/ Engineering			-	-	20.981	-	-	1.540	-	-	-	-	-	-	-	-	-	-	-	-
Subtotal: MC-130J Comm (Various)	ando	•	-	-	40.226	-	-	5.471	-	-	19.042	-	-	8.044	-	-	-	-	-	8.044
Prior Year			,															·		,
Competed Efforts			-	-	1.985	-	-	-	-	-	-	-	-	-	-	-	-	-	-	-
Subtotal: Prior Year			-	-	1.985	-	-	-	-	-	-	-	-	-	-	-	-	-	-	-
Total			-	-	54.643	-	-	5.471	-	-	19.042	-	-	46.781	-	-	-	-	-	46.781

Note: Subtotals or Totals in this Exhibit P-40a may not be exact or sum exactly, due to rounding.

Exhibit P-3a, Individual Modification: FY 2018 United State	Exhibit P-3a, Individual Modification: FY 2018 United States Special Operations Command Date			
Appropriation / Budget Activity / Budget Sub Activity: 0300D / 02 / 1	P-1 Line Item Number / Title: 2012C130J / AC/MC-130J	Modification Number / Title: 2 / MC-130J (Auxillary Flight Deck Station); AC/MC-130J Special Mission System (SMS)		

					` ,	
ID Code (A=Service Ready, B=Not Service Ready) :		ME	AP/MAIS Code:			
Resource Summary	Prior Years	FY 2016	FY 2017	FY 2018 Base	FY 2018 OCO	FY 2018 Total
Procurement Quantity (Units in Each)	-	-	-	-	-	-
Gross/Weapon System Cost (\$ in Millions)	73.069	9.550	39.084	41.577	-	41.577
Less PY Advance Procurement (\$ in Millions)	-	-	-	-	-	-
Net Procurement (P-1) (\$ in Millions)	73.069	9.550	39.084	41.577	-	41.577
Plus CY Advance Procurement (\$ in Millions)	-	-	-	-	-	-
Total Obligation Authority (\$ in Millions)	73.069	9.550	39.084	41.577	-	41.577
(The following Resource Summary rows are for informa	tional purposes only. The corr	esponding budget requests	are documented elsewher	re.)		
Initial Spares (\$ in Millions)	-	-	-	0.730	-	0.730
Gross/Weapon System Unit Cost (\$ in Millions)	-	-	-	-	-	-

Description:

MC-130J SOF-unique modifications will be procured using an incremental strategy in conjunction with the Air Force HC/MC-130J Program. This modification program retrofits those capabilities into fielded AC/MC-130J aircraft. SMS will be installed by contractor field teams or by the depot onto AC-130J and MC-130J aircraft.

Development	Development Status/Major Development Milestones						
Date	Title	Description					
Nov 2014	MS C	Milestone C					

Exhibit P-3a, Individual Modification: FY 2	018 United States	Special Operations Con	nmand		Date: May 2017	
Appropriation / Budget Activity / Budget S 0300D / 02 / 1	P-1 Line Item Number 2012C130J / AC/MC-1		Modification Number / Title: 2 / MC-130J (Auxillary Flight Deck Station); AC/MC-130J Special Mission System (SMS)			
ID Code (A=Service Ready, B=Not Service Ready):			MDAP/MAIS Cod			
Models of Systems Affected: AC/MC-130J		ication Type: System U	pgrade	Related RDT	&E PEs: 1160403BB, 1	160429BB
	Prior Years	FY 2016	FY 2017	FY 2018 Base	FY 2018 OCO	FY 2018 Total
Financial Plan	Qty (Each) I Total Cost (\$ M)	Qty (Each) I Total Cost (\$ M)	Qty (Each) I Total Cost (\$ M)	Qty (Each) I Total Cost (\$ M)	Qty (Each) I Total Cost (\$ M)	Qty (Each) I Total Cost (\$ M)
RDT&E PE #						
1160429BB	- / 26.105	- 1 -	- 1 -	- 1 -	- 1 -	- 1 -
1160403BB	- 17.595	- /6.588	- 17.556	- 18.927	- 1 -	- /8.93
Procurement						
Modification Item 1 of 2: MC-130J Auxillary Flight Deck Station						
A Kits						
Recurring						
Aircraft Modifications	- 1 -	- 1 -	4 / 1.460	4 / 1.460	- 1 -	4 / 1.4
Subtotal: Recurring	- / -	- / -	- /1.460	- /1.460	- / -	- /1.4
Non-Recurring		-				
Engineering	- 127.504	- 1 -	- /5.000	- / -	- 1 -	- 1
Subtotal: Non-Recurring	- /27.504	- / -	- /5.000	- / -	- / -	- /
Subtotal: MC-130J Auxillary Flight Deck Station	- /27.504	- / -	- /6.460	- /1.460	- / -	- /1.4
Modification Item 2 of 2: AC/MC-130J SMS						
A Kits		-				
Recurring						
Aircraft Modifications	18 / 37.803	3 / 8.676	8 / 28.402	8 / 29.010	- 1 -	8 / 29.0
Other Government Costs	- 17.762	- /0.874	- 14.222	- /5.939	- 1 -	- 15.9
Subtotal: Recurring	- /45.565	- /9.550	- /32.624	- /34.949	- / -	- /34.9
Non-Recurring						
Trainer Modification	- 1 -	- 1 -	- 1 -	- /4.438		- /4.4
Initial Spares	- 1 -	- 1 -	- 1 -	- /0.730		- /0.73
Subtotal: Non-Recurring	- / -	- / -	- / -	- /5.168		- /5.1
Subtotal: AC/MC-130J SMS	- /45.565		- /32.624	- /40.117	- / -	- /40.1
Subtotal: Procurement, All Modification Items	- /73.069	- /9.550	- /39.084	- /41.577	- / -	- /41.5
Installation						
Subtotal: Installation	- / -	- / -	- / -	- / -	- / -	- / -
Total						

LI 2012C130J - AC/MC-130J United States Special Operations Command UNCLASSIFIED
Page 5 of 14

Volume 1 - 105

Exhibit P-3a, Individual Modification: FY 2018 United	Date: May 2017	
Appropriation / Budget Activity / Budget Sub Activity 0300D / 02 / 1	P-1 Line Item Number / Title: 2012C130J / AC/MC-130J	Modification Number / Title: 2 / MC-130J (Auxillary Flight Deck Station); AC/MC-130J Special Mission System (SMS)
ID Code (A=Service Ready, B=Not Service Ready):	MDAP/MAIS Code	:
Models of Systems Affected: AC/MC-130J	Modification Type: System Upgrade	Related RDT&E PEs: 1160403BB, 1160429BB

Models of Systems Affected: AC/MC-130)J Modific	cation Type: System	Upgrade	Related RDT	&E PEs: 1160403BB,	, 1160429BB
	Prior Years	FY 2016	FY 2017	FY 2018 Base	FY 2018 OCO	FY 2018 Total
Financial Plan	Qty (Each) I Total Cost (\$ M)					
Total Cost (Procurement + Support + Installation)	73.069	9.550	39.084	41.577	-	41.577

Exhibit P-3a, Individual Modification: FY	s Command	Date: May 2017		
		P-1 Line Item No 2012C130J / AC/		Modification Number / Title: 2 / MC-130J (Auxillary Flight Deck Station); AC/MC-130J Special Mission System (SMS)
ID Code (A=Service Ready, B=Not Service Ready):			MDAP/MAIS Code:	
Modification Item 1 of 2: MC-130J Auxillary Flight D	eck Station		<u>'</u>	
Manufacturer Information				
Manufacturer Name: Lockheed Martin			Manufacturer Location: Marietta, GA	
Administrative Leadtime (in Months):			Production Leadtime (in Months): 15	
Dates		FY 2016	FY 2017	FY 2018
Contract Dates			Jun 2017	Apr 2018
Delivery Dates			Aug 2018	Jul 2019
nstallation Information				
Nethod of Implementation (Organic): OEM/Organi	c		Install	ation Quantity: 57
			·	

	States Special Operation	ons Command	Date: May 2017
appropriation / Budget Activity / Budget Sub Activity 300D / 02 / 1	P-1 Line Item I 2012C130J / A	Number / Title: C/MC-130J	Modification Number / Title: 2 / MC-130J (Auxillary Flight Deck Station); AC/MC-130J Special Mission System (SMS)
Code (A=Service Ready, B=Not Service Ready):		MDAP/MAIS Code:	·
Iodification Item 2 of 2: AC/MC-130J SMS			
lanufacturer Information			
lanufacturer Name: Lockheed Martin		Manufacturer Location: Marietta, GA	
dministrative Leadtime (in Months): 1		Production Leadtime (in Months): 24	
Dates	FY 2016	FY 2017	FY 2018
contract Dates	Sep 2016	Sep 2017	Sep 2018
elivery Dates	Sep 2018	Sep 2019	Sep 2020
nstallation Information			
lethod of Implementation (Organic): Modification Line		Insta	llation Quantity: 94
		'	· ·

Exhibit P-3a, Individual Modification: FY 2018 U	Inited State	s Special Opera	ations Command		D	ate: May 2017				
Appropriation / Budget Activity / Budget Sub Activity: 0300D / 02 / 1		P-1 Line Item Number / Title: 2012C130J / AC/MC-130J				Modification Number / Title: 3 / AC/MC-130J (RF Countermeasures)				
ID Code (A=Service Ready, B=Not Service Ready):		•	М	DAP/MAIS Code:						
Resource Summary	P	rior Years	FY 2016	FY 2017	FY 2018 Base	FY 2018 OCO	FY 2018 Total			
Procurement Quantity (Units in Each)		-	-	-			-			
Gross/Weapon System Cost (\$ in Millions)		-	-	-	55.2	-	55.244			
Less PY Advance Procurement (\$ in Millions)		-	-	-			-			
Net Procurement (P-1) (\$ in Millions)		-	-	-	55.2	-	55.244			
Plus CY Advance Procurement (\$ in Millions)		-	-	-			-			
Total Obligation Authority (\$ in Millions)		-	-	-	55.2	-	55.244			
(The following Resource Summary rows are for	nformational pur	poses only. The corre	sponding budget request	s are documented elsewher	re.)					
Initial Spares (\$ in Millions)		-	-	-	6.4	46 -	6.446			
Gross/Weapon System Unit Cost (\$ in Millions)		-	-	-			-			

This modification program procures and fields Radio Frequency Countermeasures (RFCM) for AC/MC-130J fleet. RF Countermeasures detects, identifies and provides geo-located threat position data to existing Situational Awareness system and display, and determines and implements appropriate response to eliminate or degrade the threat.

Exhibit P-3a, Individual Modification: FY	2018 United States	Special Operations Co	mmand		Date: May 2017			
Appropriation / Budget Activity / Budget 0300D / 02 / 1	Sub Activity:	P-1 Line Item Number 2012C130J / AC/MC-			Modification Number / Title: 3 / AC/MC-130J (RF Countermeasures)			
ID Code (A=Service Ready, B=Not Service Ready):			MDAP/MAIS Cod	de:				
Models of Systems Affected: AC/MC-130	J Modif	ication Type: System (Upgrade	Related RDT	Related RDT&E PEs: 1160403BB			
	Prior Years	FY 2016	FY 2017	FY 2018 Base	FY 2018 OCO	FY 2018 Total		
Financial Plan	Qty (Each) I Total Cost (\$ M)	Qty (Each) I Total Cost (\$ M)	Qty (Each) I Total Cost (\$ M)	Qty (Each) I Total Cost (\$ M)	Qty (Each) I Total Cost (\$ M)	Qty (Each) I Total Cost (\$ M)		
RDT&E PE #	. ,	. , ,	, , ,	· , ,	, ,	. ,		
1160403BB	- /26.531	- /43.691	- /39.759	- /55.549	- 1 -	- / 55.549		
Procurement		'	<u>'</u>					
Modification Item 1 of 1: AC/MC-130J RF Countermeasures								
A Kits								
Recurring								
Aircraft Modification Low Rate Initial Procurement (LRIP)	- 1 -	- 1 -	- 1 -	4 / 16.158	- 1 -	4 / 16.15		
Other Government Costs	- 1 -	- 1 -	- 1 -	- /0.323	- 1 -	- /0.32		
Subtotal: Recurring	- / -	- / -	- / -	- /16.481	- / -	- /16.48		
B Kits								
Recurring								
Aircraft Modifications LRIP	- 1 -	- 1 -	- 1 -	4 / 27.312	- 1 -	4 / 27.31		
Other Government Costs	- 1 -	- 1 -	- 1 -	- /1.293	- 1 -	- /1.29		
Subtotal: Recurring	- / -	- / -	- / -	- /28.605	- / -	- /28.60		
Non-Recurring								
Software Integration Lab (SIL)	- 1 -	- 1 -	- 1 -	- /3.712	- 1 -	- /3.71		
Initial Spares	- 1 -	- 1 -	- 1 -	- /6.446	- 1 -	- /6.44		
Subtotal: Non-Recurring	- / -	- / -	- / -	- /10.158	- / -	- /10.15		
Subtotal: AC/MC-130J RF Countermeasures	- / -	- / -	- / -	- /55.244	- / -	- /55.24		
Subtotal: Procurement, All Modification Items	- / -	- / -	- / -	- /55.244	- / -	- /55.24		
Installation								
Subtotal: Installation	- / -	- / -	- / -	- / -	- / -	- / -		
Total								
Total Cost (Procurement + Support + Installation)	-	-	-	55.244	-	55.24		

		UNCLASSIFIED		
Exhibit P-3a, Individual Modification: FY	2018 United States S	Special Operations Command		Date: May 2017
Appropriation / Budget Activity / Budget 0300D / 02 / 1		P-1 Line Item Number / Title : 2012C130J / AC/MC-130J		Modification Number / Title: 3 / AC/MC-130J (RF Countermeasures)
ID Code (A=Service Ready, B=Not Service Ready):		MI	DAP/MAIS Code:	
Modification Item 1 of 1: AC/MC-130J RF Counterm	easures			
Manufacturer Information				
Manufacturer Name: TBD		Manufactu	er Location: TBD	
Administrative Leadtime (in Months): 2		Production	Leadtime (in Months): 22	
Dates	FY 2	016	FY 2017	FY 2018
Contract Dates				Feb 2018
Delivery Dates				Jan 2020
Installation Information				
Method of Implementation (Organic): TBD			Installation C	quantity: 94

Resource Summary	Prior Years	FY 2016	FY 2017	FY 2018 Base	FY 2018 OCO	FY 2018 Total	
ID Code (A=Service Ready, B=Not Service Ready):		N	MDAP/MAIS Code:				
Appropriation / Budget Activity / Budget Sub Activity 0300D / 02 / 1		em Number / Titl d J / AC/MC-130J	e:		AC-130J (PSP Retro		
·	·			Modification Number / Title:			
Exhibit P-3a, Individual Modification: FY 2018 United	States Special One	rations Command	4	Date	e: May 2017		

ID Code (A=Service Ready, B=Not Service Ready):		ME	AP/MAIS Code:			
Resource Summary	Prior Years	FY 2016	FY 2017	FY 2018 Base	FY 2018 OCO	FY 2018 Total
Procurement Quantity (Units in Each)	-	-	-	-	-	-
Gross/Weapon System Cost (\$ in Millions)	75.139	34.648	21.922	36.332	-	36.332
Less PY Advance Procurement (\$ in Millions)	-	-	-	-	-	-
Net Procurement (P-1) (\$ in Millions)	75.139	34.648	21.922	36.332	-	36.332
Plus CY Advance Procurement (\$ in Millions)	-	-	-	-	-	-
Total Obligation Authority (\$ in Millions)	75.139	34.648	21.922	36.332	-	36.332
(The following Resource Summary rows are for informati	ional purposes only. The cor	responding budget requests	are documented elsewher	re.)		
Initial Spares (\$ in Millions)	-	-	-	-	-	-
Gross/Weapon System Unit Cost (\$ in Millions)	-	-	-	-	-	-

Description:

This modification program prepares the MC-130J aircraft for PSP integration.	. A total of 37 MC-130Js will be modified with the PSP to provide the AC-130J close air support, air interdiction and armed
reconnaissance capability in accordance with the Capability Production Docur	ment for AC-130J. AC-130J CPD defines a 37 AC-130J aircraft program.

Exhibit P-3a, Individual Modification: FY	2018 United States	Special Operations Com	nmand		Date: May 2017	
Appropriation / Budget Activity / Budget 0300D / 02 / 1		P-1 Line Item Number 2012C130J / AC/MC-13		Modification Number / Title: 4 / AC-130J (PSP Retrofit)		
ID Code (A=Service Ready, B=Not Service Ready):			MDAP/MAIS Cod	le:		
Models of Systems Affected: AC-130J	Modifi	cation Type: System U	pgrade	Related RDT	&E PEs: 1160403BB,	1160429BB
	Prior Years	FY 2016	FY 2017	FY 2018 Base	FY 2018 OCO	FY 2018 Total
Financial Plan	Qty (Each) I Total Cost (\$ M)	Qty (Each) I Total Cost (\$ M)	Qty (Each) I Total Cost (\$ M)	Qty (Each) I Total Cost (\$ M)	Qty (Each) I Total Cost (\$ M)	Qty (Each) I Total Cost (\$ M)
RDT&E PE #						
1160429BB	- /17.191	- 1 -	- 1 -	- 1 -	- 1 -	- 1 -
1160403BB	- /8.785	- / 0.555	- / 0.408	- / 0.403	- 1 -	- / 0.403
Procurement						
Modification Item 1 of 1: AC-130J PSP Retrofit					_	
A Kits						
Recurring						
Aircraft Modifications	5 / 19.649	5 / 30.633	4 / 20.094	5 / 32.281	- 1 -	5 / 32.28
Other Governmental Costs	- / 18.869	- /4.015	- /1.828	- /4.051	- 1 -	- /4.05
Subtotal: Recurring	- /38.518	- /34.648	- /21.922	- /36.332	- / -	- /36.33
Non-Recurring			·			
Technology Refresh/Insertion	- /5.893	- 1 -	- 1 -	- 1 -	- 1 -	- 1 -
System Integration Lab Kit	- / 15.680	- 1 -	- 1 -	- 1 -	- 1 -	- 1 -
Support Equipment	- <i>I</i> 15.048	- 1 -	- 1 -	- 1 -	- 1 -	- 1 -
Subtotal: Non-Recurring	- /36.621	- / -	- / -	- / -	- / -	- / -
Subtotal: AC-130J PSP Retrofit	- /75.139	- /34.648	- /21.922	- /36.332	- / -	- /36.33
Subtotal: Procurement, All Modification Items	- /75.139	- /34.648	- /21.922	- /36.332	- / -	- /36.33
Installation						
Subtotal: Installation	- / -	- / -	- / -	- / -	- / -	- / -
Total						
Total Cost (Procurement + Support + Installation)	75.139	34.648	21.922	36.332	-	36.332

P-1 Line #60

Exhibit P-3a, Individual Modification: FY	2018 United State	es Special Operation	ons Command	Date: May 2017
Appropriation / Budget Activity / Budge 0300D / 02 / 1	t Sub Activity:	P-1 Line Item N 2012C130J / A0		Modification Number / Title 4 / AC-130J (PSP Retrofit)
ID Code (A=Service Ready, B=Not Service Ready):		-	MDAP/MAIS Code:	-
Modification Item 1 of 1: AC-130J PSP Retrofit			'	
Manufacturer Information				
Manufacturer Name: Lockheed Martin			Manufacturer Location: Lexington, KY	
Administrative Leadtime (in Months): 1			Production Leadtime (in Months): 10	
Dates	F	Y 2016	FY 2017	FY 2018
Contract Dates		an 2016	Nov 2016	Nov 2017
Delivery Dates	N	lov 2016	Sep 2017	Sep 2018
			'	Illation Quantity: 37
				·
			,	·
			,	
			,	·
				·
				- -
				·
				-
				·
				-
				-
				-
				-

Exhibit P-40, Budget Line Item Justification: FY 2018 United States Special Operations Command

Date: May 2017

Appropriation / Budget Activity / Budget Sub Activity:

0300D: Procurement, Defense-Wide / BA 02: Special Operations Command / BSA

5000C13000 / C-130 MODIFICATIONS

P-1 Line Item Number / Title:

1: Aviation Programs

Program Elements for Code B Items: N/A

Other Related Program Elements: 1160404BB, 1160427BB,

1160403BB

Line Item MDAP/MAIS Code: 0000

ID Code (A=Service Ready, B=Not Service Ready):

	Prior			FY 2018	FY 2018	FY 2018					То	
Resource Summary	Years	FY 2016	FY 2017	Base	осо	Total	FY 2019	FY 2020	FY 2021	FY 2022	Complete	Total
Procurement Quantity (Units in Each)	-	-	-	-	-	-	-	-	-	-	-	-
Gross/Weapon System Cost (\$ in Millions)	2,408.249	25.940	32.970	28.059	3.750	31.809	24.696	20.739	20.632	16.307	Continuing	Continuing
Less PY Advance Procurement (\$ in Millions)	-	-	-	-	-	-	-	-	-	-	-	-
Net Procurement (P-1) (\$ in Millions)	2,408.249	25.940	32.970	28.059	3.750	31.809	24.696	20.739	20.632	16.307	Continuing	Continuing
Plus CY Advance Procurement (\$ in Millions)	-	-	-	-	-	-	-	-	-	-	-	-
Total Obligation Authority (\$ in Millions)	2,408.249	25.940	32.970	28.059	3.750	31.809	24.696	20.739	20.632	16.307	Continuing	Continuing
(The following	Resource Sumi	mary rows are fo	r informational p	urposes only. Th	ne corresponding	budget request	s are documente	d elsewhere.)			ĺ	
Initial Spares (\$ in Millions)	8.338	-	-	-	-	-	-	-	-	-	-	8.338
Flyaway Unit Cost (\$ in Millions)	-	-	-	-	-	-	-	-	-	-	-	-
Gross/Weapon System Unit Cost (\$ in Millions)	-	-	-	-	-	-	-	-	-	-	-	-

Description:

The C-130 Modifications line item funds Special Operations Forces (SOF)-unique modifications to various SOF models of the C-130 aircraft and associated training systems. Program is comprised of modifications generated from mission performance deficiencies, logistics problems, and evaluation of emerging technologies. USSOCOM funds the procurement of SOF-peculiar systems such as electronic warfare and survivability, communication, situational awareness, training, intelligence surveillance and reconnaissance, weapons integration, and low cost modifications into the SOF C-130 fleet.

Volume 1 - 115

Exhibit P-40, Budget Line Item Justification: FY 2018 United States Special Operations Command

Date: May 2017

Appropriation / Budget Activity / Budget Sub Activity:

0300D: Procurement, Defense-Wide / BA 02: Special Operations Command / BSA

1: Aviation Programs

5000C13000 / C-130 MODIFICATIONS

P-1 Line Item Number / Title:

ID Code (A=Service Ready, B=Not Service Ready):

Program Elements for Code B Items: N/A

Other Related Program Elements: 1160404BB, 1160427BB,

1160403BB

Line Item MDAP/MAIS Code: 0000

	Exhibits Schedule					FY 2016	FY 2017	FY 2018 Base	FY 2018 OCO	FY 2018 Total
Exhibit Type	Title*	Subexhibits	ID CD	MDAP/ MAIS Code	Quantity / Total Cost (Each) / (\$ M)					
P-40a	C-130 Modification				- / 2,393.602	- / 14.779	- / 20.125	- / 16.606	- / 3.750	- / 20.356
P-3a	6 / EC-130J Commando Solo (Added Capability)				- / 14.647	- / 11.161	- / 12.845	- / 11.453	- / -	- / 11.453
P-40	Total Gross/Weapon System Cost				- / 2,408.249	- / 25.940	- / 32.970	- / 28.059	- / 3.750	- / 31.809

^{*}Title represents 1) the Number / Title for Items; 2) the Number / Title [DODIC] for Ammunition; and/or 3) the Number / Title (Modification Type) for Modifications. Title represents the P-40a Title when only the P-40a Summary/Total is shown. Note: Totals in this Exhibit P-40 set may not be exact or sum exactly due to rounding

Justification:

1. C-130 Low Cost Modifications (LCM). Minor modifications to MC-130H/J, AC-130W/U/J and EC-130J aircraft SOF-unique equipment to improve reliability and maintainability, correct deficiencies, address obsolescence, incorporate mission enhancements, and critical safety changes. Modifications include, but are not limited to: radar upgrades, avionics and display upgrades, sensor installations and upgrades. intelligence collection and dissemination capabilities, communication systems, mechanical and electrical modifications, and weapons integration. Current projects include but are not limited to AC-130U Global Positioning System (GPS) improvements, MC-130H GPS retrofit, MC-130H Joint Threat Warning System-Air Variant permanent installation, EC-130J Emergency Equipment Storage Bin installation, MC-130H lightweight armor, and MC-130J lightweight paratroop door armor installation.

FY 2018 PROGRAM JUSTIFICATION: Continues minor upgrades/modifications to SOF C-130 equipment.

- 2. Enhanced Situational Awareness (ESA). Provides C-130 SOF fleet with near-real time intelligence to include data fusion, threat detection, identification, and avoidance; electronic support measures for threat geo-location; and specific emitter identification.
- 3. C-130 Avionics Modifications. This program replaces various SOF C-130 unique avionics systems across the SOF C-130 fleet. MFP-4 funds address service-common avionics systems. Projects include but are not limited to GPS improvements and replacing the AP-102A Mission Computer on the MC-130H SOF aircraft due to obsolescence issues.

FY 2018 OVERSEAS CONTINGENCY OPERATIONS (OCO) PROGRAM JUSTIFICATION: Procures GPS hardening for MC-130H aircraft.

4. Simulator Block Updates (SBUD). The C-130 SBUD program sustains legacy C-130 aircrew training device capabilities by addressing concurrency, obsolescence, and fidelity training issues. C-130 weapon systems possessing aircrew training devices include the AC-130J, AC-130U, AC-130W, EC-130J, MC-130H and MC-130J.

FY 2018 PROGRAM JUSTIFICATION: The SBUD program continues to procure modifications to C-130 aircrew training devices to sustain or improve legacy training capabilities.

- 5. EC-130J Upgrade Modifications. This program funds the hardware and installation of SOF-unique portions of C-130J block cycle upgrades, airframe and aircraft infrastructure modifications.
- 6. EC-130J Commando Solo. Commando Solo supports combat operations by flying Military Information Support Operations (MISO) missions for the purpose of broadcasting radio and/or television signals deep into denied territory. This program funds the demodification of three legacy aircraft to make them SOF multi-mission capable and procurement of roll-on/roll-off Removable Airborne MISO Systems (RAMS).

FY 2018 PROGRAM JUSTIFICATION: Procures three RAMS kits, aircraft de-modifications, and program management.

Exhibit P-40a, Budget Item Justification For Aggregated Items: FY 2018 United States Special Operations Command

Appropriation / Budget Activity / Budget Sub Activity:

0300D / 02 / 1

P-1 Line Item Number / Title:
5000C13000 / C-130 MODIFICATIONS

C-130 Modification

0000007 027 1							-		00070						-		amound			
			Р	rior Year	's		FY 2016			FY 2017		FY	′ 2018 Ba	se	F	/ 2018 OC	0	FY	2018 Tot	tal
Item Number / Title [DODIC]	ID	MDAP/ MAIS Code	Unit Cost	Qty (Each)	Total Cost (\$ M)	Unit Cost	Qty (Each)	Total Cost (\$ M)	Unit Cost	Qty (Each)	Total Cost (\$ M)	Unit Cost	Qty (Each)	Total Cost (\$ M)	Unit Cost	Qty (Each)	Total Cost (\$ M)	Unit Cost	Qty (Each)	Total Cost (\$ M)
Modification			·		<u>'</u>		'											·		,
1 / C-130 Low Cost Modifications (LCM)			-	-	68.525	-	-	3.818	-	-	4.089	-	-	4.098	-	-	-	-	-	4.0
2 / Enhanced Situational Awareness			-	-	8.065	-	-	1.460	-	-	0.200	-	-	-	-	-	-	-	-	
3a / C-130 Avionics Modifications			-	-	19.075	-	-	1.898	-	-	-	-	-	-	-	-	-	-	-	-
3b / C-130 Avionics Modifications Overseas Continguency Operations			-	-	-	-	-	-	-	-	-	-	-	-	-	-	3.750	-	-	3.7
4 / Simulator Block Update (SBUD)			-	-	24.675	-	-	7.603	-	-	12.573	-	-	12.508	-	-	-	-	-	12.5
5 / EC-130J Upgrades			-	-	3.861	-	-	-	-	-	3.263	-	-	-	-	-	-	-	-	
Subtotal: Modification			-	-	124.201	-	-	14.779	-	-	20.125	-	-	16.606	-	-	3.750	-	-	20.3
Prior Year																				
1 / Prior Year Funding			-	-	2,261.278	-	-	-	-	-	-	-	-	-	-	-	-	-	-	-
2 / Prior Year Initial Spares			-	-	8.123	-	-	-	-	-	-	-	-	-	-	-	-	-	-	-
Subtotal: Prior Year			-	-	2,269.401	-	-	-	-	-	-	-	-	-	-	-	-	-	-	-
Total			-	-	2,393.602	-	-	14.779	_	-	20.125	-	_	16.606	_	_	3.750	_	-	20.35

Note: Subtotals or Totals in this Exhibit P-40a may not be exact or sum exactly, due to rounding.

Exhibit P-3a, Individual Modification: FY 2018 Ur	nited States Special O	perations Command	1	Dat	e: May 2017			
Appropriation / Budget Activity / Budget Sub Ac 0300D / 02 / 1		Item Number / Title 000 / C-130 MODIF			Modification Number / Title: 6 / EC-130J Commando Solo			
ID Code (A=Service Ready, B=Not Service Ready):		N	IDAP/MAIS Code:	•				
Resource Summary	Prior Years	FY 2016	FY 2017	FY 2018 Base	FY 2018 OCO	FY 2018 Total		
Procurement Quantity (Units in Each)			-	-	-	-		
Gross/Weapon System Cost (\$ in Millions)	14.6	47 11.16	1 12.845	11.453	-	11.453		
Less PY Advance Procurement (\$ in Millions)			-	-	-	-		
Net Procurement (P-1) (\$ in Millions)	14.6	47 11.16	1 12.845	11.453	-	11.453		

(The following Resource Summary rows are for information	onal purposes only. The cor	responding budget request	s are documented elsewhe	re.)		
Initial Spares (\$ in Millions)	0.215	-	-	-	-	-
Gross/Weapon System Unit Cost (\$ in Millions)	-	-	-	-	-	-

11.161

12.845

11.453

14.647

Description:

Plus CY Advance Procurement (\$ in Millions)

Total Obligation Authority (\$ in Millions)

Commando Solo supports combat operations by flying Military Information Support Operations (MISO) missions for the purpose of broadcasting radio and/or television signals deep into denied territory.	This
program funds the demodification of three legacy aircraft to make them SOF multi-mission capable and procurement of roll-on/roll-off Removable Airborne MISO Systems (RAMS).	

11.453

Exhibit P-3a, Individual Modification: FY	2018 United States	Special Operations Co	mmand	Date: May 2017			
Appropriation / Budget Activity / Budget 0300D / 02 / 1	Sub Activity:	P-1 Line Item Number 5000C13000 / C-130			Modification Numbe 6 / EC-130J Comman		
ID Code (A=Service Ready, B=Not Service Ready):		'	MDAP/MAIS Cod	1			
Models of Systems Affected: EC-130J	Modif	ication Type: Added C	apability	Related RDT	&E PEs: 1160403BB		
	Prior Years	FY 2016	FY 2017	FY 2018 Base	FY 2018 OCO	FY 2018 Total	
Financial Plan	Qty (Each) I Total Cost (\$ M)	Qty (Each) I Total Cost (\$ M)	Qty (Each) I Total Cost (\$ M)	Qty (Each) I Total Cost (\$ M)	Qty (Each) I Total Cost (\$ M)	Qty (Each) I Total Cost (\$ M)	
RDT&E PE #							
1160403BB	- /1.366	- 12.375	- 1 -	- 1 -	- 1 -	- 1 -	
Procurement							
Modification Item 1 of 1: EC-130J Commando Solo							
B Kits					_		
Recurring					_		
RAMS Hardware	- 1 -	3 / 6.600	- 1 -	1 / 2.000	- 1 -	1/2.00	
Prior Year	- / 12.723	- 1 -	- 1 -	- 1 -	- 1 -	- 1 -	
Subtotal: Recurring	- /12.723	3/6.600	- / -	1/2.000	- / -	1/2.00	
Non-Recurring			•				
Non Recurring Engineering (NRE)	- /1.490	- / 0.159	- 1 -	- 1 -	- 1 -	- 1 -	
EC-130J Demodification	- 1 -	- /4.302	- /12.507	- /9.378	- 1 -	- 19.37	
Initial Spares	- / 0.215	- 1 -	- 1 -	- 1 -	- 1 -	- 1 -	
Subtotal: Non-Recurring	- /1.705	- /4.461	- /12.507	- /9.378	- / -	- /9.37	
Subtotal: EC-130J Commando Solo	- /14.428	3 / 11.061	- /12.507	1 / 11.378	- / -	1 / 11.37	
Subtotal: Procurement, All Modification Items	- /14.428	- /11.061	- /12.507	- /11.378	- / -	- /11.37	
Support (All Modification Items)							
Program Management	- / 0.219	- /0.100	- / 0.100	- / 0.075	- 1 -	- /0.07	
Data/Training	- 1 -	- 1 -	- / 0.238	- 1 -	- 1 -	- 1 -	
Subtotal: Support	- /0.219	- /0.100	- /0.338	- /0.075	- / -	- /0.07	
Installation							
Subtotal: Installation	- / -	- / -	- / -	- / -	- / -	- / -	
Total							
Total Cost (Procurement + Support + Installation)	14.647	11.161	12.845	11.453	-	11.453	

Exhibit P-3a, Individual Modification: FY 2018 United Sta	ates Special Oper	ations Command	Date: May 2017			
Appropriation / Budget Activity / Budget Sub Activity: 0300D / 02 / 1		m Number / Title: 0 / C-130 MODIFICATIONS	Modification Number / Title: 6 / EC-130J Commando Solo			
ID Code (A=Service Ready, B=Not Service Ready):	I	MDAP/MAIS Code:				
Modification Item 1 of 1: EC-130J Commando Solo						
Manufacturer Information						
Manufacturer Name: John's Hopkins Applied Physics Laboratory		Manufacturer Location: Laurel, MD				
Administrative Leadtime (in Months): 2		Production Leadtime (in Months): 6				
Dates	FY 2016	FY 2017	FY 2018			
	Jun 2016	Feb 2017				
Delivery Dates	Jan 2017	Aug 2017	Mar 2018			
Installation Information						
Method of Implementation (Organic): Field Implementation		Installa	ation Quantity: 7			
Method of Implementation (Organic): Field Implementation		Installa	ation Quantity: 7			
Method of Implementation (Organic): Field Implementation		Installa	ation Quantity: 7			
Method of Implementation (Organic): Field Implementation		Installa	ation Quantity: 7			
Method of Implementation (Organic): Field Implementation		Installa	ation Quantity: 7			
Method of Implementation (Organic): Field Implementation		Installa	ation Quantity: 7			
Method of Implementation (Organic): Field Implementation		Installa	ation Quantity: 7			
Method of Implementation (Organic): Field Implementation		Installa	ation Quantity: 7			
Method of Implementation (Organic): Field Implementation		Installa	ation Quantity: 7			
Method of Implementation (Organic): Field Implementation		Installa	ation Quantity: 7			
Method of Implementation (Organic): Field Implementation		Installa	ation Quantity: 7			
Method of Implementation (Organic): Field Implementation		Installa	ation Quantity: 7			
Method of Implementation (Organic): Field Implementation		Installa	ation Quantity: 7			
Method of Implementation (Organic): Field Implementation		Installa	ation Quantity: 7			

Exhibit P-40, Budget Line Item Justification: FY 2018 United States Special Operations Command

Date: May 2017

Appropriation / Budget Activity / Budget Sub Activity:

0300D: Procurement, Defense-Wide / BA 02: Special Operations Command / BSA 2: Shipbuilding

2010US / UNDERWATER SYSTEMS

P-1 Line Item Number / Title:

ID Code (A=Service Ready, B=Not Service Ready):

Program Elements for Code B Items: N/A

Other Related Program Elements: 1160483BB

Line Item MDAP/MAIS Code: N/A

	Prior			FY 2018	FY 2018	FY 2018					То	
Resource Summary	Years	FY 2016	FY 2017	Base	oco	Total	FY 2019	FY 2020	FY 2021	FY 2022	Complete	Total
Procurement Quantity (Units in Each)	-	-	-	-	-	-	-	-	-	-	-	-
Gross/Weapon System Cost (\$ in Millions)	54.489	29.021	37.098	92.606	-	92.606	88.541	42.097	9.523	9.714	Continuing	Continuing
Less PY Advance Procurement (\$ in Millions)	-	-	-	-	-	-	-	-	-	-	-	-
Net Procurement (P-1) (\$ in Millions)	54.489	29.021	37.098	92.606	-	92.606	88.541	42.097	9.523	9.714	Continuing	Continuing
Plus CY Advance Procurement (\$ in Millions)	-	-	-	-	-	-	-	-	-	-	-	-
Total Obligation Authority (\$ in Millions)	54.489	29.021	37.098	92.606	-	92.606	88.541	42.097	9.523	9.714	Continuing	Continuing
(The following	Resource Sumi	mary rows are fo	r informational p	urposes only. Th	ne corresponding	budget request	s are documente	d elsewhere.)				
Initial Spares (\$ in Millions)	1.622	2.563	1.707	8.719	-	8.719	4.241	1.071	0.004	-	-	19.927
Flyaway Unit Cost (\$ in Millions)	-	-	-	-	-	-	-	-	-	-	-	-
Gross/Weapon System Unit Cost (\$ in Millions)	-	-	-	-	-	-	-	-	-	-	-	-

Description:

The Underwater Systems line item procures dry and wet combat submersibles, modifications, and field changes to the Dry Deck Shelter (DDS), and various systems and components for Special Operations Forces (SOF) Combat Diving. Current acquisition procurement programs of record are the Seal Delivery Vehicle (SDV), Shallow Water Combat Submersible (SWCS) program, Dry Combat Submersible (DCS), SOF Combat Diving and Dry Deck Shelter (DDS). Seal Delivery Vehicle (SDV) is the legacy free flooding combat submersible supporting current operations, and will be replaced by the SWCS. SWCS is the next generation free-flooding combat submersible that transports SOF personnel and their combat equipment in hostile waters for a variety of missions. SOF units require specialized underwater systems that improve their warfighting capability and survivability in harsh operating environments. The Dry Combat Submersibles (DCS) will provide the capability to insert and extract SOF and/or payloads into denied areas from strategic distances. The program is structured to minimize technical, cost, and schedule risks by leveraging commercial technologies, procedures, and classing methods to achieve an affordable DCS. Other examples of underwater systems and maritime equipment include, but may not be limited to, underwater navigation, diving equipment, and underwater propulsion systems. SOF Combat Diving systems support the unique requirements impacting fully equipped operators while conducting underwater, real-world missions. Systems and equipment are used in the conduct of infiltration/extraction, reconnaissance, beach obstacle clearance, and other missions. The capabilities of submersible systems and unique equipment provides small, highly trained forces the ability to successfully engage the enemy and conduct operations associated with SOF maritime missions.

Volume 1 - 121

Exhibit P-40, Budget Line Item Justification: FY 2018 United States Special Operations Command

Date: May 2017

Appropriation / Budget Activity / Budget Sub Activity:

0300D: Procurement, Defense-Wide / BA 02: Special Operations Command / BSA

2010US / UNDERWATER SYSTEMS

P-1 Line Item Number / Title:

2: Shipbuilding

Program Elements for Code B Items: N/A

Other Related Program Elements: 1160483BB

Line Item MDAP/MAIS Code: N/A

ID Code (A=Service Ready, B=Not Service Ready):

	Exhibits Schedule				Prior Years	FY 2016	FY 2017	FY 2018 Base	FY 2018 OCO	FY 2018 Total
Exhibit Type	Title*	Subexhibits	ID CD	MDAP/ MAIS Code	Quantity / Total Cost (Each) / (\$ M)					
P-40a	Category - Underwater Systems / 1. Dry Deck Shelter (DDS)				- /20.329	- / 1.949	- / 2.255	- / 6.419	- / -	- / 6.419
P-40a	Category - Underwater Systems / 2. Shallow Water Combat Submersible (SWCS)				- /27.589	- / 25.598	- / 33.691	- /38.763	- / -	- / 38.763
P-40a	Category - Underwater Systems / 3. Dry Combat Submersibles (DCS)				- / -	- / -	- / -	- /46.820	- / -	- / 46.820
P-40a	Category - Underwater Systems / 4. SOF Combat Diving				- / -	- / -	- / 1.152	- / 0.604	- / -	- / 0.604
P-40a	Category - Underwater Systems / 5. SEAL Delivery Vehicle (SDV)				- /6.571	- /1.474	- / -	- / -	- / -	- / -
P-40	Total Gross/Weapon System Cost	·		- / 54.489	- / 29.021	- / 37.098	- / 92.606	- 1 -	- / 92.606	

^{*}Title represents 1) the Number / Title for Items; 2) the Number / Title [DODIC] for Ammunition; and/or 3) the Number / Title (Modification Type) for Modifications. Title represents the P-40a Title / Category Title when only P-40a Categories are shown.

Note: Totals in this Exhibit P-40 set may not be exact or sum exactly due to rounding.

Justification:

1. DDS. The DDS is a certified diving system that attaches to modified host submarines. Program provides certification, field changes, and modifications for the DDS.

FY 2018 PROGRAM JUSTIFICATION: Procures minor modification efforts and field changes to the current class of six DDSs that are in service with the U.S. Navy. Funding continues engineering design, fabrication, assembly, acceptance, and testing for field change kits. Includes changes for relocation of equipment inside the DDS hangar to accommodate SWCS, also includes field changes for items such as camera replacements, gauge replacements, mechanical quieting, lighting upgrades, and other general field changes to support deficiency resolution.

2. SWCS. The SWCS is the replacement for the SEAL Delivery Vehicle. SWCS is the next generation free-flooding combat submersible that transports SOF personnel and their combat equipment in hostile waters for a variety of missions. Procurement funds the replacement system and provides government furnished equipment (GFE) such as satellite communications antennas, batteries, docking sonar and radios.

FY 2018 PROGRAM JUSTIFICATION: Purchases two SWCS vehicles. GFE (batteries and trailers), detachment deployment packages, and initial spares.

3. DCS. The DCS provides SOF with a dry diver lock-in and lock-out capability that transports personnel and their combat equipment in hostile waters for a variety of missions.

FY 2018 PROGRAM JUSTIFICATION: Purchases one DCS vehicle and initial spares. This program is an FY 2018 new start.

4. SOF Combat Diving. This program provides for procurement and transition of SOF peculiar diving technologies for the SOF combat diver while conducting underwater, real-world missions.

FY 2018 PROGRAM JUSTIFICATION: Procures 12 diver environmental protection items.

5. SDV. The SDV MK-8 is a free-flooding combat submersible that conducts clandestine exploitations in littoral environments in support of combatant commanders and interagency partners. The SDV will soon be replaced by the SWCS. Plan to begin demilitarization of SDV MK-8 in FY 2018. Procurement funds obsolescence of existing parts in order to effectively support continued mission needs on the SDV Mk 8.

Exhibit P-40a, Budget Item Justification For Aggregated Items: FY 2018 United States Special Operations Command

Appropriation / Budget Activity / Budget Sub Activity:

0300D / 02 / 2

P-1 Line Item Number / Title:
2010US / UNDERWATER SYSTEMS

Date: May 2017

Aggregated Items Title:
Underwater Systems

0300010212							2010037 ONDERWATER STOTEMS					Onderwater Systems							
			Prior Year	s		FY 2016			FY 2017		F	/ 2018 Ba	se	F۱	/ 2018 OC	0	FY	2018 Tot	al
Item Number / ID Title [DODIC] CD	M	AIS Unit Cost (\$ M)	Qty (Each)	Total Cost (\$ M)	Unit Cost	Qty (Each)	Total Cost (\$ M)	Unit Cost	Qty (Each)	Total Cost (\$ M)	Unit Cost	Qty (Each)	Total Cost (\$ M)	Unit Cost	Qty (Each)	Total Cost (\$ M)	Unit Cost	Qty (Each)	Total Cost (\$ M)
1. Dry Deck Shelter (DDS)		'																	
1 / Minor Modifications/Field Changes		-	-	20.329	-	-	1.949	-	-	2.255	-	-	6.419	-	-	-	-	-	6.419
Subtotal: 1. Dry Deck Shelter	(DD:	s) -	-	20.329	-	-	1.949	-	-	2.255	-	-	6.419	-	-	-	-	-	6.419
2. Shallow Water Combat Sub	mer	sible (SWCS)																	
1 / Low Rate Initial Production		15.100	1	15.100	15.100	1	15.100	15.100	2	30.200	-	-	-	-	-	-	-	-	-
2 / Craft System		-	-	-	-	-	-	-	-	-	15.300	2	30.600	-	-	-	15.300	2	30.600
3 / Government Furnished Equipment / ECP & Detachment Deployment Packages		-	-	10.867	-	-	7.935	-	-	1.834	-	-	1.903	-	-	-	-	-	1.903
4 / Initial Spares		-	-	1.622	-	-	2.563	-	-	1.657	-	-	6.260	-	-	-	-	-	6.260
Subtotal: 2. Shallow Water Co. Submersible (SWCS)	mba	nt _	-	27.589	-		25.598	-	-	33.691	-	-	38.763	-		-	-	-	38.763
3. Dry Combat Submersibles (DCS	5)																	
1 / Craft Systems & Minor Modifications		-	-	-	-	-	-	-	-	-	44.395	1	44.395	-	-	-	44.395	1	44.395
2 / Initial Spares		-	-	-	-	-	-	-	-	-	-	-	2.425	-	-	-	-	-	2.425
Subtotal: 3. Dry Combat Submersibles (DCS)		-	-	-	-	-	-	-	-	-	-	-	46.820	-	-	-	-	-	46.820
4. SOF Combat Diving																			
1 / SOF Combat Diving Systems		-	-	-	-	-	-	0.069	16	1.102	0.048	12	0.570	-	-	-	0.048	12	0.570
2 / Initial Spares		-	-	-	-	-	-	-	-	0.050	-	-	0.034	-	-	-	-	-	0.034
Subtotal: 4. SOF Combat Divir	ıg	-	-	-	-	-	-	-	-	1.152	-	-	0.604	-	-	-	-	-	0.604
5. SEAL Delivery Vehicle (SDV	')																		
1 / Obsolescence ECPs		-	-	6.571	-	-	1.474	-	-	-	-	-	-	-	-	-	-	-	-
Subtotal: 5. SEAL Delivery Ver (SDV)	hicle	-	-	6.571	-	-	1.474	-	-	-	-	-	-	-	-	-	-	-	-
Total		-	-	54.489		-	29.021	-	-	37.098	-	-	92.606	-	-	-	-	-	92.606
Note: Cubtotale or Totale in	- Al- :	- F. Libit D 40-					lina												

Note: Subtotals or Totals in this Exhibit P-40a may not be exact or sum exactly, due to rounding.



Exhibit P-40, Budget Line Item Justification: FY 2018 United States Special Operations Command

Date: May 2017

Appropriation / Budget Activity / Budget Sub Activity:

o office otates opedial operations confin

0300D: Procurement, Defense-Wide / BA 02: Special Operations Command / BSA

02030RDN / ORDNANCE ITEMS <\$5M

P-1 Line Item Number / Title:

3: Ammunition Programs

Program Elements for Code B Items: N/A

Other Related Program Elements: 1160481BB, 1160431BB

Line Item MDAP/MAIS Code: N/A

ID Code (A=Service Ready, B=Not Service Ready):

ne Item MDAP/MAIS Code: N/A														
Resource Summary	Prior Years	FY 2016	FY 2017	FY 2018 Base	FY 2018 OCO	FY 2018 Total	FY 2019	FY 2020	FY 2021	FY 2022	To Complete	Total		
Procurement Quantity (Units in Each)	-	-	-	-	-	-	-	-	-	-	-	-		
Gross/Weapon System Cost (\$ in Millions)	359.888	195.079	166.771	112.331	62.643	174.974	124.450	146.751	156.857	158.945	Continuing	Continuing		
Less PY Advance Procurement (\$ in Millions)	-	-	-	-	-	-	-	-	-	-	-	-		
Net Procurement (P-1) (\$ in Millions)	359.888	195.079	166.771	112.331	62.643	174.974	124.450	146.751	156.857	158.945	Continuing	Continuing		
Plus CY Advance Procurement (\$ in Millions)	-	-	-	-	-	-	-	-	-	-	-	-		
Total Obligation Authority (\$ in Millions)	359.888	195.079	166.771	112.331	62.643	174.974	124.450	146.751	156.857	158.945	Continuing	Continuing		
(The following	Resource Sumi	mary rows are fo	r informational p	urposes only. Th	e corresponding	n budget request	s are documente	ed elsewhere.)	•					
Initial Spares (\$ in Millions)	-	-	-	-	-	-	-	-	-	-	-	-		
Flyaway Unit Cost (\$ in Dollars)	-	-	-	-	-	-	-	-	-	-	-	-		
Gross/Weapon System Unit Cost (\$ in Dollars)	-	-	-	-	-	-	-	-	-	-	-	-		

Description:

This line item funds ordnance items, munitions, small caliber, medium caliber, and large caliber ammunition, demolitions, pyrotechnics, explosive initiation devices, underwater munitions, grenades, foreign weapons and ammunition, air delivered munitions, precision guided munitions, shoulder fired munitions and rockets for Special Operations Forces (SOF). Ammunition provided will allow SOF components to accomplish the required annual training, support required combat missions, and build toward the required war reserve quantities.

Exhibit P-40, Budget Line Item Justification: FY 2018 United States Special Operations Command

Date: May 2017

Appropriation / Budget Activity / Budget Sub Activity:

0300D: Procurement, Defense-Wide / BA 02: Special Operations Command / BSA

3: Ammunition Programs

P-1 Line Item Number / Title:

0203ORDN / ORDNANCE ITEMS <\$5M

ID Code (A=Service Ready, B=Not Service Ready):

Program Elements for Code B Items: N/A

Other Related Program Elements: 1160481BB, 1160431BB

Line Item MDAP/MAIS Code: N/A

	Exhibits Schedule				Prior Years	FY 2016	FY 2017	FY 2018 Base	FY 2018 OCO	FY 2018 Total
Exhibit Type	Title*	Subexhibits	ID CD	MDAP/ MAIS Code	Quantity / Total Cost (Each) / (\$ M)					
P-40a	ORDNANCE ITEMS <\$5M				- / 359.888	- / 195.079	- / 166.771	- / 112.331	- / 62.643	- / 174.974
P-40	Total Gross/Weapon System Cost			- / 359.888	- / 195.079	- / 166.771	- / 112.331	- / 62.643	- / 174.974	

^{*}Title represents 1) the Number / Title for Items; 2) the Number / Title [DODIC] for Ammunition; and/or 3) the Number / Title (Modification Type) for Modifications. Title represents the P-40a Title when only the P-40a Summary/Total is shown.

Note: Totals in this Exhibit P-40 set may not be exact or sum exactly due to rounding.

Justification:

1. Air Delivered Munitions. Program provides AC-130 gunship munitions to include several tactical and training configurations of the 105mm, 40mm, 30mm, 25mm and fuzes, including the associated safety certification, Insensitive Munitions (IM) gualification, production engineering and transportation. This program received Overseas Contingency Operations (OCO) funding in FY 2016.

FY 2018 PROGRAM JUSTIFICATION: Procures and qualifies air delivered ammunition to meet mission requirements required to maintain AC-130 Gunship crew mission-related readiness skills and provides combat mission support. Procures several tactical and training configurations of 105mm, 25mm, and 30mm ammunition and fuzes. Replenishes munitions expended in real-world events and training. Actual quantities vary depending on training requirements.

2. Small Caliber Bullets. Provides barrel launched munitions including the associated safety certification, IM qualification, production engineering and transportation. Provides several tactical and training configurations of U.S. and non-standard foreign munitions, weapons and related equipment, in calibers of 4.6mm, 5.45mm, 5.56mm, 6.5mm, .260, 7.62mm, .300, .338, 9mm, .357, .380, .40, .44, .45, .50, 12.7mm, 14.7mm, 12 gauge, 25mm, 40mm, 60mm, 64mm, 66mm, 81mm, 84mm, 105mm, 4.2", 107mm, 120mm, 155mm, rocket propelled grenades and other calibers as required.

FY 2018 PROGRAM JUSTIFICATION: Funding procures the following munitions: Rifle, Sniper Rifle, and Machine Gun (all types of 5.56mm, 7.62mm, 40mm, .300 WM and .50 Caliber); Replenishes munitions expended in real-world events and training. Procures various types of Non-Standard foreign ammunition. Actual quantities vary depending on training requirements.

3. Demolition, Breaching and Pyrotechnics. Provides Demolition, Breaching and Pyrotechnics munitions including the associated safety certification, IM qualification, production engineering and transportation. Provides several tactical and training configurations of munitions and related equipment of explosively formed penetrators, conical shape charges, linear shaped charges, diversionary devices, demolition hand grenades, breaching devices, explosives, firing devices, underwater munitions, flares, signaling devices, along with tools, equipment, and attaching devices for constructing and emplacing a variety of demolition charges and other munitions as required.

FY 2018 PROGRAM JUSTIFICATION: Procures grenades (offensive/smoke), training devices, a variety of demolition material consisting of explosives, firing devices, and accessories. Replenishes munitions expended in real-world events and training. Actual quantities vary depending on training requirements.

FY 2018 OVERSEAS CONTINGENCY OPERATIONS (OCO) PROGRAM JUSTIFICATION: Procures 28,140 Flares XM216E5 and 14,070 Flares XM219 critical aircraft survivability equipment flares as a follow-on to JUONS SO-0010. SOF Rotary Wing aircraft supporting overseas operations are depleting the current infrared countermeasures flare inventory at a higher than anticipated rate.

4. Shoulder Fired Munitions and Rockets. Provides shoulder fired munitions, launchers, and rockets including the associated safety certification, IM qualification, production engineering and transportation. Provides tactical and training configurations of munitions and related equipment providing armored vehicle destruction, bunker and hardened facility destruction, soft target destruction, fire from enclosure, anti-personnel, smoke obscuration, visible and infrared illumination, as well as sub-caliber training devices with back blast simulation. These systems give SOF extended range fires to operate where no artillery, mortar, or armor support is available.

UNCLASSIFIED
Page 2 of 5

	OHOLA	OOII ILD	
Exhibit P-40, Budget Line Item Justification:	FY 2018 United States Special Ope	ations Command	Date: May 2017
Appropriation / Budget Activity / Budget Sub 0300D: Procurement, Defense-Wide / BA 02: Sp 3: Ammunition Programs		P-1 Line Item Numbe 0203ORDN / ORDNAN	
D Code (A=Service Ready, B=Not Service Ready):	Program Elements for Code B I	tems: N/A	Other Related Program Elements: 1160481BB, 1160431BB
Line Item MDAP/MAIS Code: N/A			
FY 2018 PROGRAM JUSTIFICATION: Procures 2,121 M3 events and training. Actual quantities vary depending on training.		eapons System shoulder fired	munitions, and launchers. Replenishes munitions expended in real-world
			IM qualification, production engineering, transportation, and provides for the battlefield. This program received OCO funding in FY 2015, FY 2016 and FY
FY 2018 PROGRAM JUSTIFICATION: Procures 277 SOP	GMs.		
FY 2018 OCO PROGRAM JUSTIFICATION: Procures 478	SOPGMs.		

LI 0203ORDN - ORDNANCE ITEMS <\$5M United States Special Operations Command

Exhibit P-40a, Budget Item Justification For Aggregated Items: FY 2018 United States Special Operations Command Date: May 2017

Appropriation / Budget Activity / Budget Sub Activity: P-1 Line Item Number / Title: Aggregated Items Title: O2030RDN / ORDNANCE ITEMS <\$5M

0300D / 02 / 3	0203ORDN / ORDNANCE ITEMS <\$5M ORDNANCE ITEMS <\$5M								1											
			F	rior Years	;		FY 2016			FY 2017		FY	′ 2018 Bas	se	FY	2018 OC	0	FY	′ 2018 Tot	tal
Item Number / Title [DODIC]	ID CD	MDAP/ MAIS Code	Unit Cost	Qty (Each)	Total Cost (\$ M)	Unit Cost	Qty (Each)	Total Cost (\$ M)	Unit Cost	Qty (Each)	Total Cost (\$ M)	Unit Cost	Qty (Each)	Total Cost (\$ M)	Unit Cost	Qty (Each)	Total Cost (\$ M)	Unit Cost	Qty (Each)	Total Cost (\$ M)
Air Delivered Munitions			'	,			,		'	· · · · · · · · · · · · · · · · · · ·		'				· · · · · · · · · · · · · · · · · · ·				
1 / 105MM			661.48	31,000	20.506	508.05	16,400	8.332	655.52	30,174	19.780	668.63	30,791	20.588	-	-	-	668.63	30,791	20.58
2 / 105MM (OCO)			-	-	-	513.25	20,982	10.769	-	-	-	-	-	-	-	-	-	-	-	-
3 / 25MM			62.47	120,000	7.496	50.70	62,600	3.174	52.38	87,820	4.600	64.03	46,853	3.000	-	-	-	64.03	46,853	3.00
4 / 40MM			268.82	200,000	53.763	-	-	-	-	-	-	-	-	-	-	-	-	-	-	-
5 / 30MM			58.59	75,000	4.394	53.90	526,000	28.350	55.12	72,569	4.000	17.15	233,236	4.000	-	-	-	17.15	233,236	4.00
Subtotal: Air Delivered M	lunitic	ons		-	86.159	-	-	50.625	-	-	28.380	-	-	27.588	-	-	-	-	-	27.58
Small Caliber Bullets																				
1 / 40MM			44.29	75,499	3.344	41.10	10,000	0.411	128.09	13,068	1.674	44.71	7,000	0.313	-	-	-	44.71	7,000	0.31
2 / Shotgun Ammo			2.46	67,960	0.167	2.58	12,000	0.031	-	-	-	-	-	-	-	-	-	-	-	-
3 / Handgun Ammo			0.41	94,083	0.039	0.50	16,000	0.008	-	-	-	0.49	350,000	0.171	-	-	-	0.49	350,000	0.17
4 / Rifle Ammo			1.72	17,253,529	29.592	1.76	5,724,000	10.073	1.67	8,636,526	14.423	1.48	6,000,000	8.856	-	-	-	1.48	6,000,000	8.85
5 / Machine-Gun Ammo			2.38	14,350,656	34.087	2.31	4,800,000	11.085	2.29	8,800,000	20.144	2.28	6,300,000	14.354	-	-	-	2.28	6,300,000	14.35
6 / Foreign Ammo			1.16	7,483,898	8.676	1.24	1,300,000	1.608	1.14	4,500,000	5.144	1.13	3,000,000	3.394	-	-	-	1.13	3,000,000	3.39
Subtotal: Small Caliber B	Bullets	;	-	-	76.105	-	-	23.216	•	-	41.384	-	-	27.088	-	-	-	-	-	27.08
Demolition, Breaching an	ıd Pyı	rotechni	cs																	
1 / Grenade Offensive / Smoke (All Types)			211.64	48,531	10.271	105.32	25,000	2.633	277.90	21,845	6.071	109.40	30,000	3.282	-	-	-	109.40	30,000	3.28
2 / Training Devices			197.55	2,607	0.515	231.40	5,000	1.157	221.51	2,324	0.515	202.11	9,000	1.819	-	-	-	202.11	9,000	1.81
3 / Explosives, Firing Devices, and Accessories			25.14	33,135	0.833	150.57	124,000	18.671	29.30	10,921	0.320	215.06	111,700	24.022	-	-	-	215.06	111,700	24.02
4 / Flares Two Burst (OCO)			-	-	-	-	-	-	600.00	15,000	9.000	-	-	-	-	-	-	-	-	-
5 / Flares XM216E5 (OCO)			-	-	-	-	-	-	-	-	-	-	-	-	285.00	28,140	8.020	285.00	28,140	8.02
6 / Flares XM219 (OCO)			-	-	-	-	-	-	-	-	-	-	-	-	425.00	14,070	5.980	425.00	14,070	5.98
Subtotal: Demolition, Bre Pyrotechnics	achir	ng and	-	-	11.619	-	-	22.461	-	-	15.906	-	-	29.123	-	-	14.000	-	-	43.12
Shoulder Fired Munitions	and	Rockets																		
1 / M72 LAW			3,594.87	1,950	7.010	-	-	-	-	-	-	-	-	-	-	-	-	-	-	-
2 / M3 MAAWS			1,571.07	9,913	15.574	1,942.11	6,115	11.876	1,702.04	5,719	9.734	1,721.21	2,121	3.650	-	-	-	1,721.21	2,121	3.65
3 / 2.75" Rockets			1,456.16	10,218	14.879	-	-	-	1,727.65	1,700	2.937	-	-	-	-	-	-	-	-	-
Subtotal: Shoulder Fired and Rockets	Muni	tions	-	-	37.463	-	-	11.876	-	-	12.671	-	-	3.650	-	-	-	-	-	3.65
Stand-Off Precision Guid	ed Mu	unitions	(SOPGM)																	
1 / SOPGM			92,007.37	1,085	99.828	109,808.10	568	62.371	89,471.91	178	15.926	89,826.71	277	24.882	-	-	-	89,826.71	277	24.882

Exhibit P-40a, Budget Item Justification For Aggregated Ite	ms: FY 2018 United States Special Operations Command	Date: May 2017
Appropriation / Budget Activity / Budget Sub Activity: 0300D / 02 / 3	P-1 Line Item Number / Title: 02030RDN / ORDNANCE ITEMS <\$5M	Aggregated Items Title: ORDNANCE ITEMS <\$5M

	NDAR NO			FY 2016			FY 2017		FΥ	′ 2018 Ba	se	F	/ 2018 OC	:0	F	/ 2018 Tot	tal			
Item Number / Title [DODIC]	ID CD	MDAP/ MAIS Code	Unit Cost	Qty (Each)	Total Cost (\$ M)	Unit Cost	Qty (Each)	Total Cost (\$ M)	Unit Cost	Qty (Each)	Total Cost (\$ M)	Unit Cost	Qty (Each)	Total Cost (\$ M)	Unit Cost	Qty (Each)	Total Cost (\$ M)	Unit Cost	Qty (Each)	Total Cost (\$ M)
2 / SOPGM (OCO)			89,383.49	545	48.714	110,000.00	223	24.530	80,527.61	652	52.504	-	-	-	101,763.36	478	48.643	101,763.36	478	48.643
Subtotal: Stand-Off Preci Munitions (SOPGM)	ision	Guided	-	-	148.542		-	86.901	-	-	68.430	•	-	24.882	-	-	48.643	-	-	73.525
Total			-	-	359.888	-	-	195.079	-	-	166.771	-	-	112.331	-	-	62.643	-	-	174.974

Note: Subtotals or Totals in this Exhibit P-40a may not be exact or sum exactly, due to rounding.



Exhibit P-40, Budget Line Item Justification: FY 2018 United States Special Operations Command

Date: May 2017

Appropriation / Budget Activity / Budget Sub Activity:

P-1 Line Item Number / Title:

0300D: Procurement, Defense-Wide / BA 02: Special Operations Command / BSA

020400INTL / INTELLIGENCE SYSTEMS

4: Other Procurement Programs

ID Code (A=Service Ready):

Program Elements for Code B Items: 1160405BB

Other Related Program Elements: 1160405BB

Line Item MDAP/MAIS Code: N/A

Line item MDAP/MAIS Code: N/A												
Resource Summary	Prior Years	FY 2016	FY 2017	FY 2018 Base	FY 2018 OCO	FY 2018 Total	FY 2019	FY 2020	FY 2021	FY 2022	To Complete	Total
Procurement Quantity (Units in Each)	-	-	-	-	-	-	-	-	-	-	-	-
Gross/Weapon System Cost (\$ in Millions)	1,426.451	105.554	104.163	82.538	12.000	94.538	76.856	88.864	93.498	95.303	Continuing	Continuing
Less PY Advance Procurement (\$ in Millions)	-	-	-	-	-	-	-	-	-	-	-	-
Net Procurement (P-1) (\$ in Millions)	1,426.451	105.554	104.163	82.538	12.000	94.538	76.856	88.864	93.498	95.303	Continuing	Continuing
Plus CY Advance Procurement (\$ in Millions)	-	-	-	-	-	-	-	-	-	-	-	-
Total Obligation Authority (\$ in Millions)	1,426.451	105.554	104.163	82.538	12.000	94.538	76.856	88.864	93.498	95.303	Continuing	Continuing
(The following	g Resource Sumi	mary rows are fo	r informational p	urposes only. Th	he corresponding	budget request	s are documente	d elsewhere.)				
Initial Spares (\$ in Millions)	26.844	1.838	1.472	1.385	-	1.385	0.994	0.981	0.958	0.976	Continuing	Continuing
Flyaway Unit Cost (\$ in Millions)	-	-	-	-	-	-	-	-	-	-	-	-
Gross/Weapon System Unit Cost (\$ in Millions)	-	-	-	-	-	-	-	-	-	-	-	-

Description:

This P-1 line item is part of the Military Intelligence Program. This line item provides for the identification, development, and testing of Special Operations Forces (SOF) intelligence equipment to identify and eliminate deficiencies in providing timely intelligence to deployed forces. Sub-projects address the primary areas of intelligence dissemination, sensor systems, integrated threat warning to SOF mission platforms, and tactical exploitation of national system capabilities. The systems procured in this line item are Joint Threat Warning System (JTWS); Special Operations Tactical Video System/Reconnaissance, Surveillance, and Target Acquisition (TVS/RSTA); Tactical Local Area Network (TACLAN); Hostile Forces-Tagging, Tracking, and Locating (HF-TTL); Medium Altitude Intelligence Surveillance and Reconnaissance (ISR); Special Operations Command, Research, Analysis and Threat Evaluation System (SOCRATES); Sensitive Site Exploitation (SSE), Integrated Survey Program (ISP); and Special Operations Forces Planning, Rehearsal, and Execution Preparation (SOFPREP).

U.S. Special Operations Command (USSOCOM) has developed an overall strategy to ensure that Command, Control, Communications, Computers, and Intelligence (C4I) systems continue to provide SOF with the required capabilities into the 21st century. USSOCOM's C4I programs are comprised of an integrated network of systems providing positive command and control and the timely exchange of intelligence and threat warning to all organizational echelons. The C4I systems that support this architecture employ the latest standards and technology by transitioning from separate systems to full integration with the SOF Information Environment (SIE). The SIE allows SOF elements to operate with any force combination in multiple environments. The intelligence programs funded in this line item will meet annual emergent requirements and are grouped by the level of organizational element they support: Operational Element (Team) and Above Operational Element (Garrison).

Exhibit P-40, Budget Line Item Justification: FY 2018 United States Special Operations Command

P-1 Line Item Number / Title:

Appropriation / Budget Activity / Budget Sub Activity:

020400INTL / INTELLIGENCE SYSTEMS

0300D: Procurement, Defense-Wide / BA 02: Special Operations Command / BSA

4: Other Procurement Programs

ID Code (A=Service Ready):

Program Elements for Code B Items: 1160405BB Of

Other Related Program Elements: 1160405BB

Date: May 2017

Line Item MDAP/MAIS Code: N/A

	Exhibits Schedule				Prior Years	FY 2016	FY 2017	FY 2018 Base	FY 2018 OCO	FY 2018 Total
Exhibit Type	Title*	Subexhibits	ID CD	MDAP/ MAIS Code	Quantity / Total Cost (Each) / (\$ M)					
P-40a	Intelligence Systems				- / 1,426.451	- / 105.504	- / 104.163	- / 82.538	- / 12.000	- / 94.538
P-40	Total Gross/Weapon System Cost		- / 1,426.451	- / 105.554	- / 104.163	- / 82.538	- / 12.000	- / 94.538		

*Title represents 1) the Number / Title for Items; 2) the Number / Title [DODIC] for Ammunition; and/or 3) the Number / Title (Modification Type) for Modifications. Title represents the P-40a Title when only the P-40a Summary/Total is shown.

Note: Totals in this Exhibit P-40 set may not be exact or sum exactly due to rounding.

Justification:

OPERATIONAL ELEMENT (TEAM)

1. JTWS. This program is an evolutionary acquisition program effort. The JTWS SoS enables the SOF Cryptologic Operator (SCO) to collect, process, locate and exploit threat communications signals of interest in order to provide timely, relevant, and responsive intelligence, cross-cueing, and threat avoidance information directly to the SOF Commanders. The JTWS SoS is assembled in four variants (level 1): Ground SIGINT Kit (GSK) variant, Maritime variant, Air variant (AVS) and Unmanned Air System (UAS) variant. Each kit is further subdivided into a functional layer: (level 2): Communications Intelligence, Electronic Intelligence, and Precision Geo-location (PGL) kits and an implementation layer (level 3) designed around the SCO mission environment and SOF platform specific requirements. The contracting strategy uses a mixture of full and open competition for prime integrators and indefinite delivery/indefinite quantity contracts for Commercial off-the-shelf (COTS) procurement with new development only as necessary.

FY 2018 PROGRAM JUSTIFICATION: Funds the capital equipment replacement program (CERP) of 18 GSK kit variants, CERP of 7 AVS variants, CERP of 1 Team Transportable System, 1 PGL ground system kit, CERP of 7 PGL ground systems kits, 4 PGL Air kits, 2 Unmanned Aerial Collection Systems, 3 Maritime variants, initial training and spares.

2. TVS/RSTA. This program provides SOF with critical Special Reconnaissance equipment that directly supports the planning and execution of SOF missions. This capability allows the SOF warfighter to meet SOF SR mission requirements to find, fix, finish, exploit, analyze, and disseminate information of adversary's movement, construct, identification, location; and associated things and activities. TVS/RSTA provides Global Combatant Commanders (GCCs) and SOF operators with an immediate capability to visually and electronically acquire people, things, and activities and provides actionable intelligence for SOF planners and Commanders. The TVS/RSTA program consists of a Family of Systems (FoS) that employs an evolutionary acquisition strategy for Evolutionary Technology Insertions (ETI) (supplemented with commodity procurement) enhance the performance of specific kits. These ETI modifications vary in both cost and quantity. The FoS consists of interoperable equipment to capture and transfer near-real-time ground-based, tactical day/night/reduced visibility, imagery, video, and electronic proximity and movement sensing, all capable of dissemination through SOF organic, global C4I, and commercial communications infrastructures. Kits are type designated as RSTA or TVS Mission Kits. RSTA kits are operationally configured as Sensor Kits; Tactical Reconnaissance (RECCE) Kit; Remote Observation Post (ROP); and, Unattended Ground Sensors/Unattended Maritime Sensors (UGS/UMS). There is a single baseline TVS kit.

FY 2018 PROGRAM JUSTIFICATION: Procures 39 Sensor Kits, 17 RECCE Kits, and 87 pieces of ancillary ROP equipment.

FY 2018 Overseas Contingency Operations (OCO) PROGRAM JUSTIFICATION: Procures 75 Austere Location Force Protection Kits.

3. TACLAN. Provides SOF operational commanders and forward deployed forces advanced automated data processing and display capabilities, facilitating the interchange of classified and unclassified information to support situational awareness, mission planning, rehearsal, and execution, and C2 of forces in tactical environments. The program consists of information technology hardware, software and ancillary equipment, including network servers, routers, switches, storage and computing end user devices, as well as common and specialized user applications. The family of systems are mobile, modular and size configurable to suit peculiar mission needs that support SOF users from the individual to the SOTF echelon.

FY 2018 PROGRAM JUSTIFICATION: Procures CERP of 16 TACLAN suites and ancillary equipment.

LI 020400INTL - INTELLIGENCE SYSTEMS United States Special Operations Command

UNCLASSIFIED
Page 2 of 7

P-1 Line #64

Volume 1 - 132

Exhibit P-40, Budget Line Item Justification: FY 2018 United States Special Operations Command

Date: May 2017

P-1 Line #64

Appropriation / Budget Activity / Budget Sub Activity:

0300D: Procurement, Defense-Wide / BA 02: Special Operations Command / BSA

020400INTL / INTELLIGENCE SYSTEMS

P-1 Line Item Number / Title:

4: Other Procurement Programs

ID Code (A=Service Ready):

Program Elements for Code B Items: 1160405BB

Other Related Program Elements: 1160405BB

Line Item MDAP/MAIS Code: N/A

4. HF-TTL. This program provides SOF with critical tools to enhance situational awareness for the planning and execution of SOF missions. This capability allows the SOF warfighter to find, fix, and finish terrorist networks through the emplacement of sophisticated tags and devices that feed into an integrated architecture. HF-TTL provides GCCs and SOF operators with an immediate capability to tag, track, and locate people, things and activities. The HF-TTL program provides actionable intelligence for SOF planners. The Mission Sets are comprised of a mix of different classes of tags and their associated detection, interrogation, viewing, tracking, and communications systems that are fielded annually to each SOF Component and Theater Special Operations Command (TSOC) based upon dynamic and emergent SOF operational requirements.

FY 2018 PROGRAM JUSTIFICATION: Procures 16 mission sets.

5. Medium Altitude ISR (MAISR). This program procures MAISR Aircraft to meet critical ISR needs. Specific details can be provided under separate cover. This program received OCO funding in FY2016.

ABOVE OPERATIONAL ELEMENT (GARRISON)

6. SOCRATES. This program is the SOF extension of the Joint Worldwide Intelligence Communications System network and is used to develop, acquire and support garrison automated intelligence system requirements for SOF organizations worldwide. It provides the capabilities to exercise command and control, planning, collection, collaboration, data processing, video mapping, a wide-range of automated intelligence analysis, direction, intelligence dissemination, imagery tools and applications, to include secondary imagery dissemination, as well as news and message traffic. The system ensures intelligence support to mission planning and the intelligence preparation of the battle space by connecting numerous data repositories while maintaining information assurance. The system supports Headquarters USSOCOM, its component commands, TSOC and forward based SOF units. SOCRATES is composed of state-of-the-art networking devices (firewalls, routers, switches, hubs, and modems), servers, storage devices, workstations, associated peripherals and government-off-the-shelf /commercial-off-the-shelf software.

FY 2018 PROGRAM JUSTIFICATION: Procures evolutionary technology insertions.

7. SSE. This program provides the capability to exploit personnel, documents, electronic data, material, and forensic evidence on sensitive sites/objectives. Biometrics kits allows collection and transmission of unique, measurable biometric signatures from personnel, including live/latent fingerprints, iris patterns, and facial features. It also provides a means to verify against and enroll subjects into the DOD authoritative database, and to query that database to support hold or release decisions. Forensic kits enable on-objective linking of events to specific persons through chemical analysis, latent fingerprints, cell phones and computer data analysis, and DNA collection. Exploitation Analysis Centers (EACs) provide theater-level forensic laboratory capabilities for more in-depth exploitation of captured evidence.

FY 2018 PROGRAM JUSTIFICATION: Procures CERP of 114 forensic exploitation kits and 2 Forensic Exploitation Analysis Center equipment.

- 8. ISP. This program collects and produces current, detailed, tactical planning data to support military operations to counter threats against U.S. citizens, interests, and property located both domestic and overseas. ISP products are specifically tailored packages that provide operational information as well as intelligence data for use by DOD and the U.S. Department of State to support operational planners for counter-terrorism operations, evacuations, and other rescue missions.
- 9. SOFPREP. This program serves as the intelligence focal point for production of SOF enhanced Geospatial Intelligence (GEOINT) (maps, imagery, and terrain data) and 3D scene visualization databases. SOFPREP gathers, processes, exploits, disseminates and manages classified high resolution 3D databases and GEOINT data in support of SOF training, mission rehearsal and execution systems. The program builds the SOF common geospatial environment and manages the authoritative database of SOF-specific GEOINT terrain data. SOFPREP is a NGA-certified co-producer in support of time-sensitive SOF-specific requirements.

FY 2018 PROGRAM JUSTIFICATION: Procures evolutionary technology insertions.

Exhibit P-40a, Budget Item Justification For Aggregated Items: FY 2018 United States Special Operations Command

Appropriation / Budget Activity / Budget Sub Activity:

0300D / 02 / 4

P-1 Line Item Number / Title:
020400INTL / INTELLIGENCE SYSTEMS

Aggregated Items Title:
Intelligence Systems

0000010214		_			<u> </u>			VIL/11VI								049 OCO EV 2049 Total						
			P	Prior Years		FY 2016			FY 2017			FY 2018 Base			FY 2018 OCO			FY 2018 Total				
Item Number / Title [DODIC]	ID CD		Unit Cost	Qty (Each)	Total Cost (\$ M)	Unit Cost	Qty (Each)	Total Cost (\$ M)	Unit Cost	Qty (Each)	Total Cost (\$ M)	Unit Cost	Qty (Each)	Total Cost (\$ M)	Unit Cost	Qty (Each)	Total Cost (\$ M)	Unit Cost	Qty (Each)	Total Cost (\$ M)		
1. Joint Threat Warning Sy	yster	m																				
1 / Ground SIGINT Kit (GSK) Variant - Capital Equipment Replacement Program (CERP)			0.475	147	69.768	0.659	17	11.201	0.652	16	10.426	0.723	18	13.013	-	-	-	0.723	18	13.0		
2 / GSK - Initial Training			-	-	0.901	-	-	0.112	-	-	0.115	-	-	0.117	-	-	-	-	-	0.1		
3 / GSK Spares			-	-	8.461	-	-	0.656	-	-	0.551	-	-	0.463	-	-	-	-	-	0.4		
4 / Air Variant (AVS) - CERP			0.561	50	28.064	0.587	7	4.106	0.600	7	4.197	0.612	7	4.285	-	-	-	0.612	7	4.2		
5 / AVS - Initial Training			-	-	0.273	-	-	0.048	-	-	0.049	-	-	0.050	-	-	-	-	-	0.0		
6 / AVS Spares			-	-	2.989	-	-	0.514	-	-	0.526	-	-	0.536	-	-	-	-	-	0.5		
7 / Team Transportable Variant (TTV) (GSK - Static)			0.885	9	7.963	-	-	-	-	-	-	-	-	-	-	-	-	-	-			
8 / TTV - CERP			-	-	0.010	-	-	0.010	-	-	0.010	2.474	1	2.474	-	-	-	2.474	1	2.4		
9 / TTV - Initial Training			-	-	0.371	-	-	0.038	-	-	0.039	-	-	0.040	-	-	-	-	-	0.0		
10 / TTV Spares			-	-	10.781	-	-	0.329	-	-	0.049	-	-	0.033	-	-	-	-	-	0.0		
11 / Precision Geo Location (PGL) Ground Kits			1.137	31	35.243	1.516	2	3.031	2.219	4	8.875	2.200	1	2.200	-	-	-	2.200	1	2.2		
12 / PGL Ground - CERP			1.094	32	35.012	2.014	8	16.115	1.976	5	9.882	2.052	7	14.367	-	-	-	2.052	7	14.3		
13 / PGL Ground - Initial Training			-	-	1.363	-	-	0.036	-	-	0.038	-	-	0.039	-	-	-	-	-	0.0		
14 / PGL Spares			-	-	4.633	-	-	0.339	-	-	0.346	-	-	0.353	-	-	-	-	-	0.3		
15 / PGL Air			0.506	4	2.025	0.325	4	1.300	0.325	4	1.300	0.325	4	1.300	-	-	-	0.325	4	1.3		
16 / PGL Air Integration			1.300	1	1.300	-	-	-	-	-	-	-	-	-	-	-	-	-	-			
17 / Unmanned Aerial Collection Systems			0.343	3	1.029	0.118	2	0.236	0.081	3	0.243	0.124	2	0.248	-	-	-	0.124	2	0.2		
18a / Maritime Variant - Low Rate Initial Production (LRIP)			-	-	-	1.986	3	5.957	-	-	-	-	-	-	-	-	-	-	-			
18b / Maritime Variant			-	-	-	-	-	-	2.011	3	6.034	2.034	3	6.102	-	-	-	2.034	3	6.1		
19 / Prior Year Funding Overseas Contingency Operations (OCO)			-	-	20.888	-	-	-	-	-	-	-	-	-	-	-	-	-	-			
Subtotal: 1. Joint Threat V System	Warn	ing	-	-	231.074	-	-	44.028	-	-	42.680	-	-	45.620	-	-	-	-	-	45.6		

Exhibit P-40a, Budget Item Justification For Aggregated Items: FY 2018 United States Special Operations Command

Appropriation / Budget Activity / Budget Sub Activity:

0300D / 02 / 4

P-1 Line Item Number / Title:
020400INTL / INTELLIGENCE SYSTEMS

Aggregated Items Title:
Intelligence Systems

0300D / 02 / 4							0	20400IN	NTL / INT	ELLIGE	NCE S	YSTEMS	5		In	telligend	e Syste	ms			
				rior Years	;		FY 2016			FY 2017		FY 2018 Base			FY	FY 2018 OCO			FY 2018 Total		
Item Number / Title [DODIC]	ID CD	MDAP/ MAIS Code	Unit Cost	Qty (Each)	Total Cost (\$ M)	Unit Cost	Qty (Each)	Total Cost (\$ M)	Unit Cost	Qty (Each)	Total Cost (\$ M)	Unit Cost	Qty (Each)	Total Cost (\$ M)	Unit Cost	Qty (Each)	Total Cost (\$ M)	Unit Cost	Qty (Each)	Total Cost (\$ M)	
2. Tactical Video System/	Reco	nnaissa	nce, Surveilla	nce, and Tar	get Acquisit	ion (TVS/RST	Ά)														
1 / RSTA Sensor Kit			0.068	48	3.264	0.039	45	1.769	0.031	35	1.085	0.037	39	1.431	-	-	-	0.037	39	1.43	
2 / RSTA Tactical Reconnaissance (RECCE) Kit			-	-	-	-	-	-	0.059	45	2.655	0.063	17	1.069	-	-	-	0.063	17	1.069	
3 / RSTA Remote Observation Post (ROP)			0.013	48	0.627	0.015	90	1.334	-	-	-	0.014	87	1.261	-	-	-	0.014	87	1.26	
4 / RSTA Mission Kits (Prior Years)			0.036	186	6.652	-	-	-	-	-	-	-	-	-	-	-	-	-	-	-	
5 / Tactical Video System (TVS) Kits (OCO)			0.024	193	4.606	-	-	-	-	-	-	-	-	-	-	-	-	-	-	-	
6 / Evolutionary Technology Insertion			-	-	-	-	-	-	-	-	0.375	-	-	-	-	-	-	-	-	-	
7 / Austere Location Force Protection Kits (OCO)			-	-	-	-	-	-	-	-	-	-	-	-	0.160	75	12.000	0.160	75	12.000	
8 / Prior Year Funding			-	-	12.962	-	-	-	-	-	-	-	-	-	-	-	-	-	-	-	
9 / Prior Year Funding (OCO)			-	-	61.812	-	-	-	-	-	-	-	-	-	-	-	-	-	-	-	
Subtotal: 2. Tactical Video Reconnaissance, Surveill Target Acquisition (TVS/F	lance	, and	-	-	89.923	-	-	3.103	-		4.115	-	-	3.761	-		12.000	-	-	15.761	
3. Tactical Area Local Net	twork		,	,					·									,			
1 / PME - Suites - Block II CERP			0.127	149	18.902	0.095	18	1.710	0.115	9	1.035	0.120	16	1.920	-	-	-	0.120	16	1.920	
2 / Ancillary Equipment			-	-	-	-	-	0.827	-	-	1.309	-	-	1.003	-	-	-	-	-	1.00	
3 / Prior Year Funding			-	-	8.927	-	-	-	-	-	-	-	-	-	-	-	-	-	-	-	
Subtotal: 3. Tactical Area Network	Loca	nl	-	-	27.829	-	-	2.537	-	-	2.344	-	-	2.923	-	-	-	-	-	2.92	
4. Hostile Forces Tagging	j, Tra	cking, a													,			, , ,		1	
1 / Mission Sets	Ш		1.373	146	200.433	1.235	20	24.693	1.199	16	19.179	1.187	16	18.993	-	-	-	1.187	16	18.993	
2 / Prior Year Funding - OCO			-	-	113.619	-	-	-	-	-	-	-	-	-	-	-	-	-	-	-	
Subtotal: 4. Hostile Force Tracking, and Locating			-	-	314.052	-	-	24.693	-	-	19.179	-	-	18.993	-	-	-	-	-	18.99	
5. Medium Altitude Intelli	gence	Survei	Ilance and Re	connaissand	e (ISR)	,														1	
1 / Aircraft (OCO)	Ш		-	-	-	7.000	2	14.000	7.000	2	14.000	-	-	-	-	-	-	-	-	-	
2 / Sensors (OCO)			-	-	-	-	-	-	2.000	4	8.000	-	-	-	-	-	-	-	-	-	
Subtotal: 5. Medium Altiti Intelligence Surveillance Reconnaissance (ISR)			-	-	-	-	-	14.000	-	-	22.000	-	-	-	-	-	-	-	-	-	

Exhibit P-40a, Budget Item Justification For Aggregated Items: FY 2018 United States Special Operations Command

Appropriation / Budget Activity / Budget Sub Activity:

0300D / 02 / 4

P-1 Line Item Number / Title:
020400INTL / INTELLIGENCE SYSTEMS

Aggregated Items Title:
Intelligence Systems

0300070274							U	20400II	NIL/INI	ELLIGE	INCE S	YSTEMS)		In	telligend	e Syste	ems		
				Prior Years		FY 2016				FY 2017		FY 2018 Base			FY 2018 OCO			FY 2018 Total		
Item Number / Title [DODIC]	ID CD	MDAP/ MAIS Code	Unit Cost	Qty (Each)	Total Cost (\$ M)	Unit Cost	Qty (Each)	Total Cost (\$ M)	Unit Cost	Qty (Each)	Total Cost (\$ M)	Unit Cost	Qty (Each)	Total Cost (\$ M)	Unit Cost	Qty (Each)	Total Cost (\$ M)	Unit Cost	Qty (Each)	Total Cost (\$ M)
6. Special Operations Cor	mmai	nd Rese	arch, Analysi	s and Threat	Evaluation	System (SOC	RATES)													
1 / Evolutionary Technology Insertions			-	-	45.756	-	-	5.678	-	-	10.472	-	-	8.270	-	-	-	-	-	8.27
2 / Prior Year Funding			-	-	14.475	-	-	-	-	-	-	-	-	-	-	-	-	-	-	-
Subtotal: 6. Special Opera Command Research, Ana and Threat Evaluation Sys (SOCRATES)	lysis	;	-	-	60.231	-	-	5.678	-	•	10.472	-	-	8.270	-	-	-	-	-	8.27
7. Sensitive Site Exploitat	ion (SSE)				'			'											
1 / Biometric Kits CERP			0.015	400	5.946	0.009	236	2.173	-	-	-		-	-	-	-	-	-	-	-
2 / Forensic Exploitation Kits			0.039	369	14.340	0.039	144	5.598	-	-	-	-	-	-	-	-	-	-	-	-
3 / Forensic Exploitation Kits CERP			0.035	108	3.795	0.037	58	2.156	0.009	220	1.980	0.016	114	1.819	-	-	-	0.016	114	1.819
4 / Forensic Exploitation Analysis Center Equipment			-	-	-	-	-	-	0.300	2	0.600	0.312	2	0.624	-	-	-	0.312	2	0.624
5 / Prior Year Funding - OCO			-	-	0.690	-	-	-	-	-	-	-	-	-	-	-	-	-	-	-
6 / Prior Year Funding - Base			-	-	12.004	-	-	-	-	-	-	-	-	-	-	-	-	-	-	-
Subtotal: 7. Sensitive Site Exploitation (SSE)	•			-	36.775	-	-	9.927	-	•	2.580	•		2.443	-	-	-	-	-	2.44
8. Integrated Survey Prog	ram	(ISP)																		
1 / Evolutionary Technology Insertions			-	-	-	-	-	1.338	-	-	0.267	-	-	-	-	-	-	-	-	-
Subtotal: 8. Integrated Su Program (ISP)	irvey		-	-	-	-	-	1.338	-	-	0.267	-	-	-	-	-	-	-	-	-
9. Special Operations For	ces F	Planning	, Rehearsal,	and Executio	n Preparatio	on (SOFPREP))													
1 / Evolutionary Technology Insertions			-	-	-	-	-	0.250	-	-	0.526	-	-	0.528	-	-	-	-	-	0.528
Subtotal: 9. Special Opera Forces Planning, Rehears Execution Preparation (S	sal, a	nd		-	-	-	-	0.250	-	•	0.526		•	0.528	-	-	-	-		0.528
Prior Year																				
1 / Prior Year Funding			-	-	549.154	-	-	-	-	-	-	-	-	-	-	-	-	-	-	-
2 / Prior Year Funding - OCO			-	-	117.413	-	-	-	-	-	-	-	-	-	-	-	-	-	-	-
Subtotal: Prior Year			-		666.567	-	-		-	-	-	-	-	-	-	-	_	-	-	-
Total			-	-	1,426.451	-	-	105.504	-	-	104.163	-	-	82.538	-	-	12.000	-	-	94.538

Note: Subtotals or Totals in this Exhibit P-40a may not be exact or sum exactly, due to rounding.

Exhibit P-40a, Budget Item Justification For Aggregated	Date: May 2017				
Appropriation / Budget Activity / Budget Sub Activity: 0300D / 02 / 4	P-1 Line Item Number / Title: 020400INTL / INTELLIGENCE SYSTEMS	Aggregated Items Title: Intelligence Systems			



P-1 Line Item Number / Title:

Exhibit P-40, Budget Line Item Justification: FY 2018 United States Special Operations Command

Date: May 2017

Appropriation / Budget Activity / Budget Sub Activity:

0300D: Procurement, Defense-Wide / BA 02: Special Operations Command / BSA

020401INTL / DISTRIBUTED COMMON GROUND/SURFACE SYSTEM

4: Other Procurement Programs

ID Code (A=Service Ready). B=Not Service Ready):

Program Elements for Code B Items: N/A

Other Related Program Elements: 0305208BB

Line Item MDAP/MAIS Code: 0000

Ellic Itelli IIIDAI /IIIAlo Gode: 0000												
	Prior		->/ ->/-	FY 2018	FY 2018	FY 2018	- >/ 00 / 0	- >/	- >/ 000/	- 3/ 2222	То	
Resource Summary	Years	FY 2016	FY 2017	Base	oco	Total	FY 2019	FY 2020	FY 2021	FY 2022	Complete	Total
Procurement Quantity (Units in Each)	-	-	-	-	-	-	-	-	-	-	-	-
Gross/Weapon System Cost (\$ in Millions)	70.547	16.333	15.232	11.042	-	11.042	15.676	16.995	15.248	12.684	Continuing	Continuing
Less PY Advance Procurement (\$ in Millions)	-	-	-	-	-	-	-	-	-	-	-	-
Net Procurement (P-1) (\$ in Millions)	70.547	16.333	15.232	11.042	-	11.042	15.676	16.995	15.248	12.684	Continuing	Continuing
Plus CY Advance Procurement (\$ in Millions)	-	-	-	-	-	-	-	-	-	-	-	-
Total Obligation Authority (\$ in Millions)	70.547	16.333	15.232	11.042	-	11.042	15.676	16.995	15.248	12.684	Continuing	Continuing
(The following	Resource Sumi	mary rows are fo	or informational p	urposes only. Th	ne corresponding	budget request	s are documente	d elsewhere.)				
Initial Spares (\$ in Millions)	-	-	-	-	-	-	-	-	-	-	-	-
Flyaway Unit Cost (\$ in Millions)	-	-	-	-	-	-	-	-	-	-	-	-
Gross/Weapon System Unit Cost (\$ in Millions)	-	-	-	-	-	-	-	-	-	-	-	-

Description:

This program element is part of the Military Intelligence Program (MIP). The Distributed Common Ground/Surface System Special Operations Forces (DCGS-SOF) is part of a family of systems providing Intelligence, Surveillance, and Reconnaissance Processing, Exploitation, Dissemination (PED), and analytical capabilities at the Joint Task Force level and below through a combination of reach back, forward support, and collaboration. The mission tailored infrastructure interconnects the warfighter and sensors to find and fix High Value Targets and provides a network-enabled, interoperable construct allowing continual, unimpeded sharing of intelligence data, information and services with SOF and between the Services, other national intelligence agencies, combatant commands and multi-national partners. It connects the SOF warfighter with the essential intelligence information and provides situation awareness information to the SOF leadership at all echelons. The four components of DCGS-SOF include the following: The Enterprise provides infrastructure and processing capability to allow for worldwide SOF intelligence information sharing. Full Motion Video (FMV) PED provides PED capabilities in garrison and deployed environments of manned and unmanned sensors. SILENT DAGGER provides Signals Intelligence exploitation capability in both garrison and deployed environments. The All Source Information Fusion will provide the intelligence analytical tools via a global and disconnected architecture.

Justification:

FY 2018 PROGRAM JUSTIFICATION: Capital Equipment Replacement (CERP) of eight SILENT DAGGER Communication kits, various DCGS Enterprise Infrastructure upgrades and CERP, Advanced Analytics software, new equipment training, the CERP of one Deployable PED component, and the CERP of Garrison PED Infrastructure.

LI 020401INTL - DISTRIBUTED COMMON GROUND/SURFACE SYSTEM
United States Special Operations Command

UNCLASSIFIED

P-1 Line #65




Exhibit P-40, Budget Line Item Justification: FY 2018 United States Special Operations Command

Date: May 2017

Appropriation / Budget Activity / Budget Sub Activity:

P-1 Line Item Number / Title:

0300D: Procurement, Defense-Wide / BA 02: Special Operations Command / BSA

0204OTHER / OTHER ITEMS <\$5M

4: Other Procurement Programs ID Code (A=Service Ready, B=Not Service Ready):

Program Elements for Code B Items: N/A

Other Related Program Elements: 1160431BB, 1160402BB

Line Item MDAP/MAIS Code: N/A

	D.::			EV 0040	EV 0040	EV 0040					Т-	
	Prior			FY 2018	FY 2018	FY 2018					То	
Resource Summary	Years	FY 2016	FY 2017	Base	oco	Total	FY 2019	FY 2020	FY 2021	FY 2022	Complete	Total
Procurement Quantity (Units in Each)	-	-	-	-	-	-	-	-	-	-	-	-
Gross/Weapon System Cost (\$ in Millions)	165.564	76.709	78.016	54.592	-	54.592	90.958	77.732	92.076	58.694	Continuing	Continuing
Less PY Advance Procurement (\$ in Millions)	-	-	=	-	-	-	-	-	-	-	-	-
Net Procurement (P-1) (\$ in Millions)	165.564	76.709	78.016	54.592	-	54.592	90.958	77.732	92.076	58.694	Continuing	Continuing
Plus CY Advance Procurement (\$ in Millions)	-	-	-	-	-	-	-	-	-	-	-	-
Total Obligation Authority (\$ in Millions)	165.564	76.709	78.016	54.592	-	54.592	90.958	77.732	92.076	58.694	Continuing	Continuing
(The following	Resource Sumi	mary rows are fo	r informational p	urposes only. Th	e corresponding	budget request	s are documente	ed elsewhere.)				
Initial Spares (\$ in Millions)	0.430	0.718	0.605	0.618	-	0.618	-	-	-	-	-	2.371
Flyaway Unit Cost (\$ in Millions)	-	-	-	-	-	-	-	-	-	-	-	-
Gross/Weapon System Unit Cost (\$ in Millions)	-	-	-	-	-	-	-	-	-	-	-	-

Description:

This P-1 line item provides for the procurement and associated costs of specialized equipment in the areas of Aircraft Support, Military Construction (MILCON) Collateral Equipment, Command, Control, Communications, and Computer (C4), Tactical Local Area Network (TACLAN), Special Access Program Network (SAPNET), Joint Operational Stocks (JOS), SOF Peculiar Weapons and Equipment Sustainment, Equipment, Civil Information Management Data Processing System (CIMDPS), Long Range Broadcast Systems (LRBS), Military Information Systems Operations (MISO) and Miscellaneous Equipment. Additionally, this P-1 line item consist of miscellaneous equipment items that do not reasonably fit in another USSOCOM procurement line item categories and are above the \$250K threshold.

Volume 1 - 141

Exhibit P-40, Budget Line Item Justification: FY 2018 United States Special Operations Command

Date: May 2017

Appropriation / Budget Activity / Budget Sub Activity:

0300D: Procurement, Defense-Wide / BA 02: Special Operations Command / BSA

4: Other Procurement Programs

P-1 Line Item Number / Title:

02040THER / OTHER ITEMS <\$5M

ID Code (A=Service Ready, B=Not Service Ready):

Program Elements for Code B Items: N/A

Other Related Program Elements: 1160431BB, 1160402BB

Line Item MDAP/MAIS Code: N/A

	Exhibits Schedule				Prior Years	FY 2016	FY 2017	FY 2018 Base	FY 2018 OCO	FY 2018 Total
Exhibit Type	Title*	Subexhibits	ID CD	MDAP/ MAIS Code	Quantity / Total Cost (Each) / (\$ M)					
P-40a	Category - Other Items <\$5M / 1. Aircraft Support				- /3.210	- / 0.718	- / 0.605	- / 0.618	- / -	- / 0.618
P-40a	Category - Other Items <\$5M / 2. MILCON Collateral Equipment				- /21.984	- / 20.447	- / 33.084	- / 9.410	- / -	- / 9.410
P-40a	Category - Other Items <\$5M / 3. C4 Automation Systems				- /70.412	- / 37.018	- / 23.175	- / 23.839	- / -	- / 23.839
P-40a	Category - Other Items <\$5M / 4. Tactical Local Area Network				- / 27.197	- / 12.756	- /7.446	- / 11.881	- / -	- / 11.881
P-40a	Category - Other Items <\$5M / 5. Special Access Program Network				- / -	- / -	- / 0.696	- / 0.711	- / -	- / 0.711
P-40a	Category - Other Items <\$5M / 6. Joint Operational Stocks (JOS)				- / 23.943	- /4.653	- /4.693	- /4.770	- / -	- / 4.770
P-40a	Category - Other Items <\$5M / 7. SOF-Peculiar Weapons and Equipment Sustainment				- /1.459	- /1.117	- / -	- / -	- / -	- / -
P-40a	Category - Other Items <\$5M / 8. Civil Information				- / 0.026	- / -	- /5.001	- / -	- / -	- / -
P-40a	Category - Other Items <\$5M / 9. Long Range Broadcast System (LRBS) MISO System				- / -	- / -	- /3.316	- /3.363	- / -	- /3.363
P-40a	Category - Other Items <\$5M / Prior Year				- / 17.333	- / -	- / -	- / -	- / -	- / -
P-40	Total Gross/Weapon System Cost				- / 165.564	- / 76.709	- / 78.016	- / 54.592	- 1 -	- / 54.592

^{*}Title represents 1) the Number / Title for Items; 2) the Number / Title [DODIC] for Ammunition; and/or 3) the Number / Title (Modification Type) for Modifications. Title represents the P-40a Title / Category Title when only P-40a Categories are shown.

Note: Totals in this Exhibit P-40 set may not be exact or sum exactly due to rounding.

Justification:

1. Aircraft Support. This program provides various types of equipment required to support Special Operations Forces (SOF) fixed wing aircraft. Special Operations Wing (SOW) Support Equipment: Procures SOF-unique aircraft support equipment to satisfy SOF warfighting requirements identified by Air Force Special Operations Command flying squadrons. Supports small equipment upgrades as required. The temporary shelters and ancillary equipment provides a temporary maintenance workspace for the Army fixed wing aircraft supporting limited free fall operations at Yuma Proving Grounds, Arizona. No associated RDT&E funds.

FY 2018 PROGRAM JUSTIFICATION: Procures SOF-unique aircraft support equipment by funding small equipment parts and upgrades. Per DOD policy, and in accordance with Air Force policy, these funds reimburse the Air Force Stock Fund for SOF initial spares provisioned with Air Force Stock Fund obligation authority.

2. MILCON Collateral Equipment. This program procures collateral equipment for SOF military construction facilities. No associated RDT&E funds. This program received Overseas Contingency Operations (OCO) funding in FY 2017.

FY 2018 PROGRAM JUSTIFICATION: Provides information technology equipment, video monitoring, targeting systems and other equipment above the Operation and Maintenance threshold of \$250 thousand, as well as items that are centrally managed.

3. C4 Automation Systems. Provides garrison infrastructure directly supporting the Command's global mission by providing a seamless and interoperable interface with SOF, DOD, and Service information systems. It provides the capabilities to exercise command and control (C2) and collaboration, process and share data, and facilitate mission planning and operational preparation of the battle space, connecting numerous data repositories while maintaining information assurance. Additionally, it provides the critical reach back for SOF tactically deployed local area networks/wide area networks. This program is composed

Exhibit P-40, Budget Line Item Justification: FY 2018 United States Special Operations Command

Appropriation / Budget Activity / Budget Sub Activity:

0300D: Procurement, Defense-Wide / BA 02: Special Operations Command / BSA

P-1 Line Item Number / Title:
0204OTHER / OTHER ITEMS <\$5M

4: Other Procurement Programs

ID Code (A=Service Ready):

Line Item MDAP/MAIS Code: N/A

of state-of-the-art automated systems (firewalls, routers, switches, hubs, and modems), servers, storage devices, workstations and associated peripherals supporting a myriad of SOF user requirements, and uses a variety of off-the-shelf software and databases to ensure interoperability between SOF units.

Program Elements for Code B Items: N/A

FY 2018 PROGRAM JUSTIFICATION: Continues to acquire next generation automation systems and emerging technologies to provide new capabilities and dramatic improvements to the SOF information environment. Projects emerging technologies to include data storage virtualization, cross domain services and collapse of duplicative network segregated by security domain. Continues implementation of dual distributed datacenters that support the consolidation of Headquarters, USSOCOM and Component Command's information technology (IT) infrastructure, and evolutionary technology insertion.

4. TACLAN Automation Systems. Provides SOF operational commanders and forward deployed forces advanced automated data processing and display capabilities, facilitating the interchange of classified and unclassified information to support situational awareness, mission planning, rehearsal, and execution, and C2 of forces in tactical environments. The program consists of information technology hardware, software and ancillary equipment, including network servers, routers, switches, storage and computing end user devices, as well as common and specialized user applications. The family of systems are mobile, modular and size configurable to suit peculiar mission needs that support SOF users from the individual to the Special Operation Task Force echelon.

FY 2018 PROGRAM JUSTIFICATION: Procures Capital Equipment Replacement Program (CERP) for 16 TACLAN suites, 97 FCDs, integration, and ancillary equipment.

5. SAPNET. Supports multi-SAP collaboration and information exchange for mission operations. It is interoperable on SAP systems and databases, enabling secure voice, video and data communication between National/Theater SOF and select mission partners. SAPNET integrates advanced technologies and gains efficiencies through collapsing infrastructure while still supporting user growth and mission readiness.

FY 2018 PROGRAM JUSTIFICATION: Procures evolutionary technical insertions (ETIs).

6. Joint Operational Stock (JOS). Composed of USSOCOM centrally procured and managed stocks of materiel designed to provide SOF access to immediately available equipment in support of contingency, Humanitarian Assistance/Disaster Response and training missions. The equipment contained within JOS generally falls into one of the following categories: night vision devices and optics, weapons, communications, personnel protection, and bare-base support. Bare-base support includes equipment required to provide key life support and work areas to SOF units deployed in austere locations. The JOS inventory is maintained, stored and issued through the SOF Support Activity located in Lexington, KY. The Military Liaison Element (MLE) equipment program provides for CERP and sustainment of operational and home station training sets used in direct support of the MLE mission. No associated RDT&E funds.

FY 2018 PROGRAM JUSTIFICATION: Procures MLE equipment and CERP of various equipment items.

- 7. SOF-Peculiar Weapons and Equipment Sustainment. Provides life cycle replacement of current Naval Special Warfare unique weapons and equipment. No associated RDT&E funds.
- 8. CIMDPS. An automation system that assists active Civil Affairs and others engaged in civil-military operations to collect, process, analyze, maintain, mine, and deliver CI and analysis products in support of military operations.
- 9. LRBS. Modular MISO broadcast asset capable of providing AM, FM, TV UHF/VHF, and cellular MISO broadcasts to foreign target audiences in permissive, semi-permissive, and denied environments with broadcast system integrated into long-loiter Unmanned Aerial Vehicle (UAV).

FY 2018 PROGRAM JUSTIFICATION: Procures two LRBS Low Rate Initial Production (LRIP) systems.

UNCLASSIFIED

Other Related Program Elements: 1160431BB, 1160402BB

Exhibit P-40a, Budget Item Justification For Aggregated Items: FY 2018 United States Special Operations Command

Appropriation / Budget Activity / Budget Sub Activity:

0300D / 02 / 4

P-1 Line Item Number / Title:
0204OTHER / OTHER ITEMS <\$5M

Other Items <\$5M

030007 0274								204011	ILK / O	111111	LIVIO V	JIVI			U	thei iten	115 - \$310	1		
			F	Prior Year	s		FY 2016			FY 2017		F۱	/ 2018 Ba	se	FY	/ 2018 OC	0	FY	2018 To	tal
Item Number / Title [DODIC]	ID CD	MDAP/ MAIS Code	Unit Cost	Qty (Each)	Total Cost (\$ M)															
1. Aircraft Support																				
1 / SOF Unique Support Equipment			-	-	0.030	-	-	-	-	-	-	-	-	-	-	-	-	-	-	
2 / Aircraft Modification Spares and Repair Parts - Air Force Stock Fund			-	-	0.430	-	-	0.718	-	-	0.605	-	-	0.618	-	-	-	-	-	0.6
3 / Prior Year Funding			-	-	2.750	-	-	-	-	-	-	-	-	-	-	-	-	-	-	
Subtotal: 1. Aircraft Supբ	port		-	-	3.210	-	-	0.718	-	-	0.605	-	-	0.618	-	-	-	-	-	0.6
2. MILCON Collateral Equ	uipme	nt																		
1 / Project# P915, Coronado, CA			-	-	-	-	-	0.253	-	-	-	-	-	-	-	-	-	-	-	
2 / Project # 68526, Ft Bragg, NC			-	-	-	-	-	0.359	-	-	-	-	-	-	-	-	-	-	-	
3 / Project # 69445, Ft Lewis, WA			-	-	-	-	-	0.647	-	-	-	-	-	-	-	-	-	-	-	
4 / Project # P888, La Posta, CA			-	-	3.187	-	-	0.699	-	-	-	-	-	-	-	-	-	-	-	
5 / Project # P688. Camp Lemonier, Djibouti Overseas Contingency Operations (OCO)			,	-	9.642	-	-	-	-	-	11.580	-	-	-	-	-	-	-	-	
6 / Project # 78026, Torii Station, Japan			-	-	-	-	-	5.614	-	-	-	-	-	-	-	-	-	-	-	
7 / Project # 76375, Ft Bragg, NC			-	-	-	-	-	0.955	-	-	-	-	-	-	-	-	-	-	-	
8 / Project # 36977, Ft Campbell, KY			-	-	-	-	-	0.642	-	-	-	-	-	-	-	-	-	-	-	
9 / Project # 57442, Hunter AAF, GA			-	-	-	-	-	0.274	-	-	-	-	-	-	-	-	-	-	-	
10 / Project # P1119, Camp Pendleton, CA			-	-	-	-	-	0.271	-	-	-	-	-	-	-	-	-	-	-	
11 / Project # P1396, Camp Lejeune, NC			-	-	-	-	-	0.864	-	-	-	-	-	-	-	-	-	-	-	
12 / Project # P170, Stennis Space Center, MS	,		-	-	-	-	-	0.408	-	-	-	-	-	-	-	-	-	-	-	
13 / Project # P876, Corona, CA			-	-	-	-	-	1.373	-	-	-	-	-	-	-	-	-	-	-	
14 / Project # P183, Ft Story, VA			-	-	-	-	-	3.774	-	-	-	-	-	-	-	-	-	-	-	
15 / Project # P418, NAS Fallon, NV			-	-	-	-	-	0.627	-	-	-	-	-	-	-	-	-	-	-	

Exhibit P-40a, Budget Item Justification For Aggregated Items: FY 2018 United States Special Operations Command

Appropriation / Budget Activity / Budget Sub Activity:

0300D / 02 / 4

P-1 Line Item Number / Title:
0204OTHER / OTHER ITEMS <\$5M

Other Items <\$5M

000010214								J2040 11	ILK / O			JOIVI			0	thei iten	113 -4514	1		
			Р	rior Year	s		FY 2016			FY 2017		FY	2018 Bas	se	FY	′ 2018 OC	0	FY	2018 To	tal
Item Number / Title [DODIC]	ID CD	MDAP/ MAIS Code	Unit Cost	Qty (Each)	Total Cost (\$ M)	Unit Cost	Qty (Each)	Total Cost (\$ M)	Unit Cost	Qty (Each)	Total Cost (\$ M)	Unit Cost	Qty (Each)	Total Cost (\$ M)	Unit Cost	Qty (Each)	Total Cost (\$ M)	Unit Cost	Qty (Each)	Tota Cos
16 / Project # 69517, OS Unspecified			-	-	-	-	-	1.892	-	-	-	-	-	-	-	-	-	-	-	
17 / Project # 76367, Ft Carson, CO			-	-	-	-	-	1.139	-	-	-	-	-	-	-	-	-	-	-	
8 / Project # 83702, //acDill AFB, FL			-	-	-	-	-	0.150	-	-	-	-	-	-	-	-	-	-	-	
9 / Project # 76518, t Bragg, NC			-	-	-	-	-	0.098	-	-	0.098	-	-	-	-	-	-	-	-	
) / Project # 79456, t Bragg, NC			-	-	-	-	-	-	-	-	0.277	-	-	-	-	-	-	-	-	
/ Project # 80773, Bragg, NC			-	-	-	-	-	-	-	-	1.459	-	-	-	-	-	-	-	-	
? / Project# 47942, Carson, CO			-	-	-	-	-	-	-	-	0.232	-	-	-	-	-	-	-	-	
/ Project # 81897, Campbell, KY			-	-	-	-	-	-	-	-	0.452	-	-	-	-	-	-	-	-	
/ Project # 63029, non AFB, NM			-	-	-	-	-	-	-	-	0.575	-	-	0.395	-	-	-	-	-	
/ Project # P1219, mp Lejeune, NC			-	-	-	-	-	-	-	-	1.872	-	-	-	-	-	-	-	-	
/ Project # P1320, imp Pendleton, CA			-	-	-	-	-	-	-	-	0.323	-	-	-	-	-	-	-	-	
/ Project # P1126, mp Pendleton, CA			-	-	-	-	-	-	-	-	0.593	-	-	-	-	-	-	-	-	
/ Project # P1288, amp Lejeune, NC			-	-	-	-	-	-	-	-	0.593	-	-	-	-	-	-	-	-	
/ Project # P777, int Expeditionary ise Little Creek - Ft ory, VA			-	-	-	-	-	-	-	-	1.078	-	-	-	-	-	-	-	-	
/ Project # P920, pronado, CA			-	-	-	-	-	-	-	-	1.817	-	-	-	-	-	-	-	-	
/ Project # 43703, cDill AFB, FL			-	-	-	-	-	-	-	-	4.549	-	-	0.247	-	-	-	-	-	
/ Project # 79439, Bragg, NC			-	-	-	-	-	-	-	-	1.057	-	-	-	-	-	-	-	-	
/ Project # 76513, Bragg, NC			-	-	-	-	-	-	-	-	6.529	-	-	-	-	-	-	-	-	
/ Project # 03003, Bragg, NC			-	-	-	-	-	-	-	-	-	-	-	0.300	-	-	-	-	-	
/ Project # 61065, Benning, GA			-	-	-	-	-	-	-	-	-	-	-	0.440	-	-	-	-	-	
6 / Project # 03008, okota, Japan			-	-	-	-	-	-	-	-	-	-	-	0.357	-	-	-	-	-	

Exhibit P-40a, Budget Item Justification For Aggregated Items: FY 2018 United States Special Operations Command

Appropriation / Budget Activity / Budget Sub Activity:

0300D / 02 / 4

P-1 Line Item Number / Title:
0204OTHER / OTHER ITEMS <\$5M

Other Items <\$5M

			P	rior Years	5		FY 2016			FY 2017		FY	′ 2018 Ba	se	FY	/ 2018 OC	0	FY	²⁰¹⁸ Tot	tal
Item Number / IE			Unit Cost	Qty (Each)	Total Cost (\$ M)	Unit Cost	Qty (Each)	Total Cost (\$ M)												
37 / Project # 03007, Yokota, Japan			-	-	-	-	-	-	-	-	-	-	-	0.100	-	-	-	-	-	0.100
38 / Project # P889, Coronado, CA			-	-	-	-	-	-	-	-	-	-	-	1.588	-	-	-	-	-	1.58
39 / Project # P952, Coronado, CA			-	-	-	-	-	-	-	-	-	-	-	0.542	-	-	-	-	-	0.54
40 / Project # P966, Coronado, CA			-	-	-	-	-	-	-	-	-	-	-	1.426	-	-	-	-	-	1.42
41 / Project # P890, Corondado, CA			-	-	-	-	-	-	-	-	-	-	-	1.538	-	-	-	-	-	1.53
42 / Project # P919, Coronado, CA			-	-	-	-	-	-	-	-	-	-	-	0.767	-	-	-	-	-	0.76
43 / Project # 74813, Ft Bragg NC			-	-	-	-	-	-	-	-	-	-	-	0.781	-	-	-	-	-	0.78
44 / Project # 85958, Ft Bragg, NC			-	-	-	-	-	-	-	-	-	-	-	0.397	-	-	-	-	-	0.39
45 / Project # 69552, Ft Bragg, NC			-	-	-	-	-	-	-	-	-	-	-	0.532	-	-	-	-	-	0.53
46 / MILCON Collateral Equipment			-	-	9.155	-	-	0.408	-	-	-	-	-	-	-	-	-	-	-	-
Subtotal: 2. MILCON Collater Equipment	ral		-	-	21.984	-	-	20.447	-	-	33.084	-	-	9.410	-	-	-	-	-	9.41
3. C4 Automation Systems									1											
1 / Classified Network Re-Engineering			-	-	16.652	-	-	5.663	-	-	4.762	-	-	4.575	-	-	-	-	-	4.57
2 / Unclassified Network Re- Engineering			-	-	7.494	-	-	1.933	-	-	5.938	-	-	8.516	-	-	-	-	-	8.51
3 / Programmed Expansion			-	-	4.298	-	-	0.746	-	-	0.713	-	-	0.728	-	-	-	-	-	0.72
4 / Distributive Data Center Hardware			-	-	39.046	-	-	26.576	-	-	7.700	-	-	5.880	-	-	-	-	-	5.88
5 / Integration			-	-	2.922	-	-	2.100	-	-	2.172	-	-	1.995	-	-	-	-	-	1.99
6 / Evolutionary Technology Insertions			-	-	-	-	-	-	-	-	1.890	-	-	2.145	-	-	-	-	-	2.14
Subtotal: 3. C4 Automation S	Syste	ms	-	-	70.412	-	-	37.018	-	-	23.175	-	-	23.839	-	-	-	-	-	23.83
4. Tactical Local Area Netwo	ork																			
1 / Suites - Capital Equipment Replacement Program (CERP)			0.620	35	21.704	0.579	18	10.416	0.580	9	5.220	0.547	16	8.750	-	-	-	0.547	16	8.75
2 / Integration			-	-	3.038	-	-	0.971	-	-	1.321	-	-	1.633	-	-	-	-	-	1.63
3 / Ancillary Equipment			-	-	1.745	-	-	1.124	-	-	0.237	-	-	0.819	-	-	-	-	-	0.81

Exhibit P-40a, Budget Item Justification For Aggregated Items: FY 2018 United States Special Operations Command

Appropriation / Budget Activity / Budget Sub Activity:

0300D / 02 / 4

P-1 Line Item Number / Title:
0204OTHER / OTHER ITEMS <\$5M

Other Items <\$5M

0300070274							U	204011	HER / UI	IHEKIII	=1012 <\$	SIVI			U	tner iter	ns <\$5iv	l		
			Р	rior Year	s		FY 2016			FY 2017		FY	2018 Ba	se	FY	′ 2018 OC	ю	FY	2018 Tot	al
Item Number / Title [DODIC]	ID CD	MDAP/ MAIS Code	Unit Cost	Qty (Each)	Total Cost (\$ M)	Unit Cost	Qty (Each)	Total Cost (\$ M)	Unit Cost	Qty (Each)	Total Cost (\$ M)	Unit Cost	Qty (Each)	Total Cost (\$ M)	Unit Cost	Qty (Each)	Total Cost (\$ M)	Unit Cost	Qty (Each)	Total Cost (\$ M)
4 / Advanced Special Operations Management System			-	-	-	0.006	41	0.245	-	-	-	-	-	-	-	-	-	-	-	-
5 / Field Computing Devices			-	-	-	-	-	-	0.006	111	0.668	0.007	97	0.679	-	-	-	0.007	97	0.67
6 / Prior Year Funding			-	-	0.710	-	-	-	-	-	-	-	-	-	-	-	-	-	-	-
Subtotal: 4. Tactical Loca Network	l Are	а	-	-	27.197		-	12.756	-	-	7.446	•	-	11.881	-	-	-	-	-	11.88
5. Special Access Progra	m Ne	twork																		
1 / Evolutionary Technology Insertion			-	-	-	-	-	-	-	-	0.696	-	-	0.711	-	-	-	-	-	0.71
Subtotal: 5. Special Acce Network	ss Pr	ogram	-	-	-	-	-	-	-	-	0.696	-	•	0.711	-	-	-	-	-	0.71
6. Joint Operational Stock	ks (JC	OS)																		
1 / Military Liaison Element			-	-	-	-	-	2.392	-	-	2.432	-	-	2.478	-	-	-	-	-	2.47
2 / Equipment Replenishment (CERP)			-	-	3.234	-	-	2.261	-	-	2.261	-	-	2.292	-	-	-	-	-	2.29
3 / Replenishment Equipment - OCO Retrograde			-	-	20.709	-	-	-	-	-	-	-	-	-	-	-	-	-	-	-
Subtotal: 6. Joint Operati (JOS)	onal	Stocks	-	-	23.943	-	-	4.653	-	-	4.693	-	-	4.770	-	-	-	-	-	4.77
7. SOF-Peculiar Weapons	and	Equipm	ent Sustainm	ent																
1 / SOF-Peculiar Weapons and Equipment			-	-	1.459	-	-	1.117	-	-	-	-	-	-	-	-	-	-	-	-
Subtotal: 7. SOF-Peculiar and Equipment Sustainm		pons	-	-	1.459	-	-	1.117	-	-	-	-	-	-	-	-	-	-	-	-
8. Civil Information																				
1 / Civil Information Management Data Processing System - Hardware/Software			0.026	1	0.026	1	-	-	0.035	144	5.001	-	-	-	-	-	-	-	-	-
Subtotal: 8. Civil Informati	tion		-	-	0.026	-	-	-	-	-	5.001	-	-	-	-	-	-	-	-	-
9. Long Range Broadcast	t Syst	em (LRI	BS) MISO Sys	tem																
1 / Hardware / Systems Low Rate Initial Production (LRIP)			-	-	-	1	-	-	1.658	2	3.316	1.682	2	3.363	-	-	-	1.682	2	3.363
2 / Hardware / Systems			-	-	0.000	-	-	-	-	-	-	-	-	-	-	-	-	-	-	-
Subtotal: 9. Long Range I System (LRBS) MISO Sys		lcast	-	-	-		-	-	-		3.316	-	-	3.363	-	-	-	-	-	3.36

LI 0204OTHER - OTHER ITEMS <\$5M United States Special Operations Command UNCLASSIFIED
Page 7 of 8

P-1 Line #66

Volume 1 - 147

Exhibit P-40a, Budget Item Justification For Aggregated Ite	ms: FY 2018 United States Special Operations Command	Date: May 2017
	P-1 Line Item Number / Title: 02040THER / OTHER ITEMS <\$5M	Aggregated Items Title: Other Items <\$5M

			P	rior Year	s		FY 2016			FY 2017		FY	′ 2018 Bas	se	F۱	/ 2018 OC	0	FY	2018 Tot	:al
Item Number / Title [DODIC]	ID CD	MDAP/ MAIS Code	Unit Cost	Qty (Each)	Total Cost (\$ M)															
Prior Year																				
Prior Year Funding			-	-	17.333	-	-	-	-	-	-	-	-	-	-	-	-	-	-	-
Subtotal: Prior Year			-	-	17.333	-	-	-	-	-	-	-	-	-	-	-	-	-	-	-
Total			-	-	165.564	-	-	76.709	-	-	78.016	-	-	54.592	-	-	-	-	-	54.592

Note: Subtotals or Totals in this Exhibit P-40a may not be exact or sum exactly, due to rounding.

Exhibit P-40, Budget Line Item Justification: FY 2018 United States Special Operations Command

Date: May 2017

Appropriation / Budget Activity / Budget Sub Activity:

P-1 Line Item Number / Title:

0300D: Procurement, Defense-Wide / BA 02: Special Operations Command / BSA

0204SCCS / COMBATANT CRAFT SYSTEMS

4: Other Procurement Programs

ID Code (A=Service Ready, B=Not Service Ready):

Program Elements for Code B Items: N/A

Other Related Program Elements: 1160483BB, 1160484BB

Line Item MDAP/MAIS Code: N/A

	Prior			FY 2018	FY 2018	FY 2018					То	
Resource Summary	Years	FY 2016	FY 2017	Base	oco	Total	FY 2019	FY 2020	FY 2021	FY 2022	Complete	Total
Procurement Quantity (Units in Each)	-	-	-	-	-	-	-	-	-	-	-	-
Gross/Weapon System Cost (\$ in Millions)	403.671	63.287	55.820	23.272	-	23.272	11.619	36.751	30.403	38.191	Continuing	Continuing
Less PY Advance Procurement (\$ in Millions)	-	-	-	-	-	-	-	-	-	-	-	-
Net Procurement (P-1) (\$ in Millions)	403.671	63.287	55.820	23.272	-	23.272	11.619	36.751	30.403	38.191	Continuing	Continuing
Plus CY Advance Procurement (\$ in Millions)	-	-	-	-	-	-	-	-	-	-	-	-
Total Obligation Authority (\$ in Millions)	403.671	63.287	55.820	23.272	-	23.272	11.619	36.751	30.403	38.191	Continuing	Continuing
(The following	Resource Sumi	mary rows are fo	r informational p	urposes only. Th	e corresponding	budget request	s are documente	d elsewhere.)				
Initial Spares (\$ in Millions)	1.865	0.302	1.497	0.490	-	0.490	-	-	-	-	-	4.154
Flyaway Unit Cost (\$ in Millions)	-	-	-	-	-	-	-	-	-	-	-	-
Gross/Weapon System Unit Cost (\$ in Millions)	-	-	-	-	-	-	-	-	-	-	-	-

Description:

The Combatant Craft Systems line item serves as the umbrella for medium and heavy combatant craft programs, sub-systems, and ancillary equipment to include prime movers and trailers. Currently, it includes Combatant Craft Medium (CCM), Combatant Craft Heavy (CCH), Riverine Craft, Combatant Craft Forward Looking Infrared (CCFLIR) program, Security Forces Assistance Craft (SFAC), and Combatant Craft Assault (CCA).

Exhibit P-40, Budget Line Item Justification: FY 2018 United States Special Operations Command

Date: May 2017

Appropriation / Budget Activity / Budget Sub Activity:

0300D: Procurement, Defense-Wide / BA 02: Special Operations Command / BSA

4: Other Procurement Programs

P-1 Line Item Number / Title:

0204SCCS / COMBATANT CRAFT SYSTEMS

ID Code (A=Service Ready, B=Not Service Ready):

Program Elements for Code B Items: N/A

Other Related Program Elements: 1160483BB, 1160484BB

Line Item MDAP/MAIS Code: N/A

	Exhibits Schedule				Prior Years	FY 2016	FY 2017	FY 2018 Base	FY 2018 OCO	FY 2018 Total
Exhibit Type	Title*	Subexhibits	ID CD	MDAP/ MAIS Code	Quantity / Total Cost (Each) / (\$ M)					
P-40a	Category - Combatant Craft System / 1. Combatant Craft Medium				- / 93.167	- / 28.395	- / 26.721	- / 15.324	- / -	- / 15.324
P-40a	Category - Combatant Craft System / 2. Combatant Craft Heavy				- / 0.000	- / 0.543	- / 20.196	- / -	- / -	- / -
P-40a	Category - Combatant Craft System / 3. Riverine Craft				- / 92.497	- / 0.404	- / 0.408	- / 0.413	- / -	- / 0.413
P-40a	Category - Combatant Craft System / 4. Combatant Craft Forward Looking Infrared System				- / 35.390	- /2.560	- /6.744	- /6.610	- / -	- / 6.610
P-40a	Category - Combatant Craft System / 5. Security Forces Assistance Craft				- /7.741	- /0.973	- /0.843	- / -	- / -	- / -
P-40a	Category - Combatant Craft System / 6. Combatant Craft Assault				- / 83.881	- / 30.412	- / 0.908	- / 0.925	- / -	- / 0.925
P-40a	Category - Combatant Craft System / Prior Year Funding				- / 90.995	- / -	- / -	- / -	- / -	- / -
P-40	Total Gross/Weapon System Cost				- / 403.671	- / 63.287	- / 55.820	- / 23.272	- 1 -	- / 23.272

^{*}Title represents 1) the Number / Title for Items; 2) the Number / Title [DODIC] for Ammunition; and/or 3) the Number / Title (Modification Type) for Modifications. Title represents the P-40a Title / Category Title when only P-40a Categories are shown.

Note: Totals in this Exhibit P-40 set may not be exact or sum exactly due to rounding.

Justification:

1. CCM. The CCM is a semi-enclosed, low-observable, multi-mission combatant craft for platoon-size maritime mobility in maritime denied environments. It is multi-mission capable, including Maritime Interdiction, insert / extract, and Visit, Board, Search, and Seizure (VBSS) Operations. CCM is Naval Special Warfare's (NSW) craft-of-choice for long-range, high-payload SOF mobility operations in denied environments up to high-threat. CCM has NSW's best Iron Triangle: 40 knot (kt) speed; 4 crew + 19 passengers (pax) / 10,000 pound (lb) payload; and 600 nautical miles (nm) range. CCM Mk 1 payload capacity enables inclusion of shock mitigating seats, which is critical for ride quality, operator tactical readiness, and operator health. At 60 feet long, CCM is C-17 / C-5 transportable and can launch/recover by well deck or shore based trailer.

FY 2018 PROGRAM JUSTIFICATION: Procures two CCM, government furnished equipment (GFE), engineering change proposals (ECP), and initial spares.

- 2. CCH. The CCH program represents a family of solutions that provides platoon-size maritime surface mobility. The current CCH is the Sea, Air, Land Insertion, Observation, and Neutralization (SEALION) craft. SEALION is a fully-enclosed, climate-controlled, low-observable, semi-submersible craft that operates in denied environments up to high-threat. SEALION is NSW's most versatile and survivable combatant craft and the craft-of-choice for sensitive maritime intelligence, surveillance, and reconnaissance missions and those missions requiring a prolonged presence in denied environments. Its clandestine mobility capability is only exceeded by an undersea craft. Iron Triangle: 40 kt speed; 7 crew + 12 pax / 3,300 lb payload; and 400 nm range. SEALION payload capacity enables inclusion of shock mitigating seats, which is critical for ride quality, operator tactical readiness, and operator health. At 77+ feet long, SEALION is C-17/C-5 transportable and can launch/recover by well deck or shore based mobile travel lift or crane.
- 3. Riverine Craft. The Riverine Craft provides the capability to insert and extract SOF in the riverine environment. The craft is capable of navigating restricted and shallow rivers, estuaries, and bays. It is also capable of carrying light organic arms and is C-130 transportable.

FY 2018 PROGRAM JUSTIFICATION: Procures one prime mover and ECPs.

4. CCFLIR. The CCFLIR program consists of a legacy CCFLIR and the Next Generation CCFLIR (NG CCFLIR). The CCFLIR capability provides Special Operations Forces (SOF) with a multi-sensor, electro-optic system that enhances SOF effectiveness by improving their ability to detect, recognize, identify, range, track, and highlight objects of interest in a maritime environment. The legacy CCFLIR is under

UNCLASSIFIED
Page 2 of 5

	UNCLA	ASSIFIED		
Exhibit P-40, Budget Line Item Justification: FY 201	8 United States Special Ope	rations Command	Date: May 2017	
Appropriation / Budget Activity / Budget Sub Activit 0300D: Procurement, Defense-Wide / BA 02: Special C 4: Other Procurement Programs		P-1 Line Item Number 0204SCCS / COMBA	er / Title: TANT CRAFT SYSTEMS	
ID Code (A=Service Ready, B=Not Service Ready):	Program Elements for Code B I	tems: N/A	Other Related Program Elements: 116	60483BB, 1160484BB
Line Item MDAP/MAIS Code: N/A				
sustainment and is currently used on all NSW combatant craft. The centric data sharing, information assurance, and seamless craft and	9	dvancements to gain signific	int improvements in capability such as operational	al range, image fusion, net-
FY 2018 PROGRAM JUSTIFICATION: Procures ten next generation	on CCFLIR.			
5. SFAC. SFAC are used to conduct security force assistance train Deployment Training Cycle; ensuring SOF-deployed personnel are foraft.	•	•		•
6. CCA. The CCA program is a National-to-Theater transition. The operations in maritime denied environments. CCA is NSW's best craoperations because of the open deck space, maneuverability, and in feet long, CCA is air transportable by C-130 / C-17 / C-5 and can lau	aft for VBSS in maritime denied envinteroperability with an Afloat Forward	ronments up to and including I Staging Base. Iron Triangle	medium threat. It is the craft-of-choice for mariting 40 kt speed; 3 crew + 12 pax / 5,000 lb payload	me interdiction and boarding ; and 300 nm range. At 41
FY 2018 PROGRAM JUSTIFICATION: Procures GFE, ECPs, prime	e movers, and ancillary equipment.			

LI 0204SCCS - COMBATANT CRAFT SYSTEMS United States Special Operations Command

Exhibit P-40a, Budget Item Justification For Aggregated Items: FY 2018 United States Special Operations Command

Appropriation / Budget Activity / Budget Sub Activity:

0300D / 02 / 4

P-1 Line Item Number / Title:
0204SCCS / COMBATANT CRAFT SYSTEMS

Aggregated Items Title:
Combatant Craft System

0300D / 02 / 4							0	204SC0	CS / CON	/IBA I AN	IT CRAI	- I SYSI	EMS		Co	ombatar	nt Craft	System		
			F	Prior Years	S		FY 2016			FY 2017		FY	′ 2018 Bas	se	FY	2018 OC	:0	FY	2018 Tot	al
Item Number / Title [DODIC]	ID CD	MDAP/ MAIS Code	Unit Cost	Qty (Each)	Total Cost (\$ M)	Unit Cost	Qty (Each)	Total Cost (\$ M)	Unit Cost	Qty (Each)	Total Cost (\$ M)	Unit Cost	Qty (Each)	Total Cost (\$ M)	Unit Cost	Qty (Each)	Total Cost (\$ M)	Unit Cost	Qty (Each)	Total Cost (\$ M)
1. Combatant Craft Medic	um								<u>'</u>						'	'		· · · · · ·		
1 / Low Rate Initial Production (LRIP)			6.732	5	33.659	-	-	-	-	-	-	-	-	-	-	-	-	-	-	-
2 / Craft System			5.482	9	49.337	5.632	4	22.528	5.697	4	22.788	6.480	2	12.960	-	-	-	6.480	2	12.960
3 / Prime Movers			0.337	14	4.712	0.377	4	1.508	0.350	4	1.400	-	-	-	-	-	-	-	-	-
4 / Government Furnished Equipment (GFE), Engineering Change Proposals (ECPs)			-	-	3.594	-	-	4.057	-	-	1.833	-	-	1.976	-	-	-	-	-	1.976
5 / Initial Spares			-	-	1.865	-	-	0.302	-	-	0.700	-	-	0.388	-	-	-	-	-	0.388
Subtotal: 1. Combatant C	raft N	/lediun	-	-	93.167	-	-	28.395	-	-	26.721	-	-	15.324	-	-	-	-	-	15.324
2. Combatant Craft Heav	у																			
1 / Craft System			-	-	-	-	-	-	16.300	1	16.300	-	-	-	-	-	-	-	-	-
2 / Trailers and Engineering Change Proposals			-	-	-	-	-	0.543	-	-	3.346	-	-	-	-	-	-	-	-	-
3 / Initial Spares			-	-	-	-	-	-	-	-	0.550	-	-	-	-	-	-	-	-	-
Subtotal: 2. Combatant C	Craft H	leavy	-	-	0.000	-	-	0.543	-	-	20.196	-	-	-	-	-	-	-	-	-
3. Riverine Craft																				
1 / Craft System			1.595	51	81.363	-	-	-	-	-	-	-	-	-	-	-	-	-	-	-
2 / Prime Movers and DDP's			0.169	48	8.101	0.216	1	0.216	0.220	1	0.220	0.225	1	0.225	-	-	-	0.225	1	0.225
3 / ECPs			-	-	3.033	-	-	0.188	-	-	0.188	-	-	0.188	-	-	-	-	-	0.188
Subtotal: 3. Riverine Cra	ft		-	-	92.497	-	-	0.404	-	-	0.408	-	-	0.413	-	-	-	-	-	0.413
4. Combatant Craft Forwa	ard Lo	ooking	Infrared Syste	m																
1 / Legacy CCFLIR System			0.224	154	34.479	-	-	-	-	-	-	-	-	-	-	-	-	-	-	-
2 / Next Generation (NG) CCFLIR LRIP Systems			-	-	-	0.640	4	2.560	0.644	2	1.288	-	-	-	-	-	-	-		-
3 / NG CCFLIR Systems			-	-	-	-	-	-	0.644	8	5.152	0.661	10	6.610	-	-	-	0.661	10	6.610
4 / ECPs			-	-	0.911	-	-	-	-	-	0.304	-	-	-	-	-	-	-	-	-
Subtotal: 4. Combatant C Forward Looking Infrared		tem	-	-	35.390	-	-	2.560	-	-	6.744	-	-	6.610	-	-	-	-	-	6.610
5. Security Forces Assist	tance	Craft																		
1 / Small Craft			0.290	18	5.216	-	-	-	-	-	-	-	-	-	-	-	-	-	-	-
2 / Large Craft			0.505	5	2.525	0.726	1	0.726	0.741	1	0.741	-	-	-	-	-	-	-	-	-
3 / Initial Spares			-	-	-	-	-	0.247	-	-	0.102	-	-	-	-	-	-	-	-	-
Subtotal: 5. Security Fore Assistance Craft	ces		-	-	7.741	-	-	0.973	-	-	0.843	-	-	-	-	-	-	-	-	-

Date: May 2017 Exhibit P-40a, Budget Item Justification For Aggregated Items: FY 2018 United States Special Operations Command Aggregated Items Title: Appropriation / Budget Activity / Budget Sub Activity: P-1 Line Item Number / Title: 0300D / 02 / 4 0204SCCS / COMBATANT CRAFT SYSTEMS Combatant Craft System

		Р	rior Years	5		FY 2016			FY 2017		FY	′ 2018 Ba	se	FY	/ 2018 OC	ю	FY	2018 To	tal
	MDAP/ MAIS	Unit Cost	Qtv	Total Cost	Unit Cost	Qtv	Total Cost	Unit Cost	Qtv	Total Cost	Unit Cost	Qtv	Total Cost	Unit Cost	Qtv	Total Cost	Unit Cost	Qtv	Total Cost
CD	Code	(\$ M)	(Each)	(\$ M)	(\$ M)	(Each)	(\$ M)	(\$ M)	(Each)	(\$ M)	(\$ M)	(Each)	(\$ M)	(\$ M)	(Each)	(\$ M)	(\$ M)	(Each)	(\$ M)
t			·		,														,
		3.061	24	73.463	-	-	-	-	-	-	-	-	-	-	-	-	-	-	-
		-	-	-	3.061	6	18.366	-	-	-	-	-	-	-	-	-	-	-	-
		-	-	10.418	-	-	12.046	-	-	0.908	-	-	0.925	-	-	-	-	-	0.92
aft As	ssault	-	-	83.881	-	-	30.412	-	-	0.908	-	-	0.925	-		-	-	-	0.92
					,		,												,
		-	-	90.995	-	-	-	-	-	-	-	-	-	-	-	-	-	-	-
ng		-	-	90.995	-	-	-	-	-	-	-	-	-	-	-	-	-	-	-
		-	-	403.671	-	=		-	-	55.820	-	-	23.272	-	=	-	-	-	23.272
t an	ED Fit As	D MAIS Code	D MAIS Code Unit Cost (\$ M) 3.061	MAIS Unit Cost Qty (Each)	D MAIS Code Unit Cost (\$M) (Each) (\$M) 3.061 24 73.463 10.418 ft Assault - 90.995 g - 90.995 - 403.671	MAIS Unit Cost Qty Code (\$ M) Unit Cost (\$ M) (Each) Cost (\$ M) Unit Cost Unit Cost (\$ M) Unit Cost Unit Cost Unit Cost Unit Cost	MAIS Unit Cost Qty (Each) (\$M) Unit Cost (\$M) (Each) (\$M) Unit Cost (\$M) (Each) (\$M) (Each) (\$M) (Each) (\$M) (Each) (\$M) (Each) (\$M) (Each) (Each)	MAIS Unit Cost Qty (Each) Cost (S M) Unit Cost (S M) (Each) (D MAIS Unit Cost Qty (Each) Cost (\$M) Unit Cost (\$M) (Each) Unit Cost (\$M) (Each) (\$M) (Each) (\$M) (Each) (\$M) (Each) Unit Cost (\$M) Unit Cost Unit Cost (\$M) Unit Cost Unit	D MAIS Unit Cost Qty (Each) Cost (S M) (Each) (Each) (S M) (Each) (Ea	D MAIS Unit Cost Qty (Each) Cost (\$M) (Each) (Each	D MAIS Unit Cost Qty (Each) Cost (S M) (Each) (Each) (S M) (Each) (Each)	D MAIS Unit Cost Qty (Each) Cost (\$M) (Each) (Each)	D MAIS Unit Cost Qty Cost (\$M) (Each) (\$M) (D MAIS Unit Cost Qty Cost (S M) (Each) (Each) (S M) (Each) (Eac	D MAIS Unit Cost Qty Cost (\$M) Unit Cost (\$M) (Each) (\$M)	D MAIS Code (SM) (Each) (Each) (SM) (Each)	D MAIS Code (S.M) (Each) (S.M)	D MAIS Cost (S M) Unit Cost (S M) (Each) Cost (S

Note: Subtotals or Totals in this Exhibit P-40a may not be exact or sum exactly, due to rounding.

Remarks:

Note: Some Exhibit P-40a subtotals and totals may not calculate due to unit cost rounding.




Exhibit P-40, Budget Line Item Justification: FY 2018 United States Special Operations Command

Date: May 2017

Appropriation / Budget Activity / Budget Sub Activity:

P-1 Line Item Number / Title:

0300D: Procurement, Defense-Wide / BA 02: Special Operations Command / BSA

0204SPCPRG / SPECIAL PROGRAMS

4: Other Procurement Programs

ID Code (A=Service Ready, B=Not Service Ready):

Program Elements for Code B Items: N/A

Other Related Program Elements: N/A

Line Item MDAP/MAIS Code: N/A

	Prior			FY 2018	FY 2018	FY 2018					То	
Resource Summary	Years	FY 2016	FY 2017	Base	oco	Total	FY 2019	FY 2020	FY 2021	FY 2022	Complete	Total
Procurement Quantity (Units in Each)	-	-	-	-	-	-	-	-	-	-	-	-
Gross/Weapon System Cost (\$ in Millions)	41.345	132.060	120.981	16.053	-	16.053	16.706	17.041	17.381	17.728	Continuing	Continuing
Less PY Advance Procurement (\$ in Millions)	-	-	-	-	-	-	-	-	-	-	-	-
Net Procurement (P-1) (\$ in Millions)	41.345	132.060	120.981	16.053	-	16.053	16.706	17.041	17.381	17.728	Continuing	Continuing
Plus CY Advance Procurement (\$ in Millions)	-	-	-	-	-	-	-	-	-	-	-	-
Total Obligation Authority (\$ in Millions)	41.345	132.060	120.981	16.053	-	16.053	16.706	17.041	17.381	17.728	Continuing	Continuing
(The following	Resource Sumi	mary rows are fo	or informational p	urposes only. Th	ne corresponding	g budget request:	s are documente	d elsewhere.)				•
Initial Spares (\$ in Millions)	-	-	-	-	-	-	-	-	-	-	-	-
Flyaway Unit Cost (\$ in Millions)	-	-	-	-	-	-	-	-	-	-	-	-
Gross/Weapon System Unit Cost (\$ in Millions)	-	-	-	-	-	-	-	-	-	-	-	-

Description:

This program is reported in accordance with Title 10, United States Code, Section 119(a)(1) in the Special Access Program Annual Report to Congress.

Justification:

This program is reported in accordance with Title 10, United States Code, Section 119(a)(1) in the Special Access Program Annual Report to Congress.




Exhibit P-40, Budget Line Item Justification: FY 2018 United States Special Operations Command

Date: May 2017

Appropriation / Budget Activity / Budget Sub Activity:

P-1 Line Item Number / Title:

0300D: Procurement, Defense-Wide / BA 02: Special Operations Command / BSA

0204TACVEH / TACTICAL VEHICLES

4: Other Procurement Programs

ID Code (A=Service Ready, B=Not Service Ready):

Program Elements for Code B Items: N/A

Other Related Program Elements: 1160480BB

Line Item MDAP/MAIS Code: N/A

	Prior			FY 2018	FY 2018	FY 2018					То	
Resource Summary	Years	FY 2016	FY 2017	Base	oco	Total	FY 2019	FY 2020	FY 2021	FY 2022	Complete	Total
Procurement Quantity (Units in Each)	-	-	-	-	-	-	-	-	-	-	-	-
Gross/Weapon System Cost (\$ in Millions)	1,735.714	74.145	71.049	63.304	38.527	101.831	60.631	77.864	37.870	28.951	Continuing	Continuing
Less PY Advance Procurement (\$ in Millions)	-	-	-	-	-	-	-	-	-	-	-	-
Net Procurement (P-1) (\$ in Millions)	1,735.714	74.145	71.049	63.304	38.527	101.831	60.631	77.864	37.870	28.951	Continuing	Continuing
Plus CY Advance Procurement (\$ in Millions)	-	-	-	-	-	-	-	-	-	-	-	-
Total Obligation Authority (\$ in Millions)	1,735.714	74.145	71.049	63.304	38.527	101.831	60.631	77.864	37.870	28.951	Continuing	Continuing
(The following	Resource Sumi	mary rows are fo	r informational p	urposes only. Th	ne corresponding	budget request	s are documente	d elsewhere.)				
Initial Spares (\$ in Millions)	1.420	0.336	2.170	0.420	-	0.420	0.186	-	-	-	-	4.532
Flyaway Unit Cost (\$ in Millions)	-	-	-	-	-	-	-	-	-	-	-	-
Gross/Weapon System Unit Cost (\$ in Millions)	-	-	-	-	-	-	-	-	-	-	-	-

Description:

Special Operations Forces (SOF) ground tactical vehicles are used for Counterterrorism, Counter-Proliferation, Foreign Internal Defense, Special Reconnaissance, Direct Action, and Unconventional Warfare missions, and serve as a weapons platform throughout all areas of the battlefield and/or mission area. The current SOF tactical vehicles include: Ground Mobility Vehicles (GMV) (Medium), Non-Standard Commercial Vehicles (NSCV) for use in tactical missions and Mine Resistant Ambush Protected Vehicles (MRAP) (Heavy). These tactical vehicles are highly effective in executing SOF contingency missions worldwide.

Exhibit P-40, Budget Line Item Justification: FY 2018 United States Special Operations Command

Date: May 2017

Appropriation / Budget Activity / Budget Sub Activity:

0300D: Procurement, Defense-Wide / BA 02: Special Operations Command / BSA

4: Other Procurement Programs

0204TACVEH / TACTICAL VEHICLES

P-1 Line Item Number / Title:

ID Code (A=Service Ready, B=Not Service Ready):

Program Elements for Code B Items: N/A

Other Related Program Elements: 1160480BB

Line Item MDAP/MAIS Code: N/A

	Exhibits Schedule				Prior Years	FY 2016	FY 2017	FY 2018 Base	FY 2018 OCO	FY 2018 Total
Exhibit Type	Title*	Subexhibits	ID CD	MDAP/ MAIS Code	Quantity / Total Cost (Each) / (\$ M)					
P-40a	Tactical Vehicles				- / 1,735.714	- / 74.145	- /71.049	- / 63.304	- / 38.527	- /101.831
P-40	Total Gross/Weapon System Cost				- / 1,735.714	- / 74.145	- /71.049	- / 63.304	- / 38.527	- / 101.831

^{*}Title represents 1) the Number / Title for Items; 2) the Number / Title [DODIC] for Ammunition; and/or 3) the Number / Title (Modification Type) for Modifications. Title represents the P-40a Title when only the P-40a Summary/Total is shown.

Note: Totals in this Exhibit P-40 set may not be exact or sum exactly due to rounding.

Justification:

1. GMV (Medium). The GMV 1.1 is an extremely mobile vehicle capable of internal air transport in a MH-47 that allows SOF operators a fast roll-on/roll-off capability ideal for a full spectrum of operations. The GMV 1.1 are equipped with an A Kit to accept a Command, Control, Communication, Computers, Intelligence, Surveillance and Reconnaissance (C4ISR) suite to provide an integrated and standardized communications platform. This program received Overseas Contingency Operations (OCO) funding in FY 2017.

FY 2018 PROGRAM JUSTIFICATION: Procures 92 GMV 1.1 platforms with SOF Kits, 92 C4ISR/ Electronic Countermeasures Systems (ECMS) A-Kits, production support, and initial spares.

FY 2018 OVERSEAS CONTINGENCY OPERATIONS (OCO) PROGRAM JUSTIFICATION: Procures three battle damage replacement GMV 1.1 platforms with SOF Kits, three C4ISR/ Electronic Countermeasures Systems (ECMS) A-Kits, three Armor Kits and 210 GMV 1.1 Advanced Armor Kits.

2. NSCV. Program provides a base vehicle that is representative of the local area where SOF is operating, and then installs SOF-peculiar modifications to provide increased protection, mobility, and communications. Depending on the mission, SOF modifications may include armor protection, winch, high capacity alternator, upgraded brakes and suspension system, and mounts/antennas for communications equipment. These low signature vehicles allow SOF to blend in with the local population in various locations around the world.

FY 2018 PROGRAM JUSTIFICATION: Procures 31 (22 armored/9 unarmored) NSCVs, 31 C4ISR/ECMS A-Kits, and production and fielding support.

FY 2018 OCO PROGRAM JUSTIFICATION: Procures 46 armored replacement NSCVs and 46 C4ISR/ECMS A-Kits.

3. MRAP (Heavy). MRAP is an armored fighting vehicle used by SOF whose designed purpose is to survive Improvised Explosive Devices and ambushes while moving troops and supplies around the battlefield.

Exhibit P-40a, Budget Item Justification For Aggregated Items: FY 2018 United States Special Operations Command

Appropriation / Budget Activity / Budget Sub Activity:

0300D / 02 / 4

P-1 Line Item Number / Title:
0204TACVEH / TACTICAL VEHICLES

Aggregated Items Title:
Tactical Vehicles

030007 0274							U	204170	, V ⊑ I I <i>I</i> I	ACTION	VE VEIII	OLLO			1 (actical v	eriicies			
			P	rior Years	3		FY 2016			FY 2017		FY	′ 2018 Ba	se	FY	/ 2018 OC	0	FY	2018 Tot	al
Item Number / Title [DODIC]	ID CD	MDAP/ MAIS Code	Unit Cost	Qty (Each)	Total Cost (\$ M)	Unit Cost	Qty (Each)	Total Cost (\$ M)	Unit Cost	Qty (Each)	Total Cost (\$ M)	Unit Cost	Qty (Each)	Total Cost (\$ M)	Unit Cost	Qty (Each)	Total Cost (\$ M)	Unit Cost	Qty (Each)	Total Cost (\$ M)
1. Ground Mobility Vehicl	e (GN	/V) (Med	dium)																	
1a / Base Vehicle & SOF Kits			0.390	163	63.570	0.355	81	28.755	0.357	107	38.199	0.388	92	35.696	-	-	-	0.388	92	35.69
1b / Base Vehicle & SOF Kits - OCO			-	-	-	-	-	-	0.357	5	1.785	-	-	-	0.360	3	1.080	0.360	3	1.08
1c / C4ISR/ Electronic Countermeasures Systems (ECMS) (A Kits)			0.114	163	18.582	0.141	81	11.421	0.145	107	15.515	0.150	92	13.800	-	-	-	0.150	92	13.80
1d / C4ISR/ ECMS (A Kits) - OCO			-	-	-	-	-	-	0.145	5	0.725	-	-	-	0.145	3	0.435	0.145	3	0.43
1e / Armor			-	-	-	0.110	33	3.630	0.070	7	0.490	-	-	-	-	-	-	-	-	-
1f / Armor - OCO			-	-	-	-	-	-	0.070	5	0.350	-	-	-	0.075	3	0.225	0.075	3	0.22
1g / Advanced Armor Kits OCO			-	-	-	-	-	-	-	-	-	-	-	-	0.100	210	21.000	0.100	210	21.00
1h / Production Support			-	-	4.526	-	-	2.129	-	-	1.072	-	-	1.076	-	-	-	-	-	1.07
1i / Production Support - OCO			-	-	-	-	-	-	-	-	0.247	-	-	-	-	-	-	-	-	-
1j / Initial Spares			-	-	1.420	-	-	0.336	-	-	2.077	-	-	0.420	-	-	-	-	-	0.42
1k / Initial Spares - OCO			-	-	-	-	-	-	-	-	0.093	-	-	-	-	-	-	-	-	-
1I / Engineering Changes			-	-	-	-	-	14.337	-	-	-	-	-	-	-	-	-	-	-	-
Subtotal: 1. Ground Mobil (GMV) (Medium)	lity V	ehicle	-	-	88.098	-	-	60.608	-	-	60.553	-	-	50.992	-	-	22.740	-	-	73.73
2. Non-Standard Commer	cial \	/ehicle (NSCV)																	
2a / Armored NSCV			0.246	318	78.228	0.235	23	5.405	-	-	-	0.242	22	5.324	-	-	-	0.242	22	5.32
2b / Armored NSCV Overseas Contingency Operations (OCO)			-	-	-	-	-	-	-	-	-	-	-	-	0.240	46	11.049	0.240	46	11.04
2c / Unarmored NSCV			0.150	57	8.550	0.150	9	1.350	-	-	-	0.169	9	1.521	-	-	-	0.169	9	1.52
2d / Modifications			-	-	-	-	-	-	0.240	28	6.720	-	-	-	-	-	-	-	-	-
2e / C4ISR/ECMS A- Kits			0.051	426	21.726	0.075	47	3.525	0.052	28	1.456	0.103	31	3.193	-	-	-	0.103	31	3.19
2f / C4ISR/ECMS A- Kits OCO			-	-	-	-	-	-	-	-	-	-	-	-	0.103	46	4.738	0.103	46	4.73
2g / Production and Fielding Support			-	-	7.464	-	-	1.906	-	-	2.320	-	-	2.274	-	-	-	-	-	2.27
Subtotal: 2. Non-Standard Commercial Vehicle (NSC			-	-	115.968	-	-	12.186	-	-	10.496	-	-	12.312	-	-	15.787	-	-	28.09
3. Mine Resistant Ambus	h Pro	tected (MRAP) Vehicl	le (Heavy)																

LI 0204TACVEH - TACTICAL VEHICLES United States Special Operations Command UNCLASSIFIED
Page 3 of 4

P-1 Line #69 Volume 1 - 159

Exhibit P-40a, Budget Item Justification For Aggregated Ite	ms: FY 2018 United States Special Operations Command	Date: May 2017
Appropriation / Budget Activity / Budget Sub Activity:	P-1 Line Item Number / Title:	Aggregated Items Title:
0300D / 02 / 4	0204TACVEH / TACTICAL VEHICLES	Tactical Vehicles

00002 / 02 / .						"		· · — · · · ·						' '					
		ı	Prior Year	s		FY 2016			FY 2017		FY	′ 2018 Ba	se	FY	/ 2018 OC	ю	FY	2018 Tot	tal
Item Number / Title [DODIC]	ID MAIS	Unit Cost	Qty (Each)	Total Cost (\$ M)	Unit Cost	Qty (Each)	Total Cost (\$ M)	Unit Cost	Qty (Each)	Total Cost (\$ M)	Unit Cost	Qty (Each)	Total Cost (\$ M)	Unit Cost	Qty (Each)	Total Cost (\$ M)	Unit Cost	Qty (Each)	Total Cost (\$ M)
3a / Special Operation Kit		0.013	5	0.066	0.013	104	1.351	-	-	-	-	-	-	-	-	-	-	-	-
Subtotal: 3. Mine Resista Protected (MRAP) Vehicl		-	-	0.066	-	-	1.351	-	-	-	-	-	-	-	-	-	-	-	-
4. Prior Year																			
4a / Prior Year Funding		-	-	1,531.582	-	-	-	-	-	-	-	-	-	-	-	-	-	-	-
Subtotal: 4. Prior Year	,	-	-	1,531.582	-	-	-	-	-	-	-	-	-	-	-	-	-	-	-
Total		-	-	1,735.714		-	74.145	-	-	71.049	-	-	63.304	-	-	38.527	-	-	101.831

Note: Subtotals or Totals in this Exhibit P-40a may not be exact or sum exactly, due to rounding.

Exhibit P-40, Budget Line Item Justification: FY 2018 United States Special Operations Command

Date: May 2017

Appropriation / Budget Activity / Budget Sub Activity:

P-1 Line Item Number / Title:

0300D: Procurement, Defense-Wide / BA 02: Special Operations Command / BSA

0204WARSYS / WARRIOR SYSTEMS <\$5M

4: Other Procurement Programs

ID Code (A=Service Ready, B=Not Service Ready):

Program Elements for Code B Items: N/A

Other Related Program Elements: 1160431BB

Line Item MDAP/MAIS Code: N/A

	Prior			FY 2018	FY 2018	FY 2018					То	
Resource Summary	Years	FY 2016	FY 2017	Base	осо	Total	FY 2019	FY 2020	FY 2021	FY 2022	Complete	Total
Procurement Quantity (Units in Each)	-	-	-	-	-	-	-	-	-	-	-	-
Gross/Weapon System Cost (\$ in Millions)	502.311	233.629	246.381	252.070	20.215	272.285	258.375	251.203	264.258	257.103	Continuing	Continuing
Less PY Advance Procurement (\$ in Millions)	-	-	-	-	-	-	-	-	-	-	-	-
Net Procurement (P-1) (\$ in Millions)	502.311	233.629	246.381	252.070	20.215	272.285	258.375	251.203	264.258	257.103	Continuing	Continuing
Plus CY Advance Procurement (\$ in Millions)	-	-	-	-	-	-	-	-	-	-	-	-
Total Obligation Authority (\$ in Millions)	502.311	233.629	246.381	252.070	20.215	272.285	258.375	251.203	264.258	257.103	Continuing	Continuing
(The following	Resource Sumi	mary rows are fo	r informational p	urposes only. Th	e corresponding	budget request	s are documente	d elsewhere.)				
Initial Spares (\$ in Millions)	-	4.360	2.088	1.942	-	1.942	2.095	-	-	-	-	10.485
Flyaway Unit Cost (\$ in Millions)	-	-	-	-	-	-	-	-	-	-	-	-
Gross/Weapon System Unit Cost (\$ in Millions)	-	-	-	-	-	-	-	-	-	-	-	-

Description:

This P-1 Line Item provides for the procurement and associated costs of specialized equipment in the areas of communications, weapons, soldier protection and survival systems, visual augmentation systems, lasers and sensors, radios, radio controlled-counter improvised explosive device (RC-CIED) jamming systems, and trainers, simulators and mission planning and rehearsal systems to meet Special Operations Forces (SOF)-unique requirements. The efforts within this P-1 Line Item improve SOF warfighting capabilities, by continuing the procurement of smaller, lighter, more efficient and more robust capabilities. Communications efforts will maintain a Command, Control, and Communications (C3) link between SOF Commanders and SOF Teams, and provide interoperability with all Services, various agencies of the U.S. Government, Air Traffic Control, commercial agencies and allied foreign forces. Small Arms and Weapons procures SOF weapons and associated equipment that have increased capabilities over the service-common small arms. Specialized protection and survival equipment improves survivability and load bearing equipment impacting the mobility of SOF while conducting varied missions. RC-CIED jamming force protection system will further enhance the bandwidth performance to defeat emerging radio frequency detonation threats during mobile and dismount operations. Visual Augmentation, lasers and sensor systems provides SOF day and night optic systems that have increased capabilities over the service-common visual augmentation systems. Tactical radios rapidly and seamlessly establish and maintain mobile and fixed Command and Control (C2) communications between operational elements and higher echelon headquarters, allowing SOF to operate with any force combination in multiple environments.

Exhibit P-40, Budget Line Item Justification: FY 2018 United States Special Operations Command

Date: May 2017

Appropriation / Budget Activity / Budget Sub Activity:

0300D: Procurement, Defense-Wide / BA 02: Special Operations Command / BSA

4: Other Procurement Programs

P-1 Line Item Number / Title:

0204WARSYS / WARRIOR SYSTEMS <\$5M

ID Code (A=Service Ready, B=Not Service Ready):

Program Elements for Code B Items: N/A

Other Related Program Elements: 1160431BB

Line Item MDAP/MAIS Code: N/A

	Exhibits Schedule				Prior Years	FY 2016	FY 2017	FY 2018 Base	FY 2018 OCO	FY 2018 Total
Exhibit Type	Title*	Subexhibits	ID CD	MDAP/ MAIS Code	Quantity / Total Cost (Each) / (\$ M)					
P-40a	WARRIOR SYSTEMS <\$5M				- / 502.311	- / 233.629	- / 246.381	- /252.070	- / 20.215	- / 272.285
P-40	Total Gross/Weapon System Cost				- / 502.311	- / 233.629	- / 246.381	- / 252.070	- / 20.215	- / 272.285

^{*}Title represents 1) the Number / Title for Items; 2) the Number / Title [DODIC] for Ammunition; and/or 3) the Number / Title (Modification Type) for Modifications. Title represents the P-40a Title when only the P-40a Summary/Total is shown.

Note: Totals in this Exhibit P-40 set may not be exact or sum exactly due to rounding.

Justification:

1. Special Communications (SPCOM) Enterprise. Program includes organization, practices, processes, services, networks, systems and subsystems that manage and provide clandestine exchange of information between elements (field-to-field, field-to-base and base-to-field). This budget item previously included Special Communications Enterprise (SCE), for FY16 and prior years.

FY 2018 PROGRAM JUSTIFICATION: Procures 22 field segment kits, enterprise segment services, and base-end segment capabilities.

2. SOF Deployable Node (SDN). Family of deployable, super high frequency, multi-band, Satellite Communications (SATCOM) systems providing the transport path for high-capacity, voice, data, Video Teleconferencing (VTC), and video at all levels of classification. It consists of SDN subprograms, transport for intelligence variants, technology insertions and capital equipment replacement, to include Full Motion Video (FMV) and Comms-On-the-Move. SDN-Heavy (SDN-H) is a deployable multi-channel/multi-band SATCOM terminal and associated switching equipment that provides wide-area connectivity through SOCOM Mobile SOF Strategic Entry Points (MSSEPs) and commercial teleports for SOF task forces. SDN-Medium (SDN-M) is a lightweight, multi-channel SATCOM system that provides Command, Control, Communications, and Computers for SOF mid-level tactical headquarters and operational elements. SDN-Light (SDN-L) is a rugged, portable SATCOM package that supports small SOF liaison teams and small operational elements. Wide-band SATCOM-On-the-Move consists of SDN afloat, ground mobile and airborne packages for SOF elements. MSSEP is a deployable SOF strategic entry point that augments the SOF Information Enterprise global architecture in support of regional requirements. The airborne Intelligence Surveillance Reconnaissance transport is communications architecture equipment that supports the delivery of near real-time sensor data to the strategic, operational and tactical edge users. This program received Overseas Contingency Operation (OCO) funding in FY2016.

FY 2018 PROGRAM JUSTIFICATION: Procures Capital Equipment Replacement Plan (CERP) of 7 SDN-H, 40 SDN-M, 209 SDN-L, FMV Evolutionary Technology Insertions (ETIs), 1 FMV, 3 SDN-Extension Packages, 39 Light Vx Variants, 4 SOFTACS KuSS Ingest Hub Sustainment, and Comms-On-the-Move ETIs and CERP.

FY 2018 OVERSEAS CONTINGENCY OPERATIONS (OCO) PROGRAM JUSTIFICATION: FMV Data Transport capability and four Comms-On-the-Move Kits.

3. SCAMPI (not an acronym). Telecommunications system that disseminates information between Headquarters USSOCOM, SOF deployed forces, component commands and major subordinate units, the Theater Special Operations Commands (TSOCs), and selected government agencies and activities directly associated with the special operations community. SCAMPI provides secure voice, data, and VTC, on various classification levels, to world-wide deployed and garrison SOF locations. SCAMPI also extends connectivity to global C, KU and X-Band satellite services to deployed SOF units. Provides rapid secure communications to SOF units, and enables access to other government agencies and SOF-specific information services.

FY 2018 PROGRAM JUSTIFICATION: Procures 11 node optimizations, 1 media port, CERP for 10 node optimizations/retrofits, and 2 tactical gateway SOF strategic entry points (SSEP).

- 4. Joint Tactical C4I Information Transceiver System (JTCITS). Provides portable video receive terminals for receipt of tactical FMV from Unmanned Aerial Systems.
- 5. Weapons. Provides the SOF operator with common caliber weapons that enable SOF to accurately engage enemy personnel and material in all SOF environments at ranges up to 1500 meters. The Weapons program is delineated into four sub-programs: Weapons-Rifles, Weapons-Sniper Rifles, Weapons-Machine Guns, and Weapons-Handguns. Weapons include common caliber pistols to engage at close range, modular assault rifles to engage out to 600 meters, Sniper Support Rifles to engage out to 800 meters, sniper rifles to engage out to 1500 meters, shoulder fired grenade launchers, vehicle and man-

Exhibit P-40, Budget Line Item Justification: FY 2018 United States Special Operations Command

Date: May 2017

Appropriation / Budget Activity / Budget Sub Activity:

0300D: Procurement, Defense-Wide / BA 02: Special Operations Command / BSA

4: Other Procurement Programs

0204WARSYS / WARRIOR SYSTEMS <\$5M

P-1 Line Item Number / Title:

ID Code (A=Service Ready, B=Not Service Ready):

Program Elements for Code B Items: N/A

Other Related Program Elements: 1160431BB

Line Item MDAP/MAIS Code: N/A

portable high velocity grenade launchers, machine guns to engage out to 1000 meters, multi-barreled mini-guns which can be mounted on boats, vehicles, aircraft, and ground mounted to engage out to 3,500 meters, and Weapon Accessories to be used on both service-common and SOF weapons, enabling the operator to tailor the configuration of the weapon to the assigned mission and operational environment, enhancing the overall effectiveness of the weapons, which enables mission accomplishment and operator survivability.

FY 2018 PROGRAM JUSTIFICATION: Procures 300 Rifle Upper Receiver Groups (URG), 75 MK 13 Sniper Rifles, 42 MK 15 Sniper Rifles, 35 MK 46 Machine Guns, 792 Glock 19 Handguns and weapons range equipment.

6. Tactical Combat Casualty Care (TCCC). Provides medical devices and equipment for treatment of casualties in support of forward deployed SOF. This program consists of the Operator Kit, Medic Kit, and Casualty Evacuation (CASEVAC) Set. The TCCC Program procures a variety of Food and Drug Administration-approved medical items include intraosseous (injection into the bone marrow) infusion devices; patient monitoring and assessment devices; emergency airway kits; and devices that support patient management, extraction, transportation, and casualty care. The TCCC program fields tactical medical and CASEVAC capabilities with the intention to transition capabilities developed under the National Military Forces Tactical Medical Program. Finally, this program provides significant ability to lessen battlefield losses by providing timely, critical lifesaving, and evacuation capabilities to forward-deployed SOF Operators.

FY 2018 PROGRAM JUSTIFICATION: Procures one CASEVAC set and production support.

7. Counter Radio Controlled-Improvised Explosive Device (RC-IED). Centralized program that provides a capability for US Special Operations Command to acquire RC-IED jamming systems. Various system designs provide soldier protection while operating in various environments, while vehicle mounted or dismounted. All of these systems are designed for easy update to protect against an evolving threat matrix. Procurement of the next generation low visibility RC-IED jamming force protection system will further enhance the bandwidth performance to defeat emerging radio frequency (RF) detonation threats during mobile and dismount operations. This program provides scalable RC-IED systems whose configuration and modularity address a mission critical capability gap to counter the proliferation of RF-initiated IEDs globally. This program received OCO funding in FY 2016.

FY 2018 PROGRAM JUSTIFICATION: Procures 100 force protection Counter RC-IED devices, new equipment training, ancillary equipment, and initial spares.

FY 2018 OCO PROGRAM JUSTIFICATION: Procures unique equipment and ancillaries to convert existing electronic countermeasure systems into Counter-Unmanned Aerial System applications.

8. Visual Augmentation Systems (VAS) - Optics. Provides the SOF operator with a lightweight, man-portable thermal imagers that detect, acquire, and to observe targets during day/night operations; equip the sniper with a lightweight, low signature, fire control and observation device that allows detection, acquire, and engage targets out to the weapon's maximum effective range under day/night conditions; the devices allow the sniper to utilize the weapon during day to night operations without re-zeroing. VAS optics enhances target acquisition and accuracy of all SOF weapons, resulting in increased mission accomplishment and operator survivability. This budget item incorporated the Improved Night/Day Observation/Fire Control Devices (INOD); Hand Held Imagers (HHI); VAS - Binocular/Monocular (VAS B/M); and VAS Weapons Accessories - Enhanced Combat Optical Sights (ECOS), Clip-on Night Vision Devices (CNVD), and weapon optics programs. This program received OCO funding in FY 2016 and a Congressional Add in FY 2016.

FY 2018 PROGRAM JUSTIFICATION: Procures 922 Binocular Night Vision Devices, 698 Clip on Thermal Imagers, 1,592 ECOS devices, 14 INOD Block IIIs, 129 Enhanced Fusion Goggles, and 18 HHI-Pocket Devices.

FY 2018 OCO PROGRAM JUSTIFICATION: Procures 11 Night Vision Goggles and 8 ECOS devices as Combatant Craft Assault (CCA) Government Furnished Equipment (GFE) destroyed in a 11-meter Rigid Hull Inflatable Boat battle loss.

9. VAS - Lasers. Provides markers, lasers (handheld, body or helmet worn), infrared sights, and small target location devices. Provides laser target designators with range finding capability. The marker and location devices allow operators to conduct close air support and air interdiction missions through the terminal guidance of laser-guided munitions and provide precise location of targets. The marking devices reduce collateral damage and increase precise target engagements with fighter aircraft and attack helicopters. Thermal devices provide a night vision capability and verify that the energy from the device is on the target. This system is specifically gated and turned to view the invisible laser spot of the marker for use in designating laser guided bombs to targets. The Small Target Location Device (STLD) provides precise

Exhibit P-40, Budget Line Item Justification: FY 2018 United States Special Operations Command

Date: May 2017

Appropriation / Budget Activity / Budget Sub Activity:

0300D: Procurement. Defense-Wide / BA 02: Special Operations Command / BSA

4: Other Procurement Programs

0204WARSYS / WARRIOR SYSTEMS <\$5M

P-1 Line Item Number / Title:

ID Code (A=Service Ready, B=Not Service Ready):

Program Elements for Code B Items: N/A

Other Related Program Elements: 1160431BB

Line Item MDAP/MAIS Code: N/A

location of devices via lasers and celestial/terrestrial or alternative positional subsystems. Thermal beacon enables assets equipped with thermal sensors to identify the location of forces in order to prevent friendly fire or fratricide events. This budget item incorporated the VAS Weapons Accessories - Advanced Target Pointer Illuminator Aiming Laser (ATPIAL), Visible Bright Lights (VBL), and Laser Aiming Markers (LAM) programs.

FY 2018 PROGRAM JUSTIFICATION: Procures 4.530 ATPIALS, 35 LAM, and 22 STLDs.

FY 2018 OCO PROGRAM JUSTIFICATION: Procures 10 ATPIALS as CCA GFE destroyed in a 11-meter Rigid Hull Inflatable Boat battle loss.

10. SOF Tactical Communications (STC). Provides the next generation SOF communication system and replaces most of the currently fielded SOF suite of radios. The capability will consist of four basic form factors: 1) Man-pack device will be a multi-band device capable of being carried by an individual or being mounted on various SOF platforms; 2) Fixed configuration will be a multi-band and/or High-Frequency (HF) device designed for implementation into air/ground/sea platforms or base stations; 3) HF device in a man-pack configuration will be capable of being mounted on various SOF platforms; 4) Handheld device will include both an urban and maritime variant. This system will introduce additional capabilities to SOF to improve current situational awareness capabilities and performance on SOF platforms. Capabilities will include: real time, hostile and friendly force information; Line of Sight (LOS) and Beyond LOS communications; and access to situational awareness in the form of intelligence inputs, broadcasts, and networks. This system will be a key component of an integrated network providing information connectivity among SOF, the Services, other government agencies, and potentially indigenous and surrogate forces.

FY 2018 PROGRAM JUSTIFICATION: FY18 increase of procurement funding supports DOD mandated cryptography and Global Positioning System (GPS) modernization directives through replacement of all legacy inventory with Next Generation tactical radio systems. Procures 305 Handheld Link-16 radios, CERP of 2,474 handheld radios, 1,203 man-pack radios and 254 high-frequency radios.

FY 2018 OCO PROGRAM JUSTIFICATION: Procures 15 Handheld and 4 Manpack radios as CCA GFE destroyed in a 11-meter Rigid Hull Inflatable Boat battle loss.

11. Radio Integration System (RIS), RIS provides the command, control, and communications (C3) linkage between deployed SOF bases and LNO teams to SOF, SOF headquarters, and SOF support elements. RIS is an evolutionary acquisition program to procure the most current tactical C3 communications ystem for deployed and forward-based SOF and is fully modular and scalable and consists of subsystems that allow users to tailor system capabilities, size, and features dependent on a particular mission. RIS interfaces, enhances, and combines multiple single channel radios into one integrated C3 suite to exchange secure/non-secure voice, secure data, and remote communications with other communications platforms in support of the SOF mission. Currently fielded systems consist of a full-scaled deployable transit case variant, a deployable downsized transit case variant, and a fixed base station variant. New RIS variants include; the Multi-Band Radio Transit Case, HF Transit Case, and Mobile Base Station, and provide operators with increased capability, greater scalability, and a reduction in the size, weight, and power of previously fielded versions. These variants integrate existing and future radios to enable the SOF operational commander to exercise reliable, effective, and efficient C3 functions regardless of area of operation. Starting in FY17 the program will begin procuring new variants systems.

FY 2018 PROGRAM JUSTIFICATION: Procures eight Multi-Band Radio Transit Cases: two HF Transit Cases: and two Mobile Base Station variants.

12. Blue Force Tracking (BFT). Family of devices used to remotely track and monitor Blue forces. The capability enhances C2, threat warning, force protection, situational awareness, combat search and rescue, counter-fratricide, and battlefield visualization. This capability is unique to SOF because it requires the devices to be lightweight, portable, secure and a Low Probability of Intercept/Low Probability of Detection. SOF systems include the miniature transmitter and the handheld device that provides automated transmission of position location information and brevity codes supporting both ground and air assets. This information is collected by national assets, relayed to select command units, and displayed on the receiving unit's common operational picture.

FY 2018 PROGRAM JUSTIFICATION: Procures 420 BFT devices.

FY 2018 OCO PROGRAM JUSTIFICATION: Procures 3 BFT devices as CCA GFE destroyed in a 11-meter Rigid Hull Inflatable Boat battle loss.

Volume 1 - 164

Date: May 2017 Exhibit P-40a, Budget Item Justification For Aggregated Items: FY 2018 United States Special Operations Command

Appropriation / Budget Activity / Budget Sub Activity: 0300D / 02 / 4

P-1 Line Item Number / Title:

Aggregated Items Title: WARRIOR SYSTEMS <\$5M 0204WARSYS / WARRIOR SYSTEMS <\$5M

0300D / 02 / 4							0	204WA	RSYS/V	VARRIO	R SYS	TEMS <	55M		W	/ARRIO	RSYST	EMS <\$5	δM	
			Р	rior Years	3		FY 2016			FY 2017		FY	′ 2018 Ba	se	FY	/ 2018 OC	0	FY	2018 Tot	al
Item Number / Title [DODIC]	ID CD	MDAP/ MAIS Code	Unit Cost	Qty (Each)	Total Cost (\$ M)	Unit Cost	Qty (Each)	Total Cost (\$ M)	Unit Cost	Qty (Each)	Total Cost (\$ M)	Unit Cost	Qty (Each)	Total Cost (\$ M)	Unit Cost	Qty (Each)	Total Cost (\$ M)	Unit Cost	Qty (Each)	Total Cost (\$ M)
1. Special Communicatio	ns (S	PCOM)	Enterprise	'			,													
1 / SPCOM Field Segment Kits			0.167	14	2.338	0.163	14	2.275	0.153	13	1.994	0.160	22	3.524	-	-	-	0.160	22	3.52
2 / SPCOM Enterprise Segment Services			-	-	0.362	-	-	0.413	-	-	0.483	-	-	0.540	-	-	-	-	-	0.54
3 / SPCOM Base-End Segment Capabilities			-	-	0.519	-	-	0.361	-	-	0.415	-	-	0.477	-	-	-	-	-	0.47
Subtotal: 1. Special Com (SPCOM) Enterprise	munio	cations	-	-	3.219	-	-	3.049	-	-	2.892	-	-	4.541	-	-	-	-	-	4.54
2. SOF Deployable Node	(SDN)	<u>'</u>															<u>'</u>		
1 / SDN Heavy Hardware - Capital Equipment Replacement Program (CERP)			1.808	11	19.886	1.697	7	11.877	1.077	6	6.462	0.991	7	6.940	-	-	-	0.991	7	6.94
2 / SDN Medium Hardware (CERP)			0.592	52	30.766	0.458	33	15.112	0.390	43	16.765	0.405	40	16.212	-	-	-	0.405	40	16.21
3 / SDN Light Hardware			0.172	203	34.966	0.153	75	11.461	-	-	-	-	-	-	-	-	-	-	-	-
4 / SDN Light Hardware (CERP)			0.177	172	30.479	0.170	100	17.023	0.138	200	27.502	0.142	209	29.615	-	-	-	0.142	209	29.61
5 / Full Motion Video - Evolutionary Technology Insertion (ETI) (CERP)			-	-	3.808	-	-	-	-	-	1.773	-	-	0.945	-	-	-	-		0.94
6 / Full Motion Video (CERP)			-	-	-	-	-	-	-	-	-	0.780	1	0.780	-	-	-	0.780	1	0.78
7 / Full Motion Video Data Transport Overseas Contingency Operations (OCO)			-	-	-	-	-	-	-	-	-	-	-	-	-	-	10.500	-	-	10.50
8 / Comms-On-the- Move ETI			-	-	6.485	-	-	-	-	-	1.820	-	-	1.022	-	-	-	-	-	1.02
9 / Comms-On-the- Move ETI (CERP)			-	-	-	-	-	-	-	-	3.640	-	-	1.296	-	-	-	-	-	1.29
10 / Comms-On-the- Move Kits (OCO)			-	-	-	-	-	-	-	-	-	-	-	-	1.820	4	7.280	1.820	4	7.28
11 / Extension Package (CERP)			0.385	6	2.310	0.408	3	1.224	0.388	3	1.163	0.353	3	1.058	-	-	-	0.353	3	1.05
12 / Mobile SOF Strategic Entry Point			9.488	1	9.488	-	-	-	-	-	-	-	-	-	-	-	-	-	-	-
13 / Joint Task Force (OCO)			-	-	-	3.100	2	6.200	-	-	-	-	-	-	-	-	-	-	-	-
14 / 3G/4G Wireless Capability			-	-	2.933	-	-	-	-	-	-	-	-	-	-	-	-	-	-	-

LI 0204WARSYS - WARRIOR SYSTEMS <\$5M United States Special Operations Command

UNCLASSIFIED Page 5 of 10

P-1 Line #70

Volume 1 - 165

Exhibit P-40a, Budget Item Justification For Aggregated Items: FY 2018 United States Special Operations Command Date: May 2017

Appropriation / Budget Activity / Budget Sub Activity:

0300D / 02 / 4

P-1 Line Item Number / Title:

0204WARSYS / WARRIOR SYSTEMS <\$5M

WARRIOR SYSTEMS <\$5M

000007 0274								20-111	10107			LIVIO	IVI			7111101	,			
			F	Prior Years	3		FY 2016			FY 2017		F۱	/ 2018 Bas	se	FY	/ 2018 OC	0	FY	' 2018 Tot	al
Item Number / Title [DODIC]	ID CD	MDAP/ MAIS Code	Unit Cost	Qty (Each)	Total Cost (\$ M)	Unit Cost	Qty (Each)	Total Cost (\$ M)	Unit Cost	Qty (Each)	Total Cost (\$ M)	Unit Cost	Qty (Each)	Total Cost (\$ M)	Unit Cost	Qty (Each)	Total Cost (\$ M)	Unit Cost	Qty (Each)	Total Cost (\$ M)
15 / Light Vx Variant (CERP)			-	-	-	0.090	5	0.450	0.093	30	2.790	0.097	39	3.802	-	-	-	0.097	39	3.802
16 / SOFTACS KuSS Ingest Hub Sustainment (CERP)			1.680	3	5.041	-	-	-	1.891	4	7.564	1.814	4	7.256	-	-	-	1.814	4	7.256
17 / SOFTACS KuSS Ingest Hub Sustainment (OCO)			2.779	2	5.557	3.200	1	3.200	-	-	-	-	-	-	-	-	-	-	-	-
18 / Predator Receive Terminal (PRT)			1.906	4	7.624	2.021	3	6.062	-	-	-	-	-	-	-	-	-	-	-	-
19 / PRT (CERP)			-	-	-	-	-	-	2.673	3	8.018	-	-	-	-	-	-	-	-	-
20 / Prior Year Funding			-	-	48.027	-	-	-	-	-	-	-	-	-	-	-	-	-	-	-
Subtotal: 2. SOF Deploya (SDN)	ble N	lode	-	-	207.370	-	-	72.609	-	-	77.497	-	-	68.926	-	-	17.780	-	-	86.706
3. SCAMPI																				
1 / Node Optimization			-	-	-	0.860	10	8.596	0.829	10	8.291	0.880	11	9.679	-	-	-	0.880	11	9.679
2 / Media Ports (MPs)			0.553	1	0.553	0.610	1	0.610	0.624	1	0.624	0.631	1	0.631	-	-	-	0.631	1	0.631
3 / Node Optimization/ Retrofits - CERP			0.807	20	16.145	0.730	10	7.300	0.734	10	7.338	0.737	10	7.371	-	-	-	0.737	10	7.371
4 / Tactical Gateways (New/Upgrades) - SOCOM Strategic Entry Points - CERP			2.242	4	8.966	2.177	2	4.354	2.789	3	8.367	2.726	2	5.453	-	-	-	2.726	2	5.453
5 / Prior Year Funding			-	-	2.313	-	-	-	-	-	-	-	-	-	-	-	-	-	-	-
Subtotal: 3. SCAMPI			-	-	27.983	-	-	20.860	-	-	24.620	-	-	23.134	-	-	-	-	-	23.134
4. Joint Tactical C4I Trans	ceive	er Syste	m	,		'			'								'	'		
1 / Display Device			0.025	188	4.689	0.027	322	8.647	-	-	-	-	-	-	-	-	-	-	-	-
Subtotal: 4. Joint Tactical Transceiver System	C4I		-	-	4.689	-	-	8.647	-	-	-	-	-	-	-	-	-	-	-	-
5. Weapons																				
1 / Weapons-Rifles- Upper Receiver Group (URG)			0.005	3	0.015	0.006	179	1.073	0.006	426	2.676	0.006	300	1.714	-	-	-	0.006	300	1.714
2 / Weapons-Sniper Rifles-MK 13			-	-	-	-	-	-	0.007	944	6.607	0.008	75	0.600	-	-	-	0.008	75	0.600
3 / Weapons-Sniper Rifles-MK 15			-	-	-	0.008	224	1.789	0.008	357	2.858	0.008	42	0.336	-	-	-	0.008	42	0.336
4 / Weapons-Machine Guns-MK 46			-	-	-	0.120	2	0.240	0.016	110	1.767	0.115	35	4.009	-	-	-	0.115	35	4.009
5 / Weapons- Handguns-Glock 19			-	-	-	0.001	4,391	4.391	0.001	290	0.290	0.001	792	0.792	-	-	-	0.001	792	0.792
6 / Weapons-Range Equipment			-	-	-	-	-	-	-	-	-		-	1.515	-	-	-	-		1.515

Exhibit P-40a, Budget Item Justification For Aggregated Items: FY 2018 United States Special Operations Command

Appropriation / Budget Activity / Budget Sub Activity:

0300D / 02 / 4

P-1 Line Item Number / Title:
0204WARSYS / WARRIOR SYSTEMS <\$5M

WARRIOR SYSTEMS <\$5M

0300070274							U	204VVA	RSYS/	VARRIC	JK 515	I EIVIO <	IVIC¢		VV	ARRIU	K 5 Y 5 I	EIVIS <\$5	DIVI	
			P	rior Years	;		FY 2016			FY 2017		FY	/ 2018 Bas	se	FY	2018 OC	0	FY	2018 Tot	tal
Item Number / Title [DODIC]	ID CD	MDAP/ MAIS Code	Unit Cost	Qty (Each)	Total Cost (\$ M)	Unit Cost	Qty (Each)	Total Cost (\$ M)	Unit Cost	Qty (Each)	Total Cost (\$ M)	Unit Cost	Qty (Each)	Total Cost (\$ M)	Unit Cost	Qty (Each)	Total Cost (\$ M)	Unit Cost	Qty (Each)	Total Cost (\$ M)
7 / Weapons Prior Year Funding			-	-	17.455	-	-	-	-	-	-	-	-	-	-	-	-	-	-	-
Subtotal: 5. Weapons			-	-	17.470	-	-	7.493	-	-	14.198	-	-	8.966	-	-	-	-	-	8.966
6. Tactical Combat Casua	Ity C	are (TCC	CC)	,												,				
1 / Sets			0.169	42	7.098	0.186	5	0.932	0.176	30	5.280	0.192	1	0.192	-	-	-	0.192	1	0.192
2 / Production Support			-	-	0.217	-	-	0.025	-	-	0.129	-	-	0.060	-	-	-	-	-	0.060
3 / Prior Years Funding			0.130	122	15.872	-	-	-	-	-	-	-	-	-	-	-	-	-	-	-
Subtotal: 6. Tactical Com Casualty Care (TCCC)	bat		-	-	23.107	-	-	0.957	-	-	5.409	-	-	0.252	-	-	-	-	-	0.252
7. Radio Controlled Coun	ter In	nprovise	ed Explosive	Device (RC-C	IED)															
1 / Devices			0.243	81	19.721	0.293	50	14.633	0.248	100	24.800	0.250	100	25.039	-	-	-	0.250	100	25.039
2 / Devices (OCO)			-	-	-	0.247	50	12.350	-	-	-	-	-	-	-	-	-	-	-	-
3 / New Equipment Training			-	-	-	-	-	0.050	-	-	-		-	0.105	-	-	-	-	-	0.105
4 / New Equipment Training (OCO)			-	-	-	-	-	0.150	-	-	-	-	-	-	-	-	-	-	-	-
5 / Ancillary Equipment			-	-	-	-	-	1.000	-	-	3.300	-	-	1.031	-	-	1.911	-	-	2.942
6 / Ancillary Equipment (OCO)			-	-	-	-	-	1.000	-	-	-	-	-	-	-	-	-	-	-	-
7 / Initial Spares			-	-	-	-	-	2.860	-	-	2.088	-	-	1.953	-	-	-	-	-	1.953
8 / Initial Spares (OCO)			-	-	-	-	-	1.500	-	-	-	-	-	-	-	-	-	-	-	-
9 / Prior Years Funding			-	-	0.937	-	-	-	-	-	-	-	-	-	-	-	-	-	-	-
Subtotal: 7. Radio Contro Counter Improvised Explo Device (RC-CIED)		!	-	-	20.658	-	-	33.543	-	-	30.188	-	-	28.128	-	-	1.911	-	-	30.03
8. Visual Augmentation S	yster	ns (VAS) - Optics	,			·			,						,				
A.1 / VAS Binocular/ Monocular Goggles (VAS-BM) - Binocular Night Vision Devices (BNVD) (AN/PVS-31)			0.008	5,521	44.170	0.008	2,272	18.172	0.008	1,473	11.785	-	-	-	-	-	-	-	-	-
A.2 / VAS-BM - Clip On Thermal Imagers (AN/PAS-29)			0.006	343	2.058	0.006	117	0.700	0.006	1,358	8.148	-	-	-	-	-	-	-	-	-
B.1 / VAS Weapons Accessories (VASWA) - ECOS-Optimized			0.002	1,236	2.663	0.001	4,809	4.809	0.003	81	0.244	-	-	-	-	-	-	-	-	-
B.2 / VASWA - Weapons Optics - Congressional Add			-	-	-	0.007	657	4.600	-	-	-	-	-	-	-	-	-	-	-	-

Exhibit P-40a, Budget Item Justification For Aggregated Items: FY 2018 United States Special Operations Command

Appropriation / Budget Activity / Budget Sub Activity:

P-1 Line Item Number / Title:

Aggregated Items Title:

WARRIOR SYSTEMS <\$5M 0300D / 02 / 4 0204WARSYS / WARRIOR SYSTEMS <\$5M **Prior Years** FY 2016 FY 2017 **FY 2018 Base FY 2018 OCO** FY 2018 Total MDAP/ Total Total Total Total Total Total Item Number / ID MAIS **Unit Cost Unit Cost** Qty Cost **Unit Cost** Qty Cost **Unit Cost** Qty Cost **Unit Cost** Qty Cost Qty Cost **Unit Cost** Qty Cost Title [DODIC] CD Code (\$ M) (Each) (\$ M) C.1 / Improved Night/ Day Fire Control/ 0.058 278 16.074 0.056 124 6.903 0.053 22 1.172 Observation Device (INOD)-Block III D.1 / Hand Held Imagers (HHI) - Mini 0.063 6 0.377 0.063 89 5.601 Long-Range (MLR) D.2 / HHI Pocket 0.015 0.017 18 0.299 E.1 / Optics - BNVD 0.008 922 7.372 0.008 922 7.372 (AN/PVS-31) E.2 / Optics - Night Vision Goggles (AN/ PVS-31A) Combat 0.008 0.092 0.008 0.092 11 11 Craft Assult (CCA) GFE - (OCO) E.3 / Optics - COTI 0.006 698 4.189 0.006 698 4.189 (AN/PAS-29) E.4 / Optics - ECOS 0.004 1.592 6.369 0.004 1,592 6.369 E.5 / Optics - ECOS 0.001 0.010 8 0.010 0.001 CCA GFE - (OCO) E.6 / Optics - INOD-0.065 14 0.913 0.065 0.913 14 Block III E.7 / Enhanced 0.006 129 0.774 0.006 129 0.774 Fusion Goggles E.8 / Optics - HHI 0.017 18 0.304 0.017 18 0.304 Pocket E.9 / Optics - HHI 0.000 MLR F.1 / VAS - Optics 0.008 3,856 30.582 Prior Years Subtotal: 8. Visual Augmentation 95.619 40.785 21.648 19.921 0.102 20.023 Systems (VAS) - Optics 9. Visual Augmentation Systems (VAS)-Lasers A.1 / VASWA -Advanced Target 0.002 1.488 3.133 0.002 4.715 9.543 Precision Infrared Aiming Laser Systems (ATPIAL) B.1 / Laser Acquisition Markers (LAM) 0.044 29 63 2.792 0.048 162 7.779 0.051 1.493 Infrared Sights B.2 / LAM - Handheld 0.027 281 7.566 0.027 79 2.152 0.028 15 0.413 Laser Marker (HLM) B.3 / LAM - Small 21 2.332 0.112 0.448 Target Location 0.111 Device

Exhibit P-40a, Budget Item Justification For Aggregated Items: FY 2018 United States Special Operations Command Date: May 2017

Appropriation / Budget Activity / Budget Sub Activity:

0300D / 02 / 4

P-1 Line Item Number / Title:

0204WARSYS / WARRIOR SYSTEMS <\$5M

WARRIOR SYSTEMS <\$5M

0300070274								ZU-777/	131311	VALUA	/1 010	LIVIO V	JOIVI			ANNIOR	(0101	LIVIO YUC		
			F	rior Years	5		FY 2016			FY 2017		FY	′ 2018 Bas	se	FY	2018 OC	0	FY	2018 Tot	al
Item Number / Title [DODIC]	ID CD	MDAP/ MAIS Code	Unit Cost	Qty (Each)	Total Cost (\$ M)															
C.1 / Lasers - ATPIAL			-	-	-	-	-	-	-	-	-	0.002	4,530	9.059	-	-	-	0.002	4,530	9.05
C.2 / Lasers - ATPIAL CCA GFE - (OCO)			-	-	-	-	-	-	-	-	-	-	-	-	0.004	10	0.035	0.004	10	0.03
C.3 / Laser Aiming Markers			-	-	-	-	-	-	-	-	-	0.052	35	1.804	-	-	-	0.052	35	1.80
C.4 / Lasers - Small Target Location Device			-	-	-	-	-	-	-	-	-	0.108	22	2.382	-	-	-	0.108	22	2.38
D.1 / VAS - Lasers Prior Years			-	-	6.401	-	-	-	-	-	-	-	-	-	-	-	-	-	-	-
Subtotal: 9. Visual Augme Systems (VAS)-Lasers	entati	ion	-	-	19.892	-	-	12.263	-	-	11.897	-	-	13.245	-	-	0.035	-	-	13.28
10. SOF Tactical Commun	icati	ons (ST	C)																	
1 / Hardware - Handheld			0.016	118	1.901	0.016	157	2.511	0.016	8	0.125	-	-	-	-	-	-	-	-	-
2 / Hardware - Handheld Link-16			-	-	-	-	-	-	-	-	-	0.030	305	9.200	-	-	-	0.030	305	9.200
3 / Hardware - Handheld CERP			0.016	2,115	33.840	0.016	573	9.168	0.016	1,744	27.910	0.011	2,474	28.108	-	-	-	0.011	2,474	28.10
4 / Hardware - Handheld CCA GFE - (OCO)			0.016	62	0.991	-	-	-	-	-	-	-	-	-	0.016	15	0.240	0.016	15	0.24
5 / Hardware - Manpack CERP			0.036	645	23.388	0.039	234	9.241	0.039	476	18.482	0.032	1,203	39.064	-	-	-	0.032	1,203	39.06
6 / Hardware - Manpack CCA GFE - (OCO)			0.043	7	0.300	-	-	-	-	-	-	-	-	-	0.037	4	0.147	0.037	4	0.14
7 / Hardware - Manpack Fixed Mount			0.048	13	0.620	-	-	-	-	-	-	-	-	-	-	-	-	-	-	-
8 / Hardware - High Frequency CERP			0.012	321	3.857	0.014	338	4.736	0.015	200	3.011	0.013	254	3.182	-	-	-	0.013	254	3.182
Subtotal: 10. SOF Tactica Communications (STC)	ī		-	-	64.897	-	-	25.656	-	-	49.528	-	-	79.554	-	-	0.387	-	-	79.94
11. Radio Integration Syst	em (RIS)		<u>'</u>					'									'		
1 / Hardware Systems			0.791	9	7.118	-	-	-	-	-	-	-	-	-	-	-	-	-	-	-
2 / RIS CERP			0.488	1	0.488	0.886	4	3.542	-	-	-	-	-	-	-	-	-	-	-	-
3 / RIS Lite			0.414	7	2.900	-	-	-	-	-	-	-	-	-	-	-	-	-	-	-
4 / RIS Lite CERP			0.428	3	1.284	0.410	2	0.820	-	-	-	-	-	-	-	-	-	-	-	-
5 / Multi-Band Radio Transit Case			-	-	-	-	-	-	0.183	20	3.660	0.182	8	1.456	-	-	-	0.182	8	1.45
6 / High Frequency Transit Case			-	-	-	-	-	-	0.118	8	0.944	0.116	2	0.232	-	-	-	0.116	2	0.23
7 / Mobile Base Station			-	-	-	-	-	-	0.181	3	0.543	0.180	2	0.360	-	-	-	0.180	2	0.36

Exhibit P-40a, Budget Item Justification For Aggregated Items: FY 2018 United States Special Operations Command Date: May 2017											
	Appropriation / Budget Activity / Budget Sub Activity: P-1 Line Item Number / Title: Aggregated Items Title:										
0300D / 02 / 4 0204WARSYS / WARRIOR SYSTEMS <\$5M WARRIOR SYSTEMS <\$5M											

0000007 027 1	00870271								ozo iwi wata i o i wata da i wa								WY W W W W O T O T E W O T O O W				
			P	rior Years	S	FY 2016			FY 2017			FY	′ 2018 Bas	se	F	2018 OC	O	F۱	/ 2018 Tot	tal	
Item Number / Title [DODIC]	ID CD	MDAP/ MAIS Code	Unit Cost	Qty (Each)	Total Cost (\$ M)	Unit Cost	Qty (Each)	Total Cost (\$ M)	Unit Cost	Qty (Each)	Total Cost (\$ M)	Unit Cost	Qty (Each)	Total Cost (\$ M)	Unit Cost	Qty (Each)	Total Cost (\$ M)	Unit Cost	Qty (Each)	Total Cost (\$ M)	
Subtotal: 11. Radio Integr System (RIS)	ration	ì	-	-	11.790	-	-	4.362	-	-	5.152	-	-	2.042	-	-	-	-	-	2.042	
12. Blue Force Tracking (BFT)	Devices	•																		
1 / BFT Devices			0.008	702	5.617	0.008	426	3.405	0.008	419	3.352	0.008	420	3.361	-	-	-	0.008	420	3.361	
Subtotal: 12. Blue Force (BFT) Devices	Track	ing	-	-	5.617	-	-	3.405	-	-	3.352	-	-	3.361	-	-	-	-	-	3.361	
Total			-	-	502.311	-	-	233.629	-	-	246.381	-	-	252.070	-	-	20.215	-	-	272.285	

Note: Subtotals or Totals in this Exhibit P-40a may not be exact or sum exactly, due to rounding.

Exhibit P-40, Budget Line Item Justification: FY 2018 United States Special Operations Command

Date: May 2017

Appropriation / Budget Activity / Budget Sub Activity:

P-1 Line Item Number / Title:

0300D: Procurement, Defense-Wide / BA 02: Special Operations Command / BSA

0206CMR / COMBAT MISSION REQUIREMENTS

4: Other Procurement Programs

ID Code (A=Service Ready). B=Not Service Ready):

Program Elements for Code B Items: N/A

Other Related Program Elements: N/A

Line Item MDAP/MAIS Code: 0000

	Prior			FY 2018	FY 2018	FY 2018					То	
Resource Summary	Years	FY 2016	FY 2017	Base	oco	Total	FY 2019	FY 2020	FY 2021	FY 2022	Complete	Total
Procurement Quantity (Units in Each)	-	-	-	-	-	-	-	-	-	-	-	-
Gross/Weapon System Cost (\$ in Millions)	429.667	23.612	59.566	19.570	-	19.570	19.577	19.969	20.369	20.776	Continuing	Continuing
Less PY Advance Procurement (\$ in Millions)	-	-	-	-	-	-	-	-	-	-	-	-
Net Procurement (P-1) (\$ in Millions)	429.667	23.612	59.566	19.570	-	19.570	19.577	19.969	20.369	20.776	Continuing	Continuing
Plus CY Advance Procurement (\$ in Millions)	-	-	-	-	-	-	-	-	-	-	-	-
Total Obligation Authority (\$ in Millions)	429.667	23.612	59.566	19.570	-	19.570	19.577	19.969	20.369	20.776	Continuing	Continuing
(The following	Resource Sumi	mary rows are fo	r informational p	urposes only. Th	e corresponding	budget request	s are documente	d elsewhere.)				1
Initial Spares (\$ in Millions)	-	-	-	-	-	-	-	-	-	-	-	-
Flyaway Unit Cost (\$ in Millions)	-	-	-	-	-	-	-	-	-	-	-	-
Gross/Weapon System Unit Cost (\$ in Millions)	-	-	-	-	-	-	-	-	-	-	-	-

Description:

The Combat Mission Requirements line item procures emergent critical equipment shortfalls that must be rapidly fielded to Special Operations Forces operators in the field to conduct combat missions. These equipment shortfalls are identified by Geographical Combatant Commanders (GCCs) and validated and approved by United States Special Operations Command (USSOCOM) as a Combat Mission Needs Statement (CMNS). Each requirement is vetted through a rigorous USSOCOM process and must meet the following criteria: provide force protection to troops or ensure mission success. Equipment purchased under the CMNS umbrella include, but are not limited to, radios, intelligence equipment, unmanned aerial vehicles, blast and ballistic protected tactical vehicles, ammunition, weapons, aircraft defensive systems, night vision devices, and aircraft precision strike systems. USSOCOM submits a quarterly report to Congress that describes the CMNS approved that quarter.

Justification:

FY 2018 PROGRAM JUSTIFICATION: Procure various equipment to rectify emergent critical equipment shortfalls identified by GCCs, and submitted and approved through the CMNS process or directed by Commander, USSOCOM.



Exhibit P-40, Budget Line Item Justification: FY 2018 United States Special Operations Command

Date: May 2017

Appropriation / Budget Activity / Budget Sub Activity:

P-1 Line Item Number / Title:

0300D: Procurement, Defense-Wide / BA 02: Special Operations Command / BSA

0607GVSA / GLOBAL VIDEO SURVEILLANCE ACTIVITIES

4: Other Procurement Programs

ID Code (A=Service Ready, B=Not Service Ready):

Program Elements for Code B Items: N/A

Other Related Program Elements: N/A

Line Item MDAP/MAIS Code: N/A

	Prior			FY 2018	FY 2018	FY 2018					То	
Resource Summary	Years	FY 2016	FY 2017	Base	oco	Total	FY 2019	FY 2020	FY 2021	FY 2022	Complete	Total
Procurement Quantity (Units in Each)	-	-	-	-	-	-	-	-	-	-	-	-
Gross/Weapon System Cost (\$ in Millions)	60.665	3.964	3.437	3.589	-	3.589	6.336	5.861	5.976	6.096	Continuing	Continuing
Less PY Advance Procurement (\$ in Millions)	-	-	-	-	-	-	-	-	-	-	-	-
Net Procurement (P-1) (\$ in Millions)	60.665	3.964	3.437	3.589	-	3.589	6.336	5.861	5.976	6.096	Continuing	Continuing
Plus CY Advance Procurement (\$ in Millions)	-	-	-	-	-	-	-	-	-	-	-	-
Total Obligation Authority (\$ in Millions)	60.665	3.964	3.437	3.589	-	3.589	6.336	5.861	5.976	6.096	Continuing	Continuing
(The following	Resource Sumi	mary rows are fo	or informational p	urposes only. Th	e corresponding	g budget request	s are documente	ed elsewhere.)				•
Initial Spares (\$ in Millions)	-	-	-	-	-	-	-	-	-	-	-	-
Flyaway Unit Cost (\$ in Millions)	-	-	-	-	-	-	-	-	-	-	-	-
Gross/Weapon System Unit Cost (\$ in Millions)	-	-	-	-	-	-	-	-	-	-	-	-

Description:

This P-1 line item is part of the Military Intelligence Program. Details provided under separate cover.

Justification:

Details provided under separate cover.



Exhibit P-40, Budget Line Item Justification: FY 2018 United States Special Operations Command

Date: May 2017

Appropriation / Budget Activity / Budget Sub Activity:

P-1 Line Item Number / Title:

0300D: Procurement, Defense-Wide / BA 02: Special Operations Command / BSA

06070EI / OPERATIONAL ENHANCEMENTS INTELLIGENCE

4: Other Procurement Programs

ID Code (A=Service Ready, B=Not Service Ready):

Program Elements for Code B Items: N/A

Other Related Program Elements: N/A

Line Item MDAP/MAIS Code: N/A

	Prior			FY 2018	FY 2018	FY 2018					То	
Resource Summary	Years	FY 2016	FY 2017	Base	oco	Total	FY 2019	FY 2020	FY 2021	FY 2022	Complete	Total
Procurement Quantity (Units in Each)	-	-	-	-	-	-	-	-	-	-	-	-
Gross/Weapon System Cost (\$ in Millions)	287.354	19.209	17.299	17.953	7.134	25.087	18.670	17.311	17.141	17.485	Continuing	Continuing
Less PY Advance Procurement (\$ in Millions)	-	-	-	-	-	-	-	-	-	-	-	-
Net Procurement (P-1) (\$ in Millions)	287.354	19.209	17.299	17.953	7.134	25.087	18.670	17.311	17.141	17.485	Continuing	Continuing
Plus CY Advance Procurement (\$ in Millions)	-	-	-	-	-	-	-	-	-	-	-	-
Total Obligation Authority (\$ in Millions)	287.354	19.209	17.299	17.953	7.134	25.087	18.670	17.311	17.141	17.485	Continuing	Continuing
(The following	Resource Sum	mary rows are fo	or informational p	urposes only. Th	e corresponding	budget request	s are documente	d elsewhere.)			ĺ	
Initial Spares (\$ in Millions)	-	-	-	-	-	-	-	-	-	-	-	-
Flyaway Unit Cost (\$ in Millions)	-	-	-	-	-	-	-	-	-	-	-	-
Gross/Weapon System Unit Cost (\$ in Millions)	-	-	-	-	-	-	-	-	-	-	-	-

Description:

This P-1 line item is part of the Military Intelligence Program. This program is reported in accordance with Title 10, United States Code, Section 119(a)(1) in the Special Access Program Annual Report to Congress.

Justification:

This program is reported in accordance with Title 10, United States Code, Section 119(a)(1) in the Special Access Program Annual Report to Congress.



Exhibit P-40, Budget Line Item Justification: FY 2018 United States Special Operations Command

P-1 Line Item Number / Title:

0300D: Procurement, Defense-Wide / BA 02: Special Operations Command / BSA

Appropriation / Budget Activity / Budget Sub Activity:

2000DRUGID / DRUG INTERDICTION

4: Other Procurement Programs

ID Code (A=Service Ready, B=Not Service Ready):

Program Elements for Code B Items: N/A

Other Related Program Elements: N/A

Date: May 2017

Line Item MDAP/MAIS Code: N/A

	Prior			FY 2018	FY 2018	FY 2018					То	
Resource Summary	Years	FY 2016	FY 2017	Base	oco	Total	FY 2019	FY 2020	FY 2021	FY 2022	Complete	Total
Procurement Quantity (Units in Each)	-	-	-	-	-	-	-	-	-	-	-	-
Gross/Weapon System Cost (\$ in Millions)	31.222	6.510	-	-	-	-	-	-	-	-	-	-
Less PY Advance Procurement (\$ in Millions)	-	-	-	-	-	-	-	-	-	-	-	-
Net Procurement (P-1) (\$ in Millions)	31.222	6.510	-	-	-	-	-	-	-	-	-	-
Plus CY Advance Procurement (\$ in Millions)	-	-	-	-	-	-	-	-	-	-	-	-
Total Obligation Authority (\$ in Millions)	31.222	6.510	-	-	-	-	-	-	-	-	-	-
(The following	Resource Sumi	mary rows are fo	or informational p	ourposes only. Tl	ne corresponding	g budget request	s are documente	ed elsewhere.)			<u> </u>	
Initial Spares (\$ in Millions)	-	-	-	-	-	-	-	-	-	-	-	-
Flyaway Unit Cost (\$ in Millions)	-	-	-	-	-	-	-	-	-	-	-	-
Gross/Weapon System Unit Cost (\$ in Millions)	-	-	-	-	-	-	-	-	-	-	-	-

Description:

Funds are appropriated in a central transfer account and reprogrammed into this line in execution to support drug interdiction efforts.

Justification:

FY 2018 PROGRAM JUSTIFICATION: None



Exhibit P-40, Budget Line Item Justification: FY 2018 United States Special Operations Command

Date: May 2017

Appropriation / Budget Activity / Budget Sub Activity:

-1 / DCA | 04 4

P-1 Line Item Number / Title:

0300D: Procurement, Defense-Wide / BA 02: Special Operations Command / BSA

2143369000 / OPERATIONAL ENHANCEMENTS

4: Other Procurement Programs

ID Code (A=Service Ready, B=Not Service Ready):

Program Elements for Code B Items: N/A

Other Related Program Elements: 1160408BB

Line Item MDAP/MAIS Code: N/A

	Prior			FY 2018	FY 2018	FY 2018					То	
Resource Summary	Years	FY 2016	FY 2017	Base	oco	Total	FY 2019	FY 2020	FY 2021	FY 2022	Complete	Total
Procurement Quantity (Units in Each)	-	-	-	-	-	-	-	-	-	-	-	-
Gross/Weapon System Cost (\$ in Millions)	5,179.439	275.841	289.001	241.429	193.542	434.971	253.164	256.065	253.675	255.688	Continuing	Continuing
Less PY Advance Procurement (\$ in Millions)	-	-	-	-	-	-	-	-	-	-	-	-
Net Procurement (P-1) (\$ in Millions)	5,179.439	275.841	289.001	241.429	193.542	434.971	253.164	256.065	253.675	255.688	Continuing	Continuing
Plus CY Advance Procurement (\$ in Millions)	-	-	-	-	-	-	-	-	-	-	-	-
Total Obligation Authority (\$ in Millions)	5,179.439	275.841	289.001	241.429	193.542	434.971	253.164	256.065	253.675	255.688	Continuing	Continuing
(The following	Resource Sumi	mary rows are fo	or informational p	urposes only. Th	ne corresponding	budget request	s are documente	d elsewhere.)				
Initial Spares (\$ in Millions)	-	-	-	-	-	-	-	-	-	-	-	-
Flyaway Unit Cost (\$ in Millions)	-	-	-	-	-	-	-	-	-	-	-	-
Gross/Weapon System Unit Cost (\$ in Millions)	-	-	-	-	-	-	-	-	-	-	-	-

Description:

Details provided under separate cover.

Justification:

Details provided under separate cover.

